

# Computing Hypergraph Ramsey Numbers by Using Quantum Circuit

Ri Qu, Zong-shang Li, Juan Wang, Yan-ru Bao, Xiao-chun Cao

*School of Computer Science & Technology, Tianjin University, Tianjin 300072, China*

Gaitan and Clark [Phys. Rev. Lett. 108, 010501 (2012)] have recently shown a quantum algorithm for the computation of the Ramsey numbers using adiabatic quantum evolution. We present a quantum algorithm to compute the two-color Ramsey numbers for  $r$ -uniform hypergraphs by using the quantum counting circuit.

Keywords: Ramsey numbers;  $r$ -uniform hypergraphs; quantum counting; quantum search algorithm

PACS number(s): 03.67.Lx, 03.67.Ac

## 1 Introduction

Ramsey numbers are derived from the party problem. In an arbitrary party of  $N$  persons, one might ask whether there is a group of  $m$  persons who are all mutually acquainted, or a group of  $n$  persons who are all mutual strangers. Ramsey theory [1] shows that there exists a threshold value  $R(m, n)$  such that for  $N \geq R(m, n)$  all parties of  $N$  persons will either contain  $m$  mutual acquaintances, or  $n$  mutual strangers. The threshold value  $R(m, n)$  is example of a two-color Ramsey number. One can use an  $N$ -vertex graph to represent the  $N$ -person party problem and describe Ramsey numbers by using the language of graph theory [2].

There have already been many types of Ramsey numbers including specific graph, hypergraph, multicolor Ramsey numbers, and so on [3]. We will focus on two-color Ramsey numbers for  $r$ -uniform hypergraphs.  $R(m, n; r)$  is defined as the least integer  $N$  such that, in any coloring with two colors (red and blue) of  $r$ -subsets of the set of  $N$  vertices, the set of red  $r$ -subsets or the set of blue  $r$ -subsets contain a complete  $r$ -uniform subhypergraph with  $m$  or  $n$  vertices. It can also be equivalently shown that for any integer  $N$ ,  $N \geq R(m, n; r)$  if and only if every  $r$ -uniform hypergraph with  $N$  vertices contains a complete  $r$ -uniform subhypergraph with  $m$  vertices, or an  $n$ -independent set.  $R(m, n; r)$  is an example of the two-color Ramsey numbers for  $r$ -uniform hypergraphs. In particular, if  $r = 2$  then  $R(m, n; r) = R(m, n)$ . Ramsey numbers grow extremely quickly such that it is notoriously difficult to calculate them. In fact, for  $R(m, n)$  with  $m, n \geq 3$  only nine are presently known [3], while for  $R(m, n; r)$  with  $\min(m, n) > r \geq 3$  only one is known, i.e.,  $R(4, 4; 3) = 13$  [4].

Ref. [5] has recently presented a quantum algorithm for the computation of the Ramsey

numbers  $R(m, n)$  using the adiabatic quantum evolution (AQE) [6]. Ref. [7] shows that  $R(m, n; r)$  for  $r$ -uniform hypergraphs can be computed by using the adiabatic quantum evolution. In this paper, we will present a quantum algorithm to compute  $R(m, n; r)$  by using the quantum counting circuit [8, 9].

This paper is organized as follows. In Sec. 2 we will show how the computation of  $R(m, n; r)$  can be mapped to a combinatorial optimization problem. In Sec. 3 we first re-describe the above problem by the search problem. Then we use the quantum counting circuit to solve the re-described optimization problem. We summarize the results in Sec. 4.

## 2 Optimization problem

For given integers  $N$  and  $r$ , we can establish a 1-1 correspondence between the set of  $r$ -uniform hypergraphs with  $N$  vertices and  $\{0, 1\}^{B(N, r)}$  where  $B$  denotes the binomial coefficient. For convenience, let  $V \equiv \{1, 2, \dots, N\}$  be the set of  $N$  vertices. We define the set of  $r$ -uniform hypergraphs with  $N$  vertices by  $P_N^r \equiv \wp(\{e \mid e \subseteq V \wedge |e| = r\})$  where  $\wp(A)$  and  $|A|$  denote the power set and the cardinality of the set  $A$  respectively. For every hypergraph  $G \in P_N^r$ , there exists a unique  $\underbrace{N \times N \times \dots \times N}_{r \text{ copies}}$  matrix  $A(G)$  with the element

$$a_{i_1, i_2, \dots, i_r} = \begin{cases} 1 & \{i_1, i_2, \dots, i_r\} \in G \\ 0 & \{i_1, i_2, \dots, i_r\} \notin G \end{cases} \quad (1)$$

where  $i_1, i_2, \dots, i_r \in V$ . It is known that  $a_{i_1, i_2, \dots, i_r} = a_{\delta(i_1, i_2, \dots, i_r)}$ , where  $\delta(i_1, i_2, \dots, i_r)$  denotes the permutation of  $i_1, i_2, \dots, i_r$ . Moreover, if  $|\{i_1, i_2, \dots, i_r\}| < r$  then  $a_{i_1, i_2, \dots, i_r} = 0$ . Thus we can construct a 1-1 correspondence  $g_{N, r} : P_N^r \rightarrow \{0, 1\}^{B(N, r)}$  which satisfies

$$\forall G \in P_N^r, g_{N, r}(G) = a_{i_1^1, i_1^2, \dots, i_1^r} a_{i_2^1, i_2^2, \dots, i_2^r} \dots a_{i_{B(N, r)}^1, i_{B(N, r)}^2, \dots, i_{B(N, r)}^r}, \quad (2)$$

where  $\forall k, j \in \{1, 2, \dots, B(N, r)\}$ ,  $i_k^1, i_k^2, \dots, i_k^r \in V$ ,  $i_k^1 > i_k^2 > \dots > i_k^r$ , and there exists  $t \in \{1, 2, \dots, r\}$  such that  $i_j^r = i_k^r, i_j^{r-1} = i_k^{r-1}, \dots, i_j^{t+1} = i_k^{t+1}, i_j^t < i_k^t$  if and only if  $j < k$ . We call  $\{i_k^1, i_k^2, \dots, i_k^r\}$  by the  $k$ -th  $r$ -subset of  $V$ . By (2), we can get  $a_{i_1^1, i_1^2, \dots, i_1^r} = a_{r, r-1, \dots, 1}$ ,

$$a_{i_2^1, i_2^2, \dots, i_2^r} = a_{r+1, r-1, \dots, 1}, \dots, a_{i_{B(N, r)}^1, i_{B(N, r)}^2, \dots, i_{B(N, r)}^r} = a_{N, N-1, \dots, N-r+1}.$$

If  $r = 2$ ,  $g_{N,2}(G) = a_{2,1}a_{3,1} \cdots a_{N,1}a_{3,2}a_{4,2} \cdots a_{N,2} \cdots a_{N,N-1}$  which is just the string shown in [5].

For  $r = 3$ , the binary string is

$$g_{N,3}(G) = a_{3,2,1}a_{4,2,1} \cdots a_{N,2,1}a_{4,3,1}a_{5,3,1} \cdots a_{N,3,1} \cdots a_{N,N-1,1} \\ a_{4,3,2}a_{5,3,2} \cdots a_{N,3,2}a_{5,4,2}a_{6,4,2} \cdots a_{N,4,2} \cdots a_{N,N-1,2} \cdots a_{N,N-1,N-2} \quad (3)$$

For any  $g_{N,r}(G)$ , we choose  $m$  vertices  $S_\alpha = \{k_1, k_2, \dots, k_m\}$  from  $V$  and construct the product

$$C_\alpha = \prod_{i_1, i_2, \dots, i_r \in S_\alpha}^{i_1 > i_2 > \dots > i_r} a_{i_1, i_2, \dots, i_r}. \quad (4)$$

Note that  $C_\alpha = 1$  if and only if  $S_\alpha$  is corresponding to a complete  $r$ -uniform subhypergraph with  $m$  vertices. We can get the sum

$$C_m[g_{N,r}(G)] = \sum_{\alpha=1}^{B(N,m)} C_\alpha \quad (5)$$

which equals the number of complete  $r$ -uniform subhypergraphs with  $m$  vertices in  $G$ .

Subsequently, choose  $n$  vertices  $T_\alpha = \{k_1, k_2, \dots, k_n\}$  from  $V$  and form the product

$$I_\alpha = \prod_{i_1, i_2, \dots, i_r \in T_\alpha}^{i_1 > i_2 > \dots > i_r} (1 - a_{i_1, i_2, \dots, i_r}). \quad (6)$$

It is clear that  $I_\alpha = 1$  if and only if  $T_\alpha$  is corresponding to an  $n$ -independent set. We can get the num

$$I_n[g_{N,r}(G)] = \sum_{\alpha=1}^{B(N,n)} I_\alpha \quad (7)$$

which equals the number of  $n$ -independent sets in  $G$ . Then we define

$$h_{m,n}[g_{N,r}(G)] \equiv C_m[g_{N,r}(G)] + I_n[g_{N,r}(G)]. \quad (8)$$

It follows that  $h_{m,n}[g_{N,r}(G)] = 0$  if and only if  $G$  does not contain a complete  $r$ -uniform subhypergraph with  $m$  vertices or an  $n$ -independent set.

Just as Ref. [5] and [7], we can use  $h_{m,n}[g_{N,r}(G)]$  as the cost function for the combinatorial optimization problem as follows. For given integers  $N, m, n$  and  $r$  we can find a binary string  $s \in \{0,1\}^{B(N,r)}$  corresponding to the hypergraph  $G_*$  with  $N$  vertices that yields the global minimum of  $h_{m,n}(x)$  over all  $x \in \{0,1\}^{B(N,r)}$ . It is clear that  $h_{m,n}(s) > 0$  if and only if  $N \geq R(m,n;r)$ . Thus, for given integers  $m, n$ , and  $r$  we begin with  $N < R(m,n;r)$  which implies  $h_{m,n}(s) = 0$  for  $N$ , and increment  $N$  by 1 until we first find  $h_{m,n}(s) > 0$ . Then the corresponding  $N$  will just equal to  $R(m,n;r)$ .

### 3 Quantum algorithm

In this section, we will use a quantum circuit to solve the above combinational optimization problem which can be solved by using the AQE algorithm shown in [5, 7].

#### 3.1 Re-described problem

For given integers  $N, m, n$  and  $r$  we define a Boolean function  $f_{m,n} : \{0,1\}^{B(N,r)} \rightarrow \{0,1\}$  which satisfies

$$\forall x \in \{0,1\}^{B(N,r)}, f_{m,n}(x) = \begin{cases} 1 & h_{m,n}(x) = 0 \\ 0 & \text{Otherwise} \end{cases} \quad (9)$$

Then it is clear that  $|f_{m,n}^{-1}(1)| = 0$  if and only if  $N \geq R(m,n;r)$ . Thus the above combinational optimization problem can be re-described as follows. If we begin with  $N < R(m,n;r)$  which implies  $|f_{m,n}^{-1}(1)| > 0$  for  $N$ , and increment  $N$  by 1 until we first find  $|f_{m,n}^{-1}(1)| = 0$ , then the corresponding  $N$  will exactly be  $R(m,n;r)$ . Thus it is important to identify  $|f_{m,n}^{-1}(1)|$ . We can think of the above Boolean function show in (9) as a particular instance of the search problem of  $2^{B(N,r)}$  elements. And  $x$  is a solution to the search problem if and only if  $f_{m,n}(x) = 1$ . The search problem has exactly  $|f_{m,n}^{-1}(1)|$  solutions. It is known that the number of solutions to the search problem can be identified by using quantum counting algorithm [8, 9] where a quadratic speedup over the best classical one is shown.

#### 3.2 Quantum gates

In this paper, we use some types of quantum gates shown in Fig. 1 to solve the above problem.

We define the quantum operations, i.e.,  $X \equiv \begin{bmatrix} 0 & 1 \\ 1 & 0 \end{bmatrix}$ ,  $H \equiv \frac{1}{\sqrt{2}} \begin{bmatrix} 1 & 1 \\ 1 & -1 \end{bmatrix}$ ,  $Z \equiv \begin{bmatrix} 1 & 0 \\ 0 & -1 \end{bmatrix}$

and  $E \equiv \begin{bmatrix} -1 & 0 \\ 0 & -1 \end{bmatrix}$  to respectively represent the quantum NOT, Hadamard, Z and E gates.

Suppose  $U$  is an  $s$ -qubit unitary operation.  $\wedge^h(U)$  denotes a controlled  $U$  gate with  $h$  control qubits which is defined by the equation

$$\wedge^h(U) |u_1 u_2 \dots u_h\rangle |\psi\rangle = |u_1 u_2 \dots u_h\rangle U^{\prod_{i=1}^h u_i} |\psi\rangle \quad (10)$$

where  $u_1 u_2 \dots u_h \in \{0,1\}^h$  and  $|\psi\rangle$  is an  $s$ -qubit state. Thus  $\wedge^h(U)$  is an  $h+s$ -qubit gate, and its first  $h$  qubits are called by control qubits while others are target qubits. Similarly, a controlled  $U$  gate  $\vee^h(U)$  is defined by

$$\vee^h(U)|u_1u_2\dots u_h\rangle|\psi\rangle=|u_1u_2\dots u_h\rangle U^{\prod_{i=1}^h(1-u_i)}|\psi\rangle \quad (11)$$

where  $u_1u_2\dots u_h \in \{0,1\}^h$  and  $|\psi\rangle$  is an  $s$ -qubit state.

### 3.3 Quantum circuit

We first construct a quantum reversible circuit for the unitary operation  $U_{f_{m,n}}$  to transform  $|x, y\rangle$  into  $|x, y \oplus f_{m,n}(x)\rangle$  as shown in Fig. 2. All qubits in the circuit are classified into three parts: the input qubits, one output qubit and the ancilla qubits. The first  $B(N, r)$  qubits are all called by input ones which respectively correspond to bits of  $x \equiv x_1x_2\dots x_{B(N,r)} \in \{0,1\}^{B(N,r)}$ . Notice that for any  $k \in \{1, 2, \dots, B(N, r)\}$ ,  $|x_k\rangle$  is related with the  $k$ -th  $r$ -subset of  $V$ , and we call the  $r$ -subset by the related  $r$ -subset of  $|x_k\rangle$ . Thus we can identify  $x$  with the computational basis state  $|x\rangle$ . The last qubit is the output one used to store the result of  $y \oplus f_{m,n}(x)$ . Others are the ancilla qubits used to provide workspace for the computation. The number of ancilla qubits is  $B(N, m) + B(N, n) + 3$ . And all of ancilla qubits are initialized to  $|0\rangle$ .

By (10), we can use a controlled NOT gate  $\wedge^{B(m,r)}(X)$  to compute  $C_\alpha$  in (4). We choose  $B(m, r)$  qubits from all input ones as the control qubits of  $\wedge^{B(m,r)}(X)$ . For any input qubit, if its related  $r$ -subset is the subset of  $S_\alpha$  then it is one of control qubits of  $\wedge^{B(m,r)}(X)$ . We choose one from the first  $B(N, m)$  ancilla qubits as the target qubit of  $\wedge^{B(m,r)}(X)$  which is used to store the value of  $C_\alpha$ . Since the action of  $\wedge^{B(m,r)}(X)$  is that the state of control qubits is

$\underbrace{|11\dots 1\rangle}_{B(m,r) \text{ copies}}$  if and only if the state of the target qubit changes from  $|0\rangle$  to  $|1\rangle$ , the output state of

the target qubit of  $\wedge^{B(m,r)}(X)$  is  $|C_\alpha\rangle$ . Subsequently, we form a quantum circuit to determine whether  $C_m(x)$  in (5) is equal to zero or not. The quantum circuit contains  $B(N, m)$  controlled NOT gates  $\wedge^{B(m,r)}(X)$  and one  $\vee^{B(N,m)}(X)$ . All control qubits of  $\vee^{B(N,m)}(X)$  consist of the target qubits of all  $\wedge^{B(m,r)}(X)$ , which means that the first  $B(N, m)$  ancilla

qubits correspond to the control qubits of  $\sqrt{B(N,m)}(X)$ . We use the  $B(N,m)+1$ st ancilla qubit as the target qubit of  $\sqrt{B(N,m)}(X)$ . By (11), the function of  $\sqrt{B(N,m)}(X)$  is that the state of control qubits of  $\sqrt{B(N,m)}(X)$  is  $\underbrace{|00\dots 0\rangle}_{B(N,m) \text{ copies}}$  if and only if the state of the target qubit changes from  $|0\rangle$  to  $|1\rangle$ . Thus the output state of target qubit of  $\sqrt{B(N,m)}(X)$  is  $|1\rangle$  if and only if  $C_m(x) = 0$ .

Similarly, we construct a quantum circuit to determine whether  $I_n(x)$  in (7) is equal to zero or not by using  $B(N,n)$  controlled NOT gates  $\sqrt{B(n,r)}(X)$  and one  $\sqrt{B(N,n)}(X)$  whose control qubits are respectively corresponding to those from the  $B(N,m)+2$ nd ancilla qubit to the  $B(N,m)+B(N,n)+2$ nd one. We use one  $\wedge^2(X)$  called by the Toffoli gate to obtain  $f_{m,n}(x)$ . The control qubits of the Toffoli gate respectively correspond to the target qubits of  $\sqrt{B(N,m)}(X)$  and  $\sqrt{B(N,n)}(X)$ , and its target qubit is the last ancilla one. Thus the action of  $\wedge^2(X)$  is to change the state of its target qubit from  $|0\rangle$  to  $|f_{m,n}(x)\rangle$ . Then we use one  $\wedge^1(X)$  called by the standard controlled NOT to compute  $y \oplus f_{m,n}(x)$ . The control and target qubits of  $\wedge^1(X)$  are respectively the last ancilla and output ones. Finally, we apply the reverse of the circuit used to compute  $f_{m,n}(x)$ , so that the circuit for  $U_{f_{m,n}}$  is the reversible circuit where all ancilla qubits come back to  $|0\rangle$ .

We can get

$$|x\rangle \frac{|0\rangle - |1\rangle}{\sqrt{2}} \xrightarrow{U_{f_{m,n}}} (-1)^{f_{m,n}(x)} |x\rangle \frac{|0\rangle - |1\rangle}{\sqrt{2}} \quad (12)$$

Notice that the state of the output qubit is not changed. Thus the action of the operation  $U_{f_{m,n}}$  may be written

$$|x\rangle \xrightarrow{U_{f_{m,n}}} (-1)^{f_{m,n}(x)} |x\rangle \quad (13)$$

We say that  $U_{f_{m,n}}$  is the same as the Oracle operation in Grover's search algorithm [8, 10]. Thus

we can construct a quantum circuit of the Grover iteration  $G_{m,n} = (2|\psi\rangle\langle\psi| - I)U_{f_{m,n}}$  where

$$|\psi\rangle = \frac{1}{\sqrt{2^{B(N,r)}}} \sum_{i=0}^{2^{B(N,r)}-1} |i\rangle \text{ and } I = \sum_{i=0}^{2^{B(N,r)}-1} |i\rangle\langle i|, \text{ as shown in Fig. 3.}$$

Quantum counting is an application of the quantum phase estimation algorithm [8, 11] to estimate the eigenvalues of the Grover iteration  $G_{m,n}$ . The phase estimation circuit used for quantum counting is shown in Fig. 4. The function of the circuit is to estimate  $\theta$  with  $\sin^2 \theta/2 = |f_{m,n}^{-1}(1)|/2^{B(N,r)}$  to  $w$  bits of accuracy, with a probability of success at least  $1 - \varepsilon$ .

The first register contains  $t \equiv w + \lceil \log(2 + 1/2\varepsilon) \rceil$  qubits, and the second register contains  $B(N, r) + B(N, m) + B(N, n) + 4$  qubits which appear in the circuit for  $U_{f_{m,n}}$ . It is known that

an error  $\Delta |f_{m,n}^{-1}(1)|$  of the estimate of  $|f_{m,n}^{-1}(1)|$  satisfies

$$\Delta |f_{m,n}^{-1}(1)| < 2^{-w} \cdot \left( \sqrt{|f_{m,n}^{-1}(1)| \cdot 2^{B(N,r)}} + 2^{B(N,r)-(w+2)} \right) \quad (14)$$

In this paper, we choose  $w = \lceil B(N, r)/2 \rceil + 1$  and  $\varepsilon = 1/6$  (Note that we can choose  $\varepsilon \rightarrow 0$ ).

Then we have  $t = \lceil B(N, r)/2 \rceil + 4$ , so the algorithm requires  $\Theta\left(\sqrt{2^{B(N,r)}}\right)$  Grover iterations.

By (14), the error  $\Delta |f_{m,n}^{-1}(1)| < \sqrt{|f_{m,n}^{-1}(1)|}/2 + 1/16$ . If  $|f_{m,n}^{-1}(1)| = 0$  then we have

$\Delta |f_{m,n}^{-1}(1)| < 1/16$ , so the algorithm must produce the estimate zero with probability at least  $5/6$ .

Conversely, if  $|f_{m,n}^{-1}(1)| > 0$  then it is easy to verify that the estimate for  $|f_{m,n}^{-1}(1)|$  is not equal to 0 with probability at least  $5/6$ . Thus the quantum algorithm for  $R(m, n; r)$  by using quantum counting circuit is shown as follows.

*Algorithm 1.* Quantum algorithm for  $R(m, n; r)$

Inputs: (i) given integers  $m, n$  and  $r$ . (ii) a strict lower bound  $L$  for  $R(m, n; r)$  which can be found in Ref. [3].

Outputs:  $R(m, n; r)$ .

Procedure:

(i)  $L \rightarrow N$ .

(ii) For  $N, m, n$  and  $r$ , construct and perform the above quantum counting circuit to determine whether  $|f_{m,n}^{-1}(1)| = 0$  or  $|f_{m,n}^{-1}(1)| > 0$  with probability at least  $5/6$ .

(iii) If  $\left|f_{m,n}^{-1}(1)\right| > 0$  which implies  $N < R(m, n; r)$ , then  $N$  is incremented by 1 and go to the step (ii). Otherwise, continue the next step.

(iv)  $N \rightarrow R(m, n; r)$ .

#### 4 Conclusions

In this paper, we show how the computation of  $R(m, n; r)$  can be mapped to a combinatorial optimization problem. Then we re-describe the optimization problem by the search problem. We present a quantum algorithm to solve the re-described problem by using the quantum counting circuit. Since quantum counting algorithm has a quadratic speedup over the best classical one, our algorithm for  $R(m, n; r)$  has the same speedup. For  $N, m, n$  and  $r$  the circuit contains

$L(N) = \left\lceil 3 \cdot B(N, r) / 2 \right\rceil + B(N, m) + B(N, n) + 8$  qubits, while the AQE algorithm only requires  $P(N) = B(N, r)$  qubits [5, 7]. If  $N = R(m, n; r)$ ,  $L[R(m, n; r)]$  is the maximum number of qubits required by the quantum counting. However, the AQE algorithm [5,7] for  $R(m, n; r)$  only requires at most  $P[R(m, n; r)]$  qubits. Thus our algorithm uses greatly more qubits than the AQE algorithm. For example, if  $\min(m, n) > r \geq 3$ , the smallest Ramsey number for  $r$ -uniform hypergraphs is  $R(4, 4; 3) = 13$ . Our algorithm for  $R(4, 4; 3) = 13$  requires 1867 qubits while the AQE algorithm needs 286 qubits.

#### Acknowledgements

This work was financially supported by the National Natural Science Foundation of China under Grant No. 61170178.

#### References

- [1] R. L. Graham, B. L. Rothschild and J. H. Spencer, *Ramsey Theory* (Wiley, New York, 1990).
- [2] B. Bollobás, *Modern Graph Theory* (Springer, New York, 1998).
- [3] Radziszowski, The Electronic Journal of Combinatorics, Dynamic Surveys, Ds1 (2011).
- [4] B.D. McKay and S.P. Radziszowski, *Proceedings of the Second Annual ACM-SIAM Symposium on Discrete Algorithms*, (ACM Press, New York, 1991), p. 304.
- [5] F. Gaitan and L. Clark, Phys. Rev. Lett. 108, 010501 (2012).
- [6] E. Farhi, J. Goldstone, S. Gutmann, and M. Sipser, arXiv: quant-ph/0001106.
- [7] Ri Qu and Yan-ru Bao, e-print arXiv:quant-ph/1204.2483.
- [8] M. Nielsen and I. Chuang, *Quantum computation and quantum information* (Cambridge University Press, Cambridge, 2000).



- [9] M. Mosca, *Proceedings of International Workshop on Randomized Algorithms*, (Aachen University Press, Aachen, 1998), p. 90.
- [10] L. Grover, *Proceedings of the 28th Annual ACM Symposium on the Theory of Computing* (ACM Press, New York, 1996), p. 212.
- [11] M. Mosca, *Quantum Computer Algorithms* (Ph.D. thesis, University of Oxford, 1999).

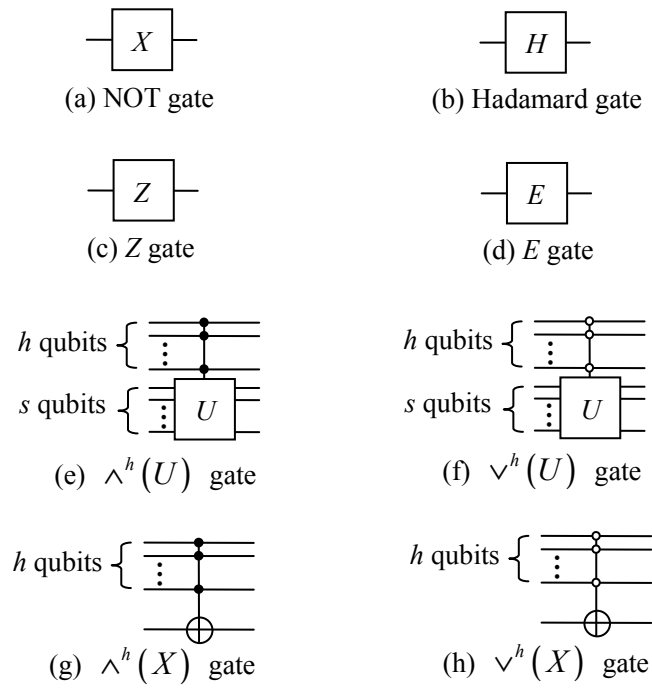


Figure 1. Some types of quantum gates.

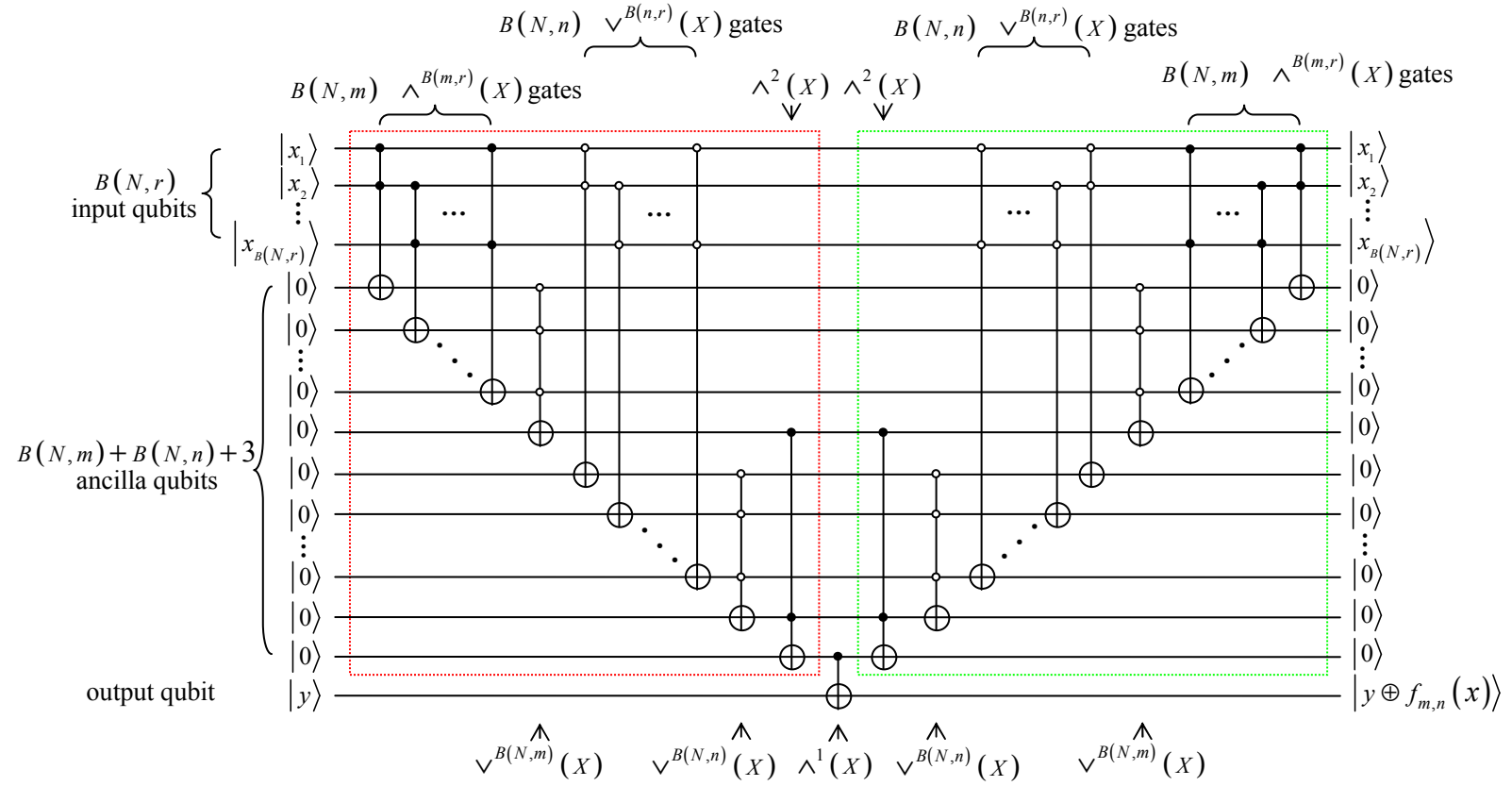


Figure 2. The quantum circuit of the unitary operation  $U_{f_{m,n}}$ .

The circuit in the red dotted box is used to compute  $f_{m,n}$ , while the circuit in the green dotted box is the reverse of one in the red dotted box.

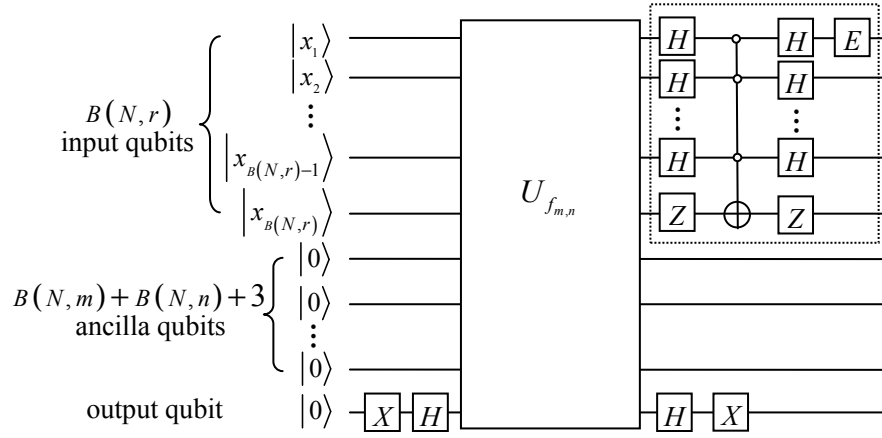


Figure 3. The circuit of the operation  $G_{m,n}$ . Notice that the circuit in the dotted box is used to perform the operation  $2|\psi\rangle\langle\psi| - I$ .

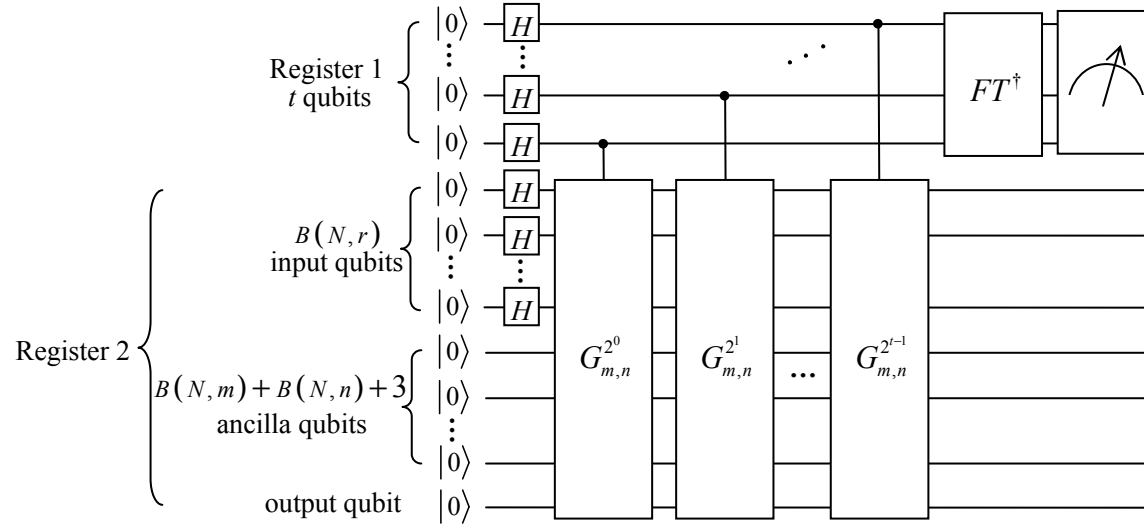


Figure 4. The circuit of the quantum counting. Notice that  $FT^\dagger$  is the circuit of the inverse quantum Fourier transform [8] on the first register.