Parameter space for families of Parabolic-like mappings

Luna Lomonaco

April 16, 2019

Abstract

In this paper we study analytic families of degree 2 parabolic-like mappings $(f_{\lambda})_{\lambda \in \Lambda}$ (as we defined in [L]). We prove that the corresponding family of hybrid conjugacies induces a continuous map $\chi : \Lambda \to \mathbb{C}$, which associates to each $\lambda \in \Lambda$ the multiplier of the fixed point of the hybrid equivalent rational map P_A . We prove that, under suitable conditions, the map χ restricts to a ramified covering from the connectedness locus of $(f_{\lambda})_{\lambda \in \Lambda}$ to the connectedness locus $M_1 \setminus \{1\}$. As an application, we prove that the connectedness locus of the family $z + az^2 + z^3$, $a \in \mathbb{C}$ presents a baby M_1 .

1 Introduction

A polynomial-like mapping is a proper holomorphic map $f: U' \to U$, where $U', U \approx \mathbb{D}$, and $\overline{U'} \subset U$. This definition captures the behaviour of a polynomial in a neighbourhood of its filled Julia set. The filled Julia set is defined in the polynomial-like case in the same fashion as for polynomials: the set of points which do not escape the domain. A polynomial-like map of degree d is determined up to holomorphic conjugacy by its internal and external classes, that is, the (conjugacy classes of) the restrictions to the filled Julia set and its complement. In particular the external class is a degree d real-analytic orientation preserving and strictly expanding self-covering of the unit circle: the expansivity of such a circle map implies that all the periodic points are repelling, and in particular not parabolic. In order to avoid this restriction, in [L] we introduce an object, which we call *parabolic-like mapping*, to describe the parabolic case. A parabolic-like mapping is thus similar to a polynomial-like mapping, but with a parabolic external class; that is to say, the external map has a parabolic fixed point, whence the domain is not contained in the

codomain (see [L]). A parabolic-like map can be seen as the union of two different dynamical parts: a polynomial-like part and a parabolic one, which are connected by a *dividing arc*.

Definition 1.1. (Parabolic-like maps) A parabolic-like map of degree d is a 4-tuple (f, U', U, γ) where

- U', U are open subsets of \mathbb{C} , with U', U and $U \cup U'$ isomorphic to a disc, and U' not contained into U,
- f: U' → U is a proper holomorphic map of degree d with a parabolic fixed point at z = z₀ of multiplier 1,
- $\gamma: [-1,1] \to \overline{U}, \gamma(0) = z_0$ is an arc, forward invariant under f, C^1 on [-1,0] and on [0,1], and such that

$$f(\gamma(t)) = \gamma(dt), \ \forall -\frac{1}{d} \le t \le \frac{1}{d},$$
$$\gamma([\frac{1}{d}, 1) \cup (-1, -\frac{1}{d}]) \subseteq U \setminus U',$$
$$\gamma(\pm 1) \in \partial U.$$

It resides in repelling petal(s) of z_0 and it divides U', U into Ω', Δ' and Ω, Δ respectively, such that $\Omega' \subset \subset U$ (and $\Omega' \subset \Omega$), $f : \Delta' \to \Delta$ is an isomorphism and Δ' contains at least one attracting fixed petal of z_0 . We call the arc γ a *dividing arc*.

In [L], we prove the following:

Theorem 1.2. Every parabolic-like mapping (f, U', U, γ) of degree 2 is hybrid equivalent to a member of the family $Per_1(1) = \{[P_A]|P_A(z) = z + \frac{1}{z} + A\}$. Moreover, if K_f is connected, this member is unique.

Note that, if P_{A_1} and P_{A_2} are holomorphically conjugate, then $(A_1)^2 = (A_2)^2$. Indeed, a Möbius transformation which conjugates P_{A_1} and P_{A_2} fixes the parabolic fixed point $z = \infty$ and its preimage z = 0, and it can fix or interchange the critical points z = 1 and z = -1. Hence a class $[P_A]$ in $Per_1(1)$ contains two maps, i.e.

$$[P_A] = \{P_A, P_{-A}\}.$$

In the following we will refer to a quadratic rational map of the family $Per_1(1)$ as one of these representatives of its class.

The family $Per_1(1)$ is typically parametrized by $B = 1 - A^2$, which is the multiplier of the 'free' fixed point z = -1/A of P_A . The connectedness locus of $Per_1(1)$ is called M_1 .

Hence if $\mathbf{f} = (f_{\lambda} : U'_{\lambda} \to U_{\lambda})$ is an analytic family of parabolic-like maps of degree 2 (see 2.1), we can define a map

$$\chi: M_f \to M_1$$
$$\lambda \to B,$$

which associates to each λ the multiplier of the fixed point of the member $[P_A]$ hybrid equivalent to f_{λ} .

The aim of this paper is to prove that the map χ extends to a map defined on the whole of Λ , whose restriction to M_f , under suitable conditions (see Definition 5.4) is a ramified covering of $M_1 \setminus \{1\}$. The reason why the map χ extends to a ramified covering of $M_1 \setminus \{1\}$, instead of the whole of M_1 , resides in the definition of analytic family of parabolic-like mappings (see 2.1), and it will be explained in section 2.1.

2 Definition

Definition 2.1. Let $\Lambda \subset \mathbb{C}$, $\Lambda \approx \mathbb{D}$ and let $\mathbf{f} = (f_{\lambda} : U'_{\lambda} \to U_{\lambda})_{\lambda \in \Lambda}$ be a family of parabolic-like mappings. Set $\mathbf{U}' = \{(\lambda, z) | z \in U'_{\lambda}\}$, $\mathbf{U} = \{(\lambda, z) | z \in U_{\lambda}\}$, $\Omega'_f = \{(\lambda, z) | z \in \Omega'_{\lambda}\}$, $\Omega_f = \{(\lambda, z) | z \in \Omega_{\lambda}\}$ and $f(\lambda, z) = (\lambda, f_{\lambda}(z))$. Then \mathbf{f} in an analytic family of parabolic-like maps if the following conditions are satisfied:

- 1. **U**', **U**, Ω'_f and Ω_f are homeomorphic over Λ to $\Lambda \times \mathbb{D}$;
- 2. the projection from the closure of Ω'_f in U to Λ is proper;
- 3. the map $f : \mathbf{U}' \to \mathbf{U}$ is complex analytic and proper. In particular $f(\lambda, z)$ is continuous and holomorphic in (λ, z) ;
- 4. for each $\lambda \in \Lambda$ the map $f_{\lambda} : U'_{\lambda} \to U_{\lambda}$ is a parabolic-like map with the same number of attracting petals in its filled Julia set;
- 5. the dividing arcs move holomorphically, i.e. we have a holomorphic motion

$$\Phi: \Lambda \times \gamma_{\lambda_0} \to \mathbb{C};$$

6. the boundaries of the codomains move holomorphically and the motion defines a piecewise C^1 -diffeomorphism with no cusps in z, i.e. we have a holomorphic motion

$$B: \Lambda \times \partial U_{\lambda_0} \to \mathbb{C}$$

which is a piecewise C^1 -diffeomorphism with no cusps in z (for every fixed λ). Moreover, $B_{\lambda}(\gamma_{\lambda_0}(\pm 1)) = \gamma_{\lambda}(\pm 1)$.

Note that the fact that $\Phi : \Lambda \times \gamma_{\lambda_0} \to \gamma_{\lambda}$ is a holomorphic motion implies that the map Φ extends to a quasiconformal homeomorphism whose restriction $\Phi_{\lambda} : \gamma_{\lambda_0} \to \gamma_{\lambda}$ conjugates dynamics.

Notation. As in [L], we will use through out this paper both the notations

- $\gamma_{\lambda}: [-1,1] \to \overline{U_{\lambda}}, \gamma_{\lambda}(0) = z_{\lambda},$
- $\gamma_{\lambda+}: [0,1] \to \overline{U_{\lambda}}, \ \gamma_{\lambda-}: [0,-1] \to \overline{U_{\lambda}}, \ \gamma_{\lambda\pm}(0) = z_{\lambda}, \ \gamma_{\lambda}:= \gamma_{\lambda+} \cup \gamma_{\lambda-}.$

2.0.1 Remarks about the definition

Note that we require all the maps in an analytic family of parabolic-like maps to have the same number of attracting petals in its filled Julia set (see 2.1 (4)). This condition is necessary to allow us to ask a holomorphic motion of the dividing arcs (see 2.1 (5)). Indeed, the dividing arcs for a parabolic-like map $f_{\hat{\lambda}}$ with no attracting petals in $K_{f_{\hat{\lambda}}}$ form a cusp at the parabolic fixed point. On the other hand, the dividing arcs for a parabolic-like map $f_{\hat{\lambda}}$ with a positive number of petals in $K_{f_{\hat{\lambda}}}$ form a positive angle on both the side of $K_{f_{\hat{\lambda}}}$ and the side of $\Delta_{f_{\hat{\lambda}}}$, and it is well known that there is no quasiconformal map mapping a cusp to a curve with positive angle.

2.0.2 Degree, Filled Julia set, Julia set and connectedness locus for analytic families of parabolic-like maps

The degree of the analytic family f_{λ} is independent of λ . Indeed, since the family f_{λ} depends holomorphically on λ , the degree depends continuously on the parameter, and since it is a natural number, it is constant, and therefore it is independent of λ . We call it the degree of **f**.

For all $\lambda \in \Lambda$ let us call z_{λ} the parabolic-fixed point of f_{λ} , and let us set

- $K_{\lambda} = K_{f_{\lambda}},$
- $J_{\lambda} = J_{f_{\lambda}}$

• $\mathbf{K}_f = \{(\lambda, z) \mid z \in K_\lambda\}.$

The set \mathbf{K}_f is closed in $\overline{\Omega'}_f$, and since the projection from the closure of Ω'_f in \mathbf{U} to Λ is proper, the projection of \mathbf{K}_f into Λ is proper.

Define

 $M_f = \{ \lambda \mid K_\lambda \text{ is connected} \}.$

2.1 Analytic families of parabolic-like maps of degree 2

The definition of analytic family of parabolic-like maps is generic, but in this paper we are interested in proving that the map χ defined in the introduction is a ramified covering between M_f and $M_1 \setminus \{1\}$, hence in the remainder of this paper we will consider analytic families of parabolic-like maps of degree 2.

Consider the family $Per_1(1)$. Note that for every $A \neq 0$, the map P_A has a parabolic fixed point of parabolic multiplicity 1, while the map $P_0 = z+1/z$ has a parabolic fixed point of parabolic multiplicity 2. Therefore, for every $A \neq 0$, a parabolic-like restriction of the map P_A has no attracting petals in its filled Julia set (for the definition of filled Julia set for a rational map and for the construction of a parabolic-like restriction of a map P_A see section 5 in [L]), while a parabolic-like restriction of P_0 has exactly one attracting petal in its filled Julia set. On the other hand, all the maps of an analytic family of parabolic-like maps have the same number of attracting petals in their filled Julia set. Each (maximal) attracting petal requires a critical point in its boundary. Hence, there are exactly 2 possibilities for the number of attracting petals in the filled Julia set of an analytic family f_{λ} of paraboliclike maps of degree 2. Either for each $\lambda \in \Lambda$ the map f_{λ} has no attracting petals in $K_{f_{\lambda}}$, or for each $\lambda \in \Lambda$ the map f_{λ} has a exactly one attracting petal in $K_{f_{\lambda}}$.

In the second case, all the members of **f** are hybrid conjugate to the map $P_0 = z + 1/z$, hence the map

$$\chi: M_f \to M_1$$

is the constant map

 $\lambda \to 1$,

(but this case is not really interesting).

On the other hand, in the first case, all the members of **f** have no petals in their filled Julia set. This means that there is no $\lambda \in \Lambda$ such that f_{λ} is hybrid conjugate to the map $P_0 = z + 1/z$, and finally the range of the map χ is not the whole of M_1 , but it belongs to $M_1 \setminus \{1\}$. This is the case we are interested in.

2.2 Persistently and non persistently indifferent periodic points

Let $(R_{\lambda})_{\lambda \in \Lambda}$ be an analytic family of rational maps. In the paper 'On the dynamics of rational maps' (see [MSS]), Mañé, Sad and Sullivan introduce two partitions of Λ into a dense open set of parameters, for which the family is structurally stable, and its complement. In the first partition, structural stability is required on a neighborhood of the Julia set; in the second partition it is required on the Riemann sphere. In [L1] it is studied the first partition (since parabolic-like maps is a local concept) in our setting, and it is proven that on the structurally stable set we can construct a holomorphic motion of the Julia set, and that the structurally stable set coincides with $\Lambda \setminus \partial M_f$. In this section we will state the setting and the results.

Let $\mathbf{f} = (f_{\lambda} : U'_{\lambda} \to U_{\lambda})$ be an analytic family of parabolic-like mappings. An indifferent periodic point z' for f_{λ_0} , is called *persistent* if for each neighborhood V(z') of z' there exists a neighborhood $W(\lambda_0)$ of λ_0 such that, for every $\lambda \in W(\lambda_0)$ the map f_{λ} has in V(z') an indifferent periodic point z'_{λ} of the same period and multiplier (see [MSS]).

Let us define

- $I = \{\lambda \mid f_{\lambda} \text{ has in } \Omega'_{\lambda} \text{ a non persistently indifferent periodic point}\},\$
- $F = \overline{I}$,
- $R = \Lambda \setminus F$.

Note that:

- 1. for all $\lambda \in \Lambda$ the parabolic fixed point z_{λ} belongs to $\partial \Omega'_{\lambda}$ (and not to Ω'_{λ});
- 2. the parabolic fixed point is persistent, by definition of analytic family of parabolic-like mapping.

Proposition 2.2. Locally on R there exists a dynamic holomorphic motion of the Julia set, i.e. choosing $\lambda_0 \in R$ there exists a neighborhood $W(\lambda_0)$ of λ_0 and a map $\tau : W(\lambda_0) \times J_{\lambda_0} \to \mathbb{C}$ such that:

- 1. $\forall z \in J_{\lambda_0}, \ \tau_{\lambda_0}(z) = z;$
- 2. τ is holomorphic in λ and injective in z;
- 3. $\forall \lambda \in W(\lambda_0), f_\lambda \circ \tau_\lambda = \tau_\lambda \circ f_{\lambda_0}.$

Moreover, for all $\lambda \in W(\lambda_0)$ the map $\tau_{\lambda} : J_{\lambda_0} \to \mathbb{C}$ is quasiconformal.

Proof. See the proof of Theorem B in [MSS] or the proof of Prop. 3.1.2 in [L1].

Proposition 2.3. This dynamic holomorphic motion $\tau : W(\lambda_0) \times J_{\lambda_0} \to \mathbb{C}$ (see Prop. 2.2) extends to a dynamic holomorphic motion

$$\tau: W(\lambda_0) \times U(J_{\lambda_0}) \to \mathbb{C}$$

where $U(J_{\lambda_0})$ is a neighborhood of the Julia set J_{λ_0} .

Proof. See the proof of Theorem C in [MSS] -in the case **f** has Siegel disks or Herman rings see the proof in [S]-.

Corollary 2.1. Let W be a connected component of R. If $\lambda_1, \lambda_2 \in W$, then $K_{\lambda_1}, K_{\lambda_2}$ are quasiconformally homeomorphic. In particular, either $W \subset M_f$ or $W \cap M_f = \emptyset$.

Proof. If $\lambda_1, \lambda_2 \in W$, where W is a connected component of \mathbb{R} , then J_{λ_1} and J_{λ_2} are quasiconformally homeomorphic by Prop. 2.2. If K_{λ_1} and K_{λ_2} have interior, let $K_{i_1}, K_{i_2}, 1 \leq i \leq n, \exists n \geq 1$ be the connected components of K_{λ_1} and K_{λ_2} respectively. For every $i, 1 \leq i \leq n$, let G_{i_1}, G_{i_2} be quasicircles in $U(J_{\lambda_1}) \cap K_{\lambda_{i_1}}^{\circ}$ and $U(J_{\lambda_2}) \cap K_{\lambda_{i_2}}^{\circ}$ respectively. Let ϕ_{i_1} : $\mathring{K}_{i_1} \to \mathbb{D}, \ \phi_{i_2} : \mathring{K}_{i_2} \to \mathbb{D}$ be Riemann maps and define $\mathbb{S}_{i_1} = \phi(G_{i_1})$ and $\mathbb{S}_{i_2} = \phi(G_{i_2})$. Then the homeomorphism $\varphi := \phi_{i_2} \circ \tau \circ \phi_{i_1}^{-1} : \mathbb{S}_{i_1} \to \mathbb{S}_{i_2}$ is quasisymmetric, hence it extends to a quasiconformal map $\Phi : \overline{\mathbb{D}}_{i_1} \to \overline{\mathbb{D}}_{i_2}$. Therefore, for every $i, 1 \leq i \leq n$ we can define a quasiconformal homeomorphism $\phi_{i_2}^{-1} \circ \Phi \circ \phi_{i_1} : K_{i_1} \to K_{i_2}$, and thus K_{λ_1} is quasiconformally homeomorphic to K_{λ_2} .

Finally, either $\lambda_1, \lambda_2 \in M_f$, or both $\lambda_1, \lambda_2 \notin M_f$, since there can not be a homeomorphism between a connected set and a disconnected one.

The following proposition holds (for the proof of this statement we refer to the proof of Prop. 11 in [DH], or to the proof of Prop. 3.1.4 in [L1])

Proposition 2.4. 1. The interior of $M_f \subset R$,

2. $R = \Lambda \setminus \partial M_f$

3 Holomorphic motion of a fundamental annulus A_{λ_0} and Tubings

In [L] we proved that a degree 2 parabolic-like map is hybrid conjugate to a member of the family $Per_1(1)$, by changing its external class into h_2 , the external class of the family $Per_1(1)$. In other words we glued outside a degree 2 parabolic-like map f the map h_2 . More precisely, we constructed a quasiconformal C^1 diffeomorphism $\tilde{\psi}$ between a fundamental annulus of the parabolic-like map and a fundamental annulus of h_2 . Then we pulled back by $\tilde{\psi}$ the standard structure σ_0 , and we obtained an almost complex structure σ_1 . In order to spread σ_1 by the dynamics, we replaced the parabolic-like map with h_2 on Δ , and hence we obtained a bounded almost complex structure σ invariant under the dynamics of the new map \tilde{f} . Finally, by integrating σ we could costruct a parabolic-like map hybrid conjugate to f and with external map h_2 .

In this paper we want to perform this surgery for an analytic family of parabolic-like maps, and we want to do it with some regularity with respect to the parameter. Hence we start by defining a family of quasiconformal maps between a fundamental annulus of h_2 and a fundamental annulus of f_{λ} which depends holomorphically on the parameter. In analogy with the polynomiallike setting we will call this family a *holomorphic Tubing*. Therefore we should start by constructing a *fundamental annulus* for h_2 and for $(f_{\lambda})_{\lambda \in \Lambda}$

In [L] we already costructed a quasiconformal C^1 -diffeomorphism $\tilde{\psi}$ between a fundamental annulus of the parabolic-like map and a fundamental annulus of h_2 . That construction shows that the fundamental annulus for h_2 depends on the parabolic-like map we started with. Therefore in this section we will first fix a $\lambda_0 \in \Lambda$, construct a fundamental annulus for h_2 and one for f_{λ_0} , and recall the quasiconformal C^1 -diffeomorphism $\tilde{\psi}$ between these fundamental annuli. Then we will derive fundamental annuli for f_{λ} from the fundamental annulus of f_{λ_0} , and we will construct a holomorphic motion between them. Finally we will obtain a holomorphic Tubing by composing $\tilde{\psi}$ and the holomorphic motion.

Notation. The term fundamental annulus is used here not in the sense of covering maps.

3.0.1 A fundamental annulus A for h_2

The map $h_2(z) = \frac{z^2+1/3}{1+z^2/3}$ is the external map of the family $Per_1(1)$ (see Prop. 5.1 in [L]). Let $h_2 : W' \to W$ (where $W = \{z : \exp(-\epsilon) < |z| < \exp(\epsilon)\}, \epsilon > 0$, and $W' = h_2^{-1}(W)$) be a degree 2 covering. Choose $\lambda_0 \in \Lambda$.

Let h_{λ_0} be an external map of f_{λ_0} , and z_0 be its parabolic fixed point and define $\gamma_{h_{\lambda_0}+} = \alpha_{\lambda_0}(\gamma_{\lambda_0+}), \ \gamma_{h_{\lambda_0}-} = \alpha_{\lambda_0}(\gamma_{\lambda_0-})$ (where $\alpha : \mathbb{C} \setminus K_{\lambda} \to \mathbb{C} \setminus \overline{\mathbb{D}}$ is the isomorphism which defines h_{λ_0}). Let $\Xi_{h_f\pm}$ be repelling petals for the parabolic fixed point z_0 which intersect the unit circle and $\phi_{\pm}: \Xi_{h_{\pm}} \to \mathbb{H}_-$ be Fatou coordinates for h_{λ_0} with axis tangent to the unit circle at the parabolic fixed point z_0 .

Let $\Xi_{h\pm}$ be repelling petals which intersect the unit circle for the parabolic fixed point z = 1 of h_2 , and let $\phi_{\pm} : \Xi_{h\pm} \to \mathbb{H}_-$ be Fatou coordinates for h_2 with axis tangent to the unit circle at 1.

Define $\widetilde{\gamma}_{+} = \widetilde{\phi}_{+}^{-1}(\phi_{h_{\lambda_0}+}(\gamma_{h_{\lambda_0}+}))$ and $\widetilde{\gamma}_{-} = \widetilde{\phi}_{-}^{-1}(\phi_{h_{\lambda_0}-}(\gamma_{h_{\lambda_0}-})).$

Define $\widetilde{\Delta}_W = h_2(\Delta_W \cap \Delta'_W), \quad \widetilde{W} = \Omega_W \cup \widetilde{\gamma} \cup \widetilde{\Delta}_W, \quad \widetilde{W}' = h_2^{-1}(\widetilde{W}), \quad \widetilde{\Omega}'_W = 0$ $\Omega'_W \cap \widetilde{W}', \ \widetilde{\Delta}'_W = \Delta'_W \cap \widetilde{W}' \text{ and } Q_W = \Omega_W \setminus \widetilde{\Omega}'_W.$ We call fundamental annulus for h_2 the topological annulus $A = W \setminus (\Omega'_W \cup \mathbb{D}).$

A fundamental annulus A_{λ_0} for f_{λ_0} and a quasiconformal C^1 3.0.2diffeomorphism $\Psi: A \to A_{\lambda_0}$

Let ψ be a quasiconformal map between ∂U_{λ_0} and the outer boundary of W, such that $\psi(\gamma_{\lambda_0+}(1)) = \widetilde{\gamma}_+(1)$ and $\psi(\gamma_{\lambda_0-}(1)) = \widetilde{\gamma}_-(1)$. Let $\Phi_{\Delta_{\lambda_0}} : \Delta_{\lambda_0} \to 0$ Δ_W be a quasiconformal C^1 diffeomorphism which extends by ψ on ∂U_{λ_0} and by $\phi_{\pm}^{-1} \circ \phi_{h_{\lambda_0}\pm} \circ \alpha_{\lambda_0}$ on $\gamma_{\lambda_0\pm}$ (see the proof of Thm 4.5 in [L]). Define $\widetilde{\Delta}_{\lambda_0} = \Phi_{\Delta_{\lambda_0}}^{-1}(\widetilde{\Delta}_W), \ \widetilde{\Delta'}_{\lambda_0} = \Phi_{\Delta_{\lambda_0}}^{-1}(\widetilde{\Delta}'_W), \ \widetilde{U}_{\lambda_0} = (\Omega_{\lambda_0} \cup \gamma_{\lambda_0} \cup \widetilde{\Delta}_{\lambda_0}) \subset U_{\lambda_0}.$ Consider

$$\widetilde{f}_{\lambda_0}(z) = \begin{cases} \Phi_{\Delta_{\lambda_0}}^{-1} \circ h_2 \circ \Phi_{\Delta_{\lambda_0}} & \text{on } \widetilde{\Delta'}_{\lambda_0} \\ f_{\lambda_0} & \text{on } \Omega'_{\lambda_0} \cup \gamma_{\lambda_0} \end{cases}$$

Define $\widetilde{U'}_{\lambda_0} = \widetilde{f}_{\lambda_0}^{-1}(\widetilde{U}_{\lambda_0}), \ Q_{\lambda_0} = \Omega_{\lambda_0} \setminus \overline{\widetilde{\Omega'}}_{\lambda_0}$, and the fundamental annulus $A_{\lambda_0} = U_{\lambda_0} \setminus \widetilde{\Omega'}_{\lambda_0}$. Let $\overline{\psi} : \partial \widetilde{U}_{\lambda_0} \to \partial (\widetilde{W} \cup \mathbb{D})$ be a quasiconformal map coinciding with ψ on the outer boundary of Ω_{λ_0} , and let $\psi_1 : \partial U'_{\lambda_0} \to \partial (W' \cup \mathbb{D})$ be the lift of $\bar{\psi} \circ f_{\lambda_0}$ to h_2 which preserves the dynamics on the dividing arcs.

Let $\Phi_{Q_{\lambda_0}}: Q_{\lambda_0} \to Q_W$ be a quasiconformal C^1 diffeomorphism which extends by $\overline{\psi}$ on $\partial\Omega_{\lambda_0}$, by ψ_1 on $\partial\widetilde{\Omega}'_{\lambda_0}$ and by $\widetilde{\phi}^{-1}_{\pm} \circ \phi_{h_{\lambda_0}\pm} \circ \alpha_{\lambda_0}$ on $\gamma_{\lambda_0\pm}$ (see the proof of Thm 4.5 in [L]). Define a map $\widetilde{\psi}: A_{\lambda_0} \to A$ as follows :

$$\widetilde{\psi}(z) = \begin{cases} \widetilde{\phi}_{\pm}^{-1} \circ \phi_{h_{\lambda_0} \pm} \circ \alpha_{\lambda_0} & \text{on } \gamma_{\lambda_0 \pm} \\ \Phi_{\Delta_{\lambda_0}} & \text{on } \Delta_{\lambda_0} \\ \Phi_{Q_{\lambda_0}} & \text{on } Q_{\lambda_0} \end{cases}$$

This map is a quasiconformal C^1 diffeomorphism (see the proof of Thm 4.5 in [L]) and it extends quasiconformally to the boundaries. Therefore the map $\widetilde{\Psi} := \widetilde{\psi}^{-1} : A \to A_{\lambda_0}$ is a quasiconformal C^1 diffeomorphism which extends quasiconformally to the boundaries.

3.0.3 Holomorphic motion of the fundamental annulus A_{λ_0}

Define for all $\lambda \in \Lambda$ the set $a_{\lambda} = U_{\lambda} \setminus \overline{\Omega'}_{\lambda}$. Then the set a_{λ} is a topological annulus. Define the map $\tilde{\tau} : \Lambda \times \partial a_{\lambda_0} \to \partial a_{\lambda}$ as follows:

$$\widetilde{\tau}(z) = \begin{cases} \Phi_{\lambda} & \text{on } \gamma_{\lambda_0} \\ B_{\lambda} & \text{on } \partial U_{\lambda_0} \\ f_{\lambda}^{-1} \circ B_{\lambda} \circ f_{\lambda_0} & \text{on } \partial U'_{\lambda_0} \cap \partial \Omega'_{\lambda_0} \end{cases}$$

Since Φ_{λ} and B_{λ} are holomorphic motions with disjoint images on $\partial a_{\lambda_0} \setminus \gamma_{\lambda_0 \pm}(\pm 1)$, and $f_{\lambda} : \partial U'_{\lambda} \to \partial U_{\lambda}$ is a degree *d* covering, $\tilde{\tau}$ is a holomorphic motion with basepoint λ_0 .

Since $\Lambda \approx \mathbb{D}$, by the Slodkowski's theorem we can extend $\tilde{\tau}$ to a holomorphic motion $\tilde{\tau} : \Lambda \times \widehat{\mathbb{C}} \to \mathbb{C}$. In particular we obtain a holomorphic motion of the set $\Lambda \times \widetilde{U}_{\lambda_0}$. For every $\lambda \in \Lambda$, define $\widetilde{U}_{\lambda} = \widetilde{\tau}(\widetilde{U}_{\lambda_0})$, and $\widetilde{\Delta'}_{\lambda} = \widetilde{\tau}(\widetilde{\Delta'}_{\lambda_0})$. Define for every $\lambda \in \Lambda$ the map \widetilde{f}_{λ} as follows:

$$\widetilde{f}_{\lambda}(z) = \begin{cases} \widetilde{\tau} \circ \widetilde{\Psi} \circ h_2 \circ \widetilde{\Psi}^{-1} \circ \widetilde{\tau}^{-1} & \text{on } \widetilde{\Delta'}_{\lambda} \\ f_{\lambda} & \text{on } \Omega'_{\lambda} \cup \gamma_{f_{\lambda}} \end{cases}$$

and the set $\widetilde{U}'_{\lambda} = \widetilde{f}_{\lambda}^{-1}(\widetilde{U}_{\lambda})$. Finally, define for all $\lambda \in \Lambda$ the set $A_{\lambda} = U_{\lambda} \setminus \overline{\widetilde{\Omega}'}_{\lambda}$. Then the set A_{λ} is a topological annulus, and we call it the *fundamental* annulus of f_{λ} . The holomorphic motion $\widetilde{\tau} : \Lambda \times \widehat{\mathbb{C}} \to \mathbb{C}$ restricts to a holomorphic motion

$$\widehat{\tau}: \Lambda \times A_{\lambda_0} \to A_{\lambda}$$

which respects the dynamics. Note that, by construction, this holomorphic motion extends to the boundaries, and the extension respects the dynamics.

3.0.4 Holomorphic Tubings

Define $T := \hat{\tau} \circ \tilde{\Psi} : \Lambda \times A \to A_{\lambda}$. The map T is not a holomorphic motion, since $T_{\lambda_0} = \tilde{\Psi} \neq Id$, but nevertheless it is quasiconformal in z for every fixed $\lambda \in \Lambda$ and holomorphic in λ for every fixed $z \in A$.

Definition 3.1. Let us denote by holomorphic tubing the map $T := \hat{\tau} \circ \tilde{\Psi} : \Lambda \times A \to A_{\lambda}$.

By construction, $T_{\lambda_0} = \hat{\tau} \circ \tilde{\Psi} = Id \circ \tilde{\Psi} = \tilde{\psi}^{-1} : A \to A_{\lambda_0}$ is a quasiconformal map which defines an almost complex structure μ_{λ_0} which gives a straightening map. Indeed, for every $\lambda \in \Lambda$ we define on U_{λ} the Beltrami form μ_{λ} as follows:

$$\mu_{\lambda}(z) = \begin{cases} \mu_{\lambda,0} = \widehat{T_{\lambda}}_{*}(\sigma_{0}) & \text{on } A_{\lambda} \\ \mu_{\lambda,n} = (\widetilde{f_{\lambda}}^{n})^{*} \mu_{\lambda,0} & \text{on } A_{\lambda,n} = (\widetilde{f_{\lambda}})^{-n} (Q_{f_{\lambda}} \cup \widetilde{\Delta}_{\lambda}) \\ 0 & \text{on } K_{\lambda} \end{cases}$$

For every λ the map \widehat{T}_{λ} is quasiconformal, then its inverse is quasiconformal, hence $||\mu_{\lambda,0}||_{\infty} \leq k < 1$ on every compact subset of Λ . On $\widetilde{\Omega}'_{\lambda}$ the Beltrami form $\mu_{\lambda,n}$ is obtained by spreading $\mu_{\lambda,0}$ by the dynamics of f_{λ} , which is holomorphic, while on Δ_{λ} the Beltrami form $\mu_{\lambda,n}$ is constant for all n (indeed on Δ_{λ} the Beltrami form is defined by $\mu_{\lambda,0} = \widehat{T}_{\lambda*}(\sigma_0)$, and $\mu_{\lambda,n} = \mu_{\lambda,0}, \forall n$). Hence the dilatation of $\mu_{\lambda,i}$ is constant, and $||\mu_{\lambda}||_{\infty} = ||\mu_{\lambda,0}||_{\infty}$, which is bounded. By the measurable Riemann mapping theorem ([Ah]) for every $\lambda \in \Lambda$ there exists $\phi_{\lambda} : U_{\lambda} \to \mathbb{D}$ quasiconformal map such that $(\phi_{\lambda})^* \mu_0 = \mu_{\lambda}$. Finally, for every $\lambda \in \Lambda$ the map $g_{\lambda} = \phi_{\lambda} \circ f_{\lambda} \circ \phi_{\lambda}^{-1}$ is the parabolic-like map hybrid conjugate to f_{λ} and holomorphically conjugate to a member of the family $Per_1(1)$.

3.0.5 Lifting Tubings

By construction, the holomorphic motion $\hat{\tau}$ extends to a holomorphic motion of the boundaries, and the quasiconformal C^1 diffeomorphism $\tilde{\Psi}$ extends as a quasiconformal map between closed annuli. Therefore, a holomorphic Tubing T extends to a holomorphic tubing from a closed fundamental annulus of h_2 to a closed fundamental annulus of f_{λ} , and the extension respects the dynamics.

Let us lift the Tubing T. Define $A_{\lambda,0} = \widetilde{U}_{\lambda} \setminus \widetilde{\Omega}_{\lambda}$, $B_{\lambda,1} = \widetilde{f}_{\lambda}^{-1}(A_{\lambda,0})$, $A_0 = \overline{\widetilde{W}}_{\lambda} \setminus \widetilde{\Omega}_W$ and $B_1 = h_2^{-1}(A_0)$. Hence $\widetilde{f}_{\lambda} : B_{\lambda,1} \to A_{\lambda,0}$ and $h_2 : B_1 \to A_0$ are degree 2 covering maps, and, since by construction $T_{\lambda}(A_0) = A_{\lambda,0}$, we can lift the Tubing T_{λ} to $T_{\lambda,1} := \widetilde{f}_{\lambda}^{-1} \circ T_{\lambda} \circ h_2 : B_1 \to B_{\lambda,1}$ (such that $T_{\lambda,1} = T_{\lambda}$ on $B_1 \cap B_0$).

Define recursively $A_{\lambda,n} = B_{\lambda,n} \cap \widetilde{U}, B_{\lambda,n+1} = \widetilde{f}_{\lambda}^{-1}(A_{\lambda,n}), A_n = B_n \cap \widetilde{W}$ and $B_{n+1} = h_2^{-1}(A_n)$. Hence $\widetilde{f}_{\lambda} : B_{\lambda,n+1} \to A_{\lambda,n}$ and $h_2 : B_{n+1} \to A_n$ are degree 2 covering maps, and we can lift the Tubing to $T_{\lambda,n+1} := \widetilde{f}_{\lambda}^{-1} \circ T_{\lambda,n} \circ h_2 : B_{n+1} \to B_{\lambda,n+1}$ (such that $T_{\lambda,n+1} = T_{\lambda,n}$ on $B_{n+1} \cap B_n$).

In the case K_{λ} is connected, we can lift the Tubing T_{λ} to all of $W \setminus \mathbb{D}$. If K_{λ} is not connected, the maximum domain we can lift the Tubing T_{λ} to is B_{n_0} , such that B_{λ,n_0} contains the critical value of f_{λ} .

4 Properties of the map χ

Consider the map $\chi : M_f \to M_1 \setminus \{1\}$ (defined in 1) which associates to each $\lambda \in M_f$ the multiplier of the fixed point of the map P_A hybrid equivalent to f_{λ} . As we said in the introduction, the aim of this paper is to prove that this map extends to the whole of Λ , and the restriction to M_f is a branched covering of $M_1 \setminus \{1\}$. In this section, we will first extend the map χ to all of Λ (see 4.1), then prove that the map $\chi : \Lambda \to \mathbb{C}$ is continuous (see 4.2) and finally that it depends analytically on λ for $\lambda \in M_f$ (see 4.6).

4.1 Extending the map χ to all of Λ

We can extend the map χ to all of Λ by Tubings. Since Tubings are not unique, the extension given here (which follows the one in [DH]) is not canonical, but it is anyway, given a Tubing, the 'natural' one.

Let T_{λ} be a holomorphic tubing for the analytic family of parabolic-like maps **f**. Call ω_{λ} the critical point of f_{λ} and let n be such that $f_{\lambda}^{n}(\omega_{\lambda}) \in$ $A_{\lambda}, f_{\lambda}^{n-1}(\omega_{\lambda}) \notin A_{\lambda}$. Hence we can iterativaly lift the holomorphic tubing T_{λ} to $T_{\lambda,n-1} := \tilde{f}_{\lambda}^{-1} \circ T_{\lambda,n-2} \circ h_{2} = f_{\lambda}^{-(n-1)} \circ T_{\lambda} \circ h_{2}^{n-1} : B_{n-1} \to B_{\lambda,n-1}$ (where $h_{2}^{n-1}, \tilde{f}_{\lambda}^{-(n-1)}$ are the branches which preserve the dynamics on the overlapping domains, see 3.0.5).

We can therefore extend the map χ by setting:

$$\chi : \Lambda \setminus M_f \to \mathbb{C} \setminus M_1$$
$$\lambda \to \Phi^{-1} \circ T_{\lambda, n-1}^{-1}(\omega_\lambda)$$

where $\Phi : \mathbb{C} \setminus M_1 \to \mathbb{C} \setminus \overline{\mathbb{D}}$ is the canonical isomorphism between the complement of M_1 and the complement of the unit disk. Since the maps $h_2: B_{n-1} \to A_{n-2}$ and $\tilde{f}_{\lambda}: B_{\lambda,n-1} \to A_{\lambda,n-2}$ are degree 2 coverings, the map Φ is an isomorphism, and the Tubing T_{λ} is a holomorphic tubing (and then quasiconformal in z) the map $\chi: \Lambda \setminus M_f \to \mathbb{C} \setminus M_1$ is quasiregular.

Note that the range of the extension of χ is a *proper subset* of \mathbb{C} . As we pointed out in 2.1, there is no $\lambda \in \Lambda$ such that f_{λ} is hybrid equivalent to $P_0 = z + 1/z$, hence the range does not contain the parameter B = 1, the so-called *root*.

4.2 Continuity of χ in degree 2

In this section we want to prove that the map $\chi : \Lambda \to \mathbb{C}$ is continuous. Since the map $\chi : \Lambda \setminus M_f \to \mathbb{C} \setminus M_1$ is quasiregular, we will start by proving that χ is continuous on \mathring{M}_f , and then we will prove continuity on the whole of Λ . For every $\lambda \in M_f$ the parabolic-like map f_{λ} is hybrid conjugate to a unique member of the family $Per_1(1)$. This means that, if μ , μ' are two different Beltrami forms on U_{λ} obtained by spreading by the dynamics of \widetilde{f}_{λ} , \widetilde{f}'_{λ} the pull back of the standard structure under two different quasiconformal maps $\phi : A_{\lambda} \to A$, and $\phi' : A_{\lambda} \to A$, then $P_{A(\lambda)} = \phi \circ \widetilde{f}_{\lambda} \circ \phi^{-1}$ and $P_{A'(\lambda)} = \phi' \circ \widetilde{f}'_{\lambda} \circ \phi'^{-1}$ are in the same class $[P_A]$. For this reason we are free to use a different Tubing $T'_{\lambda} = \widehat{\tau'} \circ \widetilde{\Psi} : A \to A_{\lambda_0}$ which defines a different almost complex structure μ'_{λ} on U_{λ} but yields to the same class hybrid conjugate to f_{λ} .

We will indeed define a different Tubing, since to prove continuity of the straightening map on \mathring{M}_f we will need the Tubing to be a C^1 -diffeomorphism in z. Therefore we start by constructing a diffeomorphic motion $\widehat{\tau'}: A_{\lambda_0} \times M_f \to A_{\lambda}$, i.e. a map no longer holomorphic in λ and quasiconformal in z but a C^1 diffeomorphism in z continuous in both (λ, z) .

4.2.1 Diffeomorphic motion

Let $(\alpha_{\lambda})_{\lambda \in \tilde{M}_{f}}$ be a family of Riemann maps $\alpha_{\lambda} : \mathbb{C} \setminus K_{\lambda} \to \mathbb{C} \setminus \overline{\mathbb{D}}$, normalized by $\alpha_{\lambda}(\infty) = \infty$ and $\alpha_{\lambda}(\gamma_{\lambda}(t)) \to 1$ as $t \to 0$. Since we can define locally on R a holomorphic motion of the Julia set (cfr. 2.2), and $\tilde{M}_{f} \subset R$ (cfr. 2.4), the family $(\alpha_{\lambda})_{\lambda \in \tilde{M}_{f}}$ is continuous on λ . Let $(h_{\lambda})_{\lambda \in \tilde{M}_{f}}$ be the associated family of external maps (see [L]), then $h_{\lambda} : W'_{\lambda} \to W_{\lambda}$ is a continuous family of holomorphic maps. In the rest of this subsection we will consider the parameter λ in the interior of M_{f} without further reference.

Define the dividing arcs $\gamma_{h_{\lambda}\pm} = \alpha_{\lambda}(\gamma_{\lambda}\pm)$, and note that the map α_{λ} extends to a homeomorphism $\alpha_{\lambda} : \gamma_{\lambda} \to \gamma_{h_{\lambda}}$ conjugating the dynamics of f_{λ} and h_{λ} . Define the set $A_{h_{\lambda}} = \alpha_{\lambda}(A_{\lambda})$. Then the set $A_{h_{\lambda}}$ is a topological annulus, and we call it the *fundamental annulus for* h_{λ} . We will construct a motion of the annulus A_{λ_0} by constructing a motion of the annulus $A_{h_{\lambda_0}}$.

The holomorphic motion $\hat{\tau} : \Lambda \times A_{\lambda_0} \to A_{\lambda}$ extends by the λ -Lemma (see [MSS]) to a holomorphic motion of the boundaries $\hat{\tau} : \Lambda \times \partial A_{\lambda_0} \to \partial A_{\lambda}$. Therefore, the family $\alpha_{\lambda} \circ \hat{\tau} \circ \alpha_{\lambda_0}^{-1} : \Lambda \times \partial A_{h_{\lambda_0}} \to \partial A_{h_{\lambda}}$ is a family of homeomorphisms, (since α_{λ} extends to a homeomorphism conjugating the dynamics on the arcs), quasisymmetric on $\partial A_{h_{\lambda_0}} \setminus z_0$, (where z_0 is the parabolic fixed point of h_{λ_0}) and continuous in (λ, z) (see Fig.1).

Let us show that the family $\alpha_{\lambda} \circ \hat{\tau} \circ \alpha_{\lambda_0}^{-1}$ is quasisymmetric on a neighborhood of the parabolic fixed point z_0 . Let $\Xi_{h_{\lambda_0}+}$, $\Xi_{h_{\lambda_0}-}$, $\Xi_{h_{\lambda}+}$, and $\Xi_{h_{\lambda_0}-}$ be the repelling petals where $\gamma_{h_{\lambda_0}+}$, $\gamma_{h_{\lambda_0}-}$, $\gamma_{h_{\lambda}+}$, and $\gamma_{h_{\lambda-}}$, respectively reside, and let $\phi_{h_{\lambda_0}\pm}: \Xi_{h_{\lambda_0}\pm} \to \mathbb{H}_-$, and $\phi_{h_{\lambda}\pm}: \Xi_{h_{\lambda}\pm} \to \mathbb{H}_-$ be Fatou coordinates, normalized by mapping the unit circle to the negative real axis.

Let $m_{\lambda+}$, $m_{\lambda-}$ be a sequence of real numbers continuous in λ , and set $\gamma_{s_{\lambda}+}(t) = \phi_{h_{\lambda+}+}^{-1}(\log_d(t) - m_{\lambda+}i), \ 0 \leq t \leq 1, \ \gamma_{s_{\lambda-}}(t) = \phi_{h_{\lambda-}-}^{-1}(\log_d(-t) + m_{\lambda-}i), \ -1 \leq t \leq 0.$ Define the translations $T_{(\lambda_0,\lambda)+} = m_{\lambda_0+}i - m_{\lambda+}i$ and $T_{(\lambda_0,\lambda)-} = -m_{\lambda_0+}i + m_{\lambda+}i.$ By proposition 3.4, (3) in [L] there exist a quasisymmetric conjugacy $\delta_0 : \gamma_{h_{\lambda_0}} \to \gamma_{s_{\lambda_0}}$ between h_{λ_0} and itself and, for every λ , there exist quasisymmetric conjugacies $\delta_{\lambda} : \gamma_{h_{\lambda}} \to \gamma_{s_{\lambda}}$ between h_{λ} and itself. The proof of proposition 3.4, (1) in [L] shows that for every λ the map $\phi_{h_{\lambda}}^{-1} \circ T_{(\lambda_0,\lambda)} \circ \phi_{h_{\lambda_0}} : \gamma_{s_{\lambda_0}} \to \gamma_{s_{\lambda}}$ is a quasisymmetric conjugaciy between h_{λ_0} and h_{λ} . Writing the map $\alpha_{\lambda} \circ \hat{\tau} \circ \alpha_{\lambda_0}^{-1}|_{\gamma_{h_{\lambda_0}}} : \gamma_{h_{\lambda_0}} \to \gamma_{h_{\lambda}}$ as $\delta_{\lambda}^{-1} \circ \phi_{h_{\lambda}}^{-1} \circ T_{(\lambda_0,\lambda)} \circ \phi_{h_{\lambda_0}} \circ \delta_0$, is now clear that this map is quasisymmetric on PSfrag replaces therefore on the parabolic fixed point z_0 .

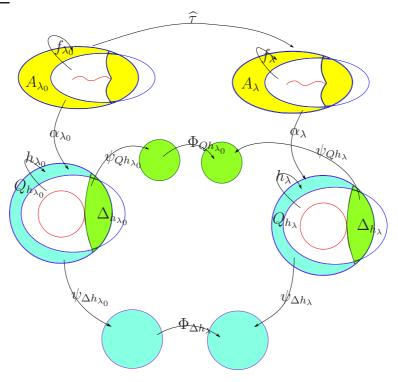


Figure 1: Construction of the diffeomorphic motion $\hat{\tau'}: A_{\lambda_0} \times \mathring{M}_f \to A_{\lambda}$.

Consider the topological annulus $A_{h_{\lambda}}$ as the union of two quasidisks: $Q_{h_{\lambda}} = \Omega_{h_{\lambda}} \setminus \overline{\widetilde{\Omega'}}_{h_{\lambda}}$ and $\Delta_{h_{\lambda}}$ (see Figure 1). The sets $\partial Q_{h_{\lambda}}$ and $\partial \Delta_{h_{\lambda}}$ are quasicircles, since they are piecewise C^1 closed curves with non zero interior angles. Indeed, $\gamma_{h_{\lambda}+}$ and $\gamma_{h_{\lambda}-}$ are tangent to \mathbb{S}^1 at the parabolic fixed point (see [L]), and we can assume the angles between $\gamma_{h_{\lambda}\pm}$ and $\partial(W_{\lambda}\cup\mathbb{D})$, $\partial(W'_{\lambda}\cup\mathbb{D})$ 'close to $\pi/2$ '-in the sense that we can assume them to be positive and smaller then π - (we may take parabolic-like restrictions). To obtain a diffeomorphic motion of the annulus $A_{h\lambda_0}$ we construct diffeomorphic motions of the quasidisks $Q_{h\lambda_0}$ and $\Delta_{h\lambda_0}$ using the Douady-Earle extension. Let $\psi_{Q_\lambda} : Q_{h_\lambda} \to \mathbb{D}$, $\lambda \in \mathring{M}_f$ be a family of Riemann maps depending continuously on λ , and let $\phi_{Q_\lambda} : \mathbb{D} \to Q_{h_\lambda}$ be the family of inverse maps. Then ϕ_{Q_λ} depends continuously on λ and extends continuously to the boundaries, and since ∂Q_{h_λ} is a quasicircle the family $\phi_{Q_\lambda} : \mathbb{S}^1 \to \partial Q_{h_\lambda}$ is quasisymmetric in z and continuous in (λ, z) . Hence the family of quasisymmetric homeomorphisms $\varphi_{Q_\lambda} := \phi_{Q_\lambda}^{-1} \circ \alpha_\lambda \circ \widehat{\tau} \circ \alpha_{\lambda_0}^{-1} \circ \phi_{Q_{\lambda_0}} : \mathbb{S}^1 \to \mathbb{S}^1$ continuous in (λ, z) , extends (cfr. [DE]) to a family of quasiconformal maps $\Phi_{Q_\lambda} : \overline{\mathbb{D}} \to \overline{\mathbb{D}}$, which are C^1 diffeomorphism on \mathbb{D} , continuous in (λ, z) . Then $\widehat{\Psi}_{Q_\lambda} := \phi_{Q_\lambda} \circ \Phi_{Q_\lambda} \circ \psi_{Q_{\lambda_0}} : Q_{h_{\lambda_0}} \to Q_{h_\lambda}$ is a family of quasiconformal maps which are C^1 diffeomorphisms, depending continuously on (λ, z) (see Fig.1).

On the other hand, let $\psi_{\Delta h_{\lambda}} : \Delta_{h_{\lambda}} \to \mathbb{D}$ be a family of Riemann maps depending continuously on λ , and let $\phi_{\Delta h_{\lambda}} : \mathbb{D} \to \Delta_{h_{\lambda}}$ be the family of inverse maps. Then $\phi_{\Delta h_{\lambda}}$ depends continuously on λ , and it extends continuously to the boundary. Moreover, since $\partial \Delta_{h_{\lambda}}$ is a quasicircle, the restriction $\phi_{\Delta h_{\lambda}} : \mathbb{S}^1 \to \partial \Delta_{h_{\lambda}}$ is quasisymmetric. Define the family of homeomorphisms $\varphi_{\Delta h_{\lambda}} := \phi_{\Delta h_{\lambda}}^{-1} \circ \alpha_{\lambda} \circ \hat{\tau} \circ \alpha_{\lambda_0}^{-1} \circ \phi_{\Delta h_{\lambda_0}} : \mathbb{S}^1 \to \mathbb{S}^1$ continuous in (λ, z) . How we saw before, the map $\alpha_{\lambda} \circ \hat{\tau} \circ \alpha_{\lambda_0}^{-1}$ is a quasisymmetric homeomorphism, hence the map $\varphi_{\Delta h_{\lambda}} : \mathbb{S}^1 \to \mathbb{S}^1$ is a quasisymmetric homeomorphism. Therefore the family $\varphi_{\Delta h_{\lambda}}$ extends by the Douady-Earle extension (see [DE]) to a family of quasiconformal maps $\Phi_{\Delta h_{\lambda}} : \overline{\mathbb{D}} \to \overline{\mathbb{D}}$, real-analytic diffeomorphisms on \mathbb{D} , continuous in (λ, z) .

Therefore, the family $\widehat{\Psi}_{\Delta_{\lambda}} := \phi_{\Delta_{\lambda}} \circ \Phi_{\Delta h_{\lambda}} \circ \psi_{\Delta_{\lambda_0}} : \Delta_{h_{\lambda_0}} \to \Delta_{h_{\lambda}}$ is a continuous (in both (λ, z)) family of quasiconformal maps which are C^1 diffeomorphisms, and which extends to $\alpha_{\lambda} \circ \Phi_{\lambda} \circ \alpha_{\lambda_0}^{-1}$ on $\gamma_{h_{\lambda}+}$ and $\gamma_{h_{\lambda}-}$.

Hence we can define a diffeomorphic motion $\hat{\tau'}: A_{\lambda_0} \times \mathring{M}_f \to A_\lambda$ as follows:

$$\widehat{\tau'}(z) = \begin{cases} \alpha_{\lambda}^{-1} \circ \widehat{\Psi}_{Q_{\lambda}} \circ \alpha_{\lambda_{0}} & \text{on } Q_{\lambda_{0}} \\ \alpha_{\lambda}^{-1} \circ \widehat{\Psi}_{\Delta h_{\lambda}} \circ \alpha_{\lambda_{0}} & \text{on } \Delta_{\lambda_{0}} \\ \Phi_{\lambda} & \text{on } \partial Q_{\lambda_{0}} \cap \partial \Delta_{\lambda_{0}} = \gamma_{\lambda_{0}+}[1/d, 1] \cup \gamma_{\lambda_{0}-}[-1/d, -1] \end{cases}$$

where $\Phi : \Lambda \times \gamma_{\lambda_0} \to \mathbb{C}$ is the holomorphic motion of the dividing arcs (see 2.1). The family $\hat{\tau'} : A_{\lambda_0} \times \mathring{M}_f \to A_{\lambda}$ is a family of quasiconformal maps which are C^1 diffeomorphisms, and which are continuous as a function of (λ, z) .

We can now define a tubing which is quasiconformal and a C^1 -diffeomorphism in z, and continuous in (λ, z) . **Definition 4.1.** Let us call **diffeomorphic tubing** the map $\widehat{T} := \widehat{\tau'} \circ \widetilde{\Psi}$: $\mathring{M}_f \times A \to A_\lambda$, where $\widetilde{\Psi} : A \to A_{\lambda_0}$ is the quasiconformal C^1 diffeomorphism constructed in 3.0.2.

Using a diffeomorphic Tubing it is possible to prove the following proposition, for a proof of which we refer to Prop. 3.3.2 in [L1] or to Prop. 12 in [DH].

Proposition 4.2. On the open set M_f both ϕ_{λ} and $P_{A_{\lambda}}$ depend continuously on λ .

4.2.2 Continuity of χ on Λ

Proposition 4.3. Suppose A_1 , $A_2 \in \mathbb{C}$, with $B_1 = 1 - (A_1)^2 \in \partial M_1$. If the map P_{A_1} and P_{A_2} are quasiconformally conjugate, then $(A_1)^2 = (A_2)^2$.

Proof. See Prop. 7 in [DH], or Prop. 3.3.3 in [L1]

For the proof of the following statements see the Lemma at page 313 and the Prop. 14 in [DH] or Prop 3.3.4 and 3.3.5 in [L1].

Proposition 4.4. Choose $\lambda_0 \in \Lambda$ and let (λ_n) be a sequence in Λ converging to λ_0 . Then there exists a subsequence $(\lambda_k^*) = (\lambda_{k_n})$ such that the maps $P_{A_k^*}$ converge to a map \widetilde{P}_A and such that the $\phi_{\lambda_k^*}$ converge uniformly on every compact subset of U_{λ_0} to a quasi-conformal equivalence $\widetilde{\phi}$ between f_{λ_0} and \widetilde{P}_A .

Note that the limit $\tilde{\phi}$ of a subsequence $\phi_{\lambda_k^*}$ of hybrid conjugacies between the maps $f_{\lambda_k^*}$ and $P_{A_k^*}$ is just a quasiconformal conjugacy between the limit maps f_{λ_0} and \tilde{P} . The reason is that $\overline{\partial}\phi_{\lambda_k^*} = 0$ on a measure zero set does not imply $\overline{\partial}\tilde{\phi} = 0$ on a set with positive measure, and when $\lambda_n \to \lambda_0$ with $\lambda_n \notin M_f$ and $\lambda_0 \in \partial M_f$, the filled Julia sets of the maps belonging to the subsequences $f_{\lambda_k^*}$ and $P_{A_k^*}$ are without interior, while the filled Julia set of limit maps f_{λ_0} and \tilde{P} may have interior.

Proposition 4.5. The map $\chi : \Lambda \to \mathbb{C}$ is continuous.

4.3 Analicity of χ on the interior of M_f

In this section we prove that the map $\chi : \Lambda \to \mathbb{C}$ depends analytically on λ for $\lambda \in \mathring{M}_f$ (Corollary 4.1), and that for all $B \in M_1 \setminus \{1\}, \chi^{-1}(B)$ is a complex analytic subset of M_f .

Proposition 4.6. Let $f = (f_{\lambda} : U'_{\lambda} \to U_{\lambda})$ and $g = (g_{\iota} : V'_{\iota} \to V_{\iota})$ be analytic families of parabolic-like maps of degree 2 parametrized respectively by Λ , $\Lambda \approx \mathbb{D}$ and I, $I \approx \mathbb{D}$. Then the set $\Gamma \subset M_f \times M_g$ of those (λ, ι) for which f_{λ} and g_{ι} are hybrid equivalent is a complex-analytic subset of $M_f \times M_g$.

Proof. The proof follows the one in [DH], with the differences given by the geometry of our setting. Choose $\iota_0 \in M_g$ and let $T_g : I \times A \to A_\iota$ be a holomorphic tubing for $(g_{\iota})_{i \in I}$ (see 3.0.3). This defines a dividing arc $\tilde{\gamma}$ and a fundamental annulus A for h_2 (see 4.2). Choose $\lambda_0 \in M_f$ and let Λ' be a neighborhood of λ_0 in M_f . In order to construct a holomorphic tubing for $(f_{\lambda})_{\lambda \in \Lambda'}$ which respects the fundamental annulus A for h_2 we first need to replace the dividing arc γ_{λ_0} with dividing arcs isotopic to it and such that the map $\phi_{h_{\lambda_0}} \circ \phi_h$ (where $\phi_{h_{\lambda_0}}$, ϕ_h are repelling Fatou coordinates for the external map h_{λ_0} of f_{λ_0} and h respectively) is a quasisymmetric conjugacy between $\alpha_{\lambda_0}(\gamma_{\lambda_0})$ and $\widetilde{\gamma}$. Moreover, we need that, for every $\lambda \in \Lambda', \gamma_{\lambda} := \phi_{\lambda}^{-1} \circ \phi_h(\widetilde{\gamma})$ is a dividing arc for f_{λ} isotopic to the original. For this aim take, if necessary, a parabolic-like restriction of f_{λ_0} such that, for all $\lambda \in \Lambda', U_{\lambda_0} \subseteq U_{\lambda}$, and there exists U_+ , U_- neighborhoods of $\gamma_{\lambda_0}(1)$, $\gamma_{\lambda_0}(-1)$ respectively in ∂U_{λ_0} such that: for all $\lambda \in \Lambda'$, $\gamma_{\lambda\pm} \cap \partial U_{\lambda_0} \in U_{\pm}$ and $\phi_{\lambda\pm}(U_{\pm})$ crosses $\phi_{\lambda_0\pm} \circ (\alpha_{\lambda_0\pm})^{-1} \circ$ $(\phi_{h_{\lambda_0}\pm})^{-1} \circ \phi_{h\pm}(\widetilde{\gamma}_{\pm})$ once and without horizontal slopes. Then, redefine the dividing arcs as $\gamma_{\lambda} := \phi_{\lambda}^{-1} \circ \phi_h(\widetilde{\gamma})$. This redefines on Λ' the holomorphic motion Φ_{λ} of the dividing arcs as $\Phi_{\lambda}(\gamma_{\lambda_0}) = \phi_{\lambda}^{-1} \circ \phi_{\lambda_0}(\gamma_{\lambda_0})$. For all $\lambda \in \Lambda'$, $(f_{\lambda}, U'_{\lambda}, U_{\lambda_0}, \gamma_{\lambda})$ is a parabolic-like restriction of $(f_{\lambda}, U'_{\lambda}, U_{\lambda}, \gamma_{\lambda})$ (note that the dividing arcs are isotopic but they do not coincide), and that $(f_{\lambda})_{\lambda \in \Lambda'}$ (where $f_{\lambda}: U'_{\lambda} \to U_{\lambda_0}$ is an analytic (sub)family of parabolic like maps (note that the boundaries still move holomorphically).

Let $\Psi_{\lambda_0} : A \to A_{\lambda_0}$ be a quasiconformal C^1 diffeomorphism whose restriction $\Psi_{\lambda_0} : \tilde{\gamma} \to \gamma_{\lambda_0}$ conjugates dynamics (the costruction of Ψ_{λ_0} is given by 3.0.2, the only difference is that the map which extends the quasiconformal C^1 diffeomorphism Ψ_{λ_0} on γ_{λ} here is $\phi_h^{-1} \circ \phi_{\lambda}(\gamma_{\lambda})$). Define the holomorphic motion $\hat{\tau} : \Lambda' \times \partial(U_{\lambda_0} \setminus \Omega'_{\lambda_0}) \to \partial(U_{\lambda_0} \setminus \Omega'_{\lambda})$ as follows:

$$\widehat{\tau}_{\lambda}(z) := \begin{cases} Id & \text{on } U_{\lambda_0} \\ \Phi_{\lambda} & \text{on } \gamma_{\lambda_0} \\ f_{\lambda}^{-1} \circ f_{\lambda_0} & \text{on } \partial U'_{\lambda_0} \cap \partial \Omega_{\lambda} \end{cases}$$

where f_{λ}^{-1} is the branch which preserves the dynamics on the dividing arcs. Let $\overline{\tau} : \Lambda' \times A_{\lambda_0} \to A_{\lambda}$ be the restriction to the fundamental annulus A_{λ_0} of the extension (given by the Slodkowski theorem) to $\widehat{\mathbb{C}}$ of the holomorphic motion $\widehat{\tau}$. Therefore, $T_f := \overline{\tau} \circ \Psi_{\lambda_0} : \Lambda' \times A \to A_{\lambda}$ is a holomorphic tubing for $(f_{\lambda})_{\lambda \in \Lambda'}$ which respects the fundamental annulus A for h_2 . Define for any $(\lambda \times \iota) \in \Lambda' \times M_g$ the map (see Figure 2):

$$\delta_{(\lambda,\iota)} := T_g \circ T_f^{-1} : \Lambda' \times M_g \times A_\lambda \to A_\iota,$$

and define for any $\iota \in M_g$ the map:

$$\widetilde{\delta}_{(\iota)} := \delta_{\lambda,\iota} \circ \overline{\tau}_{\lambda} = T_g \circ \Psi_{\lambda_0}^{-1} : M_g \times A_{\lambda_0} \to A_{\iota}$$

In order to prove that the set Γ of those (λ, ι) for which f_{λ} and g_{ι} are hybrid equivalent is a complex-analytic subset of $M_f \times M_g$ we will now prove that:

- 1. For every $(\lambda, \iota) \in \Lambda' \times M_g$, the map $\delta_{(\lambda,\iota)}$ defines an almost complex structure on U_{λ_0} which depends *holomorphically* on (λ, ι) ;
- 2. the set of (λ, ι) for which the map $\delta_{(\lambda,\iota)} : A_{\lambda} \to A_{\iota}$ extends to a holomorphic map $\alpha : U_{\lambda_0} \to U_{\iota}$ which conjugates f_{λ} and g_{ι} equals Γ ;
- 3. the set of (λ, ι) for which the map $\delta_{(\lambda,\iota)} : A_{\lambda} \to A_{\iota}$ extends to a holomorphic map $\alpha : U_{\lambda_0} \to U_{\iota}$ is a complex analytic subset of $M_f \times M_g$.

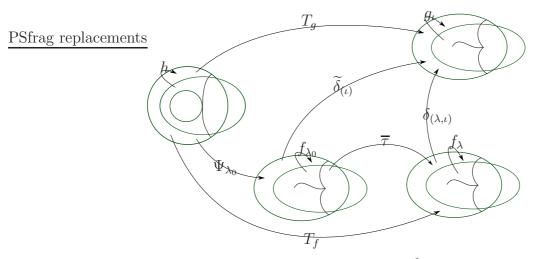


Figure 2: Construction of the maps $\delta_{(\lambda,\iota)} := T_{g_{\iota}} \circ T_{f_{\lambda}}^{-1} : \Lambda' \times M_g \times A_{f_{\lambda}} \to A_{g_{\iota}}$ and $\widetilde{\delta}_{(\iota)} := \gamma_{(\lambda,\iota)} \circ \tau_{\lambda} = T_{g_{\iota}} \circ T_{f_{\lambda_0}}^{-1} : \Lambda' \times A_{f_{\lambda_0}} \to A_{g_{\iota}}.$

Remark 4.1. By costruction, for every $\lambda \in \Lambda'$ the range of the parabolic-like restriction of f_{λ} is U_{λ_0} . The fundamental annulus of f_{λ} is still dependent on λ , since it is $A_{\lambda} = U_{\lambda_0} \setminus \overline{\widetilde{\Omega'}}_{\lambda}$.

(1) For every $\lambda \in \Lambda' \setminus \lambda_0$ define on U_{λ_0} the following Beltrami form:

$$\nu_{(\lambda,\iota)}(z) := \begin{cases} \nu_{\lambda,\iota,0} = (\delta_{(\lambda,\iota)})^* \mu_0 & \text{on } A_\lambda \\ (\widetilde{f}^n_{(\lambda,\iota)})^* \nu_{\lambda,\iota,0} & \text{on } A_{f_\lambda,n} = \widetilde{f}^{-n}_{(\lambda,\iota)}(A_{f_\lambda}) \\ 0 & \text{on } K_{f_\lambda} \end{cases}$$

where in this case the map $\tilde{f}_{(\lambda,\iota)}$ which spreads the Beltrami form $\nu_{\lambda,\iota,0}$ depends on both (λ,ι) , and it is defined as follows:

$$\widetilde{f}_{(\lambda,\iota)}(z) = \begin{cases} \delta_{(\lambda,\iota)}^{-1} \circ \widetilde{g}_{\iota} \circ \delta_{(\lambda,\iota)} & \text{on } \widetilde{\Delta_{\lambda}}' \\ f_{\lambda} & \text{on } \widetilde{\Omega}_{\lambda}' \end{cases}$$

where \widetilde{g}_{ι} is as in 3.0.2. Note that, even if $\widetilde{f}_{(\lambda,\iota)}$ depends on both (λ,ι) , its range is still $\widetilde{U}_{\lambda_0}$. Indeed, $T_{f_{\lambda}}^{-1}(\widetilde{\Delta}'_{\lambda}) = \widetilde{\Delta}'_W$, $T_{g_{\iota}}(\widetilde{\Delta}'_W) = \widetilde{\Delta}'_{\iota}$, $g_{\iota}(\widetilde{\Delta}'_{\iota}) = \widetilde{\Delta}_{\iota}$, $T_{g_{\iota}}(\widetilde{\Delta}_{\iota}) = \widetilde{\Delta}_W$ and finally $T_{f_{\lambda}}(\widetilde{\Delta}_W) = \widetilde{\Delta}_{\lambda}$ (see Fig. 2). For λ_0 define on U_{λ_0} the following Beltrami form:

$$\widetilde{\nu}_{\iota}(z) := \begin{cases} \widetilde{\nu}_{\iota,0} = \widetilde{\delta}^*_{(\iota)}(\mu_0) & \text{on } A_{\lambda_0} \\ (\widetilde{f}^n_{(\lambda_0,\iota)})^* \nu_{\iota,0} & \text{on } A_{f_{\lambda_0},n} = \widetilde{f_{\lambda_0}}^{-n} (A_{f_{\lambda_0}}) \\ 0 & \text{on } K_{f_{\lambda_0}} \end{cases}$$

For every $z \in U_{\lambda_0}$ the family of Beltrami forms $\widetilde{\nu}_{\iota}$ depends holomorphically on ι . Indeed, $\widetilde{\nu}_{\iota,0} = \widetilde{\delta}_{\iota}^*(\mu_0) = (T_{g_{\iota}} \circ \Psi_{\lambda_0}^{-1})^*(\mu_0) = (\Psi_{\lambda_0})_*(T_{g_{\iota}}^*\mu_0)$ is complex analytic in ι because T_g is a holomorphic tubing and Ψ_{λ_0} does not depend on ι . The Beltrami form $\widetilde{\nu}_{\iota,0}$ is spread on $\widetilde{\Omega}'_{\lambda_0}$ by the dynamics of f_{λ_0} (which does not depends on λ nor on ι), and on Δ_{λ_0} it is constant, hence for every $z \in U_{\lambda_0}$ the family $\widetilde{\nu}_{\iota}$ still depends holomorphically on ι .

By the Measurable Riemann Mapping theorem with parameters, there exist charts $\tilde{\theta}_{\iota}: M_g \times U_{\lambda_0} \to \mathbb{C}$ depending analytically on ι which integrate the Beltrami form $\tilde{\nu}_{\iota}$. On the other hand, there exist charts $\theta_{\lambda,\iota}$ which integrate the Beltrami form $\nu_{\lambda,\iota}$, and by construction the following diagram commutes:

The fact that the previous diagram commutes implies that the following

diagram commutes:

hence $\widetilde{\delta}_{\iota} \circ \widetilde{\theta}_{\iota}^{-1} = \delta_{\lambda,\iota} \circ \theta_{\lambda,\iota}^{-1}$. This finally means that, since $\widetilde{\delta}_{\iota} \circ \widetilde{\theta}_{\iota}^{-1}$ depends holomorphically on the parameter ι , the map $\delta_{\lambda,\iota} \circ \theta_{\lambda,\iota}^{-1}$ depends holomorphically on the parameters (λ, ι) , even if $\delta_{\lambda,\iota} \circ \theta_{\lambda,\iota}^{-1}$ depends a priori on (λ, ι) while $\widetilde{\delta}_{\iota} \circ \widetilde{\theta}_{\iota}^{-1}$ depends only on ι .

Let us now return to integrating the Beltrami form $\nu_{\lambda,\iota}$. The next lemma says that, if $(\lambda, \iota) \in \Gamma$, there exists an integrating map $\alpha_{(\lambda,\iota)}$, extending $\delta_{(\lambda,\iota)}$, which conjugates f_{λ} to g_{ι} . This proves point (2).

Lemma 4.2 states that the set of (λ, ι) such that the map $\delta_{(\lambda,\iota)}$ extends to a map $\alpha_{(\lambda,\iota)}: U_{\lambda} \to V_{\iota}$ holomorphic with respect to θ (i.e. the set Γ) is a complex analytic submanifold. This proves point (3).

For the proofs of these two Lemmas we refer to [DH], Lemma 1 and 2 at page 312-313, or [L1], Lemma 3.3.1 and 3.3.2.

Lemma 4.1. Recall that $\Gamma := \{(\lambda, \iota) | f_{\lambda} \text{ and } g_{\iota} \text{ are hybrid equivalent}\}$. For any $(\lambda, \iota) \in \Lambda' \times M_g$ the following conditions are equivalent:

- 1. $(\lambda, \iota) \in \Gamma$,
- 2. there exists an isomorphism

$$\alpha = \alpha_{(\lambda,\iota)} : U_{\lambda} \to \mathbb{C}$$

$$(U_{\lambda}, \nu_{(\lambda,\iota)}) \to (V_{\iota}, \mu_0)$$

extending $\delta_{(\lambda,\iota)}$ and conjugating f_{λ} and g_{ι} ,

3. there exists a map $\alpha : U_{\lambda} \to \mathbb{C}$ holomorphic with respect to $\nu_{(\lambda,\iota)}$ and extending $\delta_{(\lambda,\iota)}$.

Lemma 4.2. The set of (λ, ι) such that the map $\delta : A_{\lambda} \to A_{\iota}$ extends to a map $\alpha_{\lambda,\iota} : U_{\lambda} \to V_{\iota}$ holomorphic with respect to $\theta_{(\lambda,\iota)}$, is a complex analytic subset of $\Lambda' \times M_q$.

Since this set is Γ , we obtain that Γ is a complex analytic subset of $M_f \times M_g$.

Corollary 4.1. The map $\chi_{\lambda} : \lambda \to B$ depends analytically on λ for $\lambda \in \mathring{M}_{f}$.

Proof. Let us apply the previous proposition to f_{λ} , $\lambda \in M_f$ and P_A , $B = 1 - A^2 \in M_1$. Since the graph of χ_{λ} is the set of (λ, B) for which f_{λ} is hybrid equivalent to P_A , this is a complex analytic set, and therefore χ_{λ} is analytic on M_f .

Corollary 4.2. If $\widehat{B} \in M_1 \setminus \{1\}$, then $\chi^{-1}(\widehat{B})$ is an analytic subset of M_f .

Proof. Let $\widehat{B} = 1 - \widehat{A}^2 \in M_1 \setminus \{1\}$, consider the constant family $P_{\widehat{A}} = z + \frac{1}{z} + \widehat{A}$, $A \in \mathbb{C}$, and let f_{λ} be an analytic family of parabolic-like maps parametrized by $\Lambda, \Lambda \approx \mathbb{D}$. Then the set $\{(\lambda, \widehat{A}) \mid f_{\lambda} \text{ is hybrid equivalent to } P_{\widehat{A}}\} = \chi^{-1}(\widehat{B}) \times \mathbb{C}$ is an analytic subset of $M_f \times \mathbb{C}$ by the previous proposition, and then $\chi^{-1}(\widehat{B})$ is an analytic subset of M_f .

5 The map $\chi : \Lambda \to \mathbb{C}$ is a ramified covering from the connectedness locus M_f to $M_1 \setminus \{1\}$

The aim of this paper is to prove that the map $\chi : \Lambda \to \mathbb{C}$, if not constant, restricts to a branched covering from the connectedness locus M_f to $M_1 \setminus \{1\}$. We will assume for the rest of the section that the map χ is not constant, and then we set $\mathcal{B} = \chi(\Lambda)$. For every $y \in \mathcal{B}, \chi^{-1}(y)$ is discrete, because for all $B \in M_1 \setminus \{1\}, \chi^{-1}(B)$ is an analytic subset of M_f . In order to prove that $\chi_{|M_f}$ is a ramified covering of $M_1 \setminus \{1\}$ we will show that:

- 1. for every $\lambda \in \Lambda$, $i_{\lambda}(\chi) > 0$ (Thm 5.1);
- 2. the map χ has locally a degree, and where it is 1 the map χ is a (local) homeomorphism (Prop. 5.2);
- 3. the critical points form a discrete set (Cor. 5.1)
- 4. for all closed and connected subset M of \mathcal{B} , if $P = \chi^{-1}(M)$ is compact, then $\chi_{|P}$ is proper of degree equal to the sum of local degrees (Prop. 5.3);
- 5. if $(f_{\lambda})_{\lambda \in \Lambda}$ is nice family of parabolic-like maps (see Def 5.4), the map $\chi: M_f \to M_1 \setminus \{1\}$ is a degree $\mathcal{D} > 0$ branched covering (Thm. 5.6).

Theorem 5.1. Let $\mathbf{f} = (f_{\lambda})_{\lambda \in \Lambda}$ be an analytic family of parabolic-like mappings of degree 2. If the mapping $\chi : \Lambda \to \mathbb{C}$ defined using some holomorphic tubing T of \mathbf{f} is not constant, then for every $\lambda \in \Lambda$, $i_{\lambda}(\chi) > 0$.

Proof. See the proof of Thm 4 in [DH], or the proof of Thm 3.4.4 in [L1].

Proposition 5.2. Let $\mathbf{f} = (f_{\lambda})_{\lambda \in \Lambda}$ be an analytic family of parabolic-like mappings of degree 2, and $\chi : \Lambda \to \mathcal{B}$ be as in (4.2), then:

- 1. $\forall \lambda \in \Lambda$ there exist open connected neighborhoods U of λ and V of $B = \chi(\lambda)$, with compact closure in Λ and \mathcal{B} respectively, such that χ restricts to a proper surjective open map $\chi_{|U} : U \to V$ of degree $d = i_{\lambda}(\chi)$;
- 2. if d = 1 the map χ restricts to a homeomorphism $\chi : U \to V$. More generally, we can write $\chi_{|U}$ as $\pi \circ \tilde{f}$, where $\pi : \tilde{V} \to V$ ($\tilde{V} \approx \mathbb{D}$) is a d-fold branched covering of V ramified above B (i.e. a branched covering with branched point \tilde{B} such that $\pi(\tilde{B}) = B$), and $\tilde{f} : U \to \tilde{V}$ is a homeomorphism. The mapping \tilde{f} is a lift of χ into π , and thus restricts to a homeomorphism of U onto $\pi^{-1}(V)$.

Proof. See the proof of Prop. 17 in [DH], or the proof of Prop. 3.4.5 in [L1]. $\hfill \Box$

Corollary 5.1. In the notation of the above Proposition, the critical points of χ , i.e. the points of Λ where $i_{\lambda}(\chi) > 1$, form a closed discrete subset of Λ .

Proof. Suppose $\lambda \in U \cap \Lambda$ is a critical point. If $q \in U \cap \Lambda$ and $q \neq \lambda$, then $i_q(\chi) = i_q(\tilde{f}) = 1$ (since \tilde{f} is a homeomorphism and π is ramified only above B).

Proposition 5.3. Let M be a closed and connected subset of \mathcal{B} , and $P = \chi^{-1}(M)$. If P is compact, then χ restricts to a proper map $\chi : P \to M$, and:

- 1. There exist neighborhoods \hat{V} of M in Y and \hat{U} of P in X such that χ restricts to a proper mapping $\chi : \hat{U} \to \hat{V}$ of degree d.
- 2. For any $m \in M$, set $d_m = \sum_{p \in \chi^{-1}(m)} i_p(\chi)$. The number $d = d_m$ is independent of the choice of $m \in M$.
- Proof. 1. The proof follows the one in the context of topological holomorphy of [DH]. Since P is compact, $P \subset \Lambda \subseteq \mathbb{C}$, and $P \cap \partial \Lambda = \emptyset$, the distance $r = dist(P, \partial \Lambda)$ is positive. Let N be a closed neighborhood of P in Λ with $dist(P, \partial N) = r/2 = dist(N, \partial \Lambda)$. Hence $P \subset N \subset \Lambda$, and $\chi : N \to \chi(N)$ is proper. Since $P = \chi^{-1}(M)$, and $\partial P \cap \partial N = \emptyset$, $\partial M \cap \chi(\partial N) = \emptyset$. Call \hat{V} the connected component of $\mathcal{B} \setminus \chi(\partial N)$ which contains M, and set $\hat{U} = \chi^{-1}(\hat{V}) \cap N = \chi^{-1}(\hat{V}) \cap \mathring{N}$. Then $\chi^{-1}(\hat{V}) \cap \partial N = \emptyset$, hence $\hat{U} \subset N$. Therefore the map $\chi_{|\hat{U}} : \hat{U} \to \hat{V}$ is proper. The map χ is continuous, hence, since \hat{V} is connected, \hat{U} is the union of connected components. Let us set $\hat{U} = \bigcup_i \hat{U}_j$. The

restriction $\chi : \hat{U}_j \to \hat{V}$ is then a proper map between connected sets, thus it has a degree, which we call d_j . Note that, for all $j, d_j > 0$. Therefore $\chi : \hat{U} \to \hat{V}$ has a degree: $d = \deg \chi_{|\hat{U}} = \sum_j d_j$. Moreover, since \hat{U}, \hat{V} open, $\chi : \hat{U} \to \hat{V}$ proper and for every $v \in \hat{V}, \chi^{-1}(v)$ is discrete and finite,

$$d = \deg \chi_{|\hat{U}|} = \sum_{u \in \chi^{-1}(v) \cap \hat{U}} i_u(\chi).$$

2. The map $\chi : \hat{U} \to \hat{V}$ is a proper map of degree $d, M \subset \hat{V}, P = \chi^{-1}(M)$, and $P \subset \hat{U}$. Hence for all $m \in M$, $d = \deg \chi_{|U} = \deg \chi_{|P} = \sum_{p \in \chi^{-1}(m) \cap P} i_p(\chi)$.

5.1 Nice families of parabolic-like maps

As we saw in 2.1, the range \mathcal{B} of the map χ is not the whole of \mathbb{C} , but a proper subset of \mathbb{C} , because there is no $\lambda \in \Lambda$ such that f_{λ} is hybrid equivalent to $P_0 = z + 1/z$. Hence $M_1 \nsubseteq \mathcal{B}$, since the root B = 1 does not belong to \mathcal{B} . However, we could hope that, for all $B \in \mathcal{B}$, either

1. $B \notin M_1$ as $B \to \partial \mathcal{B}$, or

2.
$$B \to 1$$
 as $B \to \partial \mathcal{B}$.

Indeed this is the case under appropriate conditions (e.g. the following one).

Definition 5.4. Let $\mathbf{f} = (f_{\lambda} : U'_{\lambda} \to U_{\lambda})_{\lambda \in \Lambda}$ be an analytic family of parabolic-like maps of degree 2, such that, for $\lambda \to \partial \Lambda$:

- 1. $\lambda \notin M_f$ or
- 2. $\chi(\lambda) \to 1$.

Then we call \mathbf{f} a nice family of parabolic-like mappings.

Proposition 5.5. Let f be a nice family of parabolic-like mappings. Then, for every U(1) neighborhood of 1 in \mathbb{C} , setting $K = M_1 \setminus U(1)$, the set $C = \chi^{-1}(K)$ is compact in Λ .

Proof. Assume C is not compact in Λ . Then there exists a sequence $(\lambda_n) \in C$ such that $\lambda_n \to \partial \Lambda$ as $n \to \infty$. On the other hand, for all $n, \chi(\lambda_n) \in K$. Let $\chi(\lambda_{n_k})$ be a subsequence converging to some parameter B. Since K is compact, the limit point B belongs to $K \subset M_1 \setminus \{1\}$. This is a contradiction, because **f** is a nice family of parabolic-like mappings. Therefore C is compact in Λ . If **f** is a nice family of parabolic-like mappings, U(1) a neighborhood of the root of M_1 , $K = M_1 \setminus U(1)$, and $C = \chi^{-1}(K)$, by Prop. 5.3 there exist neighborhoods \hat{U} of C in Λ and \hat{V} of K in \mathcal{B} such that the restriction $\chi : \hat{U} \to \hat{V}$ is a proper map of degree \mathcal{D} . Moreover, the following theorem shows that the restriction $\chi : \hat{U} \to \hat{V}$ is a degree \mathcal{D} branched covering.

Theorem 5.6. Given a nice family of parabolic-like maps $(f_{\lambda})_{\lambda \in \Lambda \approx \mathbb{D}}$, the map $\chi : M_f \to M_1 \setminus \{1\}$ is a degree $\mathcal{D} > 0$ branched covering. More precisely, given K compact and connected with $M_1 \setminus U(1) \subset K \subset \mathcal{B}$ and $0 \in K$, there exists \hat{V} neighborhood of K in \mathcal{B} such that the map $\chi : \hat{U} = \chi^{-1}(\hat{V}) \to \hat{V}$ is a degree $\mathcal{D} > 0$ branched covering.

Proof. We want to prove that, for all $y \in \hat{V}$, there exists a punctured neighborhood $V^*(y)$ of y in \hat{V} such that $\chi : \chi^{-1}(V^*(y)) \to V^*(y)$ is a covering map, i.e. for all $z \in (V^*(y))$ there exists a neighborhood V(z) of z in \hat{V} such that $\chi^{-1}(V(z)) = \bigcup_{j \in J} U_j$, where $U_j, j \in J$ are disjoint subsets of \hat{U} , and all mappings $\chi|_{U_j} : U_j \to V(z)$ are homeomorphisms.

By Proposition 5.3 the map $\chi : \hat{U} \to \hat{V}$ is a proper map of degree \mathcal{D} . Let $y \in \hat{V}$. By the corollary of Prop. 5.2, the set of $x \in \Lambda$ with $i_x(\chi) > 1$ is a closed discrete set, hence there exists a punctured neighborhood of $V^*(y)$ of y in \hat{V} such that, for all $x \in \chi^{-1}(V^*(y))$, $i_x(\chi) = 1$. Call $U_1^*, ..., U_{\mathcal{D}}^*$ the preimages of $V^*(y)$.

Let $z \in V^*(y)$, and let $z_1, ..., z_{\mathcal{D}}$ be the preimages of z in $U_1^*, ..., U_{\mathcal{D}}^*$ respectively. Hence, by Prop. 5.2(1), for all $i \leq \mathcal{D}$ there exists neighborhoods $U(z_i) \subset \hat{U}$ and $V_i(z) \subset \hat{V}$ of z_i and z respectively such that the map χ induces a homeomorphism $\chi : U(z_i) \to V_i(z)$.

Define $V(z) = \bigcap_i V_i(z)$, then $\chi^{-1}(V(z)) = \bigcup_{0 \le i \le D} U_i$, where the U_i are disjoint subsets of \hat{U} , and all mappings $\chi|_{U_i} : U_i \to V(z)$ are homeomorphisms.

Corollary 5.2. Given $B \in M_1 \setminus \{1\}$, there exists a neighborhood V(B) such that $\chi^{-1}(V(B)) \to V(B)$ is a degree \mathcal{D} branched covering map.

Following the polynomial-like setting, we call \mathcal{D} the *parametric degree* of the family **f**. Note that, if $\mathcal{D} = 1$, then χ restricts to a homeomorphism $M_f \to M_1 \setminus \{root\}.$

Next proposition tells us how to compute the *parametric degree* \mathcal{D} of the family **f**.

Proposition 5.7. In the hypothesis of Thm 5.6, calling c_{λ} the critical point of f_{λ} , the degree \mathcal{D} of the branched covering $\chi : \hat{U} \to \hat{V}$ is equal to the number of times $f_{\lambda}(c_{\lambda}) - c_{\lambda}$ turns around 0 as λ describes ∂C .

Let us remember that for every A the map $P_A = z + 1/z + A$ has two critical points: z = 1 and z = -1. After a change of coordenates we can assume z = 1 is the first critical point attracted by ∞ . Hence for all $A \in \mathbb{C}$, z = -1 is the critical point in the parabolic-like restriction of P_A (see the proof of Prop. 5.1 in [L]).

Proof. See the proof of Prop. 21 in [DH], or the proof of Prop. 3.4.9. in [L1]. $\hfill \Box$

6 Application: the parameter plane of the family $C_a(z) = z + az + z^3$ presents baby- M_1

In this chapter we present an application of the theory of parabolic-like mappings. Consider the family of cubic maps

$$C_a(z) = z + az + z^3$$

The maps belonging to this family have, for every $a \in \mathbb{C}$, a parabolic fixed point at z = 0 of multiplier 1, and critical points at $z = \frac{-a \pm \sqrt{a^2 - 3}}{3}$. Note that, if a = 0, the parabolic fixed point z = 0 has parabolic multiplicity 2, while for $a \neq 0$ the parabolic fixed point z = 0 has parabolic multiplicity 1. Let \mathcal{C} be the connectedness locus for this family. For every a let φ_a denote the Böttcher coordinates tangent to the identity at infinity, and let

$$\Phi: \mathbb{C} \setminus \mathcal{C} \to \mathbb{C} \setminus \overline{\mathbb{D}}$$

be the conformal rappresentation given by

$$\Phi(a) = \varphi(c_c(a))$$

where $c_c(a)$ is the cocritical point of C_a . Define $\Lambda \subset C$ as the open set bounded by the external rays of angle 1/6 and 2/6 (see [N]). In this section we are going to prove that the family $(C_a(z) = z + az + z^3)_{a \in \Lambda}$ is an analytic family of parabolic-like mappings.

6.1 For every $a \in \Lambda$, C_a presents a parabolic-like restriction

For every member C_a of the family $(C_a(z) = z + az + z^3)_{a \in \Lambda}$, z = 0 is a parabolic fixed point of parabolic multiplicity 1. Let us construct a paraboliclike restriction for every $C_a \in (C(z) = z + az + z^3)_{a \in \Lambda}$. Call Ξ_a the immediate basin of attraction of the parabolic fixed point. Then the critical point $c_1 = \frac{-a + \sqrt{a^2 - 3}}{3}$ belongs to Ξ_a , while $c_2 = \frac{-a - \sqrt{a^2 - 3}}{3}$ is the 'free' critical point. Let $\phi_a : \Xi_a \to \mathbb{D}$ be the Riemann map normalized by setting $\phi_a(c_1) = 0$ and $\phi_a(z) \xrightarrow{z \to 0} 1$, and let $\psi_a : \mathbb{D} \to \Xi_a$ be its inverse. By the Carathéodory theorem the map ψ_a extends continuously to \mathbb{S}^1 . Note that $\phi_a \circ C_a \circ \psi_a = h_2$. Let w_a be a h_2 periodic point in the first quadrant, such that the hyperbolic geodesic $\widetilde{\gamma_a} \in \mathbb{D}$ connecting w_a and $\overline{w_a}$ separates the critical value z = 1/3 from the parabolic fixed point z = 1. Let U_a be the Jordan domain bounded by $\widehat{\gamma_a} = \psi_a(\widetilde{\gamma_a})$, union the arcs up to potential level 1 of the external rays landing at $v_a = \psi_a(w_a)$ and $\overline{v_a} = \psi_a(\overline{w_a})$, together with the arc of the level 1 equipotential connecting this two rays around c_2 (see Fig. 3). Let U'_a be the preimage of U_a under C_a and the dividing arcs $\gamma_{a\pm}$ be the fixed external rays point.

Then, for every $C_a \in (C_a(z) = z + az + z^3)_{a \in \Lambda}$, $(C_a, U'_a, U_a, \gamma_a)$ is a paraboliclike map of degree 2 (see Fig. 3).

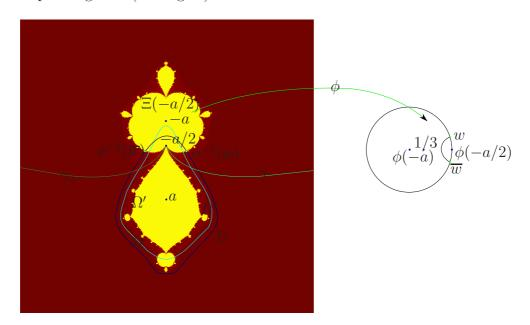


Figure 3: Construction of a parabolic-like restriction of a member C_a of the family $(C_a(z) = z + az + z^3)_{a \in \Lambda}$. In the picture, a = i.

6.2 The family $(C_a(z) = z + az + z^3)_{a \in \Lambda}$ is a nice analytic family of parabolic-like mappings

By the construction we gave, it is not difficult to see that the family $(C_a(z) = z + az + z^3)_{a \in \Lambda}$ restricts to an analytic family of parabolic-like mappings. Let

us start by prove that there is a holomorphic motion of the basin of attraction of the parabolic fixed point, or, in other words, that the *cauliflower moves holomorphically*.

6.2.1 The cauliflawer for the members of the family $(C_a(z) = z + az + z^3)_{a \in \Lambda}$ depends holomorphically on a

The family $(C_a)_{a\in\mathbb{C}}$ depends holomorphically on the parameter, and all the maps belonging to the family $(C_a)_{a \in \Lambda}$ have a persistent parabolic fixed point. Therefore, for every $a \in \Lambda$, the Fatou coordinates F_a depend holomorphically on a. For every $a \in \Lambda$ let $\mathcal{F}_a : \Xi_a \to \mathbb{H}_+$ be the extended Fatou coordinates to the whole parabolic basin, normalized by sending the critical point z_a to 1. Then \mathcal{F}_a depend holomorphically on a. On the other hand, let $\Phi_h : \mathbb{D} \to \mathbb{H}_+$ be Fatou coordinates for the map h_2 , normalized by sending the critical point to 1, and let $\phi_a: \Xi_a \to \mathbb{D}$ be the Riemann map normalized by sending the critical point to 0 and $\phi_a(z) \xrightarrow{z \to 0} 1$ (as in 6.1). If $\Phi_a = \Phi_h \circ \phi_a$, then the Riemann map ϕ_a depends holomorphically on a, and hence its domain Ξ_a (which is the cauliflower) depends holomorphically on a. Since ϕ_a is a holomorphic conjugacy between C_a and h, $\Phi_h \circ \phi_a$ are Fatou coordinates for C_a . Hence $\Phi_a = \Phi_h \circ \phi_a$ or they differ in an additive constant. Since $\Phi_a(z_a) =$ $1 = \Phi_h \circ \phi_a(z_a) = \Phi_h(0) = 1$, the Riemann map ϕ_a depends holomorphically on a. This finally implies that the cauliflower for the members of the family $(C_a(z) = z + az + z^3)_{a \in \Lambda}$ depends holomorphically on the parameter.

6.2.2 The family $(C_a(z) = z + az + z^3)_{a \in \Lambda}$ restricts to a nice analytic family of parabolic-like mappings

Let us come back to the construction of an analytic family of parabolic-like mappings. In 6.1 we saw that for every $a \in \Lambda$, the map $C_a(z) = z + az + z^3$ presents a parabolic-like restriction $(C_a, U'_a, U_a, \gamma_a)$ of degree 2. Now we want to prove that $(C_a(z) = z + az + z^3)_{a \in \Lambda}$ is a nice analytic family of parabolic-like mappings, hence we need to show that ∂U_a moves holomorphically (by construction the motion defines a piecewise C^1 -diffeomorphisms with no cusps in z). Since the cauliflower move holomorphically, the points v_a and \bar{v}_a and the arc $\hat{\gamma}_a$ defined in 6.1 depends holomorphically on a. Since equipotentials and external rays move holomorphically, for every $a \in \Lambda$ the set U_a moves holomorphically. Hence the family $(C_a(z) = z + az + z^3)_{a \in \Lambda}$ restricts to a degree 2 analytic family of parabolic-like maps, which is nice by construction. Indeed, call M_a the connectedness locus of the analytic family of paraboliclike maps. The finite boundaries of Λ are the external rays of angle 1/6 and 2/6, which cannot intersect the connectedness locus M_a in other point than

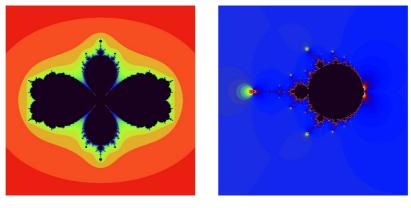


Figure 4: C.



the landing point. Since these rays land at a = 0 (see [N]), for $a \to \partial \Lambda$ we have two possibilities: or $a \notin M_a$, hence $B \notin M_1$, or $a \to 0$, hence $B \to 1$.

6.2.3 C contains two baby M_1

Finally, by the relation $\Phi(a) = \varphi(c_c(a))$ between external rays in dynamical and parameter plane, the parametric degree of the family is 1. Therefore the connectedness locus of the analytic family of parabolic-like family mappinigs M_a is homeomorphic to $M_1 \setminus \{1\}$, and finally \mathcal{C} presents a baby M_1 . By symmetry, we can repeating the construction for the family $(C_a(z) = z + az + z^3)_{a \in \Lambda'}$, where Λ' is the open set bounded by the external rays of angle 4/6 and 5/6. Hence the connectedness locus of the family $(C_a(z) = z + az + z^3)$ presents two baby M_1 , namely in the open component bounded by the external rays of angle 1/6 and 2/6, and in the open component bounded by the external rays of angle 4/6 and 5/6 (see Fig. 4 and 5).

References

- [A] K. Astala, Elliptic Partial Differential Equations and Quasiconformal Mappings in the Plane, Princeton Univ. Press, (2008).
- [Ah] L. Ahlfors, Lectures on quasiconformal mappings, Second edition. AMS University Lecture series, Vol. 38. (2006).
- [BF] B. Branner & N. Fagella, Quasiconformal Surgery in Holomorphic dynamics, preprint.
- [BH] B. Branner & J. H. Hubbard, The iteration of cubic polynomials II: Patterns and parapatterns, *Acta Math.*,157 (1986), no. 1-2, 23–48.

- [DE] A. Douady & C. J. Earle, Conformally natural extension of homeomorphisms of the circle, Acta Math., 169 (1992), no. 3-4, 229-325.
- [DH] A. Douady & J. H. Hubbard, On the Dynamics of Polynomial-like Mappings, Ann. Sci. École Norm. Sup., (4), Vol.18 (1985), 287-343.
- [F] O. Forster, *Lectures on Riemann Surfaces*, Springer, (1981).
- [H] A. Hatcher, Algebraic Topology, Cambridge Univ. Press, (2002).
- [Hö] L. Hörmander, The analysis of Linear Partial Differential Operators I, Springer-Verlag, (1983).
- [Hu] J. Hubbard, Teichmüller Theory, Volume 1: Teichmüller Theory, Matrix Editions, (2006).
- [L] L. Lomonaco, Parabolic-like maps, arXiv:1111.7150.
- [L1] L. Lomonaco, *Parabolic-like maps*, IMFUFA tekst, (2013).
- [M] J. Milnor, *Dynamics in One Complex Variable*, Annals of Mathematics Studies, (2006).
- [MSS] R. Mañé, P. Sad & D. Sullivan, On the Dynamics of Rational maps, Ann. Sci. École Norm. Sup., (4), Vol.16 (1983), 193-217.
- [S] D. Sullivan, Quasiconformal Homeomorphisms and Dynamics III, Ann. Sci. École Norm. Sup., (4), Vol.16 (1983), 193-217.
- [N] S. Nakane, Capture components for cubic polynomials with parabolic fixed points, ACADEMIC REPORTS Fac. Eng. Tokio Polytech. Univ.,(1), Vol.28 (2005), 33-41.
- [Sh] M. Shishikura, Bifurcation of parabolic fixed points, The Mandelbrot set, Theme and Variations, (325-363), London Math. Soc. Lecture Note Ser., 274 Cambridge Univ. Press, (2000).