Dirac-like plasmons in honeycomb lattices of metallic nanoparticles

Guillaume Weick,¹ Claire Woollacott,² William L. Barnes,² Ortwin Hess,³ and Eros Mariani²

¹Institut de Physique et Chimie des Matériaux de Strasbourg, Université de Strasbourg,

CNRS UMR 7504, 23 rue du Loess, BP 43, F-67034 Strasbourg Cedex 2, France

²Centre for Graphene Science, Department of Physics and Astronomy,

University of Exeter, Stocker Rd. EX4 4QL Exeter, UK

³The Blackett Laboratory, Department of Physics, Imperial College London, South Kensington Campus, London SW7 2AZ, UK

We consider a two-dimensional honeycomb lattice of metallic nanoparticles, each supporting a localized surface plasmon, and study the quantum properties of the collective plasmons resulting from the near field dipolar interaction between the nanoparticles. We analytically investigate the dispersion, the effective Hamiltonian and the eigenstates of the collective plasmons for an arbitrary orientation of the individual dipole moments. When the polarization points close to the normal to the plane the spectrum presents Dirac cones, similar to those present in the electronic band structure of graphene. We derive the effective Dirac Hamiltonian for the collective plasmons and show that the corresponding spinor eigenstates represent Dirac-like massless bosonic excitations that present similar effects to electrons in graphene, such as a non-trivial Berry phase and the absence of backscattering off smooth inhomogeneities. We further discuss how one can manipulate the Dirac points in the Brillouin zone and open a gap in the collective plasmon dispersion by modifying the polarization of the localized surface plasmons, paving the way for a fully tunable plasmonic analogue of graphene.

PACS numbers: 73.20.Mf, 78.67.Bf, 73.22.Lp, 73.22.Pr

Light has been the source of inspiration for scientific thinking for millennia. Ancient Assyrians developed the first lenses in order to bend the trajectory of light and control its propagation. In contrast to the macroscopic scale, the use of light to observe microscopic structures poses difficulties due to the diffraction limit [1]. In an attempt to overcome this limit and observe subwavelength structures, plasmonic nanostructures have been created [2, 3], like isolated metallic nanoparticles [4]. The evanescent field at the surface of the nanoparticle, associated to the localized surface plasmon (LSP) resonance [5], produces strong optical field enhancement in the subwavelength region, allowing one to overcome the diffraction limit and achieve resolution at the molecular level [6].

While the field of plasmonics mostly focuses on single or few structures, the creation of ordered arrays of nanoparticles constitutes a bridge to the realm of metamaterials. Plasmonic metamaterials exhibit unique properties beyond traditional optics, like negative refractive index [7], perfect lensing [8], the exciting perspective of electromagnetic invisibility cloaking [9], and "trapped rainbow" slow light exploiting the inherent broadband nature of plasmonics [10]. Indeed, in plasmonic metamaterials the interaction between LSPs on individual nanoparticles generates extended plasmonic modes involving all LSPs at once [11, 12]. Understanding the nature and properties of these plasmonic modes [referred to as "collective plasmons" (CPs) in what follows] is of crucial importance as they are the channel guiding electromagnetic radiation with strong lateral confinement over macroscopic distances.

CPs in periodic arrays of metallic nanoparticles are an active area of research in plasmonics because the interaction of the LSP resonances can lead to dramatic changes in the overall optical response of such structures. For example, it was both predicted [13] and observed [14] that the plasmonic response of a periodic array of nanoparticles could be significantly narrowed with respect to the single particle response. Further work has shown that these coupled resonances are relevant to applications in light emission [15]. The extended nature of the collective resonances means that there is scope for harvesting emission from sources spread over large volumes [16, 17].

The dispersion of CPs and their physical nature crucially depend on the lattice structure of the metamaterial and on the microscopic interaction between LSPs. A lattice which recently generated remarkable interest in the condensed matter community is the honeycomb structure exhibited by graphene, a two-dimensional (2D) monolayer of carbon atoms [18]. In the case of graphene, the hopping of electrons between neighboring atoms gives rise to a rich band structure characterized by the presence of fermionic massless Dirac quasiparticles close to zero energy [19]. The chirality associated with pseudo-relativistic Dirac fermions results in several of the remarkable properties of graphene, such as a nontrivial Berry phase accumulated in parallel transport [20] and the suppression of electronic backscattering from smooth scatterers [21]. Undoubtedly, it would be exciting to harvest the remarkable physical properties of electrons in graphene in suitably designed plasmonic metamaterials by analyzing the Hamiltonian and the consequent nature of CP eigenmodes in 2D honeycomb lattices of metallic nanoparticles. This is the purpose of the present theoretical paper.

We analytically show how the problem of interacting LSPs in the honeycomb structure can be mapped to the kinetic problem of electrons hopping in graphene, yielding massless Dirac-like bosonic CPs in the vicinity of two Dirac points in the Brillouin zone. The conical dispersion of classical plasmons in a honeycomb lattice of nanoparticles has been discussed numerically in the past for out-of-plane or purely inplane polarization [22]. In quite different physical systems (e.g., photonic crystals [23], acoustic waves in periodic hole arrays [24], cold atoms [25]), conical dispersions were also

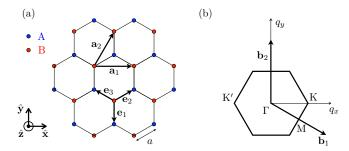


FIG. 1. (color online). (a) Honeycomb lattice with lattice constant a and lattice vectors $\mathbf{a}_1 = a(\sqrt{3}, 0)$ and $\mathbf{a}_2 = a(\frac{\sqrt{3}}{2}, \frac{3}{2})$. The three vectors $\mathbf{e}_1 = a(0, -1)$, $\mathbf{e}_2 = a(\frac{\sqrt{3}}{2}, \frac{1}{2})$ and $\mathbf{e}_3 = a(-\frac{\sqrt{3}}{2}, \frac{1}{2})$ connect the A and B inequivalent lattice sites (blue/dark gray and red/light gray dots in the figure). (b) First Brillouin zone in reciprocal space with primitive vectors $\mathbf{b}_1 = \frac{2\pi}{3a}(\sqrt{3}, -1)$ and $\mathbf{b}_2 = \frac{4\pi}{3a}(0, 1)$.

found in "artificial graphene" due to the honeycomb symmetry. However, the existence of a conical dispersion is not sufficient [26] to prove the physical analogy between quantum CPs in honeycomb plasmonic lattices and electrons in graphene. In order to achieve that, here we unveil the full Dirac Hamiltonian of quantum CPs as well as the pseudospin structure of the CP eigenmodes for dipolar LSPs with arbitrary orientation. The existence of Dirac points is robust for a small inplane component of the polarization, where the system maps to strained graphene [27], while band gaps can emerge for increasing in-plane polarization. At energies away from the Dirac point, van Hove singularities emerge in the CP density of states (DOS), associated with Lifshitz transitions in the topology of equipotential lines [28]. Our analysis highlights the physical nature of CP eigenmodes as well as the tunability of their band structure and of the corresponding DOS with the polarization of light, which can be crucial for enhancing the coupling of light with the plasmonic metamaterial at different wavelengths.

Specifically, we consider an ensemble of identical spherical metallic nanoparticles of radius r forming a 2D honeycomb lattice with lattice constant a embedded in a dielectric medium with dielectric constant ϵ_m (see Fig. 1). The nanoparticles are located at positions \mathbf{R}_s , with s = A, Ba sublattice index which distinguishes the inequivalent lattice sites. Each individual nanoparticle supports a LSP resonance which can be triggered by an oscillating external electric field with wavelength λ much larger than r. Under such a condition, the LSP is a dipolar collective electronic excitation at the Mie frequency $\omega_0 = \omega_p / \sqrt{1 + 2\epsilon_m}$, which typically lies in the visible or near-infrared part of the spectrum [5]. Here, $\omega_{\rm p}=\sqrt{4\pi n_{\rm e}e^2/m_{\rm e}}$ is the plasma frequency, with $n_{\rm e}$, -e and $m_{\rm e}$ the electron density, charge, and mass, respectively. The LSP corresponding to the electronic center-of-mass excitation can be generally considered as a quantum bosonic mode, particularly when the size of the nanoparticle is such that quantization effects are important [29–32]. The noninteracting part of the Hamiltonian describing the independent LSPs on the honeycomb lattice sites reads $H_0 = \sum_{s=A,B} \sum_{\mathbf{R}_s} [\Pi_s^2(\mathbf{R}_s)/2M + M\omega_0^2 h_s^2(\mathbf{R}_s)/2]$, where $h_s(\mathbf{R})$ is the displacement field associated with the electronic center of mass at position \mathbf{R} , $\Pi_s(\mathbf{R})$ its conjugated momentum and $M = N_e m_e$ its mass, with N_e the number of valence electrons in each nanoparticle [30, 31].

The nature of the coupling between LSPs in different nanoparticles depends on their size and distance. Provided that the wavelength associated with each LSP is much larger than the interparticle distance a and that $r \leq a/3$ [12], each LSP can be considered as a point dipole with dipole moment $\mathbf{p} = -eN_{\rm e}h_s(\mathbf{R})\hat{\mathbf{p}}$ which interacts with the neighboring ones through dipole-dipole interaction. Moreover, it has been numerically shown [22] that a quasistatic approximation which only takes into account the near field generated by each dipole qualitatively reproduces the results of more sophisticated simulations in which retardation effects are included. Within such a quasistatic approximation, the interaction between two dipoles \mathbf{p} and \mathbf{p}' located at \mathbf{R} and \mathbf{R}' , respectively, reads $\mathcal{V} = [\mathbf{p} \cdot \mathbf{p}' - 3(\mathbf{p} \cdot \mathbf{n})(\mathbf{p}' \cdot \mathbf{n})]/\epsilon_{\rm m} |\mathbf{R} - \mathbf{R}'|^3$ with $\mathbf{n} = (\mathbf{R} - \mathbf{R}')/|\mathbf{R} - \mathbf{R}'|$ [33]. In what follows, we assume that in a CP eigenmode all nanoparticles are polarized in the same direction $\hat{\mathbf{p}} = \sin \theta (\sin \varphi \hat{\mathbf{x}} - \cos \varphi \hat{\mathbf{y}}) + \cos \theta \hat{\mathbf{z}}$, where θ is the angle between $\hat{\mathbf{p}}$ and $\hat{\mathbf{z}}$, and φ the angle between the projection of $\hat{\mathbf{p}}$ in the xy plane and \mathbf{e}_1 [see Fig. 1(a)]. This can be achieved by an external electric field associated with light of suitable polarization. We thus write the total Hamiltonian of our system of coupled LSPs as $H = H_0 + H_{int}$, where the dipole-dipole interaction term reads

$$H_{\rm int} = \frac{(eN_{\rm e})^2}{\epsilon_{\rm m}a^3} \sum_{\mathbf{R}_{\rm B}} \sum_{j=1}^3 \mathcal{C}_j h_{\rm B}(\mathbf{R}_{\rm B}) h_{\rm A}(\mathbf{R}_{\rm B} + \mathbf{e}_j).$$
(1)

Here, $C_j = 1 - 3 \sin^2 \theta \cos^2 (\varphi - 2\pi [j - 1]/3)$, and the vectors e_j connect the A and B sublattices [see Fig. 1(a)]. In Eq. (1), we only consider the dipole-dipole interaction between nearest neighbors, as the effect of interactions beyond nearest neighbors does not qualitatively change the plasmonic spectrum [34].

The analogy between the plasmonic structure of Fig. 1 and the electronic properties of graphene becomes transparent by introducing the bosonic ladder operators $a_{\mathbf{R}}|b_{\mathbf{R}} = (M\omega_0/2\hbar)^{1/2}h_{\mathrm{A|B}}(\mathbf{R}) + \mathrm{i}\Pi_{\mathrm{A|B}}(\mathbf{R})/(2\hbar M\omega_0)^{1/2}$ which satisfy the commutation relations $[a_{\mathbf{R}}, a_{\mathbf{R}'}^{\dagger}] = [b_{\mathbf{R}}, b_{\mathbf{R}'}^{\dagger}] = \delta_{\mathbf{R},\mathbf{R}'}$ and $[a_{\mathbf{R}}, b_{\mathbf{R}'}^{\dagger}] = 0$. As we will show in the following, the introduction of such operators not only gives access to the plasmon dispersion (which can be calculated classically as well [34]), but also unveils the Dirac nature of the CP quantum states. The harmonic Hamiltonian H_0 can be written in terms of the above-mentioned bosonic operators as $H_0 =$ $\hbar\omega_0 \sum_{\mathbf{R}_A} a_{\mathbf{R}_A}^{\dagger} a_{\mathbf{R}_A} + \hbar\omega_0 \sum_{\mathbf{R}_B} b_{\mathbf{R}_B}^{\dagger} b_{\mathbf{R}_B}$, while Eq. (1) transforms into

$$H_{\rm int} = \hbar \Omega \sum_{\mathbf{R}_{\rm B}} \sum_{j=1}^{3} \mathcal{C}_{j} b_{\mathbf{R}_{\rm B}}^{\dagger} \left(a_{\mathbf{R}_{\rm B} + \mathbf{e}_{j}} + a_{\mathbf{R}_{\rm B} + \mathbf{e}_{j}}^{\dagger} \right) + \text{H.c.} \quad (2)$$

In Eq. (2), $\Omega = \omega_0 (r/a)^3 (1 + 2\epsilon_m)/6\epsilon_m$, such that $\Omega \ll \omega_0$. The first term on the right-hand side of Eq. (2) resembles the electronic tight-binding Hamiltonian of graphene [19], except for three major differences: (i) The Hamiltonian of graphene describes fermionic particles (electrons), while we deal here with *bosonic* excitations (LSPs). (ii) In graphene, an electron "hops" from one lattice site to a neighboring one, i.e., the underlying mechanism linking the two inequivalent sublattices is purely kinetic. In the present case, the mechanism coupling the two sublattices is purely induced by near-field (dipolar) interactions, leading to the creation of an LSP excitation at lattice site \mathbf{R}_{B} and the annihilation of another LSP at a nearest neighbor located at $\mathbf{R}_{\rm B} + \mathbf{e}_i$. (iii) In (unstrained) graphene, the hopping matrix element between two neighboring atoms is the same for all three bonds. In contrast, in our case the three energy scales $\hbar\Omega C_i$ in Eq. (1) are in general different and can be tuned by the direction of the polarization $\hat{\mathbf{p}}$ of the CP eigenmode, which can be controlled by means of an external light field. For $0 < \theta \leq \theta_0$ and $\pi - \theta_0 \leq \theta < \pi$ with $\theta_0 = \arcsin \sqrt{1/3}$, the coefficients C_i are all positive for any φ and have different values, resulting in different couplings between the bonds, thus mimicking the effect of strain in the lattice [27]. For $\theta_0 < \theta < \pi - \theta_0$, the signs of the coefficients C_i depend on φ , and the analogy with strained graphene is no longer valid. In the special case where $\mathcal{C}_1 = \mathcal{C}_2 = \mathcal{C}_3$ (for $\theta = 0$ or π), we expect the CP spectrum to resemble that of the electronic band structure in graphene, since the Bloch theorem does not depend on the quantum statistics of the particles one considers, but only on the structure of the periodic lattice. This fact is also responsible for the conical dispersion presented by other systems with honeycomb symmetry [23– 25]. As we will now show, two slight differences appear in the CP dispersion as compared to the graphene band structure, i.e., the effect of the Hamiltonian H_0 is to produce a global energy shift (by an amount $\hbar\omega_0$), while the "anomalous" term $\propto b_{\mathbf{R}_{B}}^{\dagger} a_{\mathbf{R}_{B}+\mathbf{e}_{i}}^{\dagger}$ in Eq. (2) introduces corrections of order $(\Omega/\omega_0)^2$ to the spectrum.

Introducing the bosonic operators in momentum space $a_{\mathbf{q}}$ and $b_{\mathbf{q}}$ through $a_{\mathbf{R}}|b_{\mathbf{R}} = \mathcal{N}^{-1/2} \sum_{\mathbf{q}} \exp{(i\mathbf{q} \cdot \mathbf{R})} a_{\mathbf{q}}|b_{\mathbf{q}}$, with \mathcal{N} the number of unit cells of the honeycomb lattice, the Hamiltonian $H = H_0 + H_{\text{int}}$ transforms into $H = \hbar\omega_0 \sum_{\mathbf{q}} (a_{\mathbf{q}}^{\dagger} a_{\mathbf{q}} + b_{\mathbf{q}}^{\dagger} b_{\mathbf{q}}) + \hbar\Omega \sum_{\mathbf{q}} [f_{\mathbf{q}} b_{\mathbf{q}}^{\dagger} (a_{\mathbf{q}} + a_{-\mathbf{q}}^{\dagger}) + \text{H.c.}]$ with $f_{\mathbf{q}} = \sum_{j=1}^{3} C_j \exp{(i\mathbf{q} \cdot \mathbf{e}_j)}$. The latter Hamiltonian is diagonalized by two successive Bogoliubov transformations. First, we introduce the two bosonic operators $\alpha_{\mathbf{q}}^{\pm} = [(f_{\mathbf{q}}/|f_{\mathbf{q}}|)a_{\mathbf{q}} \pm b_{\mathbf{q}}]/\sqrt{2}$ in terms of which we obtain $H = \sum_{\tau=\pm} \sum_{\mathbf{q}} [(\hbar\omega_0 + \tau\hbar\Omega|f_{\mathbf{q}}|)\alpha_{\mathbf{q}}^{\dagger}\alpha_{\mathbf{q}}^{\tau} + \tau \frac{\hbar\Omega|f_{\mathbf{q}}|}{2} (\alpha_{\mathbf{q}}^{\dagger}\alpha_{-\mathbf{q}}^{\dagger} + \text{H.c.})]$. Second, we define two new bosonic modes $\beta_{\mathbf{q}}^{\pm} = \cosh \vartheta_{\mathbf{q}}^{\pm}\alpha_{\mathbf{q}}^{\pm} - \sinh \vartheta_{\mathbf{q}}^{\pm}\alpha_{-\mathbf{q}}^{\dagger}$, with $\cosh \vartheta_{\mathbf{q}}^{\pm} = 2^{-1/2} [(1 \pm \Omega|f_{\mathbf{q}}|/\omega_0)/(1 \pm 2\Omega|f_{\mathbf{q}}|/\omega_0)^{1/2} + 1]^{1/2}$ and $\sinh \vartheta_{\mathbf{q}}^{\pm} = \mp 2^{-1/2} [(1 \pm \Omega|f_{\mathbf{q}}|/\omega_0)/(1 \pm 2\Omega|f_{\mathbf{q}}|/\omega_0)^{1/2} - 1]^{1/2}$, which diagonalize the Hamiltonian H as

$$H = \sum_{\tau=\pm} \sum_{\mathbf{q}} \hbar \omega_{\mathbf{q}}^{\tau} \beta_{\mathbf{q}}^{\tau\dagger} \beta_{\mathbf{q}}^{\tau}, \quad \omega_{\mathbf{q}}^{\pm} = \omega_0 \sqrt{1 \pm 2 \frac{\Omega}{\omega_0} |f_{\mathbf{q}}|}.$$
 (3)

The two CP branches reduce to $\omega_{\mathbf{q}}^{\pm} \simeq \omega_0 \pm \Omega |f_{\mathbf{q}}|$ to first order in $\Omega/\omega_0 \ll 1$, for which we have $\beta_{\mathbf{q}}^{\pm} \simeq \alpha_{\mathbf{q}}^{\pm}$ [34].

The dispersion in Eq. (3) is shown in Fig. 2 in the case of a polarization $\hat{\mathbf{p}}$ perpendicular to the plane of the honeycomb lattice [$\theta = 0$, Fig. 2(a)], in the case of an in-plane polarization [$\theta = \pi/2$, $\varphi = 0$, Fig. 2(b)], and for the special case $\theta = \arcsin \sqrt{1/3}$, $\varphi = 0$ [Fig. 2(c)]. In the first case [Fig. 2(a)], we have gapless modes with two inequivalent Dirac cones centered at the K and K' points located at $\pm \mathbf{K} = \frac{4\pi}{3\sqrt{3}a}(\pm 1, 0)$ in the first Brillouin zone [cf. Fig. 1(b)], while in the second case, the modes are gapped [Fig. 2(b)]. The dispersion shown in Fig. 2(c) corresponds to a polarization for which $C_1 = 0$ in Eq. (1), i.e., the bonds linked by \mathbf{e}_1 [cf. Fig. 1(a)] are ineffective and the system is effectively translationally invariant along one direction. Hence, the CP dispersion in Fig. 2(c) does not depend on q_y and presents Dirac "lines".

The analogy between the dispersion shown in Fig. 2(a) and the electronic band structure of graphene [19] is striking. Close to the two inequivalent Dirac points K and K' [see Fig. 1(b)], the function $f_{\mathbf{q}}$ expands as $f_{\mathbf{q}} \simeq -\frac{3a}{2}(\pm k_x + ik_y)$ with $\mathbf{q} = \pm \mathbf{K} + \mathbf{k}$ ($|\mathbf{k}| \ll |\mathbf{K}|$), such that the dispersion in Eq. (3) is linear and forms a Dirac cone, $\omega_{\mathbf{k}}^{\pm} \simeq \omega_0 \pm v |\mathbf{k}|$, with group velocity $v = 3\Omega a/2$. This feature is consistent with numerical analysis [22]. Moreover, by expanding Eq. (3) in the vicinity of the Dirac points, we can identify the Hamiltonian $H^{\text{eff}} = \sum_{\mathbf{k}} \hat{\Psi}_{\mathbf{k}}^{\dagger} \mathcal{H}_{\mathbf{k}}^{\text{eff}} \hat{\Psi}_{\mathbf{k}}$ that effectively describes the CPs. Here $\hat{\Psi}_{\mathbf{k}} = (a_{\mathbf{k},K}, b_{\mathbf{k},K'}, a_{\mathbf{k},K'})$ is a spinor operator, where K and K' denote the valley indices associated with the inequivalent Dirac points, and the 4 × 4 Hamiltonian reads

$$\mathcal{H}_{\mathbf{k}}^{\text{eff}} = \hbar \omega_0 \mathbb{1} - \hbar v \tau_z \otimes \boldsymbol{\sigma} \cdot \mathbf{k}.$$
(4)

In this notation, 1 corresponds to the identity matrix, τ_z to the Pauli matrix acting on the valley space (K/K'), while $\boldsymbol{\sigma} = (\sigma_x, \sigma_y)$ is the vector of Pauli matrices acting on the sublattice space (A/B). Up to a global energy shift of $\hbar\omega_0$, Eq. (4) corresponds to a massless Dirac Hamiltonian that is fulfilled by CPs, in complete analogy with electrons in graphene [19]. The CP eigenstates of Eq. (4), $\psi_{\mathbf{k},\mathbf{K}}^{\pm} = \frac{1}{\sqrt{2}}(1, \pm e^{i\xi_k}, 0, 0)$ and $\psi_{\mathbf{k},\mathbf{K}'}^{\pm} = \frac{1}{\sqrt{2}}(0, 0, 1, \pm e^{i\xi_k})$ with $\xi_{\mathbf{k}} = \arctan(k_y/k_x)$, are characterized by chirality $\boldsymbol{\sigma} \cdot \hat{\mathbf{k}} = \pm 1$. As a consequence, CPs will show similar effects to electrons in graphene like a Berry phase of π [20] and the absence of backscattering off smooth inhomogeneities [21]. This could have crucial implications for the efficient plasmonic propagation in array-based metamaterials.

In Fig. 2, the panels (d)–(f) show the DOS corresponding to the spectrum illustrated in the panels (a)–(c). It is interesting to notice the tunability of the DOS with the direction of the polarization, as well as the emergence of van Hove singularities. The latter are associated with Lifshitz transitions [28] in the topology of equipotential lines that percolate at specific energies. The tunability of van Hove singularities in the spectrum could be of crucial importance to increase the coupling of light of different wavelengths with extended CP modes.

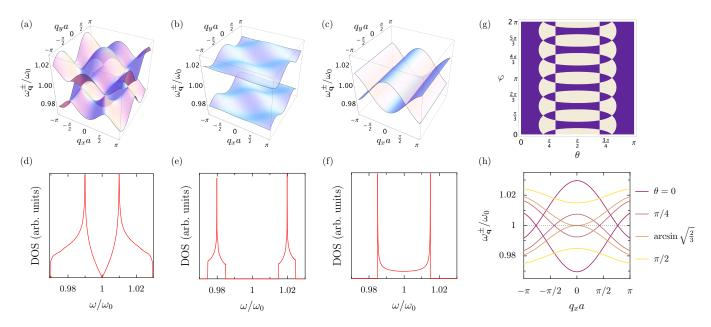


FIG. 2. (color online). (a)–(c) Collective plasmon dispersion relation from Eq. (3) and (d)–(f) corresponding density of states for (a),(d) the out-of-plane mode ($\theta = 0$), (b),(e) one in-plane mode ($\theta = \pi/2$), and (c),(f) $\theta = \arcsin\sqrt{1/3}$. (g) Polarization angles (θ, φ) for which the collective plasmon dispersion is gapless (dark blue regions) and gapped (white regions). (h) Collective plasmon dispersion along the K'TK direction ($q_y = 0$) for different orientations θ of the dipoles. In the figure, $\varphi = 0$ and $\Omega/\omega_0 = 0.01$.

For an arbitrary polarization of the LSPs, we can determine if the CP dispersion is gapless by imposing $|f_q| = 0$ in Eq. (3), which leads to the condition $0 \leq [(\mathcal{C}_2 + \mathcal{C}_3)^2 - \mathcal{C}_1^2]/4\mathcal{C}_2\mathcal{C}_3 \leq 1$ for having gapless plasmonic modes [34]. In Fig. 2(g), we show in dark blue the regions of stability of a massless Dirac spectrum in the (θ, φ) parameter space for which one has gapless plasmon modes, an example of which is shown in Fig. 2(a). In Fig. 2(g), the white regions correspond to polarizations for which the CP dispersion is gapped [as an example, see Fig. 2(b)]. Thus, changing the polarization allows one to qualitatively change the CP spectrum. This is further illustrated in Fig. 2(h) where we show the CP dispersion along the K'ΓK direction [see Fig. 1(b)] for different angles θ of the polarization (in the figure, $\varphi = 0$). As one can see from Fig. 2(h), the two inequivalent Dirac points located at K and K' for $\theta = 0$ drift as one increases θ and they merge at $\mathbf{q} = 0$ for $\theta = \arcsin \sqrt{2/3}$, forming parabolic bands, to finally open a gap for $\theta > \arcsin \sqrt{2/3}$ (exemplified by $\theta = \pi/2$ in the figure).

A limitation on the experimental observability of the CP dispersion is plasmonic damping, which tends to blur the resonance frequencies. In order to estimate the feasibility of such experiments, we compare the bandwidth of the CP dispersion to the losses in individual nanoparticles. In the latter, two main sources of dissipation arise: (i) radiation damping with decay rate $\gamma_{\rm rad} = 2r^3 \omega_0^4/3c^3$ [35] (*c* is the speed of light) which dominates for larger nanoparticle sizes, and (ii) Landau damping with decay rate $\gamma_{\rm L} = 3v_{\rm F}g/4r$ [5, 29, 31] ($v_{\rm F}$ is the bulk Fermi velocity and *g* a constant of the order of one) which dominates for smaller sizes. Hence, there exists an optimal size $r_{\rm opt} = (3v_{\rm F}gc^3/8)^{1/4}/\omega_0$ for which the total

damping $\gamma_{\rm tot} = \gamma_{\rm rad} + \gamma_{\rm L}$ is minimal. For Ag nanoparticles, we find $r_{\rm opt} = 8 \,\mathrm{nm}$ for which $\gamma_{\rm tot} = 0.1 \,\mathrm{eV}/\hbar$. With an interparticle distance $a = 3r_{\rm opt}$ which maximizes the dipolar coupling between nanoparticles [12], we find that the bandwidth is of the order of $\Delta \omega = \omega_0^+ - \omega_0^- = \omega_0/9 = 0.6 \,\mathrm{eV}/\hbar$ at the center of the Brillouin zone (for $\epsilon_{\rm m} = 1$, and for the out-of-plane polarization). Thus $\Delta \omega$ is sufficiently large when compared to $\gamma_{\rm tot}$ that the plasmon excitation is well defined and hence clearly measurable. Moreover, the appropriate use of active (gain-enhanced) media [36] might increase the observability of the CP dispersion.

A last comment is in order about the excitation of CPs by external photons, whose in-plane momentum must match the plasmonic one. In fact, the vicinity of the Dirac points typically lies outside the light cone. In order to overcome this momentum mismatch and observe the Dirac plasmons, one might add an extra periodic modulation of the lattice to allow grating coupling between the incident light and the desired collective modes [3]. Another alternative might be to use a non-linear technique to overcome the momentum mismatch [37].

In conclusion, we demonstrated the strong analogies between the physical properties of electrons in graphene and those of collective plasmon modes in a 2D honeycomb lattice of metallic nanoparticles. Whereas the electronic states of graphene can be described by massless Dirac fermions, the CP eigenstates correspond to massless Dirac-like bosonic excitations. The spectrum of the latter can be fully tuned by the polarization of an external light field, opening exciting new possibilities for controlling the propagation of electromagnetic radiation with subwavelength lateral confinement in plasmonic metamaterials. We thank C. Gorini, R. A. Jalabert, and D. Weinmann for stimulating discussions. O.H. would like to acknowledge support by the Leverhulme Trust. E.M. acknowledges the support of the Royal Society via the research grant RG110429.

- M. Born and E. Wolf, *Principles of Optics* (Cambridge University Press, Cambridge, 2002).
- [2] W. L. Barnes, A. Dereux, and T. W. Ebbesen, Nature 424, 824 (2003).
- [3] S. A. Maier, Plasmonics: Fundamentals and Applications (Springer-Verlag, Berlin, 2007).
- [4] T. Klar, M. Perner, S. Grosse, G. von Plessen, W. Spirkl, and J. Feldmann, Phys. Rev. Lett. 80, 4249 (1998).
- [5] U. Kreibig and M. Vollmer, *Optical Properties of Metal Clusters* (Springer-Verlag, Berlin, 1995).
- [6] K. Kneipp, Y. Wang, H. Kneipp, L. T. Perelman, I. Itzkan, R. R. Dasari, and M. S. Feld, Phys. Rev. Lett. 78, 1667 (1997).
- [7] V. G. Veselago, Sov. Phys. Usp. 10, 509 (1968); D. R. Smith, W. J. Padilla, D. C. Vier, S. C. Nemat-Nasser, and S. Schultz, Phys. Rev. Lett. 84, 4184 (2000); R. A. Shelby, D. R. Smith, and S. Schultz, Science 292, 77 (2001).
- [8] J. B. Pendry, Phys. Rev. Lett. 85, 3966 (2000); N. Fang, H. Lee, C. Sun, and X. Zhang, Science 308, 534 (2005).
- [9] U. Leonhardt, Science **312**, 1777 (2006); J. B. Pendry, D. Schurig, and D. R. Smith, Science **312**, 1780 (2006); D. Schurig, J. J. Mock, B. J. Justice, S. A. Cummer, J. B. Pendry, A. F. Starr, and D. R. Smith, Science **314**, 977 (2006).
- [10] K. L. Tsakmakidis, A. D. Boardman, and O. Hess, Nature 450, 397 (2007).
- [11] M. Quinten, A. Leitner, J. R. Krenn, and F. R. Aussenegg, Opt. Lett. 23, 1331 (1998); J. R. Krenn, A. Dereux, J. C. Weeber, E. Bourillot, Y. Lacroute, J. P. Goudonnet, G. Schider, W. Gotschy, A. Leitner, F. R. Aussenegg, and C. Girard, Phys. Rev. Lett. 82, 2590 (1999); S. A. Maier, M. L. Brongersma, P. G. Kik, and H. A. Atwater, Phys. Rev. B 65, 193408 (2002); S. A. Maier, P. G. Kik, H. A. Atwater, S. Meltzer, E. Harel, B. E. Koel, and A. A. G. Requicha, Nature Mater. 2, 229 (2003).
- [12] M. L. Brongersma, J. W. Hartman, and H. A. Atwater, Phys. Rev. B 62, R16356 (2000); S. Y. Park and D. Stroud, Phys. Rev. B 69, 125418 (2004).
- [13] K. T. Carron, W. Fluhr, M. Meier, A. Wokaun, and H. W. Lehmann, J. Opt. Soc. Am. B 3, 430 (1986); S. Zou, N. Janel, and G. C. Schatz, J. Chem. Phys. 120, 10871 (2004).
- [14] V. G. Kravets, F. Schedin, and A. N. Grigorenko, Phys. Rev. Lett. 101, 087403 (2008); B. Auguié and W. L. Barnes, Phys. Rev. Lett. 101, 143902 (2008); Y. Chu, E. Schonbrun, T. Yang, and K. B. Crozier, Appl. Phys. Lett. 93, 181108 (2008).
- [15] S. R. K. Rodriguez, G. Lozano, M. A. Verschuuren, R. Gomes, K. Lambert, B. De Geyter, A. Hassinen, D. Van Thourhout, Z. Hens, and J. Gómez Rivas Appl. Phys. Lett. **100**, 111103 (2012).
- [16] S. R. K. Rodriguez, A. Abass, B. Maes, O. T. A. Janssen, G. Vecchi, and J. Gómez Rivas, Phys. Rev. X 1, 021019 (2011).
- [17] H. A. Atwater and A. Polman, Nature Mater. 9, 205 (2010).
- [18] K. S. Novoselov, A. K. Geim, S. V. Morozov, D. Jiang, Y. Zhang, S. V. Dubonos, I. V. Grigorieva, and A. A. Firsov, Science 306, 666 (2004).

- [19] P. R. Wallace, Phys. Rev. **71**, 622 (1947); A. H. Castro Neto, F. Guinea, N. M. R. Peres, K. S. Novoselov, and A. K. Geim, Rev. Mod. Phys. **81**, 109 (2009).
- [20] K. S. Novoselov, A. K. Geim, S. M. Morozov, D. Jiang, M. I. Katsnelson, I. V. Grigorieva, S. V. Dubonos, and A. A. Firsov, Nature 438, 197 (2005); Y. Zhang, Y.-W. Tan, H. L. Stormer, and P. Kim, Nature 438, 201 (2005).
- [21] V. V. Cheianov and V. I. Fal'ko, Phys. Rev. B 74, 041403(R) (2006).
- [22] D. Han, Y. Lai, J. Zi, Z.-Q. Zhang, and C. T. Chan, Phys. Rev. Lett. 102, 123904 (2009).
- [23] F. D. M. Haldane and S. Raghu, Phys. Rev. Lett. 100, 013904 (2008); O. Peleg, G. Bartal, B. Freedman, O. Manela, M. Segev, and D. N. Christodoulides, Phys. Rev. Lett. 98, 103901 (2007); R. A. Sepkhanov, Y. B. Bazaliy, and C. W. J. Beenakker, Phys. Rev. A 75, 063813 (2007); S. R. Zandbergen and M. J. A. de Dood, Phys. Rev. Lett. 104, 043903 (2010); J. Bravo-Abad, J. D. Joannopoulos, and M. Soljačić, Proc. Natl. Acad. Sci. USA 109, 9761 (2012).
- [24] D. Torrent and J. Sánchez-Dehesa, Phys. Rev. Lett. 108, 174301 (2012).
- [25] L. Tarruell, D. Greif, T. Uehlinger, G. Jotzu, and T. Esslinger, Nature 483, 302 (2012).
- [26] This has been recently discussed numerically in the different context of classical waves in phononic and photonic crystals. See J. Mei, Y. Wu, C. T. Chan, and Z.-Q. Zhang, Phys. Rev. B 86, 035141 (2012).
- [27] L. M. Woods and G. D. Mahan, Phys. Rev. B 61, 10651 (2000);
 H. Suzuura and T. Ando, Phys. Rev. B 65, 235412 (2002).
- [28] I. M. Lifshitz, Sov. Phys. JETP **11**, 1130 (1960).
- [29] A. Kawabata and R. Kubo, J. Phys. Soc. Jpn. 21, 1765 (1966);
 C. Yannouleas and R. A. Broglia, Ann. Phys. (NY) 217, 105 (1992);
 R. A. Molina, D. Weinmann, and R. A. Jalabert, Phys. Rev. B 65, 155427 (2002).
- [30] L. G. Gerchikov, C. Guet, and A. N. Ipatov, Phys. Rev. A 66, 053202 (2002).
- [31] G. Weick, R. A. Molina, D. Weinmann, and R. A. Jalabert, Phys. Rev. B 72, 115410 (2005); G. Weick, G.-L. Ingold, R. A. Jalabert, and D. Weinmann, Phys. Rev. B 74, 165421 (2006); G. Weick, D. Weinmann, G.-L. Ingold, and R. A. Jalabert, EPL 78, 27002 (2007).
- [32] C. Seoanez, G. Weick, R. A. Jalabert, and D. Weinmann, Eur. Phys. J. D 44, 351 (2007); G. Weick, G.-L. Ingold, D. Weinmann, and R. A. Jalabert, Eur. Phys. J. D 44, 359 (2007).
- [33] Dipole-dipole interaction, that decays algebraically with interparticle distance, largely dominates here over other coupling mechanisms between the nanoparticles, such as tunneling of electrons [see K. J. Savage, M. M. Hawkeye, R. Esteban, A. G. Borisov, J. Aizpurua, and J. J. Baumberg, Nature 491, 574 (2012)]. At the frequencies of relevance for our analysis, electron ionization is irrelevant and each nanoparticle keeps a fixed number of electrons.
- [34] See Supplemental Material for the classical dynamics of CPs (including interactions beyond nearest neighbors), and for the condition for having gapless CPs.
- [35] J. Crowell and R. H. Smith, Phys. Rev. 172, 436 (1968).
- [36] O. Hess, J. B. Pendry, S. A. Maier, R. F. Oulton, J. M. Hamm, and K. L. Tsakmakidis, Nature Mater. 11, 573 (2012).
- [37] J. Renger, R. Quidant, N. van Hulst, S. Palomba, and L. Novotny, Phys. Rev. Lett. 103, 266802 (2009).

Supplemental Material

CLASSICAL DYNAMICS OF THE COLLECTIVE PLASMON

In what follows, we derive the collective plasmon dispersion from classical equations of motion, and show that one recovers the dispersion obtained quantum mechanically in the main text. Moreover, we show that the phase relations linking the amplitudes of motion on the A and B sublattices are the same as for the eigenspinors in the quantum case.

Considering only the dipole-dipole interaction between nearest neighbors on the honeycomb lattice, the Hamiltonian of the system reads (see the main text for a definition of the different terms)

$$H = \sum_{s=A,B} \sum_{\mathbf{R}_s} \left[\frac{\Pi_s^2(\mathbf{R}_s)}{2M} + \frac{M}{2} \omega_0^2 h_s^2(\mathbf{R}_s) \right] + \frac{(eN_e)^2}{\epsilon_m a^3} \sum_{\mathbf{R}_B} \sum_{j=1}^3 \mathcal{C}_j h_B(\mathbf{R}_B) h_A(\mathbf{R}_B + \mathbf{e}_j).$$
(S1)

The corresponding equations of motion, $\dot{h}_s(\mathbf{R}) = \partial H / \partial \Pi_s(\mathbf{R}), \dot{\Pi}_s(\mathbf{R}) = -\partial H / \partial h_s(\mathbf{R}), s = A, B$, reduce to

$$\ddot{h}_{\rm A}(\mathbf{R}) + \omega_0^2 h_{\rm A}(\mathbf{R}) = -2\omega_0 \Omega \sum_{j=1}^3 \mathcal{C}_j h_{\rm B}(\mathbf{R} - \mathbf{e}_j), \tag{S2a}$$

$$\ddot{h}_{\rm B}(\mathbf{R}) + \omega_0^2 h_{\rm B}(\mathbf{R}) = -2\omega_0 \Omega \sum_{j=1}^3 \mathcal{C}_j h_{\rm A}(\mathbf{R} + \mathbf{e}_j), \tag{S2b}$$

with $\Omega = \omega_0 (r/a)^3 (1 + 2\epsilon_m)/6\epsilon_m \ll \omega_0$. Introducing the Fourier decomposition

$$h_s(\mathbf{R}) = \frac{1}{\sqrt{\mathcal{N}}} \sum_{\mathbf{q}} e^{i(\mathbf{q} \cdot \mathbf{R} - \omega t)} \tilde{h}_s(\mathbf{q}), \quad s = A, B,$$
(S3)

where \mathcal{N} is the number of unit cells, the system of equations (S2) transforms into

$$\begin{pmatrix} \omega_0^2 - \omega^2 & 2\omega_0 \Omega f_{\mathbf{q}}^* \\ 2\omega_0 \Omega f_{\mathbf{q}} & \omega_0^2 - \omega^2 \end{pmatrix} \begin{pmatrix} \tilde{h}_{\mathrm{A}}(\mathbf{q}) \\ \tilde{h}_{\mathrm{B}}(\mathbf{q}) \end{pmatrix} = 0,$$
 (S4)

where $f_{\mathbf{q}} = \sum_{j=1}^{3} C_j \exp(i\mathbf{q} \cdot \mathbf{e}_j)$. The above system of equations only has nontrivial solutions when $\omega = \omega_{\mathbf{q}}^{\pm}$, where

$$\omega_{\mathbf{q}}^{\pm} = \omega_0 \sqrt{1 \pm 2\frac{\Omega}{\omega_0}} |f_{\mathbf{q}}| \tag{S5a}$$

$$\simeq \omega_0 \pm \Omega |f_{\mathbf{q}}|. \tag{S5b}$$

With Eq. (S5), we thus recover the collective plasmon dispersion derived quantum mechanically in the main text.

As mentioned in the main text, the dispersion (S5) resembles the one of electrons in graphene [1, 2] when the polarization of the dipoles points perpendicular to the honeycomb lattice. For wave vectors **k** in the vicinity of the two Dirac points K and K', the dispersion (S5) forms a cone, $\omega_{\mathbf{k}}^{\pm} = \omega_0 \pm v |\mathbf{k}|$. In that case, one obtains from Eq. (S4) with $\omega = \omega_{\mathbf{q}}^{\pm}$ that the amplitudes $\tilde{h}_{A,K}^{\pm}(\mathbf{k})$ and $\tilde{h}_{B,K}^{\pm}(\mathbf{k})$ corresponding to the + and – branches close to the K point are linked by $\tilde{h}_{B,K}^{\pm}(\mathbf{k})/\tilde{h}_{A,K}^{\pm}(\mathbf{k}) = \pm e^{i\xi_{\mathbf{k}}}$, while close to the K' point, one has $\tilde{h}_{A,K'}^{\pm}(\mathbf{k})/\tilde{h}_{B,K'}^{\pm}(\mathbf{k}) = \pm e^{i\xi_{\mathbf{k}}}$, with $\xi_{\mathbf{k}} = \arctan(k_y/k_x)$. Interestingly, these phase relations linking the A and B sublattices are the same as for the eigenspinors $\psi_{\mathbf{k},K}^{\pm} = \frac{1}{\sqrt{2}}(1, \pm e^{i\xi_{\mathbf{k}}}, 0, 0)$ and $\psi_{\mathbf{k},K'}^{\pm} = \frac{1}{\sqrt{2}}(0, 0, 1, \pm e^{i\xi_{\mathbf{k}}})$ in the quantum case.

PLASMON DISPERSION WITH DIPOLE-DIPOLE INTERACTION BEYOND NEAREST NEIGHBORS

In the main text, we only consider the interaction between nearest neighbors on the honeycomb lattice. However, as the dipole-dipole interaction decays as one over the cube of the interparticle distance, we must check the robustness of our results against the effect of interactions beyond nearest neighbors. In the following, we show that the plasmon dispersion (S5) is only slightly modified by interactions beyond nearest neighbors, and that the interaction between the nearest neighbors alone captures the relevant physics of the problem.

Next nearest neighbors

When considering the dipole-dipole interaction between next nearest neighbors in addition to that of nearest neighbors, the Hamiltonian (S1) has to be supplemented with the interaction term

$$H_{\rm int}^{(2)} = \frac{(eN_{\rm e})^2}{3\sqrt{3}\epsilon_{\rm m}a^3} \sum_{s={\rm A},{\rm B}} \sum_{{\bf R}_s} \sum_{j=1}^3 \mathcal{S}_j h_s({\bf R}_s) h_s({\bf R}_s + {\bf e}_j^{(2)}), \tag{S6}$$

where the vectors $\mathbf{e}_1^{(2)} = \mathbf{a}_1$, $\mathbf{e}_2^{(2)} = \mathbf{a}_2 - \mathbf{a}_1$ and $\mathbf{e}_3^{(2)} = -\mathbf{a}_2$ connect the next nearest neighbors on the honeycomb lattice, with \mathbf{a}_1 and \mathbf{a}_2 the lattice vectors (see Fig. 1 in the main text). In Eq. (S6), $S_j = 1 - 3\sin^2\theta\sin^2(\varphi - 2\pi[j-1]/3)$. With Eqs. (S1) and (S6), the equations of motion read

$$\ddot{h}_{\rm A}(\mathbf{R}) + \omega_0^2 h_{\rm A}(\mathbf{R}) = -2\omega_0 \Omega \sum_{j=1}^3 \mathcal{C}_j h_{\rm B}(\mathbf{R} - \mathbf{e}_j) - \frac{2\omega_0 \Omega}{3\sqrt{3}} \sum_{j=1}^3 \mathcal{S}_j [h_{\rm A}(\mathbf{R} + \mathbf{e}_j^{(2)}) + h_{\rm A}(\mathbf{R} - \mathbf{e}_j^{(2)})],$$
(S7a)

$$\ddot{h}_{\rm B}(\mathbf{R}) + \omega_0^2 h_{\rm B}(\mathbf{R}) = -2\omega_0 \Omega \sum_{j=1}^3 \mathcal{C}_j h_{\rm A}(\mathbf{R} + \mathbf{e}_j) - \frac{2\omega_0 \Omega}{3\sqrt{3}} \sum_{j=1}^3 \mathcal{S}_j [h_{\rm B}(\mathbf{R} + \mathbf{e}_j^{(2)}) + h_{\rm B}(\mathbf{R} - \mathbf{e}_j^{(2)})].$$
(S7b)

Together with the decomposition (S3), we obtain the linear system

$$\begin{pmatrix} \omega_0^2 - \omega^2 + \frac{4\omega_0\Omega}{3\sqrt{3}} \operatorname{Re} f_{\mathbf{q}}^{(2)} & 2\omega_0\Omega f_{\mathbf{q}}^* \\ 2\omega_0\Omega f_{\mathbf{q}} & \omega_0^2 - \omega^2 + \frac{4\omega_0\Omega}{3\sqrt{3}} \operatorname{Re} f_{\mathbf{q}}^{(2)} \end{pmatrix} \begin{pmatrix} \tilde{h}_{\mathrm{A}}(\mathbf{q}) \\ \\ \tilde{h}_{\mathrm{B}}(\mathbf{q}) \end{pmatrix} = 0$$
(S8)

which has nontrivial solutions only if $\omega = \omega_{\mathbf{q}}^{\pm(2)}$, with

$$\omega_{\mathbf{q}}^{\pm(2)} = \omega_0 \sqrt{1 \pm 2\frac{\Omega}{\omega_0} |f_{\mathbf{q}}| + \frac{4}{3\sqrt{3}} \frac{\Omega}{\omega_0} \operatorname{Re} f_{\mathbf{q}}^{(2)}}$$
(S9a)

$$\simeq \omega_{\mathbf{q}}^{\pm} + \frac{2}{3\sqrt{3}} \frac{\Omega}{\omega_0} \operatorname{Re} f_{\mathbf{q}}^{(2)}, \tag{S9b}$$

where $\omega_{\mathbf{q}}^{\pm}$ is defined in Eq. (S5). Here, we defined $f_{\mathbf{q}}^{(2)} = \sum_{j=1}^{3} \mathcal{S}_{j} \exp{(i\mathbf{q} \cdot \mathbf{e}_{j}^{(2)})}$.

Third nearest neighbors

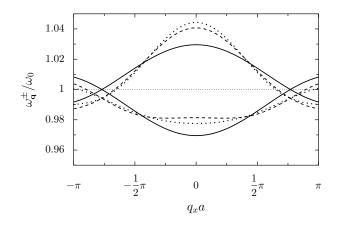
The Hamiltonian corresponding to the dipole-dipole interaction between third nearest neighbors reads

$$H_{\rm int}^{(3)} = \frac{(eN_{\rm e})^2}{8\epsilon_{\rm m}a^3} \sum_{\mathbf{R}_{\rm B}} \sum_{j=1}^3 \mathcal{C}_j h_{\rm B}(\mathbf{R}_{\rm B}) h_{\rm A}(\mathbf{R}_{\rm B} - 2\mathbf{e}_j).$$
(S10)

With Eqs. (S1), (S6) and (S10), the equations of motion now read

$$\ddot{h}_{\rm A}(\mathbf{R}) + \omega_0^2 h_{\rm A}(\mathbf{R}) = -2\omega_0 \Omega \sum_{j=1}^3 \mathcal{C}_j \left[h_{\rm B}(\mathbf{R} - \mathbf{e}_j) + \frac{1}{8} h_{\rm B}(\mathbf{R} + 2\mathbf{e}_j) \right] - \frac{2\omega_0 \Omega}{3\sqrt{3}} \sum_{j=1}^3 \mathcal{S}_j [h_{\rm A}(\mathbf{R} + \mathbf{e}_j^{(2)}) + h_{\rm A}(\mathbf{R} - \mathbf{e}_j^{(2)})],$$
(S11a)

$$\ddot{h}_{\rm B}(\mathbf{R}) + \omega_0^2 h_{\rm B}(\mathbf{R}) = -2\omega_0 \Omega \sum_{j=1}^3 \mathcal{C}_j \left[h_{\rm A}(\mathbf{R} + \mathbf{e}_j) + \frac{1}{8} h_{\rm A}(\mathbf{R} - 2\mathbf{e}_j) \right] - \frac{2\omega_0 \Omega}{3\sqrt{3}} \sum_{j=1}^3 \mathcal{S}_j [h_{\rm B}(\mathbf{R} + \mathbf{e}_j^{(2)}) + h_{\rm B}(\mathbf{R} - \mathbf{e}_j^{(2)})].$$
(S11b)



Supplementary Figure S1. Collective plasmon dispersion for the out-of-plane mode ($\theta = 0$) along the K'TK direction ($q_y = 0$) including nearest (solid lines), next nearest (dashed lines) and third nearest (dotted lines) neighbors. In the figure, $\Omega/\omega_0 = 0.01$.

With Eq. (S3), such a system reduces to

$$\begin{pmatrix} \omega_0^2 - \omega^2 + \frac{4\omega_0\Omega}{3\sqrt{3}} \operatorname{Re} f_{\mathbf{q}}^{(2)} & 2\omega_0\Omega f_{\mathbf{q}}^* + \frac{\omega_0\Omega}{4} f_{2\mathbf{q}} \\ 2\omega_0\Omega f_{\mathbf{q}} + \frac{\omega_0\Omega}{4} f_{2\mathbf{q}}^* & \omega_0^2 - \omega^2 + \frac{4\omega_0\Omega}{3\sqrt{3}} \operatorname{Re} f_{\mathbf{q}}^{(2)} \end{pmatrix} \begin{pmatrix} \tilde{h}_{\mathrm{A}}(\mathbf{q}) \\ \tilde{h}_{\mathrm{B}}(\mathbf{q}) \end{pmatrix} = 0$$
(S12)

which only has nontrivial solutions if $\omega = \omega_{\mathbf{q}}^{\pm(3)}$, with

$$\omega_{\mathbf{q}}^{\pm(3)} = \omega_0 \sqrt{1 \pm 2\frac{\Omega}{\omega_0}} \sqrt{|f_{\mathbf{q}}|^2 + \frac{1}{4} \operatorname{Re}(f_{\mathbf{q}} f_{2\mathbf{q}}) + \frac{1}{64} |f_{2\mathbf{q}}|^2} + \frac{4}{3\sqrt{3}} \frac{\Omega}{\omega_0} \operatorname{Re} f_{\mathbf{q}}^{(2)}}$$
(S13a)

$$\simeq \omega_{\mathbf{q}}^{\pm(2)} \pm \Omega \left[\sqrt{|f_{\mathbf{q}}|^2 + \frac{1}{4} \operatorname{Re}(f_{\mathbf{q}} f_{2\mathbf{q}}) + \frac{1}{64} |f_{2\mathbf{q}}|^2} - |f_{\mathbf{q}}| \right],$$
(S13b)

with $\omega_{\mathbf{q}}^{\pm(2)}$ defined in Eq. (S9).

In Fig. S1, we compare the collective plasmon dispersion for the out-of-plane mode ($\theta = 0$) including only the nearest neighbors [solid lines in Fig. S1, cf. Eq. (S5)] with the dispersion obtained by taking into account also the next nearest [dashed lines, cf. Eq. (S9)] and third nearest neighbors [dotted lines, cf. Eq. (S13)]. As can be seen from Fig. S1, the interactions beyond nearest neighbors break the symmetry between the + and - branches, as it is the case for graphene where the hopping between next nearest neighbors breaks the particle-hole symmetry [1, 2]. However, the dispersion close to the K and K' points where the Dirac points stand is only slightly modified, merely introducing a "trigonal warping" of the Dirac cone [2]. Moreover, we estimated that the contribution of the nearest, next nearest and third nearest neighbors to the total dipolar interaction energy is of the order of 75%. We thus conclude that the physics close to the Dirac points described in the main text should not be qualitatively modified by dipole-dipole interactions beyond the ones involving nearest neighbors alone.

DERIVATION OF THE CONDITION FOR HAVING A GAPLESS PLASMONIC DISPERSION

The dispersion (S5) is gapless if the modulus of the function

$$f_{\mathbf{q}} = e^{iq_y a/2} \left(\mathcal{C}_1 e^{-3iq_y a/2} + \mathcal{C}_2 e^{-\sqrt{3}iq_x a/2} + \mathcal{C}_3 e^{\sqrt{3}iq_x a/2} \right)$$
(S14)

vanishes, that is, if the function $f_{\mathbf{q}} = 0$ itself for some value of \mathbf{q} . This requires that both real and imaginary parts of $C_1 e^{-3iq_y a/2} + C_2 e^{-\sqrt{3}iq_x a/2} + C_3 e^{\sqrt{3}iq_x a/2}$ vanish, leading to the system of equations

$$(\mathcal{C}_2 + \mathcal{C}_3)\cos\left(\frac{\sqrt{3}q_x a}{2}\right) = -\mathcal{C}_1\cos\left(\frac{3q_y a}{2}\right),\tag{S15a}$$

$$\left(\mathcal{C}_2 - \mathcal{C}_3\right) \sin\left(\frac{\sqrt{3}q_x a}{2}\right) = -\mathcal{C}_1 \sin\left(\frac{3q_y a}{2}\right). \tag{S15b}$$

Adding the squares of these two equations, we arrive (if $C_2C_3 \neq 0$) at

$$\sin^2\left(\frac{\sqrt{3}q_x a}{2}\right) = \frac{(\mathcal{C}_2 + \mathcal{C}_3)^2 - \mathcal{C}_1^2}{4\mathcal{C}_2\mathcal{C}_3}.$$
(S16)

Such an equation only has a solution if

$$0 \leqslant \frac{(\mathcal{C}_2 + \mathcal{C}_3)^2 - \mathcal{C}_1^2}{4\mathcal{C}_2\mathcal{C}_3} \leqslant 1,$$
(S17)

which determines the polarizations of the electric field for which one has a gapless plasmon dispersion. To determine the locations in the first Brillouin zone of possible Dirac points, one first solves for Eq. (S16) to obtain q_x , and then obtain q_y with Eq. (S15b) (if $C_1 \neq 0$).

^[1] P. R. Wallace, Phys. Rev. 71, 622 (1947).

^[2] A. H. Castro Neto, F. Guinea, N. M. R. Peres, K. S. Novoselov, and A. K. Geim, Rev. Mod. Phys. 81, 109 (2009).