Neutrality of a magnetized two-flavor quark superconductor

Tanumoy Mandal^{1, *} and Prashanth Jaikumar^{2, †}

¹The Institute of Mathematical Sciences, Chennai, TN 600113, India

²California State University Long Beach, Long Beach, CA 90840 USA

Abstract

We investigate the effect of electric and color charge neutrality on the two-flavor color superconducting (2SC) phase of cold and dense quark matter in presence of constant external magnetic fields and at moderate baryon densities. Within the framework of the Nambu-Jona-Lasinio (NJL) model, we study the inter-dependent evolution of the quark's BCS gap and constituent mass with increasing density and magnetic field. While confirming previous results derived for the highly magnetized 2SC phase with color neutrality alone, we obtain new results as a consequence of imposing charge neutrality. In the charge neutral gapless 2SC phase (g2SC), a large magnetic field drives the color superconducting phase transition to a crossover, while the chiral phase transition is first order. Assuming that LOFF phases do not arise, we also obtain the Clogston-Chandrasekhar limit at a very large value of the magnetic field ($B \sim 10^{19}$ G) in the g2SC phase. At larger diquarkto-scalar coupling ratio G_D/G_S , where the 2SC phase is preferred, this limit is strongly affected by Shubnikov de Haas-van Alphen oscillations of the gap, indicating the transition to a domain-like state.

PACS numbers: 26.60.-c, 24.85.+p, 97.60.Jd Keywords: quark matter, color superconductivity, neutron stars

^{*}Electronic address: tanumoy@imsc.res.in

[†]Electronic address: pjaikuma@csulb.edu

I. INTRODUCTION

Color superconductivity/superfluidity [1-8] is now a generally accepted conjecture about the state of matter at high baryon densities and low temperatures. Many of its features have been quite comprehensively explored, and are summarized or referenced in a recent review [9]. The phenomenon describes Cooper pairing between quarks, with specific pairing patterns predicted as a function of "control" parameters such as external fields, quark masses or momentum mismatch, the latter arising usually as a consequence of neutrality conditions [10–17]. For example, at very high density $\mu_q \gg \Lambda_{\rm QCD}$ and for $N_f = 3$ massless flavors without any magnetic fields, the preferred pairing pattern is a flavor and colordemocratic one termed the color-flavor-locked (CFL) phase [3]. As we tune parameters such as quark masses or magnetic fields to values typically found in compact stars, the CFL state would yield to a less symmetric pairing pattern. It is important to study these different manifestations of color superconductivity, since any hope of observing such exotic phases is tied to the physical properties of compact stars such as neutron or possibly quark stars. However, the analysis gets complicated due to the interplay of many effects. Such stars have enormous magnetic fields, of order 10¹²G at the surface, but possibly up to 10¹⁸G in the core, which affects the diquark pairing. Also, one may want to consider the partial restoration of chiral symmetry, since core densities are only moderately high compared to that of the CFL phase. Compact objects are, of course, charge neutral (either locally or globally) and color neutral (locally if we consider homogeneous phases) - this imposes additional constraints as we have mentioned.

In this paper, we investigate the effect of electric and color charge neutrality on the two-flavor color superconducting (2SC) phase of cold and dense quark matter in presence of constant external magnetic fields and at moderate baryon densities. Several works have addressed parts of this problem and arrived at important conclusions: we summarize some of them here to orient ourselves along the new directions in this work. In the earliest works, based on expansions of the thermodynamic potential in powers of $M_s/\mu, \Delta/\mu$ [12, 13], it was found that the neutral unmagnetized 2SC phase is energetically disfavored compared to the CFL phase at compact star densities. However, within the NJL-model, it was determined that there are windows of the phase diagram where such a 2SC phase can arise, provided the diquark coupling strength (expressed as a ratio to scalar coupling) G_D/G_S is chosen to be large and quark masses are computed dynamically [18, 19]. At more natural values of G_D/G_S , gapless quasiparticles arise when the mismatch in down and up quark chemical potentials $\delta \mu \equiv \mu_e/2 > \Delta$ [20–22]. The introduction of magnetic fields into the quark superconductor has important consequences. Taking the example of CFL phase, one of these is the emergence of a rotated photon that can penetrate superconducting quark matter, so that magnetic flux screening by the Meissner effect is very weak [23]. Another is the reduction in symmetry of the CFL phase since only d and s quarks have the same electromagnetic charge [24, 25]. The magnetic field can enhance certain condensates, which changes the superconducting gap from the unmagnetized state [26]. Strong oscillations in the gap parameter and the magnetization as a function of applied field can make the homogeneous magnetized phase unstable [27, 28]. These works focused on the CFL phase, which is automatically color and charge neutral. However, neutron star densities span a more moderate range, where two-flavor pairing and neutrality effects play an important role. Electric charge neutrality of the 2SC phase with chiral condensates was studied in [29], but in the absence of magnetic fields or the possibility of gapless phases. In previous work, we studied the effect of a large magnetic field on the chiral and diquark condensates in a regime of moderately dense quark matter [30]. Our focus was on the inter-dependence of the two condensates through non-perturbative quark mass and strong coupling effects, as done for the unmagnetized case in [31] but neutrality effects were ignored. In such a case, a mixed broken phase with co-existing chiral and diquark condensate arises [31]. We also found that at large G_D/G_S , a large magnetic field changes the nature of the phase transitions in this mixed broken phase region.

An extension of our work [30] to include color neutrality was performed in [32] and the authors found a change in the order of the phase transition from normal to superconducting quark matter. However, it was assumed that no intermediate phases of lower symmetry exist between the CFL and normal phase, which is a drastic assumption. Furthermore, since the NJL model has no dynamical color fields, the color chemical potential μ_8 has to be introduced by hand, and is a very small correction to the free energy. Consequently, its effects on competition between phases is also likely to be small, as observed in [32]. However, charge neutrality can be a more important factor for the same. In this paper, we therefore turn our attention to a more comprehensive analysis of the effects of neutrality (both color and charge) for magnetized two-flavor quark matter. This is perhaps the phenomenological regime most relevant to neutron stars. We present results for the quark gap, constituent mass and neutralizing charges as a function of density for weak and strong magnetic fields. While we defer the comparison of different phases to future work, this work has important new emergent conclusions, such as the Clogston-Chandrasekhar limit [33, 34] for the g2SC phase, the disappearance of the mixed broken phase and the possibility of strongly magnetized domains of neutral but superconducting quark matter in the star.

The paper is organized as follows: In section II, we state the model NJL Lagrangian and its parameters. In section III, we recast the partition function in terms of interpolating bosonic variables and derive the thermodynamic potential. In section IV, we obtain the relevant chiral/diquark gaps as well as the neutralizing charges. In section V, we discuss our numerical results for the coupled evolution of the condensates as a function of density and magnetic field for a fixed ratio G_D/G_S . Our concluding remarks are in section VI.

II. LAGRANGIAN

We employ a NJL type Lagrangian density for two quark flavors $(N_f = 2)$ applicable to scalar and pseudoscalar mesons and scalar diquarks as follows,

$$\mathcal{L} = \bar{q} \left[i \gamma^{\mu} \left(\partial_{\mu} - i e Q A_{\mu} - i g T^{8} G^{8}_{\mu} \right) + \hat{\mu} \gamma^{0} - \hat{m} \right] q + G_{S} \left[\left(\bar{q} q \right)^{2} + \left(\bar{q} i \gamma_{5} \vec{\tau} q \right)^{2} \right] + G_{D} \left[\left(\bar{q} i \gamma_{5} \epsilon_{f} \epsilon_{c} q^{C} \right) \left(\bar{q}^{C} i \gamma_{5} \epsilon_{f} \epsilon_{c} q \right) \right]$$
(1)

where the Dirac spinor $q \equiv q_{ia}$ with i = (1, 2) = (u, d) and a = (1, 2, 3) = (r, g, b) is a flavor doublet and a color triplet. The charge-conjugate fields of q and \bar{q} are defined as $q^C = C\bar{q}^T$ and $\bar{q}^C = -q^T C$ with $C = -i\gamma^0\gamma^2$. The vector $\vec{\tau} = (\tau^1, \tau^2, \tau^3)$, where the components are the Pauli matrices in flavor space, whereas $(\epsilon_f)_{ij}$ and $(\epsilon_c)^{ab3}$ are antisymmetric matrices in the flavor and color spaces, respectively. We define the chemical potential for each flavor and color by $\hat{\mu} = \mu - Q\mu_e + T^3\mu_{3c} + T^8\mu_{8c}$, where Q is the generator of $U(1)_{EM}$, T^3 and T^8 are the two diagonal generators of $SU(3)_c$, μ is the common chemical potential for non-zero baryonic density. Since the red and green color of a particular flavor are degenerate and the diquark

TABLE I: \tilde{Q} charges of quarks in the 2SC phase in units of \tilde{e} in presence of external rotated magnetic field $\tilde{\mathbf{B}}$

Flavor	up			down		
Color	Red	Green	Blue	Red	Green	Blue
\tilde{Q} -charge	$+\frac{1}{2}$	$+\frac{1}{2}$	1	$-\frac{1}{2}$	$-\frac{1}{2}$	0

condensates in the blue color direction, we can assume $\mu_{3c} = 0$. The difference of chemical potentials between the first two colored (red and green) quarks and the third colored (blue) quark of a same flavor is induced by μ_{8c} , and for a same color, the difference of chemical potentials between two flavored quarks (u and d) is induced by μ_e . The electromagnetic charge matrix for quark defined as $Q = Q_f \otimes \mathbf{1}_c$ with $Q_f \equiv \text{diag}(2/3, -1/3)$ which coupled to U(1) gauge field A_{μ} . Here e is the electromagnetic charge of an electron and g is the $SU(3)_c$ coupling constant. The matrix $\hat{m} \equiv \text{diag}(m_u, m_d)$ is the current quark mass matrix in flavor basis. We take the exact isospin symmetry i.e. $m_u = m_d = m_0$. The scalar and diquark couplings are denoted as G_S and G_D respectively.

We introduce four auxiliary bosonic fields which bosonize the four-fermion interactions via a Hubbard-Stratonovich transformation. The bosonic fields are

$$\sigma = (\bar{q}q); \quad \vec{\pi} = (\bar{q}i\gamma_5\vec{\tau}q); \quad \Delta = \left(\bar{q}^C i\gamma_5\epsilon_f\epsilon_c q\right); \quad \Delta^* = \left(\bar{q}i\gamma_5\epsilon_f\epsilon_c q^C\right) \tag{2}$$

where σ and $\vec{\pi}$ are the mesons and Δ and Δ^* are the diquarks. The bosonized Lagrangian density becomes

$$\mathcal{L} = \bar{q} \left[i\gamma^{\mu} \left(\partial_{\mu} - ieQA_{\mu} - igT^{8}G^{8}_{\mu} \right) + \hat{\mu}\gamma^{0} \right] q - \bar{q} \left(m + i\gamma_{5}\vec{\pi} \cdot \vec{\tau} \right) q - \frac{1}{2} \Delta^{*} \left(\bar{q}^{C} i\gamma_{5}\epsilon_{f}\epsilon_{c}q \right) - \frac{1}{2} \Delta \left(\bar{q}i\gamma_{5}\epsilon_{f}\epsilon_{c}q^{C} \right) - \frac{\sigma^{2} + \vec{\pi}^{2}}{4G_{s}} - \frac{\Delta^{*}\Delta}{4G_{D}}$$
(3)

where $m = m_0 + \sigma$. We do not include the possibility of pion condensation for simplicity [35]. So we set $\vec{\pi} = 0$ in our analysis. Chiral symmetry breaking and color superconductivity in the 2SC phase is manifest by non-vanishing vacuum expectation values (VEV) for σ and Δ . In this paper we will study the effect of an external constant magnetic field B on these condensates.

Since the diquark condensates of u and d quarks carry a net electromagnetic charge, there is a Meissner effect for ordinary magnetism, while a linear combination of photon and gluon leads to a rotated massless U(1) field which we identify as photon of our theory. We can write the Lagrangian in terms of rotated quantities using the following identity,

$$eQA_{\mu} + gT^{8}G^{8}_{\mu} = \tilde{e}\tilde{Q}\tilde{A}_{\mu} + \tilde{g}\tilde{T}^{8}\tilde{G}^{8}_{\mu}$$

$$\tag{4}$$

In the R.H.S. of the Eq. (4) all quantities are rotated. In flavor \otimes color space in units of the rotated charge of an electron $\tilde{e} = \sqrt{3}ge/\sqrt{3g^2 + e^2}$ the rotated charge matrix is

$$\tilde{Q} = Q_f \otimes \mathbf{1}_c - \mathbf{1}_f \otimes \frac{T_c^8}{2\sqrt{3}}$$
(5)

The generator T^3 plays no role here because the degeneracy of color 1 and 2 ensures that there is no long range gluon 3-field. For 2SC phase the rotated \tilde{Q} charges of different quarks are presented in Table I. We take constant rotated background U(1) magnetic field $\mathbf{B} = B\hat{z}$ along +z axis. After integrating out the dynamical part of A_{μ} , the potential becomes $A_{\mu} = (0, 0, Bx, 0)$ in the Landau gauge. The gapped 2SC phase is \tilde{Q} -neutral, while overall charge neutrality of the matter requires a neutralizing background of strange quarks and/or electrons. In this article, we take the strange quark mass very large so that they do not play any dynamical role.

III. PARTITION FUNCTION

We write the partition function in the presence of a uniform magnetic field in the mean field approximation using the standard finite temperature path integral formalism over the quark fields

$$\mathcal{Z} = N \int [d\bar{q}] [dq] \exp\left\{\int_0^\beta d\tau \int d^3 \vec{x} \left(\tilde{\mathcal{L}} - \frac{B^2}{2}\right)\right\}$$
(6)

where N is the normalization constant, $\tilde{\mathcal{L}}$ is the rotated Lagrangian density and $\beta = 1/T$ is the inverse of the temperature T. We add the kinetic energy contribution of the rotated U(1) external gauge field $-\frac{1}{4}(F_{\mu\nu})^2 = -\frac{B^2}{2}$ in the partition function. The blue u and d quarks do not participate in the diquark condensate. Whereas, the red u paired with green d and green u paired with red d to form \tilde{Q} -charge neutral diquark condensates. Thus, we can write the full partition function as a product of three parts,

$$\mathcal{Z} = \mathcal{Z}_c \mathcal{Z}_{u_b d_b} \mathcal{Z}_{u_r d_g, u_g d_r} \tag{7}$$

where $\mathcal{Z}_{u_b d_b}$ part is for the unpairing quarks and the $\mathcal{Z}_{u_r d_g, u_g d_r}$ part is for the quarks participating in pairing. The explicit form of $\mathcal{Z}_{u_b d_b}$ and $\mathcal{Z}_{u_r d_g, u_g d_r}$ we present in the next section. The bosonized part \mathcal{Z}_c serves as a constant multiplicative factor and reads as

$$\mathcal{Z}_c = N \exp\left\{-\int_0^\beta d\tau \int d^3x \left[\frac{\sigma^2}{4G_s} + \frac{\Delta^2}{4G_D} + \frac{B^2}{2}\right]\right\}$$
(8)

The Lagrangian density $\hat{\mathcal{L}}$ contains a diagonal $6 \otimes 6$ chemical potential matrix $\hat{\mu}$ in $flavor \otimes color$ space. When we incorporate the electric and color charge neutrality conditions, we have to assign different chemical potential for each flavor and color. Then the diagonal chemical potential matrix $\hat{\mu}$ can be expressed as

$$\hat{\mu} = \operatorname{diag}(\mu_{u_r}, \mu_{u_g}, \mu_{u_b}, \mu_{d_r}, \mu_{d_g}, \mu_{d_b}) \tag{9}$$

where μ_{i_a} is the chemical potential for flavor *i* and color *a*. The explicit expressions of all μ_{i_a} s are as follows

$$\mu_{u_r} = \mu_{u_g} = \mu - \frac{2}{3}\mu_e + \frac{1}{3}\mu_{8c}; \quad \mu_{u_b} = \mu - \frac{2}{3}\mu_e - \frac{2}{3}\mu_{8c}$$

$$\mu_{d_r} = \mu_{d_g} = \mu + \frac{1}{3}\mu_e + \frac{1}{3}\mu_{8c}; \quad \mu_{d_b} = \mu + \frac{1}{3}\mu_e - \frac{2}{3}\mu_{8c}$$
(10)

For the calculational simplicity, we define the mean chemical potential $\bar{\mu}$ and the difference of the chemical potential $\delta\mu$ as

$$\bar{\mu} = \frac{1}{2}(\mu_{u_r} + \mu_{d_g}) = \frac{1}{2}(\mu_{u_g} + \mu_{d_r}) = \mu - \frac{1}{6}\mu_e + \frac{1}{3}\mu_{8c}$$
(11)

$$\delta\mu = \frac{1}{2}(\mu_{d_g} - \mu_{u_r}) = \frac{1}{2}(\mu_{d_r} + \mu_{u_g}) = \frac{1}{2}\mu_e$$
(12)

In order to evaluate the thermodynamic potential $\Omega = -T \ln Z/V$, we introduce Nambu-Gorkov bispinors for each color and flavor of quark and express $\mathcal{Z}_{u_b d_b}$ and $\mathcal{Z}_{u_r d_g, u_g d_r}$ in the following way

$$\ln \mathcal{Z}_{u_b d_b} = \frac{1}{2} \ln \left\{ \operatorname{Det}(\beta \mathcal{G}_0^{-1}) \right\}; \quad \ln \mathcal{Z}_{u_r d_g, u_g d_r} = \frac{1}{2} \ln \left\{ \operatorname{Det}(\beta \mathcal{G}_\Delta^{-1}) \right\}$$
(13)

The determinant operation is carried out over the Nambu-Gorkov, color, flavor and momentum-frequency space and \mathcal{G}_0^{-1} and \mathcal{G}_Δ^{-1} have the following form

$$\mathcal{G}_{0}^{-1} = \begin{pmatrix} [G_{0,\tilde{Q}}^{+}]^{-1} & 0\\ 0 & [G_{0,-\tilde{Q}}^{-}]^{-1} \end{pmatrix}; \quad \mathcal{G}_{\Delta}^{-1} = \begin{pmatrix} [G_{0,\tilde{Q}}^{+}]^{-1} & \Delta^{-}\\ \Delta^{+} & [G_{0,-\tilde{Q}}^{-}]^{-1} \end{pmatrix}$$
(14)

where we have used the notation $\Delta^{-}(\Delta^{+}) = -i\gamma_{5}\epsilon_{f}\epsilon_{c}\Delta(\Delta^{*})$. The Green's functions $[G_{0,\tilde{Q}}^{\pm}]^{-1}$ read as follows

$$\left[G_{0,\tilde{Q}}^{\pm}\right]^{-1} \equiv \left[\gamma^{\mu} \left(i\partial_{\mu} + \tilde{e}\tilde{Q}\tilde{A}_{\mu} \pm \hat{\mu}\gamma^{0}\right) - m\right]$$
(15)

The determinant computation is simplified by re-expressing the \hat{Q} -charges in terms of charge projectors in the color-flavor basis, following techniques applied for the CFL phase [27]. With the color-flavor structure unraveled, we can simplify the determinant computation further by introducing energy projectors [31] and moving from position to momentum space using Fourier transformation, whereby we find

$$\ln \mathcal{Z}_{u_b d_b} = \sum_{p_0, \mathbf{p}} \left[\ln \left\{ \beta^2 \left(p_0^2 - E_{u_b}^{+^2} \right) \right\} + \ln \left\{ \beta^2 \left(p_0^2 - E_{u_b}^{-^2} \right) \right\} \\ + \ln \left\{ \beta^2 \left(p_0^2 - E_{d_b}^{+^2} \right) \right\} + \ln \left\{ \beta^2 \left(p_0^2 - E_{d_b}^{-^2} \right) \right\} \right]$$
(16)

$$\ln \mathcal{Z}_{u_r d_g, u_g d_r} = 2 \sum_{p_0, \mathbf{p}} \left[\ln \left\{ \beta^2 \left(p_0^2 - \bar{E}_{\Delta^+}^{+2} \right) \right\} + \ln \left\{ \beta^2 \left(p_0^2 - \bar{E}_{\Delta^-}^{+2} \right) \right\} \\ + \ln \left\{ \beta^2 \left(p_0^2 - \bar{E}_{\Delta^+}^{-2} \right) \right\} + \ln \left\{ \beta^2 \left(p_0^2 - \bar{E}_{\Delta^-}^{-2} \right) \right\} \right]$$
(17)

We define $E_a = \sqrt{\mathbf{p}_{\perp,a}^2 + p_z^2 + m^2}$, if a = 0 then $\mathbf{p}_{\perp,0}^2 = p_x^2 + p_y^2$ else $\mathbf{p}_{\perp,a}^2 = 2|a|\tilde{e}Bn$ for $a = \pm 1/2, 1$. Here *a* denotes the possible \tilde{Q} charges of the quarks and *n* labels the Landau levels originated in presence of magnetic field. We see from the definition of E_a that $E_{\frac{1}{2}} = E_{-\frac{1}{2}}$ and the various other terms in the Eq. (16) and Eq. (17) are defined as

$$E_{u_b}^{\pm^2} = E_1 \pm \mu_{u_b}; \quad E_{d_b}^{\pm^2} = E_0 \pm \mu_{d_b}$$
 (18)

$$\bar{E}_{\frac{1}{2}}^{\pm} = E_{\frac{1}{2}} \pm \bar{\mu}; \quad \bar{E}_{\Delta}^{\pm} = \sqrt{\bar{E}_{\frac{1}{2}}^{\pm^2} + \Delta^2}; \quad \bar{E}_{\Delta^{\pm}}^{\pm} = \bar{E}_{\Delta}^{\pm} \pm \delta\mu$$
(19)

The sum over $p_0(=i\omega_k)$ denotes the discrete sum over the Matsubara frequencies. Using the following identity we can perform the discrete summation over p_0 .

$$\sum_{p_0} \ln\left[\beta^2 \left(p_0^2 - E^2\right)\right] = \beta \left[E + 2T \ln\left(1 + e^{-\beta E}\right)\right] \equiv \beta \phi \left(E\right)$$
(20)

Then go over to the 3-momentum continuum using the following replacement

$$\sum_{\mathbf{p}} \to V \int \frac{d^3 \mathbf{p}}{(2\pi)^3} \tag{21}$$

where V is the thermal volume of the system. Finally, the zero-field thermodynamic potential can be expressed as

$$\Omega_{B=0} = \frac{m^2}{4G_S} + \frac{\Delta^2}{4G_D} + \Omega_e - \int_0^\infty \frac{d^3 \mathbf{p}}{(2\pi)^3} \Big[\phi \left(E_{u_b}^+ \right) + \phi \left(E_{u_b}^- \right) + \phi \left(E_{d_b}^+ \right) \\ + \phi \left(E_{d_b}^- \right) + 2 \left\{ \phi \left(\bar{E}_{\Delta^+}^+ \right) + \phi \left(\bar{E}_{\Delta^-}^- \right) + \phi \left(\bar{E}_{\Delta^+}^- \right) + \phi \left(\bar{E}_{\Delta^-}^- \right) \right\} \Big]$$
(22)

where Ω_e is the contribution from non-interacting electron gas. In the limit of electron zero mass and small T, Ω_e takes the form

$$\Omega_e = -\left(\frac{\mu_e^4}{12\pi^2} + \frac{\mu_e^2 T^2}{6} + \frac{7\pi^2 T^4}{180}\right)$$
(23)

In presence of a quantizing magnetic field, discrete Landau levels suggest the following replacement

$$\int_0^\infty \frac{d^3 \mathbf{p}}{(2\pi)^3} \to \frac{|a|\tilde{e}B}{8\pi^2} \sum_{n=0}^\infty \alpha_n \int_{-\infty}^\infty dp_z \quad \text{where} \quad \alpha_n = 2 - \delta_{n0} \,, \tag{24}$$

where α_n is the degeneracy factor of the Landau levels (all levels are doubly degenerate except the zeroth Landau level). The thermodynamic potential in presence of a magnetic field is given by

$$\Omega_B = \frac{m^2}{4G_S} + \frac{\Delta^2}{4G_D} + \Omega_e + \sum_a \Omega_a \quad \text{where} \quad a \in [0, 1], \frac{1}{2}$$
(25)

The Ω_a is the contribution to the Ω_B from the quarks of \tilde{Q} -charge a and they are

$$\Omega_0 = -\int_0^\infty \frac{d^3 \mathbf{p}}{(2\pi)^3} \Big[\phi\left(E_{d_b}^+\right) + \phi\left(E_{d_b}^-\right) \Big]$$
(26)

$$\Omega_1 = -\frac{\tilde{e}B}{8\pi^2} \sum_{n=0}^{\infty} \alpha_n \int_{-\infty}^{\infty} dp_z \Big[\phi \left(E_{u_b}^+ \right) + \phi \left(E_{u_b}^- \right) \Big]$$
(27)

$$\Omega_{\frac{1}{2}} = -\frac{\tilde{e}B}{8\pi^2} \sum_{n=0}^{\infty} \alpha_n \int_{-\infty}^{\infty} dp_z \Big[\phi \left(\bar{E}_{\Delta^+}^+ \right) + \phi \left(\bar{E}_{\Delta^-}^+ \right) + \phi \left(\bar{E}_{\Delta^+}^- \right) + \phi \left(\bar{E}_{\Delta^-}^- \right) \Big]$$
(28)

IV. GAP EQUATIONS AND NEUTRALITY CONDITIONS

Minimizing the thermodynamic potential in Eq. (25) w.r.t. m and Δ , we can derive chiral and diquark gap equations respectively. We can also get the color and electric charge neutrality conditions minimizing the thermodynamic potential w.r.t. μ_{8c} and μ_e respectively.

A. Chiral gap equation

The gap equation for chiral condensate can be obtained from the following equation

$$\frac{\partial\Omega_B(\sigma,\Delta,\mu_{8c},\mu_e;\mu,\tilde{e}B,T)}{\partial\sigma} = 0$$
(29)

$$\frac{\partial\Omega_B}{\partial\sigma} = \frac{\sigma}{4G_S} - m \left[\int_0^\infty \frac{d^3\mathbf{p}}{(2\pi)^3} \frac{1}{E_0} \{ 1 - f(E_{d_b}^+) - f(E_{d_b}^-) \} \right]
- \frac{\tilde{e}B}{8\pi^2} \sum_{n=0}^\infty \alpha_n \int_{-\infty}^\infty dp_z \frac{1}{E_1} \{ 1 - f(E_{u_b}^+) - f(E_{u_b}^-) \}
- \frac{\tilde{e}B}{16\pi^2} \sum_{n=0}^\infty \alpha_n \int_{-\infty}^\infty dp_z \frac{1}{E_1^{\frac{1}{2}}} \left[2\frac{\bar{E}^-}{\bar{E}_\Delta^-} \{ 1 - f(\bar{E}_{\Delta^+}^-) - f(\bar{E}_{\Delta^-}^-) \} \right]
+ 2\frac{\bar{E}^+}{\bar{E}_\Delta^+} \{ 1 - f(\bar{E}_{\Delta^+}^+) - f(\bar{E}_{\Delta^-}^+) \} \right] = 0$$
(30)

where $f(x) = [1 + \exp(\beta x)]^{-1}$ is the Fermi-Dirac distribution function.

B. Diquark gap equation

The gap equation for diquark condensate can be obtained from the following equation

$$\frac{\partial\Omega_B(\sigma,\Delta,\mu_{8c},\mu_e;\mu,\tilde{e}B,T)}{\partial\Delta} = 0$$
(31)

$$\frac{\partial \Omega_B}{\partial \Delta} = \Delta \left[\frac{1}{4G_D} - \frac{\tilde{e}B}{16\pi^2} \sum_{n=0}^{\infty} \alpha_n \int_{-\infty}^{\infty} dp_z \left[2 \frac{1}{\bar{E}_{\Delta}^-} \{ 1 - f(\bar{E}_{\Delta^+}^-) - f(\bar{E}_{\Delta^-}^-) \} \right] + 2 \frac{1}{\bar{E}_{\Delta}^+} \{ 1 - f(\bar{E}_{\Delta^+}^+) - f(\bar{E}_{\Delta^-}^+) \} \right] = 0$$
(32)

C. Color charge neutrality

The total system should be color neutral. We can impose the color charge neutrality condition by choosing μ_{8c} in such a way that the system has net color charge n_{8c} zero. It follows that,

$$n_{8c} = -\frac{\partial \Omega_B(\sigma, \Delta, \mu_{8c}, \mu_e; \mu, \tilde{e}B, T)}{\partial \mu_{8c}} = 0$$
(33)

$$\frac{\partial\Omega_B}{\partial\mu_{8c}} = \int_0^\infty \frac{d^3\mathbf{p}}{(2\pi)^3} \{f(E_{d_b}^+) - f(E_{d_b}^-)\} + \frac{\tilde{e}B}{8\pi^2} \sum_{n=0}^\infty \alpha_n \int_{-\infty}^\infty dp_z \{f(E_{u_b}^+) - f(E_{u_b}^-)\}
- \frac{\tilde{e}B}{16\pi^2} \sum_{n=0}^\infty \alpha_n \int_{-\infty}^\infty dp_z \Big[\frac{\bar{E}^-}{\bar{E}_{\Delta}^-} \{1 - f(\bar{E}_{\Delta^+}^-) - f(\bar{E}_{\Delta^-}^-)\}
- \frac{\bar{E}^+}{\bar{E}_{\Delta}^+} \{1 - f(\bar{E}_{\Delta^+}^+) - f(\bar{E}_{\Delta^-}^+)\}\Big] = 0$$
(34)

D. Electric charge neutrality

The total system should be electrically neutral. We can impose the electric charge neutrality condition by choosing μ_e in such a way that the system has net electric charge n_e zero. It follows that,

$$n_e = -\frac{\partial \Omega_B(\sigma, \Delta, \mu_{8c}, \mu_e; \mu, \tilde{e}B, T)}{\partial \mu_e} = 0$$
(35)

$$\frac{\partial\Omega_B}{\partial\mu_e} = -\int_0^\infty \frac{d^3\mathbf{p}}{(2\pi)^3} \left[2\{f(E_{d_b}^+) - f(E_{d_b}^-)\} \right] + \frac{\tilde{e}B}{8\pi^2} \sum_{n=0}^\infty \alpha_n \int_{-\infty}^\infty dp_z \left[4\{f(E_{u_b}^+) - f(E_{u_b}^-)\} \right] \\
+ \frac{\tilde{e}B}{16\pi^2} \sum_{n=0}^\infty \alpha_n \int_{-\infty}^\infty dp_z \left[2\frac{\bar{E}^-}{\bar{E}_{\Delta}^-} \{1 - f(\bar{E}_{\Delta^+}^-) - f(\bar{E}_{\Delta^-}^-)\} - 2\frac{\bar{E}^+}{\bar{E}_{\Delta}^+} \{1 - f(\bar{E}_{\Delta^+}^+) \\
- f(\bar{E}_{\Delta^-}^+)\} - 6\{f(\bar{E}_{\Delta^+}^-) + f(\bar{E}_{\Delta^+}^+) - f(\bar{E}_{\Delta^-}^-) - f(\bar{E}_{\Delta^-}^-)\} \right] + \frac{\mu_e^3}{\pi^2} = 0 \quad (36)$$

We derive two gap equations and two charge neutrality conditions above for finite T, but our all numerical results in the following section is in the $T \to 0$ limit. We investigate the finite T results elsewhere.

V. NUMERICAL ANALYSIS

In order to assess the effects of electric and color charge neutrality on quark matter in presence of an external magnetic field, we solve the two gap equations with electric and color charge neutrality conditions imposed. Since this set of four equations all involve integrals that diverge in the ultra-violet, we regularize in order to obtain physically meaningful results. It is common practice to use a sharp cutoff ¹ to regulate, but this can introduce abnormal behavior in many thermodynamical quantities, especially when a system with a discrete energy spectrum is considered. In this numerical study, we therefore use a smooth cutoff function while performing the numerical integrations in momentum space. There is a variety of smooth regulators used in the literature [3, 27, 36], and all are expected to yield qualitatively similar results. We use a Fermi-Dirac type of smooth regulator [26]

$$f_c(p_a) = \frac{1}{2} \left[1 - \tanh\left\{ \left(\frac{p_a - \Lambda}{\alpha}\right) \right\} \right]$$
(37)

¹ An example is the step function $\theta(\Lambda - |\mathbf{p}|)$ in momentum space where Λ is the cutoff momentum.

where $p_a = \sqrt{\mathbf{p}_{\perp,a}^2 + p_z^2}$, if a = 0 then $\mathbf{p}_{\perp,0}^2 = p_x^2 + p_y^2$ else $\mathbf{p}_{\perp,a}^2 = 2|a|\tilde{e}Bn$ for $a = 1, \pm 1/2$. In Eq. (37) Λ is the momentum cutoff and α is a free parameter that measures the sharpness of the cutoff scheme. Larger values of α imply that the cutoff is gentler. We choose $\alpha = 0.01\Lambda$ throughout our numerical analysis. We fix a momentum cutoff Λ and NJL model parameters in the chiral limit $m_0 = 0$ as given in [29],

$$\Lambda = 0.6533 \text{ GeV}, \quad G_S = 5.0163 \text{ GeV}^{-2} \text{ and } G_D = \rho G_S$$
 (38)

where ρ is a free parameter. Fierz transforming one gluon exchange implies $\rho = 0.75$ for number of colors $N_c = 3$ and fitting the vacuum baryon mass gives $\rho = 2.26/3$ [37]. Since the underlying interaction at moderate density is bound to be more complicated, we therefore choose to vary the strength of the diquark channel to investigate the effect of ρ on the magnetic color superconducting phase. In [21] where no magnetic field is considered, it is found that the ground state of charge neutral two flavor quark matter is very sensitive to G_D . In particular, one finds the 2SC phase (i.e. $\Delta > \delta \mu$) for $\rho \gtrsim 0.8$, the g2SC phase (i.e. $\Delta < \delta \mu$) for $0.7 \lesssim \rho \lesssim 0.8$ and the normal quark matter (i.e. $\Delta = 0$) for $\rho \lesssim 0.7$. We take the bare quark mass $m_0 = 0$ throughout our analysis. One can consider realistic nonzero m_0 and get a set of model parameters by fitting three vacuum quantities, namely the pion mass m_{π} , the pion decay constant f_{π} and the constituent quark mass $m(\mu = 0)$. For nonzero magnetic field, the model parameters will differ only slightly from zero field values. For our analysis, we keep model parameters fixed at zero field values. We note that for the choice of a very sharp cutoff function, Eq. (24) becomes

$$\int_0^\infty \frac{d^3 \mathbf{p}}{(2\pi)^3} f_c(p) \sim \int_0^\Lambda \frac{d^3 \mathbf{p}}{(2\pi)^3} \to \frac{|a|\tilde{e}B}{8\pi^2} \sum_{n=0}^{n_{max}} \alpha_n \int_{-\Lambda'}^{\Lambda'} dp_z \quad \text{where} \quad n_{max} = \text{Int} \left[\frac{\Lambda^2}{2|a|\tilde{e}B} \right] \tag{39}$$

and $\Lambda' = \sqrt{\Lambda^2 - 2|a|\tilde{e}Bn}$. Using the fact that $p_z^2 \ge 0$, we can find the maximum number of completely occupied Landau levels n_{max} . In the limit of weak magnetic field n_{max} becomes very large and the summation over discrete landau levels becomes quasi-continuous. The zero magnetic field results remain an excellent approximation in the weak magnetic field limit, as we see below.

We reiterate that our main aim in this work is to investigate the effect of magnetic fields on the chiral (m) and diquark (Δ) condensates for different pairing strengths (ρ) and with the electric and the color charge neutrality conditions imposed. Whether the quark matter is in g2SC phase or 2SC phase depends on the value of ρ . Therefore, in this work we take three different values of $\rho=0.75$, 1.15 and 1.4. We may consider the effect of electric and color charge neutrality on the chiral and diquark condensates for the following four separate cases, of which the last two are new : (I) no charge neutrality condition, which was already discussed in[30]; (II) only the color charge neutrality condition, already discussed in[32]; (III) only the electric charge neutrality condition is imposed; (IV) both the neutrality conditions are added.

Fig. 1(a) shows m, Δ and the electron chemical potential μ_e in neutral two-flavor quark matter for $\rho = 0.75$ in the weak magnetic field limit ($\tilde{e}B = 0.005 \text{ GeV}^2$) - this is the g2SC phase. Fig. 1(b) shows the small color chemical potential μ_{8c} . We use a sharp cutoff for the results in Fig. 1 in order to compare with the zero-field results discussed in [29]. For a magnetic field $\tilde{e}B = 0.005 \text{ GeV}^2$, n_{max} is of the order of 50 and the discrete summation becomes almost continuous. We find that our results for m, Δ, μ_e and μ_{8c} in the case of

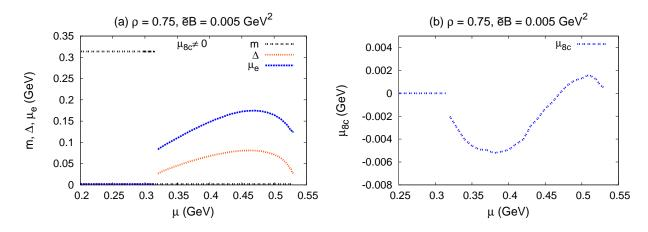


FIG. 1: For electric and color charge neutral quark matter with small magnetic field: (a) The dependence of m, Δ and μ_e on μ for $\tilde{e}B = 0.005 \text{ GeV}^2$ taking $\rho = 0.75$ and (b) the corresponding dependence of μ_{8c} on μ . Here we use a step function cutoff.

 $\tilde{e}B = 0.005 \text{ GeV}^2$ are in very good agreement with the zero magnetic field results. In Fig. 1(a) we see that for $\mu < \mu_c ~(\approx 0.315 \text{ GeV})$ the quark possesses a large constituent mass m (chiral symmetry broken) and in the $\mu > \mu_c$ region, chiral symmetry is restored. This phenomenon is first order in nature. With μ_c as the critical chemical potential for this phase transition, the $\mu < \mu_c$ region is the chiral symmetry broken (CSB) phase. In the $\mu > \mu_c$ region, the diquark condensate appears, and this is the color superconducting (CSC) phase. We find here that $\mu_c \sim m(\mu < \mu_c)$ and we have checked that this is true for other sets of parameters as well. In the rest of our analysis wherever it is not mentioned we use the smooth cutoff from Eq. 37 with $\alpha = 0.01\Lambda$.

In Fig. 2 we show several physical quantities in neutral quark matter for large magnetic field $\tilde{e}B = 0.1 \text{ GeV}^2$, for two different values of ρ . Figs. 2(a) and 2(b) show the behavior of $m, \Delta, \delta\mu$ and Δ^0 as a function of μ for $\rho = 0.75$ and $\rho = 1.15$ respectively. Here, Δ^0 is the diquark gap when no charge neutrality condition is considered. In Fig. 2(a) $\delta\mu > \Delta$ and thus, this is the g2SC phase. The value of Δ in the neutral g2SC phase is much smaller than the Δ^0 . Observe that in Fig. 1(a), the chiral and CSC phase transition occur at the same point μ_c and both transitions are first order in nature. Whereas in Fig.2(a), there is a small window between the chiral and CSC phase transition. Though the chiral phase transition is still first order in nature, CSC phase transition to the g2SC phase becomes a crossover in presence of magnetic field. We see in Fig. 2(b) that $\delta\mu < \Delta$ and thus, this is the 2SC phase. In contrast to Fig. 2(a), Δ in the neutral 2SC phase is not that much different from Δ^0 .

In Fig. 3 we show the effects of choosing different cutoff schemes on m and Δ . In Fig. 3(a), we show the effect of cutoff on m as a function of $\tilde{e}B$ in the CSB phase at $\mu = 0.2$ GeV taking $\rho = 0.75$ with no neutrality condition is imposed (case I). In Fig. 3(b), we show a similar plot for Δ in the CSC region taking $\mu = 0.4$ GeV. We choose $\mu = 0.2$ GeV from the region $\mu < \mu_c$ (CSB phase) and $\mu = 0.4$ GeV from the region $\mu > \mu_c$ (CSC phase) as the representative quark chemical potential in these phases. For these plots we use the smooth cutoff function shown in Eq. (37) for three different values of sharpness parameter α and also a sharp cutoff. In all cases, we observe an oscillatory behavior in m and Δ as a function of $\tilde{e}B$. The ripples in the gap parameters become steeper for smaller values of

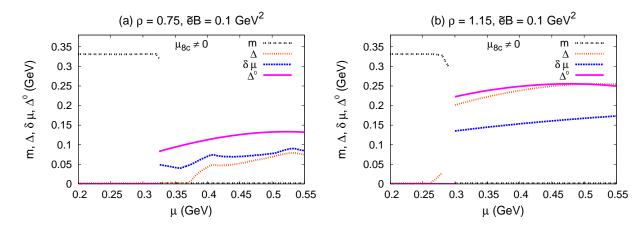


FIG. 2: For electric and color charge neutral quark matter with large magnetic field: (a) The dependence of m, Δ , $\delta\mu$ and Δ^0 on μ for $\tilde{e}B = 0.1 \text{ GeV}^2$ taking $\rho = 0.75$ (*left panel*) and (b) $\rho = 1.15$ (*right panel*).

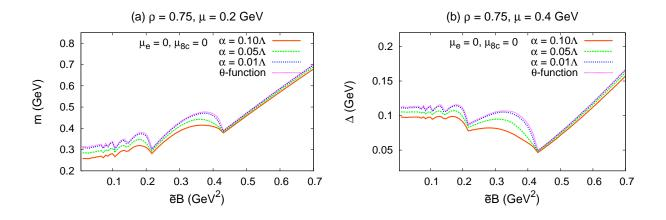


FIG. 3: The effect of sharp/smooth cutoff on the chiral and the diquark gap: (a) The dependence of m on $\tilde{e}B$ at $\mu = 0.2$ GeV in the chirally broken phase and (b) The dependence of Δ on $\tilde{e}B$ at $\mu = 0.4$ GeV in the superconducting phase. In both cases, neutrality conditions are not imposed. A smooth cutoff given in Eq. (37) with $\alpha = 0.1\Lambda$, 0.05Λ , 0.01Λ and a step function cutoff are used.

 α . For the step function the ripples reach its maximum height. We find a dip in the curves when $\Lambda^2/(2|a|\tilde{e}B)$ takes an integer value. This kind of oscillatory behavior is analogous to the well known Shubnikov de Haas-van Alphen oscillation observed in metals in presence of magnetic field at very low temperature. Due to the Landau level quantization in presence of magnetic field the density of states and hence, various thermodynamic quantities oscillate as a function of magnetic field. The wavy behaviour of m and Δ diminishes as we go to smaller values of $\tilde{e}B$. Finally m and Δ tend toward their zero field values for sufficiently small $\tilde{e}B$ which corresponds to the quasi-continuous limit. We checked for different values of ρ and obtained similar oscillatory behavior for the gaps. Since only G_S enters in the chiral gap equation, m remains same for different values of ρ . On the other hand, Δ increases (but keeps the same oscillatory features) as we increase ρ (or equivalently the diquark coupling

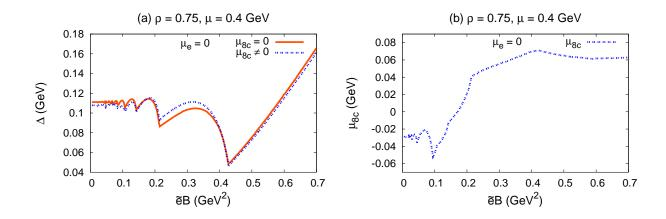


FIG. 4: (a) The dependence of Δ on $\tilde{e}B$ at $\mu = 0.4$ GeV in the CSC phase for case I and case II (see text) taking $\rho = 0.75$ and (b) the dependence of corresponding μ_{8c} on $\tilde{e}B$ for the case II.

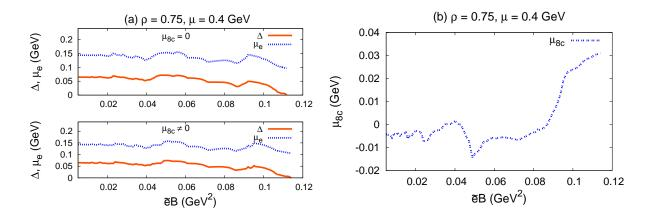


FIG. 5: (a) (top and bottom panels) The dependence of Δ and μ_e on $\tilde{e}B$ at $\mu = 0.4$ GeV in the CSC phase for the case III and case IV (see text) taking $\rho = 0.75$ and (b) the dependence of corresponding μ_{8c} on $\tilde{e}B$ for case IV.

strength G_D since G_D is directly involved in the diquark gap equation.

In Fig. 4(a) we show Δ as a function $\tilde{e}B$ in the CSC phase for case I and case II at $\mu = 0.4$ GeV taking $\rho = 0.75$. We see that the effect of color neutrality (μ_{8c}) on the CSC phase is very small. Thus, we can sometimes neglect μ_{8c} for computational simplicity without changing the conclusions qualitatively. In Fig. 4(b), we show μ_{8c} as a function of $\tilde{e}B$ corresponding to case II of Fig. 4(a). In [29] it was shown that μ_{8c} can be positive or negative as a function of μ . Here we find similar behavior in μ_{8c} as a function of $\tilde{e}B$ for a fixed value of $\mu = 0.4$ GeV. In the weak field limit, the value of μ_{8c} is only about a few MeV, but its value can be fairly large for large values of $\tilde{e}B$. Physically, the magnetic field creats a stress between the Fermi surfaces of the blue and the red/green quarks.

In Fig. 5(a) we show the behavior of Δ and μ_e in the g2SC phase ($\rho=0.75$) as a function of $\tilde{e}B$ taking $\mu = 0.4$ GeV. We compare the results without and with color charge neutrality

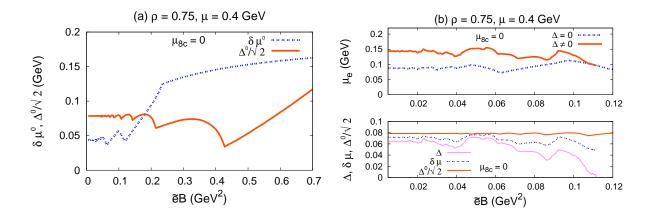


FIG. 6: (a) The dependence of $\delta\mu^0 (= \mu_e^0/2)$ and $\Delta^0/\sqrt{2}$ on $\tilde{e}B$ at $\mu = 0.4$ GeV (b) (top panel) a comparison between $\mu_e(=\mu_e^0)$ in the normal quark matter and μ_e in the CSC phase as a function of $\tilde{e}B$ at $\mu = 0.4$ GeV without μ_{8c} (b) (bottom panel) a comparison between Δ , $\delta\mu$ and $\Delta^0/\sqrt{2}$ as a function of $\tilde{e}B$ at $\mu = 0.4$ GeV without μ_{8c} (b) (bottom panel) a comparison between Δ , $\delta\mu$ and $\Delta^0/\sqrt{2}$ as

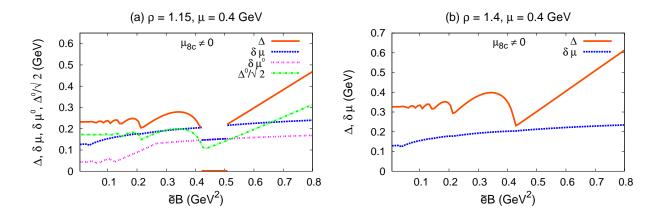


FIG. 7: (a) The dependence of Δ , $\delta\mu$, $\delta\mu^0$ and $\Delta^0/\sqrt{2}$ on $\tilde{e}B$ at $\mu = 0.4$ GeV for case IV (see text) taking $\rho = 1.15$. (b) The dependence of Δ and $\delta\mu$ on $\tilde{e}B$ at $\mu = 0.4$ GeV for case IV taking $\rho = 1.4$.

condition imposed. Fig. 5(b) shows the corresponding μ_{8c} for the bottom panel of Fig. 5(a). The effect of μ_{8c} on Δ and μ_e is small, as before. But if we compare the diquark condensate Δ in Fig. 4(a) with that in Fig. 5(a), we see that Δ in the charged CSC phase has a much larger value than the neutral case. This is because in the g2SC phase the presence of μ_e creates difference in the Fermi surfaces of the two pairing quarks and reduces the value of the diquark gap. Also in contrast to Fig. 4(a), enforcing charge neutrality drives Δ to zero at a certain value of $\tilde{e}B$. It was argued in [10] that BCS pairing is not possible if $\delta\mu^0 > \Delta^0/\sqrt{2}$. This is clearly confirmed from Fig. 6(a) for the g2SC phase, where we see that $\delta\mu^0(=\mu_e^0/2)$ where μ_e^0 is the electron chemical potential in the normal quark matter) is always less than $\Delta^0/\sqrt{2}$ until Δ (the gap in the neutral phase) disappears, at which point $\delta\mu^0$ beats $\Delta^0/\sqrt{2}$. From Fig. 6(b) (top panel), we also see that μ_e is larger in the CSC phase

than that in neutral normal quark matter. At around $\tilde{e}B \sim 0.11 \text{ GeV}^2$, Δ becomes zero and μ_e in the CSC phase coincides with the μ_e in the neutral normal quark matter. Thus, the magnetic field is playing an important role in delineating the criterion for breakdown of the homogeneously paired phase. At this critical magnetic field, an alternate phase, such as the LOFF phase would be preferred. This is the familiar Clogston-Chandrasekhar limit predicted for electronic superconductors. An important difference is that in condensed matter systems, there is no analog of the charge neutrality condition, so Δ^0 would go to zero. In case of quark matter, where QCD provides the pairing force, it is the charge neutral gap and not Δ^0 that vanishes.

Finally, we show in Fig. 7 the behavior of Δ and $\delta\mu$ at $\mu = 0.4$ GeV for two large values of $\rho = 1.15$ (left panel) and 1.4 (right panel). In presence of a magnetic field, we observe that even if $\rho > 0.8$, quark matter is not necessarily in the 2SC phase. In Fig. 7(a) we see that most of the time Δ is larger than $\delta\mu$ which is the 2SC phase but in the range of $\tilde{e}B \sim 0.4 - 0.5$ GeV², Δ becomes zero. This happens again at the Clogston-Chandrasekhar limit, but at a magnetic field value that is about 4 times larger than for the g2SC phase. This is because the mismatch $\delta\mu$ in the charged CSC phase does not get as severely stressed by the magnetic field. We also note that due to the vanishing gap, this phase can no longer be classified as the 2SC phase. In Fig. 7(b) we see that for very large values $\rho = 1.4$, Δ is always above $\delta\mu$ in the entire range of $\tilde{e}B$. Thus, this phase is the usual 2SC phase.

VI. CONCLUSIONS

We have studied the effect of a large magnetic field and neutrality constraints on the chiral and diquark condensate in a two-flavor superconductor using the NJL model. We used a selfconsistent scheme to determine the condensates, numerically iterating the coupled (integral) equations for the chiral and superconducting gap under the constraints of color and charge neutrality. We presented results for the 2SC as well as the gapless 2SC phase by choosing various values of the G_D/G_S ratio. For magnetic fields $B \leq 10^{18}$ G, our results for the chiral and superconducting gaps align with the zero magnetic field results of [29], since many Landau levels (≈ 50) are being summed over, which approximates the continuum result. We note that the chiral and superconducting phase transitions occur at the same value of μ_q . This changes at very large values of $B \geq 10^{18}$ G for the gapless 2SC phase, where the color superconducting phase transition becomes a crossover. Furthermore, the value of the superconducting gap in the gapless 2SC phase is much smaller than that in the charge neutral 2SC phase. Both effects have to do with stresses on the up and down quark Fermi surfaces due to the charge neutrality constraint.

As found in previous works on the three-flavor gap or CFL phase [27, 28], the two-flavor gap at large magnetic field $B \geq 10^{18}$ G exhibits Shubnikov de Haas-van Alphen oscillations due to discrete fluctuations of the quark density of states as a function of magnetic field. These oscillations can become quite large for strong magnetic fields, and even for G_D/G_S ratios that normally correspond to strong coupling, i.e., yield the 2SC phase at zero field, the gap can vanish when $\delta \mu > \Delta$. Physically, this means that the homogeneous gap ansatz is not the correct one anymore, and probably a LOFF phase [38, 39] is the preferred one. Large oscillations in the gap can also lead to the formation of magnetic domains if the homogeneous phase becomes unstable/metastable, with applications to magnetar phenomena as argued in [27]. Another interesting consequence of charge neutrality, through the momentum mismatch of the down and up quarks, is the Clogston-Chandrasekhar limit [33, 34], originally formulated as a critical magnetic field in hard electronic superconductors. While difficult to confirm experimentally in metals, due to the strong Meissner effect, it can be achieved more easily in a color superconductor, where the rotated photon $\tilde{\gamma}$ can penetrate. In the gapless 2SC phase, we find that this limit is reached at $B \approx 2 \times 10^{19}$ G. It should be noted, however, that it is not the magnetic field that destroys the BCS state. In fact, without electric charge neutrality enforced, the magnetic field would actually increase the value of the gap, since the magnetic moments of the pairing quarks are aligned. Rather, the mismatch of Fermi surfaces increases with increasing magnetic field has an essential role to play in delineating the conventional Clogston-Chandrasekhar limit $\delta \mu^0 = \Delta^0/\sqrt{2}$.

Finally, although we have used an effective model with a cutoff, which causes some uncertainty in the calculated values of the quark gap and constituent mass, it is interesting to speculate on possible physical consequences of the large magnetic field, and its effect on the condensates. At some fixed large value of the local field B and in the density window of the metastable regions mentioned above, cooling of two-flavor quark matter below the superconducting transition temperature T_c can result in the formation of domains or nuggets of superconducting regions with different values for the gap, even at constant pressure (a detailed analysis requires assessment of surface and screening effects in superconducting quark matter [40, 41]). We note that once neutrality is imposed, there is no range of density where the chiral and diquark gap co-exist. The mixed broken phase found in [31] does not survive under physical conditions of neutrality. However, in the chirally broken phase (where the diquark gap is zero), due to the magnetic field, even the chiral gap (or constituent mass) oscillates. We can also imagine that external magnetic fields of order $eB/\mu^2 \sim 1$ show some local variation on the microscopic scale in the initial stages of the formation of the dense neutron star. In this case, magnetic domains with different magnetization can form. At lower density, domains of broken chiral symmetry can also form, hearkening back to the disordered chiral condensate (DCC) idea [42]. Such kinds of nucleation and domain formation will release latent heat that might be very large owing to the large value of the magnetic field, serving as a large internal engine for possible energetic events on the surface of the neutron star. Such internal mechanisms are unlikely to occur in a pure neutron star without a quark core [43] and could have important applications for astrophysics of gammaray bursts [44]. In addition, it has been recently shown that large magnetic fields in strange quark matter introduce anisotropies in bulk viscosities, which can change the stability region of the r-mode in such stars [45] and the epoch of gravitational wave emission as the star spins down. A similar effect may arise in magnetized superconducting two-flavor quark matter, pointing to another important link between the microscopic and astrophysical consequences of a large magnetic field in quark matter in the core of neutron stars.

Acknowledgments

We are grateful to Dr. Sanatan Digal for many fruitful discussions and to Neeraj Kumar Kamal with assistance in certain numerical aspects of this work.

- [1] D. Bailin and A. Love, Phys. Rept. **107**, 325 (1984).
- [2] R. Rapp, T. Schafer, E. V. Shuryak and M. Velkovsky, Phys. Rev. Lett. 81, 53 (1998) [hep-ph/9711396].
- [3] M. G. Alford, K. Rajagopal and F. Wilczek, Nucl. Phys. B 537, 443 (1999) [hep-ph/9804403].
- [4] K. Rajagopal and F. Wilczek, In *Shifman, M. (ed.): At the frontier of particle physics, vol. 3* 2061-2151 [hep-ph/0011333].
- [5] P. T. Reuter, Q. Wang and D. H. Rischke, nucl-th/0409051.
- [6] A. Schmitt, PhD. Thesis arXiv:nucl-th/0405076.
- [7] I. A. Shovkovy, Found. Phys. 35, 1309 (2005) [nucl-th/0410091].
- [8] M. Buballa and M. Oertel, Czech. J. Phys. 55, 521 (2005).
- [9] M. G. Alford, A. Schmitt, K. Rajagopal and T. Schafer, Rev. Mod. Phys. 80, 1455 (2008) [arXiv:0709.4635 [hep-ph]].
- [10] M. G. Alford, J. A. Bowers and K. Rajagopal, Phys. Rev. D 63, 074016 (2001) [hep-ph/0008208].
- [11] K. Rajagopal and F. Wilczek, Phys. Rev. Lett. 86, 3492 (2001) [hep-ph/0012039].
- [12] M. Alford and K. Rajagopal, JHEP 0206, 031 (2002) [hep-ph/0204001].
- [13] A. W. Steiner, S. Reddy and M. Prakash, Phys. Rev. D 66, 094007 (2002) [hep-ph/0205201].
- [14] E. J. Ferrer, V. de la Incera and C. Manuel, Phys. Rev. Lett. 95, 152002 (2005) [hep-ph/0503162].
- [15] F. Neumann, M. Buballa and M. Oertel, Nucl. Phys. A 714, 481 (2003) [arXiv:hep-ph/0210078].
- [16] I. A. Shovkovy, S. B. Ruester and D. H. Rischke, J. Phys. G 31, S849 (2005) [arXiv:nucl-th/0411040].
- [17] K. Rajagopal and R. Sharma, Phys. Rev. D 74, 094019 (2006) [arXiv:hep-ph/0605316].
- [18] S. B. Ruester, V. Werth, M. Buballa, I. A. Shovkovy and D. H. Rischke, Phys. Rev. D 72, 034004 (2005) [hep-ph/0503184].
- [19] M. Buballa, Phys. Rept. 407, 205 (2005) [hep-ph/0402234].
- [20] I. Shovkovy and M. Huang, Phys. Lett. B 564, 205 (2003) [hep-ph/0302142].
- [21] M. Huang and I. Shovkovy, Nucl. Phys. A 729, 835 (2003) [hep-ph/0307273].
- [22] A. Mishra and H. Mishra, Phys. Rev. D 71, 074023 (2005) [hep-ph/0412213].
- [23] M. G. Alford, J. Berges and K. Rajagopal, Nucl. Phys. B 571, 269 (2000) [arXiv:hep-ph/9910254].
- [24] E. J. Ferrer, V. de la Incera and C. Manuel, J. Phys. A **39**, 6349 (2006) [arXiv:hep-ph/0511342].
- [25] E. J. Ferrer, V. de la Incera and C. Manuel, Nucl. Phys. B 747, 88 (2006) [arXiv:hep-ph/0603233].
- [26] K. Fukushima and H. J. Warringa, Phys. Rev. Lett. 100, 032007 (2008) [arXiv:0707.3785 [hep-ph]].
- [27] J. L. Noronha and I. A. Shovkovy, Phys. Rev. D 76, 105030 (2007) [arXiv:0708.0307 [hep-ph]].
- [28] J. Noronha and I. A. Shovkovy, arXiv:0710.2445 [hep-ph].

- [29] M. Huang, P. -f. Zhuang and W. -q. Chao, Phys. Rev. D 67, 065015 (2003) [hep-ph/0207008].
- [30] T. Mandal, P. Jaikumar and S. Digal, arXiv:0912.1413 [nucl-th].
- [31] M. Huang, P. -f. Zhuang and W. -q. Chao, Phys. Rev. D 65, 076012 (2002) [hep-ph/0112124].
- [32] S. Fayazbakhsh and N. Sadooghi, Phys. Rev. D 82, 045010 (2010) [arXiv:1005.5022 [hep-ph]].
- [33] A. M. Clogston, Phys. Rev. Lett. 9, 266 (1962)
- [34] B. S. Chandrasekhar, App. Phys. Lett. 1, 7 (1962)
- [35] J. O. Andersen and L. Kyllingstad, J. Phys. G G 37, 015003 (2009) [hep-ph/0701033].
- [36] J. Berges and K. Rajagopal, Nucl. Phys. B **538**, 215 (1999) [hep-ph/9804233].
- [37] D. Ebert, L. Kaschluhn and G. Kastelewicz, Phys. Lett. B 264, 420 (1991).
- [38] P. Fulde and R. A. Ferrell, Phys. Rev. 135, A550 (1964)
- [39] A. I. Larkin and Y. N. Ovchinnikov, Sov. Phys. JETP bf 20, 762 (1965)
- [40] P. Jaikumar, S. Reddy and A. W. Steiner, Phys. Rev. Lett. 96, 041101 (2006) [arXiv:nucl-th/0507055].
- [41] M. G. Alford, K. Rajagopal, S. Reddy and A. W. Steiner, Phys. Rev. D 73, 114016 (2006) [arXiv:hep-ph/0604134].
- [42] K. Rajagopal and F. Wilczek, Nucl. Phys. B **404**, 577 (1993) [arXiv:hep-ph/9303281].
- [43] A. E. Broderick, M. Prakash and J. M. Lattimer, Phys. Lett. B 531, 167 (2002) [arXiv:astro-ph/0111516].
- [44] R. Ouyed, B. Niebergal, W. Dobler and D. Leahy, Astrophys. J. 653, 558 (2006) [arXiv:astro-ph/0510691].
- [45] X. G. Huang, M. Huang, D. H. Rischke and A. Sedrakian, arXiv:0910.3633 [astro-ph.HE].