The 130 GeV Fingerprint of Right-handed Neutrino Dark Matter

Lars Bergström*

The Oskar Klein Centre for Cosmoparticle Physics, Department of Physics, Stockholm University, AlbaNova, SE-106 91 Stockholm, Sweden

Recently, an interesting indication for a dark matter signal in the form of a narrow line, or maybe two lines and/or an internal bremsstrahlung feature, has been found in analyses of public data from the Fermi-LAT satellite detector. As recent analyses have also shown that there is little sign of extra contributions to continuum photons, it is natural to investigate leptophilic interacting massive particle (LIMP) models. We show that a model of radiatively generated neutrino masses may have the properties needed to explain the Fermi-LAT structure around 130 GeV. This model was proposed some 10 years ago, and predicted a clearly observable γ -ray signal in the Fermi-LAT (then GLAST) detector. Here, we update and improve that analysis, and show as an example that a right-handed neutrino of mass 135 GeV should give rise to three conspicuous effects: a broad internal bremsstrahlung bump with maximum around 120 GeV, a 2γ line around 135 GeV, and a $Z\gamma$ line at 119.6 GeV (neglected in the previous work). These features together give a good fit to the 130 GeV structure, given the present energy resolution of the Fermi-LAT data. An attractive feature of the model is that the particle physics properties are essentially fixed, once the relic density and the mass of the right-handed neutrino dark matter particle have been set. Puzzling features of the data at present are a slight displacement of the signal from the galactic center, and a needed boost factor of order 5-15. This presents interesting challenges for numerical simulations including both baryons and dark matter on scales of 100 pc, and perhaps a need to go beyond the simplest halo models. With upcoming experiments having better energy resolution, or with future Fermi-LAT data, the double-peak structure with a definite predicted ratio of the strengths of the two lines and the internal bremsstrahlung feature should be seen, if this model is correct. With the planned satellite GAMMA-400, a striking fingerprint of this dark matter candidate should then appear.

PACS numbers: 95.35.+d, 14.60.St, 95.85.Pw, 95.85.Ry, 98.70.Rz

I. INTRODUCTION

For γ -rays coming from annihilations of dark matter particles in the halo, the Fermi-LAT instrument [1] has very successfully delivered bounds that have recently started to probe into the parameter space of viable models, in line with pre-launch expectations [2], in particular for dwarf spheroidal galaxies [3] and galaxy clusters [4].

Interestingly, there have very recently appeared analyses of public Fermi-LAT data [5] where a rather strong tentative dark matter signal has been seen, in a linesearch from the halo in the vicinity of the galactic centre [6, 7] There is a feature, which has been interpreted as either originating from internal bremsstrahlung [8, 9] around 150 GeV [6], or a γ -ray line [10] at around 130 GeV [7]. This discovery has already gained considerable attention from theorists (see, e.g., [11] and [12, 13] for recent reviews). The line signal has subsequently been independently verified by other analyses of the same public data [14, 15]. In particular, in the analysis [15] a signal of more than 5σ was claimed, with some evidence also for a second line, with energy consistent with annihilation into $Z\gamma$, which generally also should exist in many models [16].

There have already appeared quite a number of proposed models for this feature around 130 GeV [11], although the previously much studied supersymmetric models now seem disfavoured in most of the supersymmetric scenarios, due to the non-appearance of a characteristic γ -ray continuum that should result from fragmentation of quarks, Z- and W-bosons or gluons [17]. (See, however, [13] for some interesting surviving parts of the huge supersymmetric parameter space.)

Let us now turn to another attractive model from the particle physics point of view, namely radiative see-saw models for neutrino masses (for a recent review containing many of the original references, see [18]).

Some 10 years ago, an interesting model was proposed [19], where a right-handed neutrino of mass less than about a TeV plays a crucial role in giving mass to the otherwise massless standard model neutrinos through a high-order loop mechanism. (This is a version of the Zee model [20]. See also [21, 22] for a more recent formulation of models with similar phenomenology.)

In this model, neutrino masses appear only at the three loop level, achieved by supplementing in the simplest version the Standard Model (SM) fields with two charged singlet scalars S_1 and S_2 and one right handed neutrino N_R . (We will here stick to this simplest model, as we expect the γ -ray features studied here depend very little on the details of more elaborate, and perhaps more realistic schemes, such as elaborated upon in [18, 21, 23]). Lepton number is broken explicitly by including a Majorana mass term for the right-handed neutrino, and imposing a discrete Z_2 symmetry under which the SM fields and

^{*}Electronic address: lbe@fysik.su.se

 S_1 are neutral but S_2 and N_R transform as

$$Z_2: \{S_2, N_R\} \longrightarrow \{-S_2, -N_R\} , \qquad (1)$$

which forbids Dirac masses for the neutrinos. This gives the Lagrangian

$$\mathcal{L} = f_{\alpha\beta}L_{\alpha}^{T}Ci\tau_{2}L_{\beta}S_{1}^{+} + g_{\alpha}N_{R}S_{2}^{+}l_{\alpha_{R}}$$
$$+ M_{R}N_{R}^{T}CN_{R} + V(S_{1},S_{2}) + \text{h.c.} \qquad (2)$$

The potential $V(S_1, S_2)$ contains in particular a $(S_1S_2^*)^2$ coupling, and a mild hierarchy of masses $M_R < M_{S_1} < M_{S_2} \propto 100 \text{ GeV} - 1 \text{ TeV}$ is assumed. Furthermore, the Yukawa couplings $f_{\alpha\beta}$, g_{α} are of order unity, making N_R stable in view of the discrete symmetry. Left-handed neutrino masses are first induced at three loops [18, 19]. For M_{S_2} of the order of a TeV, one finds an effective dimension-five effective mass scale of $\Lambda > 10^9 \text{ GeV}$, giving remarkably neutrino masses at the 0.1 eV scale without involving fundamental mass scales larger than a TeV.

In this leptonically interacting massive particle model (a leptophilic WIMP, named LIMP in the paper by Baltz and Bergström [24], BB in the following), N_R becomes stable and is therefore a natural dark matter (DM) candidate. Through S_2 exchange it couples extremely weakly today, due to the low DM velocities in the galactic halo. The reason for this is its Majorana nature, which means that the couplings in the S wave are proportional to the mass of charged leptons in the final state [25]. In the early universe, on the other hand, P-wave annihilation was important and set the relic density $\Omega_{DM}h^2 \sim 0.11$ (the scaled Hubble constant $h \sim 0.7$). It was noted in the original proposal [19] that this would be a fine DM candidate, but thought to be essentially undetectable, as the rate of direct detection through scattering on nucleons would be very small. Similarly, indirect detection through neutrinos from the Earth or the Sun will not be possible, as the cross section for capture is negligibly small.

However, in BB [24], it was pointed out that this candidate, on the contrary, has excellent detection probability in indirect detection through the annihilation $N_R N_R \rightarrow 2\gamma$ or through the internal bremsstrahlung process $N_R N_R \to l^+ l^- \gamma$ (the last process with its surprising avoidance of helicity suppression, and the relation to the 2γ line was first discovered in [8] in the context of supersymmetric models for dark matter, with refinements over the last few years [6, 9, 26, 27]). Thus, this model has the intriguing property of connecting the dark matter problem with that of neutrinos masses. The unique window is through γ -ray detection of annihilation of the typical fingerprint of this model: an internal bremsstrahlung broad enhancement with maximum near 90 % of the N_R mass, supplemented with two γ -rays lines from the $\gamma\gamma$ and $Z\gamma$ final states, where the $\gamma\gamma$ line will appear at $E_{\gamma} = m_R$ and the $Z\gamma$ line at $E_{\gamma} = m_R(1-m_Z^2/(4m_R^2))$, as dictated by energy and momentum conservation. Both lines are intrinsically very narrow, meaning that in practice the energy resolution of the detector will be decisive for their

detection. (Note that for Majorana particles, the annihilation in the S-wave takes place from a pseudoscalar state, and therefore no $H\gamma$ line, with H the Higgs boson, is expected, as a $0 \rightarrow 0$ radiative transition is forbidden.)

In BB, $Z\gamma$ electroweak mixing and therefore the $Z\gamma$ annihilation channel was neglected (and in [8] it was not kinematically allowed). That this model has a very good chance of giving an observable structure in Fermi-LAT is in fact strengthened by a more complete analysis, which will be briefly presented here. We will find a striking agreement of the shape of the structure with the (admittedly still scarce) Fermi-LAT data analyzed in [7].¹ A very interesting aspect, which contrasts with supersymmetric DM, is the essential lack of freedom of choice of parameters and therefore the predictive power of the model.

The cross determining the relic N_R density can be written [24, 25]

$$\sigma v \left(N_R N_R \to \ell^+ \ell^- \right) = \frac{g_\ell^4}{32\pi m_R^4 (1+f^2)^2} \\ \left[m_\ell^2 + \frac{2}{3} \left(\frac{1+f^4}{(1+f^2)^2} \right] m_R^2 v^2 + \dots \right],$$
(3)

with m_{ℓ} the charged lepton mass, $m_S = fm_R$ the S_2 mass and m_R the LIMP (N_R) mass. For f not too much larger than unity, the factor in square brackets is typically close to 0.5, so that for m_R not larger than a TeV, the P-wave cross section (the term proportional to v^2 in Eq. (3)) determines the freeze-out temperature T_f and thus the relic abundance. Typically, $T_f/m_R \sim 1/20$, and thus $\langle v^2 \rangle_f = 6T_f/m_R \sim 0.3$. The requirement that the LIMP be the dark matter particle, with relic abundance $\Omega_R h^2 \approx 0.11$, then fixes the freeze-out cross section

$$\sum_{\ell=e,\mu,\tau} \langle \sigma v \rangle_f \approx \frac{\sum_{\ell} g_{\ell}^4 (1+f^4)}{290\pi m_R^2 (1+f^2)^2} \approx 3 \times 10^{-26} \text{ cm}^3 \text{ s}^{-1}.$$
(4)

For a given N_R of mass m_R , this sets the normalization of the combination $\sum_{\ell} g_{\ell}^4 (1 + f^4) / (m_R^4 (1 + f^2)^2)$ which governs many annihilation processes. The total annihilation rate into lepton pairs $\ell^+\ell^-$ at rest (putting v = 0in Eq. (3)) is for each flavour (assuming flavour universal couplings)

$$(\sigma v)_{v \sim 0} \approx 10^{-25} \left(\frac{m_{\ell}^2}{m_R^2}\right) \,\mathrm{cm}^3 \,\mathrm{s}^{-1} \,.$$
 (5)

It was noted [19, 24] that in order that the couplings g_{ℓ} not be larger than 1, for nearly degenerate N_R and

¹ There are many details of the model that are worth studying more closely, and that may move the results up or down by a factor of two or so (see for example [21] where a second righthanded neutrino is shown to be needed) - a small uncertainty compared to many astrophysical unknowns, such as the DM density distribution near the galactic centre.

 S_2, m_R cannot be too much heavier than 1 TeV, but could be significantly lighter. We now thus insert the value found in [7] of around 130 GeV for m_R . Actually with $m_R = 135$ GeV we find a slightly better fit, and we will use that value in the following.² Assuming near degeneracy, but choosing for simplicity f = 1.1, to avoid complications of possible coannihilations (this could of course be relaxed in a more refined treatment), we find a value of $g \sim 0.52$, where we for simplicity assume flavor universality, i.e., $g_e = g_\mu = g_\tau = g$ (see [21] for a more realistic ansatz in a more elaborate model). LIMPs with these values of the parameters have a very small annihilation rate for the e^+e^- and $\mu^+\mu^-$ channels. Even for $\tau^+\tau^-$, the helicity suppression is of the order of 10^{-4} . At that level, the P-wave term in the galactic halo also may contribute a small amount. We neglect that here, but include continuum γ -rays from decays of directly produced τ leptons in our Figures. They turn out to be not very important, however. Also, there is a contribution to γ -rays from Z decays produced in the similar 'gaugestrahlung' process with the final state $\ell^+\ell^- Z$ which also is surprisingly large [26, 27]. (There is no corresponding W-strahlung for these singlet fields.) This contribution from Z decays is also included in the numerical estimates, but also turn out to be inessential.

In fact, predictions for a 100 GeV LIMP were made in BB (see Fig. 2 (a) in [24]), and shown to be possibly quite spectacular. (This is in contrast with the predictions for positrons from the same process which need a "boost factor" of more than several thousand to match the anomalous positron ratio of which there were indications already at that time [24].) Thus there is a reason for scrutinizing present Fermi-LAT data to see whether the 135 GeV LIMP fits the spectral feature recently discovered.³ Indeed, we will find that this model, especially when augmented with the $Z\gamma$ line (which was left out in BB) and having both that line, the 2γ line and the internal bremsstrahlung contribution fits the Fermi-LAT feature surprisingly well. We will compare with the original analysis in [7] and choose for convenience the Einasto profile Reg. 3 "SOURCE" events in the parlance of that reference.⁴

We note that we are not making a "best fit" analysis

as this is not very meaningful given the presently rather scarce data. The point is that with more and better data in the future, the γ -ray "fingerprint" of this model should present itself, if this model for the dark matter is correct.

To make sure that continuum γ s are not overproduced in Z decays from the $Z\gamma$ final state, we include this contribution using the freely available DARKSUSY code [28], but also this flux is quite small. In recent versions of the DARKSUSY code all three processes: internal bremsstrahlung, 2γ and $Z\gamma$ are included and well documented in the original literature [6, 8, 29], [30, 31] and [32], respectively, so here we only show and discuss the results. We note that all three processes have to exist in this type of model, and have to be included for consistency.⁵

Normalizing to the correct relic density, the internal bremsstrahlung contributes around $6.7 \cdot 10^{-29} \text{ cm}^3 \text{s}^{-1}$ to the annihilation of these slow LIMPs in the halo. The bulk forms a broad bump around $E_{\gamma} \sim 0.9 m_R$ (see Fig. 1). The 2γ line gives $2.3 \cdot 10^{-29} \text{ cm}^3 \text{s}^{-1}$ (including a factor 2 for the two photons), and the $Z\gamma$ line has a $(\sigma v)_{v\sim 0}$ of $1.0 \cdot 10^{-29} \text{ cm}^3 \text{s}^{-1}$. The combined rate in the galactic halo is thus

$$(\sigma v)_{v\sim 0}^{tot} = 1.0 \cdot 10^{-28} \text{ cm}^3 \text{s}^{-1},$$
 (6)

a value not to far from the estimate of the experimentally observed effect in [7] of $(\sim 12.7 \pm 5.7^{+3.2}_{-2.8}) \cdot 10^{-28} \text{cm}^3 \text{s}^{-1}$ (for the favoured Einasto profile). In [7], this was interpreted only in terms of one γ line, but the limited energy resolution of the Fermi-LAT instrument, around 10 % FWHM [34], is only barely enough to resolve the structure into its separate components (see Fig. 1). Note, however, that [15] favour, although not very strongly, a two-line structure, especially when selecting data in the detector from directions where the photons pass more matter in the calorimeter and the energy resolution is therefore improved by a factor around two [15]. We will soon return to our prediction for an instrument with this better energy resolution.

In Fig. 1 is shown the total γ -ray differential flux and the respective contributing process. The results are given for the particle physics factor $d(N_{\gamma}\sigma v)/dE_{\gamma}$ for slow annihilations such as in the galactic halo, i.e., in units of $\mathrm{cm}^{3}\mathrm{s}^{-1}\mathrm{GeV}^{-1}$, and are very robust around this mass range, as the normalization is set by the relic density constraint.

In Fig. 2 a comparison with of these results is made with the Fermi-LAT data as analyzed by Weniger [7], multiplied by E_{γ}^2 , and and arbitrary normalization constant (of order 10) to match the overall size of the ef-

 $^{^2}$ One should be aware that there is an up to a few GeV uncertainty of the exact value, depending on the present low statistics and also factors like the calibration of the Fermi-LAT instrument. The relative location of the three γ -ray features is however fixed once the mass is set.

³ This feature often is referred to as the "130 GeV line". However, as we will see, in the present model it is a rather complicated composite structure, which is why we prefer to call it the "130 GeV fingerprint", which for $m_R = 135$ GeV consists of a 135 GeV $\gamma\gamma$ line, a 119.6 GeV $Z\gamma$ line and an internal bremsstrahlung continuum, from $\ell^+\ell^-\gamma$.

⁴ This is the preferred density profile, see Fig. 3 in a remarkable recent analysis [13] – actually, the first to use this tentative signal to constrain details of the halo distribution.

⁵ It would be important if a new independent calculation of the loop-induced $Z\gamma$ rate could be made, as the results of the two existing calculations [30, 33] agree well in models where intermediate W bosons dominate, but in the "bino-like" case of relevance here, there seem to be some discrepancies [33].

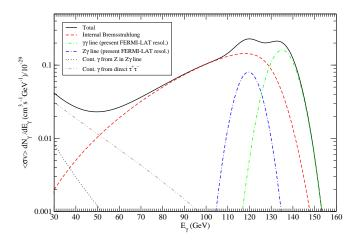


FIG. 1: The differential photon spectrum for the process $N_R N_R \rightarrow \ell^+ \ell^- \gamma$, $\gamma \gamma$ and $Z \gamma$, smeared with the present Fermi-LAT energy resolution, $\Delta E/E \sim 0.1$. The total spectrum is given by the black solid line, the internal bremsstrahlung by the dashed red line, the smeared $\gamma \gamma$ line by the green dashdotted line and the smeared $Z \gamma$ line by the blue double-dashdotted line. At the lower left corner the small contributions from the $\tau^+ \tau^-$ final state as well as that from Z decays can se seen.

fect. The reason for this "boost factor" is presently unknown, but in this model it has to be explained by astrophysical effects, such as the detailed distribution of dark matter near the galactic centre. (So-called Sommerfeld enhancement [35] is not expected in this model. There may in principle be fine-tuned mechanisms like S-wave pseudoscalar resonances or particles with higher electric charge running the loop, but we do not employ such exotica here.) The required boost may be related to another puzzle of the signal, which is a displacement from the exact galactic centre by around 200 pc.⁶

As can be seen, once the overall strength has been set, the agreement with present data is (perhaps fortuitously) intriguing. For the rather low average energy resolution (10% FWHM) of Fermi-LAT, the double-peak structure is barely visible. Improving, however, the resolution by a factor of two, which has been done in [15] (sacrificing statistics), by selecting observation angles which give large path-lengths of the electromagnetic shower in the detector, the twin peak structure is much clearer. This is qualitatively in agreement with our results (see Fig. 3).⁷

⁷ It has been suggested in [15] that Fermi-LAT may change its

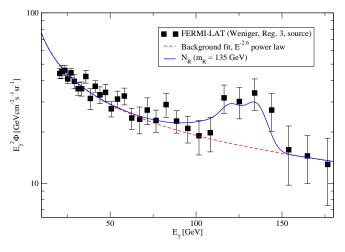


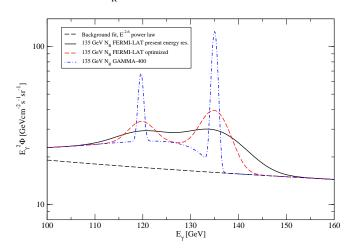
FIG. 2: Comparison of the total γ -ray differential energy results (multiplied by E^2) for a 135 GeV right-handed neutrino dark matter candidate with the Fermi-LAT public data [5], as analyzed by Weniger [7]. A simple power-law fit $\sim E^{-2.6}$ to the continuous background has been made, and is also shown.

In Fig 3 is also shown what one may expect from the next generation of γ -ray space detectors with energy resolution at the one percent level, such as GAMMA-400 [39] and DAMPE (see [40] and references therein). Given that the type of model described here is the correct explanation of dark matter, the features of the signal would be striking. With such an instrument one could start analyzing the dark matter halo density distribution in some detail. In fact, the property of the fingerprint of this model is, besides the two strong lines, the rather broad and slightly asymmetric bremsstrahlung bump. The absence of this bump would rule out the model.

The theoretical reason for the necessity of the internal bremstrahlung bump and its relation to the line signal is quite interesting. It was shown in [8] how these features are crucial for reproducing the effective axial anomaly in these theories (which lack anomalies at the fundamental level). In fact, the strength of the $\gamma\gamma$ line can almost trivially be computed by using the anomaly result (|F| = 1 in [8]). Also, compact formulas for the internal bremsstrahlung contribution can be found there (recently checked independently [27]). The validity of these formulas is more general than for the specific N_R case discussed here. The strength of the $Z\gamma$ line is trickier to compute due to the non-zero m_Z , but we can use DarkSUSY (based

⁶ In fact, a preprint recently appeared [36] where such a displacement is shown not to be unnatural in simulations of the combined baryon and dark matter system. It remains to be seen whether the larger than expected density near the emission region can also be explained by similar effects. The off-set could perhaps also be explained by the low statistics of the tentative signal [37].

observational search strategy so as to favour these side-ways entering events. If this can be done technically, this interesting proposal could mean that Fermi-LAT may establish the existence of this dark matter fingerprint with high confidence over the next couple of years.



 N_{R} Dark Matter prediction for γ flux

FIG. 3: The γ -ray differential energy results (multiplied by E^2) for a 135 GeV right-handed neutrino dark matter candidate are shown, with the present Fermi-LAT energy resolution $\Delta E/E = 10$ % FWHM (solid black line), with a factor of 2 improvement (red dashed line) and with a future γ -ray instrument, such as GAMMA-400 [39] (dash-dotted blue line) with resolution at the one percent level. The extrapolated power-law $\sim E^{-2.6}$ of the presently measured continuous γ -ray background is also shown.

Of course, one should also be aware of the possibility that the feature in the Fermi-LAT may be spurious. Although it seems unlikely that it is caused by a statistical fluctuation, one cannot yet exclude that its origin is in some (unknown) instrumental effect. Hence one should wait for the results of the analysis of the Fermi-LAT collaboration itself before taking our comparison with data too seriously.

It will also be interesting to see if data can be independently reproduced by the HESS-II instrument which just has seen first light (see [41], where also the potential of CTA [38] and an instrument like GAMMA-400 [39] is analyzed). Also, it remains to be seen if the recent rather statistically shaky indications of a signal from galaxy clusters [42] will survive more data. This will most immediately come from the Fermi-LAT instrument, which will continue to collect an amazing amount of impressively clean and interesting data over the next few years.

The type of model discussed here has been rather extensively studied in the neutrino and particle physics communities in recent years, thanks to their ability to explain the observed neutrino masses without invoking a super-high mass scale. If couplings are not flavour diagonal, dangerous non-observed decays like $\mu \rightarrow e\gamma$ may occur. However, this can be rather easily avoided, without affecting appreciably the results presented here, by invoking discrete symmetries, as explained in [18]. In that reference, it is also pointed out that, remarkably, in the case of having m_R and m_S of the order of 100 GeV and $g \sim 0.5$, i.e., precisely the range of values that are forced upon us if we want to explain the Fermi-LAT structure, also the enigmatic discrepancy of the measured $(g-2)_{\mu}$ value [43] with the theoretical prediction [44] has a chance to be explained. (See, however, [6] for a problem in a related generic model.) This is an interesting topic for further studies.

Of course, even if the present indications from the public Fermi-LAT would disappear, this model still gives an interesting signal to search for using present and new γ -ray detectors. The signal would naturally appear between 100 GeV and a TeV (perhaps, then, with its canonically predicted rate, a factor of 10 lower than that indicated in [6, 7]). This energy region will be closely watched in the near future [41].

One should note that there are interesting very recent indications that the dark matter density, at least locally, may be a factor of around 3 higher than the generally adopted value [45]. It would be interesting to analyze the predicted rates in such models with either a dark disk and/or an oblate dark matter halo. This could in principle explain the boost of order 10 needed to fit the N_R dark matter model to the Fermi-LAT data as analyzed by Weniger [7].

Finally, a note on other ways to test the hypothesis of LIMP dark matter. Unfortunately, the scattering cross section on nuclei will be very small. This was recently shown [46] for an effective description of the 2γ vertex. Also the radiative scattering process with one photon exchange responsible for scattering on nuclei has a depressingly low rate (see [47] for a detailed explanation of the reason for this suppression).

The low scattering rate also means a very low capture rate, which hurts detection by neutrinos from the Sun or Earth.

Whether there will be traces of this new sector, only interacting leptonically with standard model particles, at the LHC remains to be seen. In principle, there could be mediators that for instance also would explain the somewhat too high 2γ decay rate of the Higgs boson candidate indicated by recent LHC data [48]. It would then, similarly to in our case, be important to detect and measure the rate of $H \rightarrow Z\gamma$ ([49–51]), which in the standard model is closely related to $H \rightarrow 2\gamma$.

Another possibility for a future linear e^+e^- collider may be contemplated. The S_1 and S_2 states have unit electric charge and would appear as (rather slowly rising) enhancements in the total e^+e^- cross section, both starting around 150 GeV energy per beam.

There is actually another, challenging, idea to directly probe the dark matter nature of the right handed neutrino. The idea is to excite with a strong electron beam ambient N_R LIMPs to the nearly degenerate S_2 , which would then immediately decay isotropically back to an electron and N_R . This was first suggested and computed in the supersymmetric scenario in [47], and recently rediscovered [52]. It seems that substantial experimental development would be needed, however.

It would also be interesting to work out the possible γ ray signals that could appear from very powerful electron jets emanating from centres of active galaxies, along the ideas of Ref. [53], for a 135 GeV N_R .

Multiwavelength studies of the region around the galactic centre, in particular radio data, could be important for these models with positron and electron emission (see, e.g.,[54]). It seems, judging from a recent detailed study, however, that for the Einasto profile current limits are not constraining [55], but maybe with future experiments this could give an important cross-check.

To conclude, for indirect detection of dark matter, the excellent Fermi-LAT data – made public to the scientific community with many excellent analysis tools – has opened a very exciting opportunity for studies of detailed predictions from models such as the one discussed here.

- W. B. Atwood *et al.* [LAT Collaboration], Astrophys. J. 697 (2009) 1071 [arXiv:0902.1089 [astro-ph.IM]].
- [2] E. A. Baltz, B. Berenji, G. Bertone, L. Bergström, E. Bloom, T. Bringmann, J. Chiang, J. Cohen-Tanugi et al., JCAP 0807 (2008) 013. [arXiv:0806.2911 [astroph]].
- [3] M. Ackermann *et al.* [Fermi-LAT Collaboration], Phys. Rev. Lett. **107** (2011) 241302 [arXiv:1108.3546 [astroph.HE]].
- [4] M. Ackermann *et al.*, JCAP **1005**, 025 (2010)
 [arXiv:1002.2239 [astro-ph.CO]].
- [5] Data downloaded from Fermi-LAT data server, http://fermi.gsfc.nasa.gov/ssc/data/access/lat/. For a description of the Fermi-LAT instrument, see [1].
- [6] T. Bringmann, X. Huang, A. Ibarra, S. Vogl and C. Weniger, arXiv:1203.1312 [hep-ph].
- [7] C. Weniger, JCAP **1208** (2012) 007 [arXiv:1204.2797 [hep-ph]].
- [8] L. Bergström, Phys. Lett. **B225** (1989) 372.
- [9] R. Flores, K. A. Olive and S. Rudaz, Phys. Lett. B 232 (1989) 377. L. Bergström, T. Bringmann and J. Edsjö, Phys. Rev. D 78 (2008) 103520 [arXiv:0808.3725 [astro-ph]]; T. Bringmann, L. Bergström and J. Edsjö, JHEP 0801 (2008) 049 [arXiv:0710.3169 [hep-ph]]; V. Barger, W. -Y. Keung and D. Marfatia, Phys. Lett. B 707 (2012) 385 [arXiv:1111.4523 [hep-ph]].
- [10] L. Bergström and H. Snellman, Phys. Rev. D **37** (1988) 3737; L. Bergström, P. Ullio and J. H. Buckley, Astropart. Phys. **9**, 137 (1998) [arXiv:astro-ph/9712318].
- [11] E. Dudas, Y. Mambrini, S. Pokorski and A. Romagnoni, arXiv:1205.1520 [hep-ph]; J. M. Cline, arXiv:1205.2688 [hep-ph]; K. -Y. Choi and O. Seto, arXiv:1205.3276 [hepph]; B. Kyae and J. -C. Park, arXiv:1205.4151 [hep-ph]; H. M. Lee, M. Park and W. -I. Park, arXiv:1205.4675 [hep-ph]; B. S. Acharya, G. Kane, P. Kumar, R. Lu and B. Zheng, arXiv:1205.5789 [hep-ph]; M. R. Buckley and D. Hooper, arXiv:1205.6811 [hep-ph]; X. Chu, T. Hambye, T. Scarna and M. H. G. Tytgat, arXiv:1206.2279 [hep-ph]; D. Das, U. Ellwanger and P. Mitropoulos, arXiv:1206.2639 [hep-ph]; N. Weiner and I. Yavin,

Within a few years, the aquired data (and here the verdict of the Fermi-LAT collaboration itself will be important) could make us accept the model with confidence – or disprove it. These are interesting times for dark matter studies, indeed.

Acknowledgments

The author wishes to thank Ted Baltz for the collaboration on the early BB paper, and Gianfranco Bertone, Torsten Bringmann, Jan Conrad, Joakim Edsjö, Christian Farnier and Christoph Weniger for recent useful discussions. The research of the author was carried out under Swedish Research Council (VR) contract no. 621-2009-3915.

arXiv:1206.2910 [hep-ph]; J. H. Heo and C. S. Kim, arXiv:1207.1341 [astro-ph.HE]; I. Oda, arXiv:1207.1537 [hep-ph]; K. Cheung, Y. -L. S. Tsai, P. -Y. Tseng, T. -C. Yuan and A. Zee, arXiv:1207.4930 [hep-ph]; J. -C. Park and S. C. Park, arXiv:1207.4981 [hep-ph]; S. Tulin, H. -B. Yu and K. M. Zurek, arXiv:1208.0009 [hep-ph]; T. Li, J. A. Maxin, D. V. Nanopoulos and J. W. Walker, arXiv:1208.1999 [hep-ph]; J. M. Cline, A. R. Frey and G. D. Moore, arXiv:1208.2685 [hep-ph]; Y. Bai and J. Shelton, arXiv:1208.4100 [hep-ph].

- [12] L. Bergström, arXiv:1205.4882 [astro-ph.HE], Annalen der Physik, in press (2012).
- [13] T. Bringmann and C. Weniger, arXiv:1208.5481, to appear in *Physics of the Dark Universe*, vol.1 (2012).
- [14] E. Tempel, A. Hektor and M. Raidal, arXiv:1205.1045 [hep-ph].
- [15] M. Su and D. P. Finkbeiner, arXiv:1206.1616 [astroph.HE].
- [16] L. Bergström and J. Kaplan, Astropart. Phys. 2 (1994) 261 [hep-ph/9403239];
- [17] T. Cohen, M. Lisanti, T. R. Slatyer and J. G. Wacker, arXiv:1207.0800 [hep-ph]; W. Buchmuller and M. Garny, arXiv:1206.7056 [hep-ph]; I. Cholis, M. Tavakoli and P. Ullio, arXiv:1207.1468 [hep-ph]; X. -Y. Huang, Q. Yuan, P. -F. Yin, X. -J. Bi and X. -L. Chen, arXiv:1208.0267 [astro-ph.HE].
- [18] Y. Farzan, S. Pascoli and M. A. Schmidt, arXiv:1208.2732 [hep-ph].
- [19] L. M. Krauss, S. Nasri and M. Trodden, Phys. Rev. D 67 (2003) 085002 [hep-ph/0210389].
- [20] A. Zee, Phys. Lett. B 93 (1980) 389 [Erratum-ibid. B 95 (1980) 461].
- [21] K. Cheung and O. Seto, Phys. Rev. D 69 (2004) 113009 [hep-ph/0403003].
- [22] Q. -H. Cao, E. Ma and G. Shaughnessy, Phys. Lett. B 673 (2009) 152 [arXiv:0901.1334 [hep-ph]].
- [23] M. -C. Chen and J. Huang, Mod. Phys. Lett. A 26 (2011) 1147 [arXiv:1105.3188 [hep-ph]].
- [24] E. A. Baltz and L. Bergström, Phys. Rev. D 67 (2003) 043516.

- [25] H. Goldberg, Phys. Rev. Lett. 50 (1983) 1419.
- [26] N. F. Bell, J. B. Dent, A. J. Galea, T. D. Jacques, L. M. Krauss and T. J. Weiler, Phys. Lett. B **706** (2011) 6 [arXiv:1104.3823 [hep-ph]].
- [27] P. Ciafaloni, M. Cirelli, D. Comelli, A. De Simone, A. Riotto and A. Urbano, JCAP **1106** (2011) 018 [arXiv:1104.2996 [hep-ph]].
- [28] P. Gondolo, J. Edsjö, P. Ullio, L. Bergström, M. Schelke and E. A. Baltz, JCAP 0407, 008 (2004) [arXiv:astro-ph/0406204]; P. Gondolo, J. Edsjö, P. Ullio, L. Bergström, M. Schelke, E.A. Baltz, T. Bringmann and G. Duda, http://www.physto.se/~edsjo/darksusy.
- [29] T. Bringmann, L. Bergström and J. Edsjö, JHEP 0801 (2008) 049 [arXiv:0710.3169 [hep-ph]].
- [30] L. Bergström and P. Ullio, Nucl. Phys. B 504 (1997) 27 [hep-ph/9706232].
- [31] Z. Bern, P. Gondolo and M. Perelstein, Phys. Lett. B 411 (1997) 86 [hep-ph/9706538].
- [32] P. Ullio and L. Bergström, Phys. Rev. D 57 (1998) 1962 [hep-ph/9707333].
- [33] F. Boudjema, A. Semenov and D. Temes, Phys. Rev. D 72 (2005) 055024 [hep-ph/0507127].
- [34] A. A. Abdo, M. Ackermann, M. Ajello, W. B. Atwood, L. Baldini, J. Ballet, G. Barbiellini and D. Bastieri *et al.*, Phys. Rev. Lett. **104** (2010) 091302 [arXiv:1001.4836 [astro-ph.HE]].
- [35] J. Hisano, M. Nagai, M. M. Nojiri and M. Senami, AIP Conf. Proc. 805 (2006) 423.
- [36] M. Kuhlen, J. Guedes, A. Pillepich, P. Madau and L. Mayer, arXiv:1208.4844 [astro-ph.GA].
- [37] R. -Z. Yang, Q. Yuan, L. Feng, Y. -Z. Fan and J. Chang, Phys. Lett. B **715** (2012) 285 [arXiv:1207.1621 [astroph.CO]].
- [38] M. Doro, J. Conrad, D. Emmanoulopoulos, M. A. Sanchez-Conde, J. A. Barrio, E. Birsin, J. Bolmont and P. Brun *et al.*, arXiv:1208.5356 [astro-ph.IM].
- [39] A. M. Galper, O. Adriani, R. L. Aptekar, I. V. Arkhangelskaja, A. I. Arkhangelskiy, M. Boezio,

V. Bonvicini and K. A. Boyarchuk *et al.*, arXiv:1201.2490 [astro-ph.IM].

- [40] Y. Li and Q. Yuan, Phys. Lett. B **715** (2012) 35 [arXiv:1206.2241 [astro-ph.HE]].
- [41] L. Bergström, G. Bertone, J. Conrad, C. Farnier and C. Weniger, arXiv:1207.6773 [hep-ph].
- [42] A. Hektor, M. Raidal and E. Tempel, arXiv:1207.4466 [astro-ph.HE].
- [43] G. W. Bennett *et al.* [Muon G-2 Collaboration], Phys. Rev. D **73** (2006) 072003 [hep-ex/0602035].
- [44] A. Czarnecki and W. J. Marciano, Phys. Rev. D 64 (2001) 013014 [hep-ph/0102122].
- [45] S. Garbari, C. Liu, J. I. Read and G. Lake, arXiv:1206.0015 [astro-ph.GA].
- [46] M. T. Frandsen, U. Haisch, F. Kahlhoefer, P. Mertsch and K. Schmidt-Hoberg, arXiv:1207.3971 [hep-ph].
- [47] S. Aminneborg, L. Bergström and B. A. Lindholm, Phys. Rev. D 43 (1991) 2527.
- [48] G. Aad *et al.* [ATLAS Collaboration], [arXiv:1207.7214 [hep-ex]]; S. Chatrchyan *et al.* [CMS Collaboration], Phys. Lett. B [arXiv:1207.7235 [hep-ex]].
- [49] L. Bergström and G. Hulth, Nucl. Phys. B 259 (1985)
 137 [Erratum-ibid. B 276 (1986) 744].
- [50] A. Djouadi, J. Kalinowski and M. Spira, Comput. Phys. Commun. 108 (1998) 56 [hep-ph/9704448].
- [51] J. S. Gainer, W. -Y. Keung, I. Low and P. Schwaller, arXiv:1112.1405 [hep-ph].
- [52] J. Hisano, M. Nagai, M. M. Nojiri and M. Senami, Phys. Rev. D 73 (2006) 031701 [hep-ph/0504068].
- [53] M. Gorchtein, S. Profumo and L. Ubaldi, Phys. Rev. D 82 (2010) 083514 [Erratum-ibid. D 84 (2011) 069903]
 [arXiv:1008.2230 [astro-ph.HE]].
- [54] M. Regis and P. Ullio, Phys. Rev. D 78 (2008) 043505 [arXiv:0802.0234 [hep-ph]].
- [55] R. Laha, K. C. Y. Ng, B. Dasgupta and S. Horiuchi, arXiv:1208.5488 [astro-ph].