Constraints on a Stochastic Background of Primordial Magnetic Fields with WMAP and South Pole Telescope data

Daniela Paoletti^{*} and Fabio Finelli[†]

INAF/IASF-BO, Istituto di Astrofisica Spaziale e Fisica Cosmica di Bologna

via Gobetti 101, I-40129 Bologna - Italy and

INFN, Sezione di Bologna, Via Irnerio 46, I-40126 Bologna, Italy

(Dated: July 4, 2018)

We constrain a stochastic background of primordial magnetic fields (PMF) by its contribution to the cosmic microwave background (CMB) anisotropy angular power spectrum with the combination of WMAP 7 year and South Pole Telescope (SPT) data. The contamination in the SPT data by unresolved point sources and by the Sunyaev Zeldovich (SZ) effect due to galaxy clusters has been taken into account as modelled by the SPT collaboration. With this combination of WMAP 7 yr and SPT data, we constrain the amplitude Gaussian smoothed over 1 Mpc scale of a stochastic background of non-helical PMF to $B_{1Mpc} < 3.5$ nG at 95% confidence level, improving on previous bounds. Our analysis shows that SPT data up to $\ell = 3000$ bring an improvement of almost a factor two with respect to results with previous CMB high- ℓ data. We then discuss the forecasted impact from unresolved points sources and SZ effect for PLANCK capabilities in constraining PMF.

I. INTRODUCTION

Current CMB anisotropy measurements lead to upper limits on the amplitude of a stochastic background of primordial magnetic fields generated before nucleosynthesis [1–5]. Indeed, a stochastic background of PMF generates all types of magnetized linear perturbations [7, 8]: scalar [1, 7–12, 14], vector [15–17] and tensor [16, 18, 19] and all these contribute to the CMB anisotropy pattern in temperature and polarization. CMB constraints on PMF with the angular power spectrum agree with those from their effect on the reionization epoch [20]. PMF modelled as a fully inhomogeneous component have also a fully non-Gaussian contribution to CMB anisotropies with a non zero higher statistical moments, which can be used as useful probes, such as the magnetized bispectrum [21, 22] and the magnetized trispectrum [23].

In our previous works [3, 7, 12] we have refined the computation of magnetized CMB anisotropies. In Ref. [3] we have computed the constraints coming from CMB data by WMAP7 in combination with data from ACBAR [24], QUaD [25] and BICEP [26] updating previous investigations [1, 2, 5].

In this work we use the publicly available CMB anisotropy data at high multipoles as those from the South Pole Telescope (SPT) [27, 28] to further constrain a stochastic background of PMF. Constraints on PMF from CMB anisotropies at high multipoles, $\ell \sim 3000$, are not a straightforward extension of those derived at larger angular scales. Small angular scale are in fact polluted by extragalactic contamination [28, 30, 34] and secondary anisotropies, such as Sunyaev-Zeldovich [37, 38]. In order to fully exploit small scale CMB data to constrain PMF it is necessary to model the residual foreground contamination to the angular power spectrum.

II. STOCHASTIC BACKGROUND OF PMF AND MAGNETIZED CMB ANISOTROPIES

We follow the same methodology used in our previous papers to compute the PMF contribution to CMB anisotropies. We model a stochastic background of PMF as a fully inhomogeneous component with a power-law power spectrum $P_B(k) = A k^{n_B}$, where A is the amplitude and n_B is the spectral index with $n_B > -3$. Our convention for the Fourier transform of the two point correlation function for a stochastic background is:

$$\langle B_i(\mathbf{k})B_j^*(\mathbf{k}')\rangle = (2\pi)^3 \delta(\mathbf{k} - \mathbf{k}')(\delta_{ij} - \hat{k}_i \hat{k}_j) \frac{P_B(k)}{2} \quad (1)$$

We assume the MHD limit in which $B(\mathbf{x}, \tau) = B(\mathbf{x})/a(\tau)^2$ with $a(\tau)$ being the scale factor (normalized to $a_0 = 1$ today) and τ the conformal time. As convention, we use the amplitude of the magnetic fields smoothed over λ as a sampling parameter:

$$B_{\lambda}^{2} = \int_{0}^{\infty} \frac{dk k^{2}}{2\pi^{2}} e^{-k^{2}\lambda^{2}} P_{B}(k)$$
$$= \frac{A}{4\pi^{2}\lambda^{n_{B}+3}} \Gamma\left(\frac{n_{B}+3}{2}\right). \tag{2}$$

This smoothed amplitude on a scale of 1Mpc can be easily connected with measurements of magnetic fields in clusters of galaxies, but we will also discuss the implications of our results for alternative definitions of the amplitude of the stochastic background of PMF. PMF survive the Silk damping but are damped on smaller scales by radiation viscosity [15, 29]. We model this damping with a sharp cut off in the power spectrum at the scale [15, 29]:

$$k_D = \alpha \left(\frac{B_\lambda}{\mathrm{nG}}\right)^{\frac{-2}{n_B+5}} \left(\frac{2\pi}{\lambda/\mathrm{Mpc}}\right)^{\frac{n_B+3}{n_B+5}} h^{\frac{1}{n_B+5}} \,\mathrm{Mpc}^{-1} \,. \tag{3}$$

where $\alpha = (2.9 \times 10^4)^{\frac{1}{n_B+5}}$.

^{*} paoletti@iasfbo.inaf.it

[†] finelli@iasfbo.inaf.it

A stochastic background of PMF acts as a fully inhomogeneous source to metric scalar, vector and tensor perturbations. The source terms are given by the PMF energy momentum tensor and Lorentz Force in Fourier space which are convolution of the PMF [16, 18].

In [7, 12] we presented the analytical exact results for the PMF EMT spectra for specific values of n_B then used to derive accurate approximations for the power spectra of $\rho_{\rm B}$, $L_{\rm B}$, $\Pi^{\rm V}$ in [3]. To calculate the PMF contribution to CMB anisotropies in a continuous range of n_B we will use the approximations of [3]. We use the initial conditions for cosmological fluctuations as given in [3, 7]. For scalar perturbations we consider the compensated mode described in [3, 7, 12]. The scalar magnetized perturbations are the dominant PMF contribution to CMB anisotropies on large and intermediate angular scales, whereas the vector magnetized perturbations represent the dominant PMF contribution on small angular scales. On these scales the primary CMB is suppressed by the Silk damping, making the vector magnetic mode the dominant contribution. To constrain the PMF amplitude we neglect the tensor contribution, since it is subdominant with respect to scalar and vector ones [3, 7].

III. ASTROPHYSICAL CONTAMINATION OF CMB DATA ON SMALL ANGULAR SCALES

It is well understood and proved that CMB data are a fundamental tool to constrain a stochastic background of PMF. Considering the nature of their impact on CMB angular power spectrum it is obvious that higher the resolution of the data tighter should be the constraints on PMF. But data on small angular scales are also affected by contamination from astrophysical sources. In particular for SPT data the astrophysical contamination is given by residual extragalactic point sources and cluster of galaxies. Both radio and infrared galaxies contribute with a Poissonian term which is due to their random distribution in the sky. The Poissonian term is simply given by a flat angular power spectrum whose amplitude is determined by the source number counts integrated in flux densities and the flux density detection threshold [31– 33]. Infrared galaxies together with the Poissonian term contributes also with a clustering term. The clustering is much more complex than the Poissonian term and can be modelled in different ways with increasing complexity [30, 31, 34–36]. The galaxy clusters contribute with the Sunyaev-Zeldovich effect (SZ) which can be divided into thermal [37] and kinetic [38] contributions. In the case of SPT data both contributions have been considered in a single SZ term [27].

For our analysis we use the templates given by the SPT collaboration for the 150 GHz data [27, 39]. The templates are characterized by one amplitude parameter each, therefore we account for three new parameters in the analysis. The amplitudes of the templates of SPT data are obtained from the SPT own measurements of

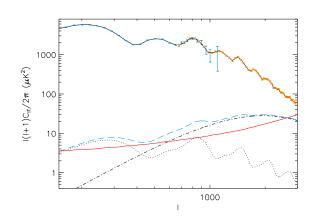


FIG. 1. Comparison of magnetic contributions (scalar is the dotted line, vector is the dot-dashed, the sum is the dashed line) with the total astrophysical contribution from SPT 150 GHz data as in [27, 39] (red solid line). WMAP7 and SPT data points (respectively in blue and yellow) are plotted for comparison.

the extragalactic and SZ contributions on very small angular scales ($3000 < \ell < 9000$) where the angular power spectrum is completely dominated by astrophysical contamination [28]. In Fig. 1 we show the comparison between the total astrophysical contribution predicted for SPT and the total magnetic contribution.

IV. RESULTS

In the present work we derive the constraints on PMF performing a combined analysis of the WMAP 7 year [40, 41] and SPT data following Ref. [27].

We use the latest WMAP likelihood code (version v4p1) and associated data available at http://lambda.gsfc.nasa.gov/. We modify the WMAP likelihood by excluding the temperature bandpowers between $\ell = 800$ and 1200. We use the SPT data release relative to the observation of 790 square degrees of the sky at 150 GHz during 2008 and 2009. The data spans the ℓ range from 650 to 3000. In order to decrease the correlations between the two data sets we excluded the SPT bandpowers for $\ell < 800$ and we used WMAP 7 years data in temperature up to $\ell = 800$.

We develop an extension of CosmoMC [42] in order to compute the Bayesian probability distribution of cosmological parameters, including the magnetic ones. In order to use the small scale SPT data we introduced the contribution of astrophysical contaminations following the scheme given by the SPT collaboration [27]. We modified the code following the procedure given in [39].

We vary the baryon density $\omega_b = \Omega_b h^2$, the cold dark matter density $\omega_c = \Omega_c h^2$ (with *h* being $H_0/100 \mathrm{km \, s^{-1} Mpc^{-1}}$), the reionisation optical depth τ (not to be confused with the conformal time τ), the ratio

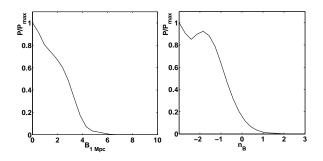


FIG. 2. Marginalized posterior probability from WMAP 7+SPT data for B_{λ} (left panel, in nG units) and n_B (right panel).

of the sound horizon to the angular diameter distance at decoupling θ , $\ln(10^{10}A_S)$, n_S and the magnetic parameters $B_{1\rm Mpc}$ (in units of 10nG) and n_B . As priors we use [0, 10] for $B_{1\rm Mpc}/(10$ nG) and [-2.9, 3] for n_B (> -3 in order to avoid infrared divergencies in the PMF EMT correlators). Together with cosmological and magnetic parameters we varied also the parameters describing the astrophysical residual contributions which are associated with the three templates for astrophysical contributions: D_{3000}^{SZ} , D_{3000}^{PS} , D_{3000}^{CL} . We use the prior [0, 100] for the three astrophysical parameters.

We assume a flat universe, a CMB temperature $T_{\rm CMB} = 2.725$ K and we set the primordial Helium fraction to $y_{\rm He} = 0.24$. We restrict our analysis to three massless neutrinos (a non-vanishing neutrino mass leads to a large scale enhancement in the power spectrum of CMB anisotropies in the presence of PMF [8] and would not change our results). The pivot scale of the primordial scalar was set to $k_* = 0.05$ Mpc⁻¹. In order to match the data we lensed the primary CMB angular power spectrum using the lensing tool included in CosmoMC, we have not considered the lensing of magnetized angular power spectrum. We sample the posterior using the Metropolis-Hastings algorithm [43] generating four parallel chains and imposing a conservative Gelman-Rubin convergence criterion [44] of R - 1 < 0.01.

The results of the analysis performed with the combination of WMAP 7 and SPT data show constraints on cosmological parameters in agreement with the ones obtained in [27] since the PMF contribution does not modify the constraints on standard parameters [3]. In Fig. 2 we show the marginalized posterior probabilities for the PMF parameters; we obtain $B_{1 \text{ Mpc}} < 3.5 \text{ nG}$ and $n_B < -0.3$ at 95% confidence level. The magnetic parameters are not degenerate with the astrophysical ones as shown in the two dimensional plots in Fig. 3.

We note the improvement given by SPT with respect to our previous analysis with WMAP 7 and a combination of small angular scale data [3] which included ACBAR [24], BICEP [26] and QUaD [25]. We considered ACBAR [24] data up to $\ell = 2000$ with constraints: $B_{1Mpc} < 5.0$ nG and $n_B < -0.1$ at 95% confidence level.

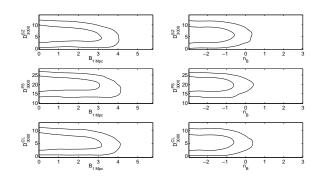


FIG. 3. Two dimensional marginalized 68 % and 95 % CL regions from WMAP 7 + SPT data for the two magnetic parameters, B_{λ} (left panels, in nG units) and n_B (right panels), versus the astrophysical ones: $D_{3000}^{S2}, D_{3000}^{PS}, D_{3000}^{CL}$.

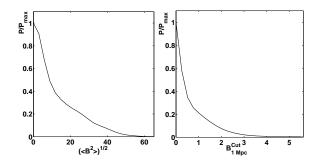


FIG. 4. Marginalized posterior probability from WMAP 7 + SPT data for $\sqrt{\langle B^2 \rangle}$ (left panel, in nG units) and for B_{λ}^{cut} (right panel, in nG units).

Similar CMB constraints - of the order of 6 nG at 95% confidence level - with similar data sets were obtained in [5].

We now discuss the implications of our results for alternative definitions of the amplitude of the stochastic background of PMF. The mean square magnetic field defined as:

$$\langle B^2 \rangle = \int_0^{k_D} \frac{dk \, k^2}{2\pi^2} P_B(k) = \frac{A}{2\pi^2 (n_B + 3)} k_D^{n_B + 3} \tag{4}$$

has also been used as an effective amplitude to be compared with observations [45, 46]. This alternative definition is a non-local quantity, strongly dependent on the damping scale and unrelated to local astrophysical measurements, but useful in the context of nucleosynthesis [47]. We derive the WMAP 7 + SPT constraint $\sqrt{\langle B^2 \rangle} < 29$ nG for the choice of k_D in Eq. (3): such CMB constraint is 30 times tighter than the one derived from Big Bang Nucleosythesis, i.e. $\sqrt{\langle B^2 \rangle} < 840$ nG [46]. Another possible definition for the amplitude of the stochastic background of PMF which takes into account

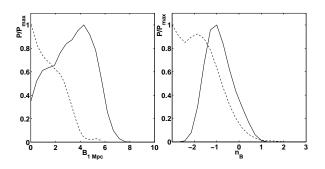


FIG. 5. Marginalized posterior probability for B_{λ} (left panel, in nG units) and n_B (right panel) from WMAP 7+SPT data, with (dashed line) and without (solid line) the inclusion of astrophysical residual contributions.

the damping scale in Eq. (2) is [12]:

$$B_{\lambda}^{\text{cut2}} = \int_{0}^{k_{D}} \frac{dk \, k^{2}}{2\pi^{2}} e^{-k^{2}\lambda^{2}} P_{B}(k)$$
$$= \frac{A}{4\pi^{2}\lambda^{n_{B}+3}} \left[\Gamma\left(\frac{n_{B}+3}{2}\right) - \Gamma\left(\frac{n_{B}+3}{2}, k_{D}^{2}\lambda^{2}\right) \right] 5,$$

where $\Gamma(...,...)$ is the incomplete Gamma function [13]. Although constraints have never been given in terms of B_{λ}^{cut} , this quantity is the smoothed amplitude of the stochastic background damped by viscosity. WMAP 7 plus SPT constrain $B_{\lambda}^{\text{cut}} < 2.5$ nG at 95 % CL for the choice of k_D in Eq. (3).

Importance of astrophysical residuals for magnetic parameters -

To investigate the importance of the astrophysical contamination of small scale data for the PMF constraints we performed an analysis with the same combination of WMAP 7 and SPT data as the previous one but without taking into account the astrophysical residual contributions to the angular power spectrum, which means setting all the three astrophysical parameters to zero. In Fig. 5 we show the results of the analysis, we note how thought there is no degeneracy between magnetic and astrophysical parameters the absence of the astrophysical contributions in the angular power spectrum results in a bias for B_{1Mpc} and n_B , which would lead to a tentative detection of a few nG amplitude with an $n_B \sim -1$ spectrum.

Constraints on causal fields - The results of the analysis with WMAP 7 and SPT data shows that positive spectral indices $n_B > 0$ are allowed only with a very small PMF amplitude.

We performed three analysis focused on $n_B = 0, 2, 3$. The results are very tight constraints on the PMF amplitude for positive spectral indices: $B_{1\rm Mpc} < 5.6 \times 10^{-1}$ nGauss for $n_B = 0, B_{1\rm Mpc} < 6.6 \times 10^{-3}$ nGauss for $n_B = 2$ and $B_{1\rm Mpc} < 7 \times 10^{-4}$ nGauss for $n_B = 3$. These tight limits are important for their implications on PMF generation and evolution.

Implications for Planck- In our previous work [3] we have analyzed the capability of the *Planck* satellite [48]

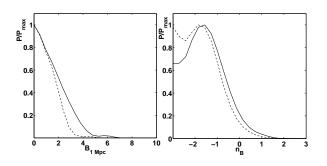


FIG. 6. Marginalized posterior probability from Planck simulated data for B_{λ} (left panel, in nG units) n_B (right panel) with (solid line) and without (dashed line) contribution from extragalactic foreground residuals and SZ effect.

to constrain the amplitude of PMF, taking into account only the instrumental noise and resolution. The updated instrumental specifications based on Refs. [49, 50] tighten the *Planck* forecast 95 % CL constraint to 2.4 nG. We now wish to also include the presence of extragalactic contributions on small angular scales to evaluate the constraints on PMF amplitude expected from *Planck*. We investigate this issue following the treatment of astrophysical contamination, which has been developed for *Planck* data, given in Ref. [30]. We perform a MCMC analysis with *Planck* simulated data with the combination of five frequencies, 70, 100, 143, 217, 353 GHz on a fiducial CMB spectrum with PMF. In Fig. 6 we show the comparison between the results on PMF amplitude with and without astrophysical contamination. The result on PMF amplitude without astrophysical contamination is $B_{1Mpc} < 2.4$ nG and is represented by the dashed line in Fig. 6. The results of the case where the astrophysical contamination is considered are represented by the solid line in Fig. 6, we note how as expected the constraints on PMF amplitude are degraded and in particular are $B_{1 \text{Mpc}} < 3.6 \text{ nG}$ at the 95% confidence level.

V. CONCLUSIONS

We have derived the constraints on a stochastic background of PMF by using the CMB temperature anisotropy measurements at high multipoles by SPT. This study is motivated by the fact that the PMF contribution to CMB anisotropies is not suppressed by Silk damping as the primary anisotropies.

In order to not introduce biases in the magnetic parameter constraints we need to consider the contamination by astrophysical residuals of the SPT data. The dominant contributions are given by unresolved point sources and in particular radio and infrared galaxies and by galaxy clusters. We have considered both Poissonian and clustering terms for point sources and the SZ effect for the galaxy cluster contribution. To model the contributions to the angular power spectrum of the three signals we have used the templates provided by the SPT collaboration [27, 39]. We performed a MCMC analysis with the eleven cosmological, magnetic and astrophysical parameters and we constrain $B_{1\text{Mpc}} < 3.5$ nG. The results do not show any strong degeneracy between magnetic and astrophysical parameters which is compatible with the multipole range of SPT data ($\ell_{max} \sim 3000$) used. Comparing these results with the previous constraints with data by WMAP7, ACBAR, QUAD and BICEP [3, 5], which were of the order of $B_{1\text{Mpc}} < 5$ nG, we note a drastic improvement in the constraint on $B_{1\text{Mpc}}$ with the use of SPT data. We have shown how the current CMB constraints for our choice of k_D are by far tighter than those derived from BBN for all the n_B considered here.

We have also updated the expected constraints from *Planck* by including the astrophysical contamination at

- D. G. Yamazaki, K. Ichiki, T. Kajino and G. J. Mathews, Astrophys. J. 646, 719 (2006).
- [2] D. G. Yamazaki, K. Ichiki, T. Kajino and G. J. Mathews, Phys. Rev. D 81 023008 (2010).
- [3] D. Paoletti and F. Finelli, Phys. Rev. D 83, 123533 (2011).
- [4] D.G. Yamazaki, T.Kajino, G.J. Mathews and K.Ichiki arXiv:1204.3699 (2012).
- [5] J. R. Shaw and A. Lewis, Phys. Rev. D 86, 043510 (2012).
- [6] K. Jedamzik and T. Abel, arXiv:1108.2517 (2011).
- [7] D. Paoletti, F. Finelli and F. Paci, Mon. Not. R. Astron. Soc. **396**, 523 (2009).
- [8] J. R. Shaw and A. Lewis, Phys. Rev. D 81, 043517 (2010).
- [9] S. Koh and C. H. Lee, Phys. Rev. D 62, 083509 (2000).
- [10] T. Kahniashvili and B. Ratra, Phys. Rev. D 75, 023002 (2007).
- [11] M. Giovannini and K. Kunze, Phys. Rev. D 77, 063003 (2008).
- [12] F. Finelli, F. Paci and D. Paoletti, Phys.Rev. D 78, 023510 (2008).
- [13] M. Abramowitz and I. Stegun, Handbook of Mathematical Functions with Formulas, Graphs, and Mathematical Table (Dover Publishing, New York, 1965).
- [14] C. Bonvin and C. Caprini, J. Cosmol. Astropart. Phys. 05 (2010) 022.
- [15] K. Subramanian and J. D. Barrow, Phys. Rev. D 58, 083502 (1998).
- [16] A. Mack, T. Kahniashvili and A. Kosowsky, Phys. Rev. D 65, 123004 (2002).
- [17] A. Lewis, Phys. Rev. D 70, 043011 (2004).
- [18] R. Durrer, P. G. Ferreira and T. Kahniashvili, Phys. Rev. D 61, 043001 (2000).
- [19] C. Caprini, R. Durrer and T. Kahniashvili, Phys. Rev. D 69, 063006 (2004).
- [20] D. R. G. Schleicher and F. Miniati, Mon. Not. R. Astron. Soc. 418, L143 (2011).
- [21] C. Caprini, F. Finelli, D. Paoletti and A. Riotto, J. Cosmol. Astropart. Phys. 06 (2009) 021.

small angular scales following the treatment in [30]. The results we obtained show a (expected) degradation of the constraints on PMF due to the presence of extragalactic contributions: $B_{1 \text{Mpc}} < 3.6$ nG, compared to the previous constrain: $B_{1 \text{Mpc}} < 2.4$ nG (obtained taking into account only noise and sensitivity). The results presented here confirmed a previously noted trend which prefer negative n_B . Since $n_B > 0$ is mainly related to causal generation mechanism, we have shown again how causal fields are allowed with an amplitude much smaller than the nGauss level.

Acknowledgements We acknowledge support by PRIN MIUR 2009 grant n. 2009XZ54H2 and ASI through ASI/INAF Agreement I/072/09/0 for the Planck LFI Activity of Phase E2.

- [22] T. R. Seshadri and K. Subramanian, Phys. Rev. Lett. 103, 081303 (2009).
- [23] P. Trivedi, T. R. Seshadri and K. Subramanian, Phys. Rev. Lett. **108**, 231301 (2012).
- [24] C. L. Reichard et al., Astrophys. J. 694, 1200 (2009).
- [25] M. L. Brown *et al.* [QUaD collaboration], Astrophys. J. 705, 978 (2009).
- [26] H. C. Chiang et al., Astrophys.J. **711**, 1123, (2010).
- [27] R. Keisler et al., Astrophys. J. 743, 28 (2011).
- [28] C. L. Reichardt et al., Astrophys. J. 755, 70 (2012).
- [29] K. Jedamzik, V. Katalinic and A. Olinto, Phys. Rev. D 55, 4582 (1997).
- [30] D. Paoletti, N. Aghanim, M. Douspis, F. Finelli, G. De Zotti, G. Lagache and A. Penin, arXiv:1112.3260 (2011).
- [31] P. Serra, A. Cooray, A. Amblard, L. Pagano and A. Melchiorri, Phys. Rev. D, 78, 043004 (2008).
- [32] Planck Collaboration, Astron. Astrophys. 536, A13 (2011).
- [33] Planck Collaboration, Astron. Astrophys. 536, A18 (2011).
- [34] M. Millea, O. Dore, J. Dudley, G. Holder, L. Knox, L. Shaw, Y.-S. Song and O. Zahn, Astrophys. J. 746, 4 (2012).
- [35] G. E. Addison et al., Astrophys. J. **752**, 120 (2012).
- [36] J. Q. Xia, M. Negrello, A. Lapi, G. de Zotti, L. Danese & M. Viel, Mon. Not. R. Astron. Soc. 422, 1324 (2012).
- [37] R. A. Sunyaev and Y. B. Zeldovich, Astrophysics and Space Science 7, 3 (1970); Annual review of astronomy and astrophysics 18, 537 (1980).
- [38] R. A. Sunyaev and Y. B. Zeldovich, Comment Astrop. and Space Phys. 4, 173 (1972).
- $[39] \ pole.uchicago.edu/public/data/Keisler11/index.html.$
- [40] N. Jarosik et al., Astrophys. J. Suppl. Ser. 192, 14 (2011).
- [41] D.Larson et al., Astrophys. J. Suppl. Ser. 192, 16 (2011).
- [42] A. Lewis and S. Bridle, Phys. Rev. D 66, 103511 (2002).
- [43] W. K. Hastings, Biometrika 57, 97 (1970).
- [44] A. Gelman and D. B. Rubin, Statistical Science 7, 457 (1992).
- [45] T. Kahniashvili, A. G. Tevzadze, S. K. Sethi, K. Pandey and B. Ratra, Phys. Rev. D 82 (2010) 083005

- [46] T. Kahniashvili, Y. Maravin, A. Natarajan, N. Battaglia and A. Tevzadze, arXiv:1211.2769 (2012).
- $[47]\,$ M. Kawasaki and M. Kusakabe, Phys. Rev. D ${\bf 86}~(2012)~063003$
- [48] [Planck Collaboration], "Planck: The scientific programme,", ArXiv: 0604.069 (2006).
- [49] Planck HFI Core Team, Astron. Astrophys. 536, A6 (2011).
- [50] A. Mennella et al., Astron. Astrophys. **536** A3 (2011).