BiS₂ - based superconductivity in F-substituted NdOBiS₂

Satoshi Demura,^{1,2} Yoshikazu Mizuguchi,^{1,3} Keita Deguchi,^{1,2} Hiroyuki Okazaki,¹ Hiroshi Hara,^{1,2} Tohru Watanabe,^{1,2} Saleem James Denholme,¹ Masaya Fujioka,¹ Toshinori Ozaki,¹ Hiroshi Fujihisa,⁴ Yoshito Gotoh,⁴ Osuke Miura,³ Takahide Yamaguchi,¹ Hiroyuki Takeya,¹ and Yoshihiko Takano^{1,2} E-mail : Demura.Satoshi@nims.go.jp

¹National Institute for Materials Science, 1-2-1 Sengen, Tsukuba, Ibaraki 305-0047, Japan ²University of Tsukuba, Graduate School of Pure and Applied Sciences, Tsukuba, Ibaraki 305-8577, Japan

³Tokyo Metropolitan University, Graduate School of Science and Engineering, Hachioji, Tokyo 192-0397, Japan

⁴National Institute of Advanced Industrial Science and Technology (AIST), Tsukuba Central 5, 1-1-1, Higashi, Tsukuba 305-8565, Japan.

Abstract

We have successfully synthesized a new BiS_2 -based superconductor NdOBiS₂ with F-doping. This compound is composed of superconducting BiS_2 layers and blocking NdO layers, which indicates that the BiS_2 layer is the one of the common superconducting layers like the CuO₂ layer of cuprates or Fe-As layer of Fe-based superconductors. We can obtain

 $NdO_{1-x}F_xBiS_2$ with bulk superconductivity by a solid-state reaction under ambient pressure. Therefore, $NdO_{1-x}F_xBiS_2$ should be the suitable material to elucidate the mechanism of superconductivity in the BiS₂-layer. Quite recently, Y. Mizuguchi et al. reported superconductivity in the novel BiS₂-based superconductor Bi₄O₄S₃ with a superconducting transition temperature (T_c) of 8.6 K [1]. This material has a layered structure composed of superconducting BiS₂ layers and blocking layers of Bi₄O₄(SO₄)_{1-x}, where x indicates the defects of SO₄²⁻ ions at the interlayer sites. The stacking structure of the superconducting and blocking layer is analogous to those of high- T_c cuprates [2-5] and Fe-based superconductors [6-14]. In both systems, their T_c can be enhanced by changing the blocking layers. In order to enhance the T_c of the BiS₂-based superconductor, the investigation of exchanging the blocking layer will be of great interest.

Soon after the discovery of Bi₄O₄S₃, a new BiS₂-based superconductor LaO_{1-x}F_xBiS₂ was reported [15]. This compound consists of the same superconducting layer but with different blocking layers compared to that of Bi₄O₄S₃. Furthermore, the superconductivity shows a relatively high T_c of 10.6 K. This fact suggests that the BiS₂ layer is the common superconducting layer, and the blocking layer contributes to the enhancement of the T_c in this system. LaO_{1-x}F_xBiS₂ shows a small superconducting volume fraction for ambient pressure but achieves bulk superconductivity under high pressure. This result suggests that high pressure would promote F substitution. Therefore, chemical pressure for the exchange of La by Nd possibly induces the promotion of F substitution. Here, we report that a new BiS₂-based superconductor NdO_{1-x}F_xBiS₂ (x = 0.1 - 0.7) can be obtained by a solid-state reaction under ambient pressure. The polycrystalline samples of NdO_{1-x} F_xBiS_2 (x = 0.1 - 0.7) were prepared by a solid-state reaction. Mixtures of Bi grains, Bi₂S₃ grains, Nd₂O₃ powders, Nd₂S₃ powders, and NdF₃ powders with nominal compositions of NdO_{1-x} F_xBiS_2 (x = 0.1 - 0.7) were ground, pelletized, and sealed into an evacuated quartz tube. The tube was heated at 800 °C for 10 h. The obtained samples were characterized by X-ray diffraction with Cu-K α radiation using the $\theta 2\theta$ method. The temperature dependence of magnetization was measured by a superconducting quantum interface device (SQUID) magnetometer with an applied field of 1 Oe. The resistivity measurements were performed using the four-terminal method from 300 to 2 K. In order to investigate an upper critical field of NdO_{1-x} F_xBiS_2 , the temperature dependence of resistivity between 10 and 2 K was measured under a magnetic field of up to 7 T.

Figure 1(a) shows the X-ray diffraction profile for the powdered samples of $NdO_{1-x}F_xBiS_2$ (x = 0.1 - 0.7). With the exception of a few minor peaks relating to impurity phases, all of the peaks can be characterized to space group *P4/nmm*. The nominal x dependence of the lattice constants a and c is summarized in Fig. 1(b) and (c). These lattice constants were estimated from 2θ values and Miller indices. The a lattice constant exhibits little change with increasing x while the c lattice constant dramatically decreases. The decrease of the lattice parameter c indicates that F substitutes O since the ionic radius of F is smaller than that of O.

Figure 2(a) shows the temperature dependence of magnetic susceptibility for $NdO_{1-x}F_xBiS_2$ (x = 0.1 - 0.7). A superconducting transition is observed for all samples. These samples with x = 0.1 - 0.6 exhibit a high shielding volume fraction exceeding 90 % (2 K, ZFC), indicating the appearance of bulk superconductivity in those samples. The x dependence of T_c is plotted in Fig. 2(b). The T_c varies like a bell curve with increasing x. The $NdO_{0.7}F_{0.3}BiS_2$ sample exhibits the optimal T_c of all samples.

The temperature dependence of the resistivity for NdO_{0.7}F_{0.3}BiS₂ is shown in Fig. 3. Resistivity slightly decreases between 300 and 130 K. Below 130 K, resistivity gradually increases and the superconducting transition appears around 6 K. This behavior, where the resistivity increases with decreasing temperature is also observed in LaO_{1.x}F_xBiS₂. The onset and zero-resistivity temperatures are estimated to be $T_c^{\text{onset}} = 5.6$ K and $T_c^{\text{zero}} = 5.2$ K, respectively. Figure 4(a) shows the temperature dependence of the resistivity from 10 to 2 K under a magnetic field. The T_c of NdO_{0.7}F_{0.3}BiS₂ decreases with increasing magnetic field. The upper critical field (B_{c2}) and the irreversibility field (B_{irr}) are plotted in Fig. 4(b). The $B_{c2}(0)$ was estimated to be 5.2 T with the data points at 0.4 ~ 2.0 T using the WHH theory, which gives $B_{c2}(0) = -0.69T_c(d B_{c2}/dT)|_{T_c}$ [16].

In conclusion, the BiS₂-based superconductor NdO_{1-x} F_x BiS₂ (x = 0.1 - 0.7) has been successfully synthesized by a solid-state reaction method. Chemical pressure promotes the F substitution, which originated from the exchange of La by Nd. As a result, NdO_{1-x} F_x BiS₂ with bulk superconductivity can be obtained under ambient pressure. These results demonstrate that the BiS_2 layer is the common superconducting layer. Thus, if we synthesize materials with the stacking structure consisting of the BiS_2 layer and other blocking layers, new superconductors with the BiS_2 -layer would be discovered.

Acknowledgements

This work was partly supported by a Grant-in-Aid for Scientific Research from the Ministry of Education, Culture, Sports, Science and Technology (KAKENHI).

References

- ¹ Y. Mizuguchi et al., arXiv:1207.3145.
- ² J. G. Bednorz and K. Müller, Z. Physik B Condensed Matter 64, 189-193 (1986).
- ³ M. K. Wu, et al., *Phys. Rev. Lett.* **58**, 908–910 (1987).
- ⁴ H. Maeda et al., Jpn. J. Appl. Phys. **27**, L209-L210 (1988).
- ⁵ A.Schilling et al., *Nature* **363**, 56 58 (1993).
- ⁶ Y. Kamihara et al., J. Am. Chem. Soc. **130**, 3296–3297 (2008).
- ⁷ X. H.Chen et al., *Nature* **453**, 761-762 (2008).
- ⁸ Z. A. Ren et al., Chinese Phys. Lett. 25, 2215 (2008).
- ⁹ M. Rotter, M. Tegel and D. Johrendt, *Phys. Rev. Lett.* **101**, 107006(1-4) (2008).
- ¹⁰ X. C. Wang et al., *Solid State Commun.* **148**, 538–540 (2008).
- ¹¹ F. C. Hsu et al., **105**, 14262–14264 (2008).
- ¹² K. W. Yeh et al., *EPL* **84**, 37002(p1-4) (2008).
- ¹³ Y. Mizuguchi et al. *Appl. Phys. Lett.* **94**, 012503(1-3) (2009).
- ¹⁴ J. Guo et al., *Phys. Rev. B* **82**, 180520(1-4) (2010).
- ¹⁵ Y. Mizuguchi et al., arXiv:1207.3567
- ¹⁶ N. R. Werthamer, E. Helfand, and P. C. Hohemberg, *Phys. Rev.* **147**, 295-302 (1966).

Figure caption

Fig. 1

(a) X-ray diffraction patterns of NdO_{1-x} F_x BiS₂ (x = 0.1 - 0.7). Filled circles indicate the peaks of the impurity phases. (b) and (c) show the nominal *x* dependence of the lattice constants *a* and *c*, respectively.

Fig. 2

(a) The temperature dependence of the magnetic susceptibility for NdO_{1-x} F_xBiS_2 (x = 0.1 -

0.7).

(b) The F concentration dependence of the superconducting transition temperature for $NdO_{1-x}F_xBiS_2$ (x = 0.1 - 0.7).

Fig. 3

The temperature dependence of resistivity for $NdO_{0.7}F_{0.3}BiS_2$ between 300 and 2 K.

Fig. 4

(a) The temperature dependence of the resistivity from 10 to 2 K under magnetic fields

(b) Magnetic field – temperature phase diagram for $NdO_{0.7}F_{0.3}BiS_2$. The dashed lines are liner fits to the data.

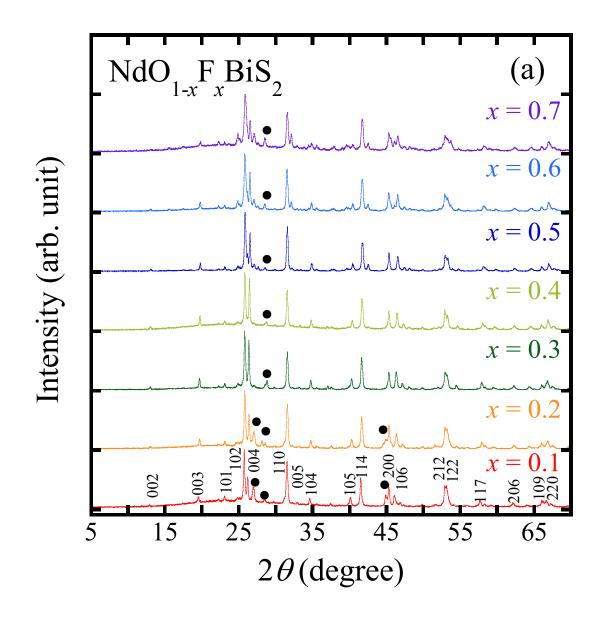


Fig. 1(a). S. Demura

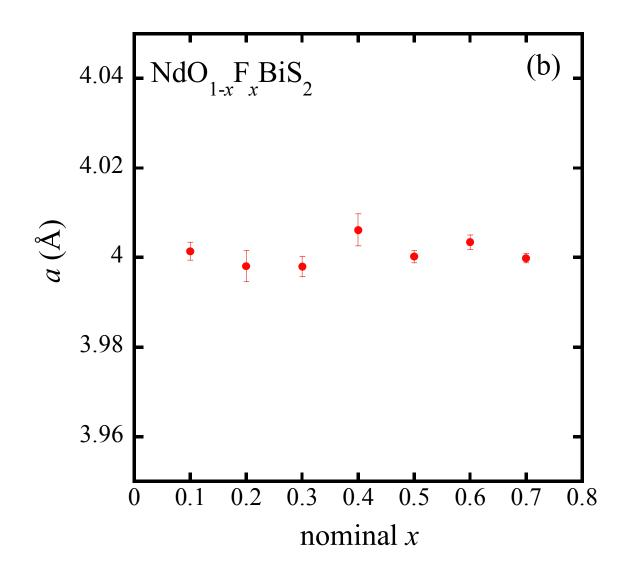


Fig. 1(b). S. Demura

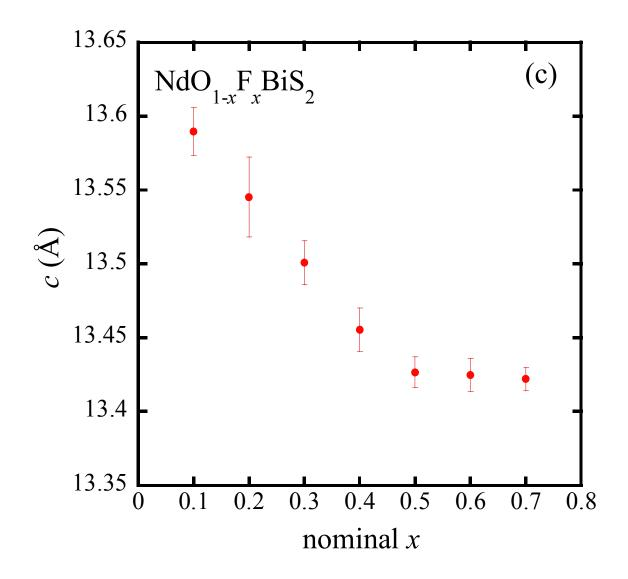


Fig. 1(c). S. Demura

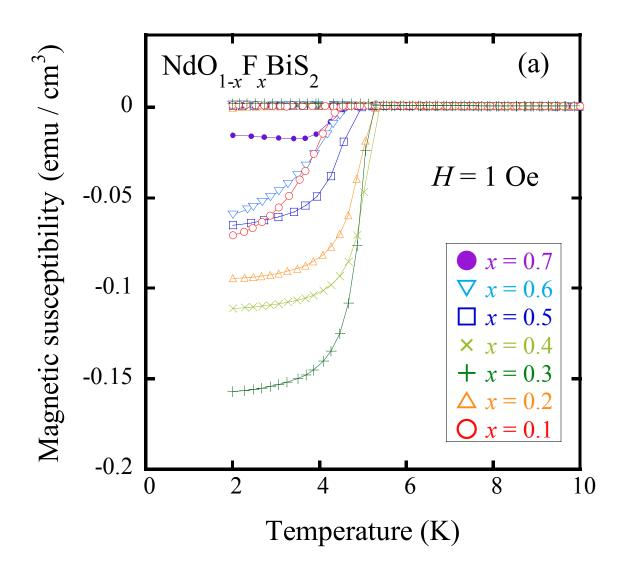


Fig. 2(a) S. Demura

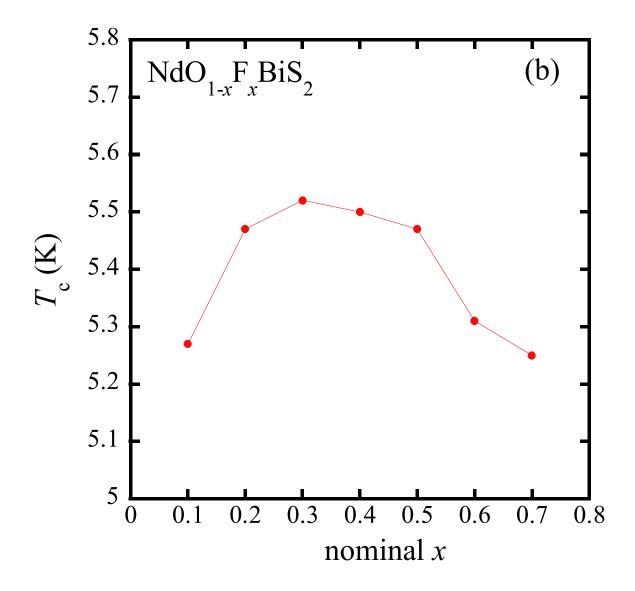


Fig. 2(b) S.Demura

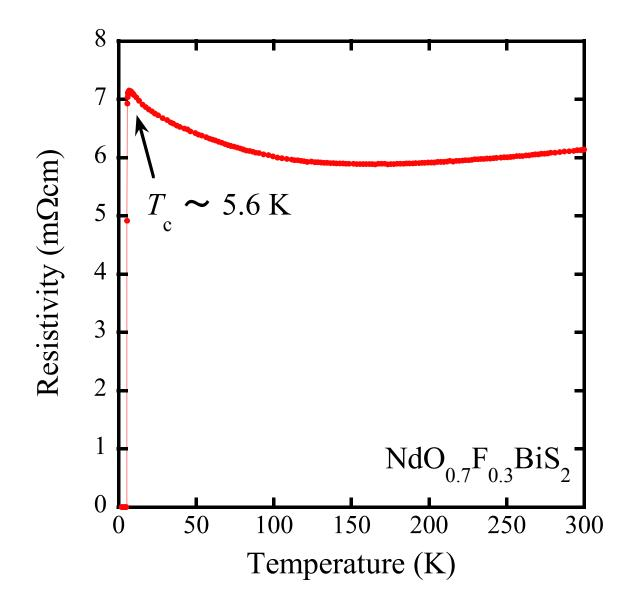


Fig. 3 S. Demura

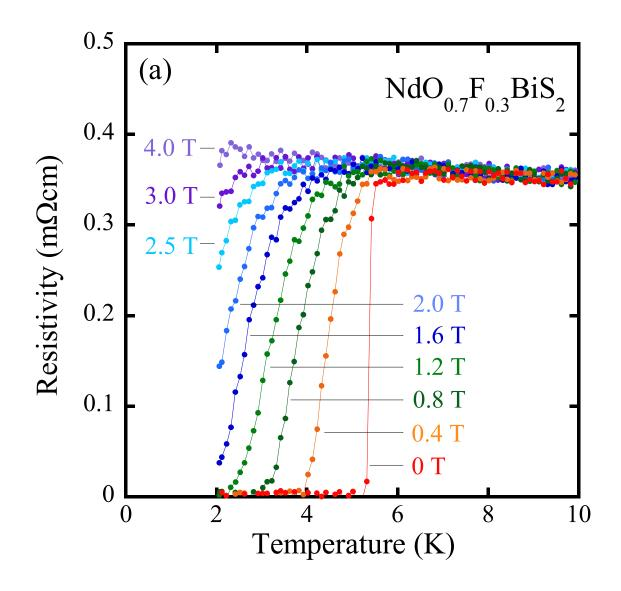


Fig. 4 S. Demura

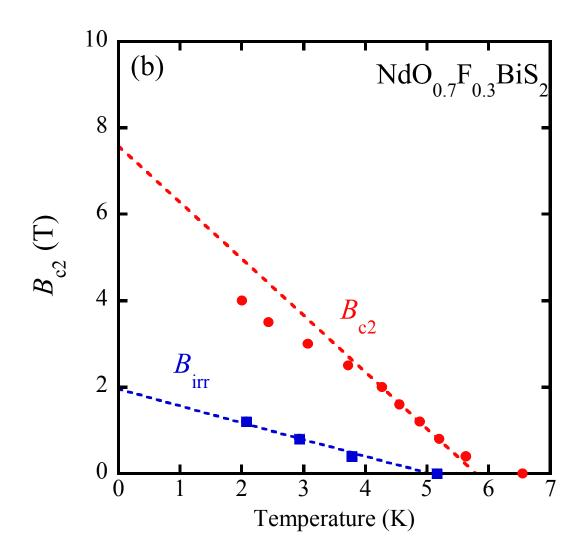


Fig. 4(b) S. Demura