

Phase transitions in a spinless, extended Falicov-Kimball model on the triangular lattice

Umesh K. Yadav, T. Maitra and Ishwar Singh

Department of Physics, Indian Institute of Technology Roorkee, Roorkee- 247667, Uttarakhand, India

Abstract

A numerical diagonalization technique with canonical Monte-Carlo simulation algorithm is used to study the phase transitions from low temperature (ordered) phase to high temperature (disordered) phase of spinless Falicov-Kimball model on a triangular lattice with correlated hopping (t'). It is observed that the low temperature ordered phases (i.e. regular, bounded and segregated) persist up to a finite critical temperature (T_c). In addition, we observe that the critical temperature decreases with increasing the correlated hopping in regular and bounded phases whereas it increases in the segregated phase. Single and multi peak patterns seen in the temperature dependence of specific heat (C_v) and charge susceptibility (χ) for different values of parameters like on-site Coulomb correlation strength (U), correlated hopping (t') and filling of localized electrons (n_f) are also discussed.

Keywords: A. Strongly correlated electron systems; C. Triangular lattice; D. Phase transitions

1. Introduction

The study of correlated systems like transition metal dichalcogenides [1, 2, 3], cobaltates [4], GdI_2 [5, 6] and its doped variant GdI_2H_x [7] have attracted considerable attention recently as they exhibit a number of remarkable cooperative phenomena like valence and metal-insulator transition, charge and magnetic order, excitonic instability and possible non-Fermi liquid states [6, 8]. It has been suggested recently that these correlated systems may very well be described by different extensions of the Falicov-Kimball model (FKM) on a triangular lattice [6, 9, 10, 11, 12]. These systems are geometrically frustrated. The frustration gives rise to a large degeneracy at low temperatures and competing ground states close by in energy. A consequence of this is a fairly complex ground state magnetic phase diagram [7] and the presence of soft local modes strongly coupled to the conduction electrons [6].

The usual FKM [13] was proposed to study the semiconductor-metal transition in Smb_6 and other correlated electron systems. The FKM considers only the kinetic energy of the itinerant electrons and the local Coulomb interaction between the itinerant and localized electrons. The effective interactions in the FKM are mediated by the itinerant electrons [14]. FKM has been applied to different types of lattices (bipartite/non-bipartite) and in different dimensions. While FKM on bipartite lattices is studied extensively (see Ref. [15] and references therein), results on non-bipartite lattices are rare (see Ref. [9, 16]).

Recently several new ground states were observed for an extended FKM on a triangular lattice where the effect of correlated hopping t' , was taken into account [9]. The correlated hopping term is influenced by the number of localized electrons (denoted by ' f '-electrons) present on the neighboring sites as explained below. For example, in some rare earth compounds (especially the mixed-valence compounds), the rare earth ions

with two different ionic configurations f^n and f^{n-1} have different ionic radii: f^{n-1} configuration has less screening of nuclear charge compared to f^n configuration. The itinerant electrons (denoted by ' d '-electrons) in ions with f^{n-1} configuration feel more attraction due to the nucleus and hence get contracted. This leads to increased localization of those orbitals. Hence the d -orbital overlap between nearest neighbors depends on local f -electron occupation of neighboring ions, resulting in a correlated hopping of d -electrons. Such a correlated hopping term also appears in the first principles calculation [17] of the tight binding Hamiltonian and is usually neglected in Hubbard type models [9]. Its significance in superconductivity has been emphasized already [18, 19] and in the context of FKM, it has been considered by several authors [20, 21, 22].

Therefore, we consider such an extended FK Hamiltonian on a triangular lattice

$$H = - \sum_{\langle ij \rangle} (t_{ij} + \mu \delta_{ij}) d_i^\dagger d_j + E_f \sum_i f_i^\dagger f_i + U \sum_i f_i^\dagger f_i d_i^\dagger d_i + \sum_{\langle ij \rangle} t'_{ij} (f_i^\dagger f_i + f_j^\dagger f_j) d_i^\dagger d_j. \quad (1)$$

where d_i^\dagger , d_i (f_i^\dagger , f_i) are, respectively, the creation and annihilation operators for d (f)-electrons at site i and μ is the chemical potential. The first term in Eq.(1) is nearest-neighbor hopping of d -electrons on a triangular lattice. The second term represents the dispersionless energy level E_f of f -electrons while the third term is the on-site Coulomb repulsion between d and f -electrons. The last term is the correlated hopping discussed above.

A comprehensive study of the ground state phase diagram of Hamiltonian Eq.(1) is reported elsewhere [9]. With correlated hopping ($t' \in [-1, 1]$) two different phases are observed at $\frac{1}{4}$ -filling of localized electrons namely (i) ordered and (ii) segregated phases for $U = 1, 3$ and 5 . At $\frac{1}{2}$ -filling of localized elec-

trons (i) bounded (ii) axial striped and (iii) segregated phases for $U = 1$ and (i) striped and (ii) segregated phases for $U = 5$ are reported. Some of these charge ordered phases are also observed experimentally in the above mentioned systems. In this work, we extend our study to finite temperatures and study the half filled situation for the Hamiltonian Eq.(1) and observe the stability of these phases and the nature of the phase transitions at finite temperature.

2. Methodology

In the Hamiltonian Eq.(1), the local f -electron occupation number $\hat{n}_{f,i} = f_i^\dagger f_i$ commutes with H and $\omega_i = f_i^\dagger f_i$ is a good quantum number taking values either 1 or 0. This local gauge symmetry also implies [23] that interband excitonic averages of the type $\langle d_i^\dagger f_j \rangle$ are identically zero at any finite temperature (i.e., an absence of homogeneous mixed valence) and the f -electron level remains dispersionless. Using this local conservation the Hamiltonian may be written as,

$$H = \sum_{\langle ij \rangle} h_{ij}(\omega) d_i^\dagger d_j + E_f \sum_i \omega_i \quad (2)$$

where $h_{ij}(\omega) = [-t_{ij} + t'_{ij}(\omega_i + \omega_j)] + (U\omega_i - \mu)\delta_{ij}$.

The value of μ is chosen such that $N_f + N_d = N$ (half-filled case), where N_f , N_d are the total number of f and d -electrons and $N = L^2$ ($L = 12$) is the number of sites. For a lattice of N sites, the Hamiltonian H is now an $N \times N$ matrix for a fixed configuration ω . We set the value of hopping $t_{\langle ij \rangle} = 1$. We choose a particular value of N_f ($0 \leq N_f \leq N$), and a configuration $\omega = \{\omega_1, \omega_2, \dots, \omega_N\}$ for N_f . Choosing values for t' and U , the eigenvalues λ_i of $H(\omega)$, are calculated by numerical diagonalization with the periodic boundary conditions (PBC). Average value of the physical quantities is calculated by Monte Carlo sampling method reported elsewhere [9].

The partition function is written as

$$Z = \prod_i \left(\sum_{\omega_i=0,1} \text{Tr} e^{-\beta H(\omega_i)} \right) \quad (3)$$

where the trace is taken over the d -electrons, and $\beta = \frac{1}{kT}$. The trace is calculated from the eigenvalues λ_i ($i = 1 \dots N$) of the matrix h (first term in H (Eq.(2))).

The partition function can, therefore, be recast in the form

$$Z = \prod_i \left(\sum_{\omega_i=0,1} e^{-\beta E_f \omega_i} \right) \prod_j \left(1 + e^{-\beta [\lambda_j(\omega) - \mu]} \right) \quad (4)$$

The corresponding total internal energy is

$$E(\omega) = \sum_i \frac{\lambda_i(\omega)}{[e^{\lambda_i(\omega)/kT} + 1]} + N_f E_f \quad (5)$$

The thermodynamic quantities are calculated by the averages with the statistical weights,

$$A(\omega) = \frac{1}{Z} e^{-\beta E(\omega)}, \quad (6)$$

of localized f -electron configurations ω , respectively.

In the simulations, one starts with random configuration (of f -electrons) at high temperature and then the temperature is ramped down slowly until a stable ground state is obtained at very low temperature. Then this ground state configuration is chosen as the initial configuration for a particular finite temperature. For a fixed finite temperature a large number of Monte Carlo steps are carried out to make the system reach the equilibrium. We have observed that around 1000 Monte Carlo steps are sufficient for this. Then the ensemble average of the thermodynamic quantity of interest is calculated on next (~ 4000) Monte Carlo steps. Now an important question arises whether the system has reached equilibrium or not. To ensure this we rerun the simulation starting from two different initial configurations; firstly from a fully ordered configuration of f -electrons and secondly from random configuration of f -electrons. After a certain number of Monte Carlo steps (around 1000 steps) the internal energies for both the cases approach same value. This implies that the system has reached equilibrium. A similar approach was earlier employed in the study of phase transitions in FKM on a square lattice [16, 24].

We have calculated temperature dependence of the charge susceptibility χ and the specific heat C_v . The χ and C_v are calculated by the fluctuation-dissipation theorem (FDT). The χ is related through the FDT to the first order variance of the density-density correlation function [16], given as,

$$\chi = \frac{1}{kT} (\langle g_{n=1}^2 \rangle - \langle g_{n=1} \rangle^2), \quad (7)$$

where $\langle \dots \rangle$ represent average over different configurations. The g_n is the density-density correlation function defined as,

$$g_n = \frac{1}{N} \sum_i \sum_{\tau_1, \tau_2 = \pm n} \omega(\mathbf{r}_i) \omega(\mathbf{r}_i + \tau_1 \hat{x} + \tau_2 \hat{y}), \quad (8)$$

where $\omega(\mathbf{r}_i) = \omega_i$, \hat{x} and \hat{y} are the unitary vectors along the x and y directions respectively (here we assumed lattice constant as unity).

The specific heat (C_v) is related through the FDT to the internal energy and defined as,

$$C_v = \frac{1}{N} \frac{1}{kT^2} (\langle E^2 \rangle - \langle E \rangle^2) \quad (9)$$

The specific heat and charge susceptibility are calculated by different approaches. The specific heat is calculated from eigenvalues of the d -electron Hamiltonian. The d -electron spectrum changes with temperature. Correspondingly total internal energy of d -electrons changes with temperature. This change in total internal energy of the system with temperature is nothing but temperature dependence of the specific heat. It has been seen that in a particular temperature range a few eigenvalues in the lower part of d -band increase with increase in temperature (while other eigenvalues are remaining unaffected). This manifest in the increase of d -electron specific heat around that temperature. The charge susceptibility is calculated from density-density correlation function (g_n). The g_n depends on f -electron configuration only.

In addition, we have calculated the thermal average (or the ensemble average) of the f -electron occupation ($\omega_i(T)$) on each site ($i = 1$ to N). The $\omega_i(T)$ on each site (i) is given as,

$$\omega_i(T) = \langle \omega_i \rangle = \frac{\sum_j \omega_j e^{-\beta E(\{\omega_j\})}}{\sum_j e^{-\beta E(\{\omega_j\})}}, \quad (10)$$

where, summation is taken over the different Monte Carlo simulation steps at a finite temperature. We have chosen a random configuration of f -electrons initially. At $T = 0$ an ordered ground state configuration of f -electrons is obtained. At a finite temperature T , this ordered configuration is chosen as initial configuration. The ensemble average of the f -electron occupation, $\omega_i(T)$, is calculated for ~ 4000 Monte Carlo steps, after the system reached equilibrium.

Phase transition from low temperature ordered phase to high temperature homogeneous or disordered phase is characterized by the temperature dependence of thermal average f -electron occupation, $\omega_i(T)$. In case of 'first-order' phase transition, discontinuous change in $\omega_i(T)$ from ordered phase to homogeneous phase with temperature is found. In 'second-order' phase transition continuous change in $\omega_i(T)$ from ordered phase to homogeneous phase with temperature is seen. At T_c (which corresponds to last peak in C_v and χ) homogeneous configuration of f -electrons is found.

3. Results and discussion

At finite temperature, only a few exact calculation results are available on the bipartite (square) lattice with [25] and without [16] correlated hopping. Without correlated hopping (usual FKM) and for half-filled case, it was observed that for all finite Coulomb correlation $U > 0$ the ground state configuration is checkerboard type that persist up to a critical temperature $T_c(U)$. At T_c the system undergoes a phase transition from ordered phase to the homogeneous phase. The phase transition is of first order for $U < 1$ and of second order for $U > 1$ [16, 25]. With correlated hopping t' and $U = 0.5$, low temperature phase is an ordered one and mainly, is of type checkerboard, axial striped and segregated phase. For $U = 0.5$, and for $-1.0 \leq t' \leq 0.55$ the phase transition is of the first order and for $t' > 0.55$, phase transition is of the second order. In the regime of t' , where phase is of the checkerboard type critical temperature reduces with increasing t' and in the regime where phase is of the type of axial striped and segregated, the critical temperature enhances with increase in the t' .

Perturbative results for large U indicate that to order $1/U$, the FKM can be mapped onto an Ising antiferromagnet (AFM) in a magnetic field, $H_{eff} = \sum_{\langle ij \rangle} \frac{t^2}{4U} s_i s_j + \frac{1}{2}(\mu + E_f) \sum_i s_i + \text{constant terms}$, where $s_i = 2\omega_i - 1$, $s_i = -1, 1$. The Ising AFM state on a triangular lattice is frustrated and leads to large degeneracies at low temperature. It turns out that this frustration is lifted [26] in higher order perturbation in $1/U$. It is therefore quite intriguing that one would expect the effects of frustration to bear on the finite temperature states as on-site Coulomb correlation (U) between d - and f -electrons and the chemical potential (μ) are varied.

There is hardly any exact result for the FKM on the non-bipartite lattice at finite temperature [27]. Therefore, it is quite interesting to observe the temperature induced phase transitions in the FKM on a triangular lattice. We have studied the finite temperature induced phase transitions as a function of a range of values of U and fillings (i) $n_f = N_f/N = \frac{1}{4}$ and (ii) $n_f = \frac{1}{2}$ (N_d is constrained to $N - N_f$) of f -electrons using the method outlined in the previous section. We look at the effect of correlated hopping of d -electrons on phase transitions for several values of $t' \in [-1, 1]$ at a fixed U .

We have studied variation of specific heat (C_v) and charge susceptibility (χ) with temperature for some fixed values of U and t' . We find that in the cases C_v and χ remain zero up to certain temperature (say T_1) and then on further increasing the temperature two peak like structure appear in both C_v and χ for nonzero values of t' (One observes a single peak in case of $t' = 0$). The second peak in case of t' nonzero (and the single peak in case of $t' = 0$) corresponds to the temperature (T_c) at which a phase transition is seen to occur from the ordered to the homogeneous phase as discussed below in terms of the temperature dependence of the order parameter. We have also studied the thermal average of the f -electron occupation at each site ($\omega(T) = \langle \omega_i \rangle$) given by equation (10).

3.1. $n_f = \frac{1}{4}$ case:

Two different phases namely ordered and segregated phase are observed for correlated hopping $t' \in [-1, 1]$ and $U = 1$ [9]. An ordered ground state configuration of f -electrons is observed for $t' = -1.0$ to ~ 0.35 and $U = 1$. In Fig.1(a) we present the variation of specific heat (C_v) and charge susceptibility (χ) with temperature for $t' = -1.0$ and $U = 1$. The C_v and χ have values zero up to temperature $T_1 = 0.7$ and then two peak like structure appear with second peak in C_v at $T_c = 1.2$. The thermal average of the f -electron occupation at each site ($\omega_i(T)$) given by Eq.10 at $t' = -1.0$ and $U = 1$ for different temperatures is shown in Fig.1 (b), (c) (d) and (e). The ground state configuration of f -electrons is ordered: $\omega_i = 1$ on one-fourth of the sites and $\omega_i = 0$ on the rest. This behavior of the f -electrons configuration persists up to a finite temperature $T_1 \sim 0.7$. Above this temperature, the average f -electron occupation at each site changes continuously between 1 and 0 (i.e. In between temperature T_1 and T_c , $\omega_i(T)$ decreases from 1 at sites with $\omega_i = 1$ below T_1 and increases from 0 at sites with $\omega_i = 0$ (See the discussion below in terms of the order parameter). At the critical temperature $T_c(\sim 1.2)$, a homogeneous phase with the f -electrons occupying equally all the sites is observed which is also the temperature at which second peak appears in C_v . The rise in C_v above T_1 is understandable because when order parameter starts decreasing from 1 the entropy starts increasing and thus contributing to the rise in C_v . The appearance of the first peak is still not clearly understood though. We believe that it could be an artefact of finite lattice size as also seen in case of bipartite lattices (Fig.6 of Ref. 25). Even though in square lattice the first peak is seen to get suppressed with a lattice size 16×16 , in the triangular lattice case the lattice size at which this suppression will happen could probably be much higher.

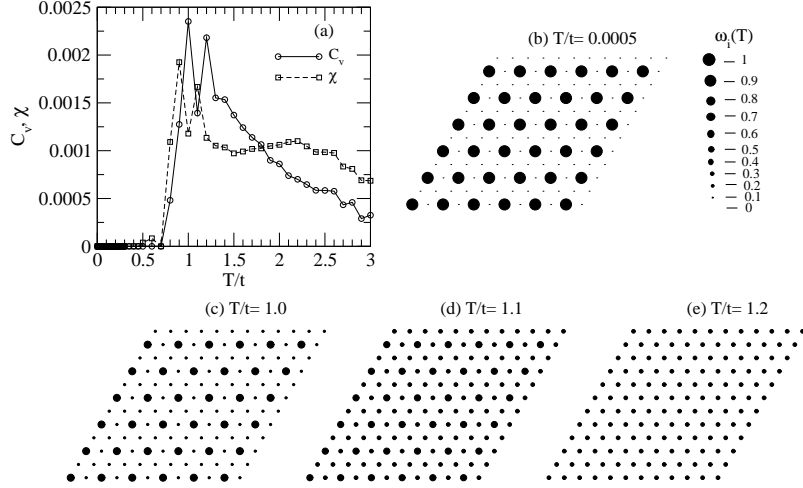


Figure 1: The specific heat C_v and charge susceptibility χ (a) and average f -electron occupation $\omega_i(T)$ on each site ((b) to (e)) for different temperatures at $U=1$, $t'=-1.0$ and $n_f = \frac{1}{4}$. Strength of the filled circles are shown in right side of upper panel.

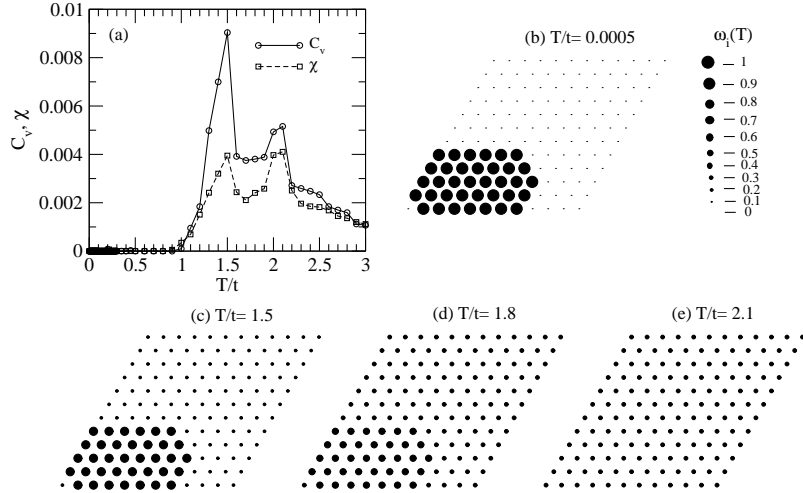


Figure 2: The specific heat C_v and charge susceptibility χ (a) and average f -electron occupation $\omega_i(T)$ on each site ((b) to (e)) for different temperatures at $U=1$, $t'=1.0$ and $n_f = \frac{1}{4}$. Strength of the filled circles are shown in right side of upper panel.

The ground state f -electrons configuration for $t' > 0.35$ and $U = 1$, is segregated phase. The above mentioned quantities (C_v , χ and $\omega_i(T)$) are calculated for correlated hopping $t'=1.0$ and $U = 1$ (see Fig.2). Two peak structure is observed in C_v and χ . Temperature dependence of $\omega_i(T)$ suggests second order phase transition from segregated phase to homogeneous phase. In this region the critical temperature T_c , where phase transition occurs, increases with increasing the correlated hopping t' .

To observe the effect of t' on phase transition for $U > 1$, we have calculated C_v , χ and $\omega_i(T)$ for $U = 5$ and $t' \in [-1, 1]$ (not shown here). The phase transition occurs at a higher value of critical temperature in comparison to that at $U = 1$ for all calculated values of t' . Due to large on-site Coulomb interaction between d - and f -electrons, large temperature is required to make the f -electron occupation homogeneous.

3.2. $n_f = \frac{1}{2}$ case:

Three different ground state configurations namely bounded, axial striped and segregated phases are observed [9] at $U = 1$ and $t' \in [-1, 1]$. In order to observe the stability of these phases at finite temperatures and to see the effect of filling of f -electrons on T_c , we have calculated C_v , χ and $\omega_i(T)$ at $U = 1$ for $t' \in [-1, 1]$. Shown in Figs.3 and 4 are variation of C_v , χ and $\omega_i(T)$ for $U = 1$ and for $t'=-1$ and 1, respectively.

The ground state f -electrons configuration for $t'=-1.0$ to ~ 0.4 and $U = 1$, is bounded. At finite temperature, for all negative values of t' , two peak structure is observed in C_v and χ (see Fig3(a) for $t'=-1.0$). Corresponding variation of $\omega_i(T)$ at different temperatures is shown in Figs.3(b), (c), (d) and (e). Temperature dependence of $\omega_i(T)$ suggests second order phase transition from low temperature bounded phase to high temperature homogeneous phase at T_c , which corresponds to the

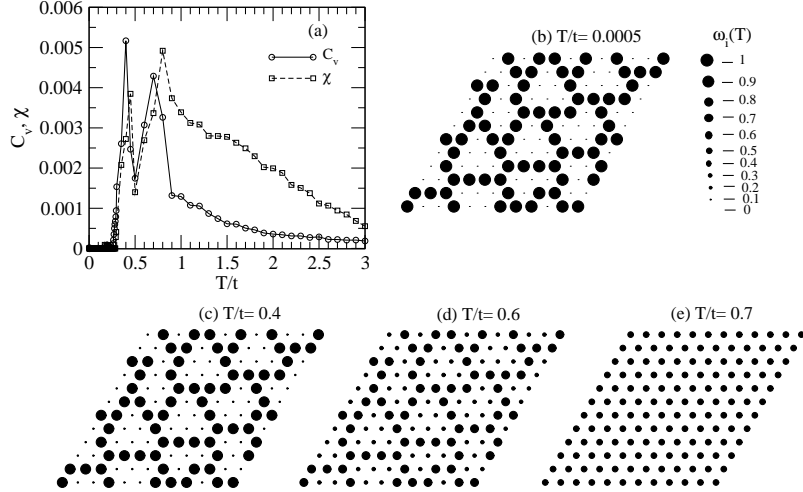


Figure 3: The specific heat C_v and charge susceptibility χ (a) and average f -electron occupation $\omega_i(T)$ on each site ((b) to (e)) for different temperatures at $U=1$, $t'=1.0$ and $n_f = \frac{1}{2}$. Strength of the filled circles are shown in right side of upper panel.

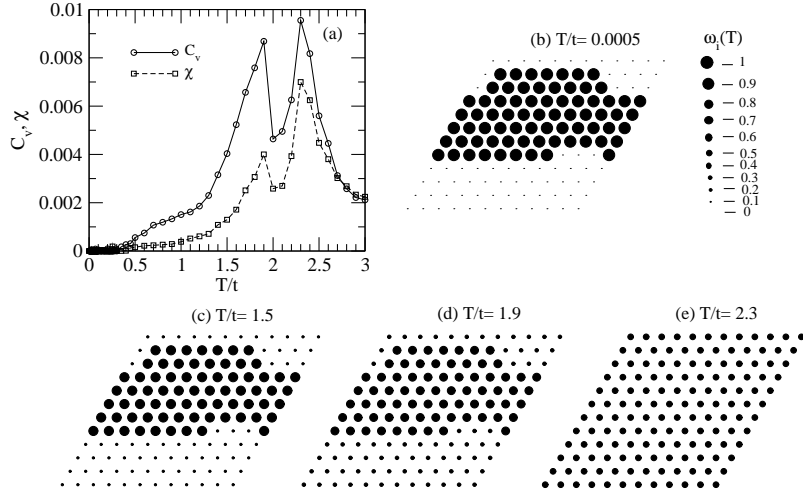


Figure 4: The specific heat C_v and charge susceptibility χ (a) and average f -electron occupation $\omega_i(T)$ on each site ((b) to (e)) for different temperatures at $U=1$, $t'=1.0$ and $n_f = \frac{1}{2}$. Strength of the filled circles are shown in right side of upper panel.

second peak in C_v and χ .

Segregated ground state f -electrons configuration is observed for $t' \geq 0.6$ and $U = 1$. Variation of C_v , χ and $\omega_i(T)$ for $t'=1$ and $U = 1$ at different temperatures is shown in Fig.4. Two-peak structure is observed in C_v and χ . Phase transition of second order from low temperature segregated phase to high temperature homogeneous phase is observed at $T_c=2.3$, which corresponds to the second peak in C_v and χ . The T_c is very large in segregated phase in comparison to the other phases.

We have calculated C_v , χ and $\omega_i(T)$ for $U = 5$ and $t' \in [-1, 1]$ (not shown here). Multi-peaks are observed in C_v and χ . At all values of t' second order phase transition from low temperature ordered phase to high temperature disordered phase about T_c (much larger than at $U = 1$), corresponding to the second peak in C_v and χ is observed.

In Fig.5 we have shown the temperature dependence of order

parameter Δ ($\Delta = \langle \omega_A \rangle - \langle \omega_B \rangle$, where A and B are occupied and unoccupied sites by f -electron at $T = 0$ respectively and $\langle \omega_A \rangle$ and $\langle \omega_B \rangle$ are thermal average of the f -electron occupation (see Eqn. 10) at site A and B for a particular temperature respectively) of the ordered phases for $U = 1$ and $t' = -1, 0$ and 1 for $n_f = \frac{1}{4}$ and $n_f = \frac{1}{2}$ (shown in the inset). Let us consider the case for $U = 1, t' = -1$ and $n_f = \frac{1}{4}$, Δ remains 1 up to $T_1 = 0.7$. It starts decreasing for $T_1 > 0.7$. In between $T_1 > 0.7$ and $T_c = 1.2$ first peak in C_v and χ is seen at $T = 1$. At $T_c = 1.2$, Δ vanishes and homogeneous configuration of f electrons is found. This temperature corresponds to the second peak in C_v and χ . As Δ decreases continuously with temperature from a value 1 to 0, the phase transition can be categorized as a second order phase transition. For all the three t' values (1, 0 and -1) we see similar behavior with the transition temperature being different in each case. However, the behavior of the

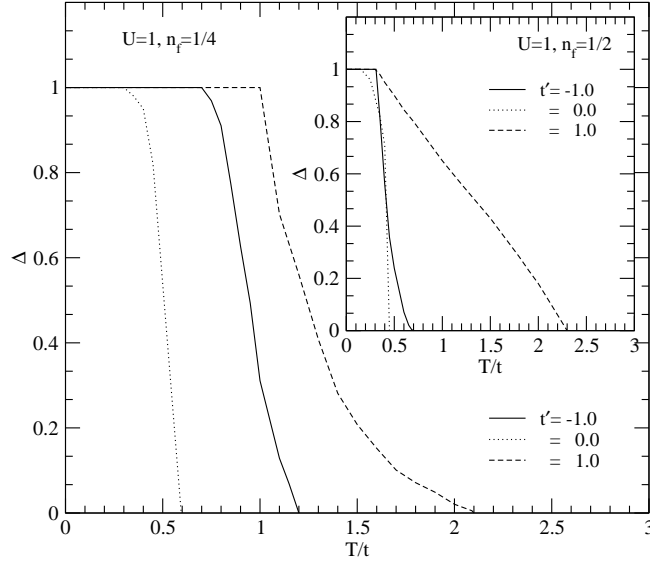


Figure 5: Temperature dependence of order parameter Δ of the ordered phases for $U = 1$, $n_f = \frac{1}{4}$ and $t' = -1.0, 0$ and 1.0 . The inset shows temperature dependence of Δ for $U = 1$, $n_f = \frac{1}{2}$ and $t' = -1.0, 0$ and 1.0 .

order parameter near the critical temperature is not like a typical mean field one (The order parameter falls almost linearly). This kind of the behavior has been observed in the bipartite lattices as well (Ref.16) where the authors attributed these effects to finite size of the lattice considered and the weak coupling limit.

In conclusion, we have studied the phase transitions in the spinless extended FKM on a triangular lattice and found that the ground state ordered configuration persist up to a finite critical temperature (T_c). Above T_c , homogeneous, disordered phase is observed. At $U = 1$, $n_f = \frac{1}{4}$ and $\frac{1}{2}$, second order phase transition from ordered phase to disordered phase is observed for values of $t' = -1, 0$ and 1 . At one-fourth filling of f -electrons critical temperature T_c , decreases in ordered phase and increases in segregated phase with t' . At half filling of f -electrons, segregated phase exists at higher values of t' than at one-fourth filling. Correspondingly, T_c decreases up to a higher value of t' in half filling than one-fourth filling. The T_c , in ordered and in bounded phase is larger and similar in segregated phase for one fourth filling, in comparison to half filling. Second order phase transition is found for all calculated values of t' and fillings of f -electrons at $U = 5$. There is rarely any calculation available for the spinless FKM on a triangular lattice at finite temperatures. Our results may motivate further studies of the finite temperature properties of frustrated systems of recent interest like cobaltates, GdI_2 , $NaTiO_2$ and $NaVO_2$.

Acknowledgments. UKY acknowledges CSIR, India for research fellowship.

References

- [1] H. Cercellier, C. Monney, F. Clerc, C. Battaglia, L. Despont, M. G. Garnier, H. Beck, and P. Aebi, Phys. Rev. Lett. **99**, 146403 (2007).
- [2] E. Morosan, H. W. Zandbergen, B. S. Dennis, J. W. G. Bos, Y. Onose, T. Klimczuk, A. P. Ramirez, N. P. Ong, and R. J. Cava, Nature Phys. **2**, 544 (2006); D. Qian, D. Hsieh, L. Wray, E. Morosan, N. L. Wang, Y. Xia, R. J. Cava, and M. Z. Hasan, Phys. Rev. Lett. **98**, 117007 (2007); G. Li, W. Z. Hu, D. Qian, D. Hsieh, M. Z. Hasan, E. Morosan, R. J. Cava, and N. L. Wang, Phys. Rev. Lett. **99**, 027404 (2007).
- [3] K. E. Wagner, E. Morosan, Y. S. Hor, J. Tao, Y. Zhu, T. Sanders, T. M. McQueen, H. W. Zandbergen, A. J. Williams, D. V. West, and R. J. Cava, Phys. Rev. B **78**, 104520 (2008).
- [4] D. Qian, D. Hsieh, L. Wray, Y. D. Chuang, A. Fedorov, D. Wu, J. L. Luo, N. L. Wang, L. Viciu, R. J. Cava, and M. Z. Hasan, Phys. Rev. Lett. **96**, 216405 (2006).
- [5] C. Felser, K. Ahn, R. K. Kremer, R. Seshadri, and A. Simon, Solid State Chem., **147**, 19 (1999).
- [6] A. Taraphder, L. Craco and M. Laad, Phys. Rev. Lett. **101**, 136410 (2008).
- [7] T. Maitra, A. Taraphder, A. N. Yaresko, and P. Fulde, Euro. Phys. Journal B **49**, 433 (2006).
- [8] A. H. Castro Neto, Phys. Rev. Lett. **86**, 4383 (2001).
- [9] Umesh K Yadav, T. Maitra, Ishwar Singh and A. Taraphder, J. Phys.: Condens. Matter **22**, 295602 (2010).
- [10] Umesh K Yadav, T. Maitra, Ishwar Singh and A. Taraphder, EPL **93**, 47013 (2011).
- [11] Umesh K Yadav, T. Maitra and Ishwar Singh, AIP Conf. Proc. **1349**, 109 (2011).
- [12] Umesh K Yadav, T. Maitra and Ishwar Singh, Eur. Phys. J. B **84**, 365 (2011).
- [13] L. M. Falicov and J. C. Kimball, Phys. Rev. Lett. **22**, 997 (1969).
- [14] T. Kennedy, Rev. Math. Phys. **6**, 901 (1994); T. Kennedy and E. H. Lieb, Physica A **138**, 320 (1986).
- [15] J. K. Freericks and V. Zlatić, Rev. Mod. Phys. **75**, 1333 (2003); P. S. Goldbaum, J. Phys. A: Math. Gen. **36**, 2227 (2003).
- [16] M. Maska and K. Czajka, Phys. Rev. B **74**, 035109 (2006).
- [17] J. E. Hirsch, Physica A **158**, 326 (1989).
- [18] J. E. Hirsch, Phys. Rev. B **39**, 11515 (1989).
- [19] B. R. Bulka, Phys. Rev. B **57**, 10303 (1998).
- [20] J. Wojtkiewicz and R. Lemanski, Phys. Rev. B **64**, 233103 (2001).
- [21] A. Shvaika, Phys. Rev. B **67**, 075101 (2003).
- [22] P. Farkasovsky and N. Hudakova, J. Phys. Cond-mat. **14**, 499 (2002).
- [23] S. Elitzur, Phys. Rev. D **12**, 3978 (1975).
- [24] Vries, Z. Phys. B **92**, 353 (1993).
- [25] H. Cencarikova and P. Farkasovsky, arXiv:1007.2770 (2010).
- [26] C. Gruber, N. Macris, A. Messenger and D. Ueltschi, J. Stat. Phys. **86**, 57 (1997).
- [27] K. Czajka and M. Maska, Physica B **378-380**, 275-277 (2006).