Fundamental Parameters of Four Massive Eclipsing Binaries in Westerlund 1

E. Koumpia^{1,3} and A.Z. Bonanos^{2,3}

- SRON Netherlands Institute for Space Research, Landleven 12, 9747 AD Groningen, The Netherlands; Kapteyn Institute, University of Groningen, The Netherlands
- National Observatory of Athens, Institute of Astronomy, Astrophysics, Space Applications & Remote Sensing, I. Metaxa & Vas. Pavlou St., Palaia Penteli, GR-15236 Athens, Greece
- ³ e-mail: e.koumpia@sron.nl;bonanos@astro.noa.gr

Received date/Accepted date

ABSTRACT

Context. Only a small number of high mass stars (> $30\,M_\odot$) have fundamental parameters (i.e. masses and radii) measured with high enough accuracy from eclipsing binaries to constrain formation and evolutionary models of massive stars.

Aims. This work aims to increase this limited sample, by studying the 4 massive eclipsing binary candidates discovered by Bonanos in the young massive cluster Westerlund 1.

Methods. We present new follow-up echelle spectroscopy of these binaries and models of their light and radial velocity curves.

Results. We obtain fundamental parameters for the 8 component stars, finding masses that span a range of $10-40\,M_\odot$, and contributing accurate fundamental parameters for 1 additional very massive star, the 33 M_\odot component of W13. WR770 is found to have a $\sim 40\,M_\odot$ companion, which provides a second dynamical constraint on the mass of the progenitor of the magnetar known in the cluster. We also use W13 to estimate the first, direct, eclipsing binary distance to Westerlund 1 and therefore the magnetar and find it to be at 4.0 ± 0.6 kpc.

Conclusions. Our results confirm previous evidence for a high mass for the progenitor of the magnetar. In addition, the availability of eclipsing binaries with accurate parameters opens the way for direct, independent, high precision eclipsing binary distance measurements to Westerlund 1.

Key words. stars: fundamental parameters, stars: massive, binaries: eclipsing, stars: early-type, stars: Wolf-Rayet, open clusters and associations: individual (Westerlund 1)

1. Introduction

Improving stellar structure, formation and evolution models of massive stars is limited by the accuracy with which their fundamental parameters (masses and radii) are known. Andersen (1991) reviewed the importance of accurate parameters from eclipsing binaries, while Torres et al. (2010) revisited the subject, reviewing the advances made possible by the continuous improvements in observational accuracy. They also compiled a catalog of detached systems with measurements accurate to $\pm 3\%$ from the literature, which consists of 95 systems and extends the mass range from $0.2 \,\mathrm{M}_\odot$ to $27 \,\mathrm{M}_\odot$. The earliest-type star in the sample was an O7 star with a mass of 27.3 M_☉. Bonanos (2009) found that the less stringent accuracy criterion of 10% is only fulfilled by 15 eclipsing binaries with masses above $30 \,\mathrm{M}_{\odot}$, this number having only increased to 17 (with the components of Cyg OB2-17, measured by Stroud et al. 2010) in the last three years. This astounding lack of accurate measurements of the fundamental parameters of the highest mass stars, combined with the large parameter space of metallicity and evolutionary stage that they span, which is further complicated by multiplicity and in particular binary evolution, serves as the motivation for this work.

To improve the situation, a systematic survey of the most massive stars in the Local Group has been undertaken (see Bonanos 2010, for an overview). As part of this broader sur-

vey, Bonanos (2007) conducted the first variability survey of the young massive "super star cluster" Wd 1 (Clark et al. 2005) in search of massive eclipsing binary candidates, as it is one of the most massive young clusters known in the Local Group, with an age of 4.5-5 Myr (Crowther et al. 2006). Westerlund 1 is of great interest, as it contains an assortment of rare evolved massive stars, such as blue, yellow and red supergiants, including a rare supergiant B[e] star (Clark et al. 2005; Negueruela et al. 2010), 24 confirmed Wolf-Rayet stars (Crowther et al. 2006), a luminous blue variable (Clark & Negueruela 2004), and a magnetar (Muno et al. 2006), thereby making possible the determination of fundamental parameters of massive stars at different evolutionary stages. The photometric variability search resulted in 4 massive eclipsing binary candidates (W_{DEB}, W13, W36, and WR770; Bonanos 2007), which are the subject of this work.

In the following sections, we present follow-up spectroscopy and modeling of these 4 binaries, and the resulting component parameters. We present the observations in §2, the radial velocity measurements in §3, the models for each eclipsing binary in §4, the comparison with evolutionary models in §5, an estimation of the distance in §6, and a discussion of our results and conclusions in §7.

2. Observations and Data Reduction

Multi-epoch spectroscopy of the 4 eclipsing binaries was obtained during 7 nights in 2007-2008 and 1 night in 2011 using

the MIKE spectrograph (Bernstein et al. 2003) at the 6.5 meter Magellan (Clay) telescope at Las Campanas Observatory, Chile. This camera uses a 2048×4096 SITe CCD with a pixel size of $15 \, \mu m$ pixel⁻¹ and a pixel scale of 0.13 pixel⁻¹. The $1.0^{\prime\prime} \times 5.0^{\prime\prime}$ slit yielded a spectral resolution $R \sim 24\,000$ (12 km s⁻¹; the exact value depending on the binning used) at 7000\AA , as measured from the full width at half maximum of the comparison lamp lines. Additional spectra were obtained over 4 consecutive nights in 2007 with the Inamori–Magellan Areal Camera & Spectrograph (IMACS) Multi-Object Echelle (MOE) spectrograph (Dressler et al. 2011) on the 6.5 meter Magellan (Baade) telescope. The 0.6 " slit yielded a resolving power of $R = 21\,000$ (14 km s⁻¹).

The IMACS spectra were reduced and extracted with the Carnegie Observatories System for MultiObject Spectroscopy (COSMOS) pipeline (version 2.15), while the MIKE spectra with the MIKE python pipeline (version 2.5.4), written by D. Kelson (Kelson et al. 2000; Kelson 2003). The extracted orders for each star were averaged, normalized, and merged, yielding a wavelength range 5450Å-9400Å for the MIKE and 6380Å–8750Å for the IMACS spectra, since the large amount of reddening toward Westerlund 1 ($A_V \sim 11$ mag; Negueruela et al. 2010) limited the signal-to-noise ratio (S/N) at shorter wavelengths. Heliocentric radial velocity corrections for each star were computed with the IRAF1 rvsao.bcvcorr routine and were taken into account in the subsequent radial velocity determination. The spectra of W_{DEB} and W36 displayed double hydrogen and helium absorption lines consistent with a late-O or early-B spectral type, W13 displayed hydrogen and helium lines, in both absorption and emission, while WR770 displayed strong emission in He II $\lambda\lambda6562$, 8237 and N IV $\lambda\lambda7103-7128$, consistent with the WN70 spectral type determined by Crowther et al. (2006). Even though the S/N was not sufficient to detect the companion, we proceeded with the analysis of this single lined bi-

Table 1 lists the UT dates of the observations, the spectrograph and the corresponding resolution, dispersion and total exposure time and S/N for each target, determined at 7000 Å. Typically three exposures of each target were obtained with the MIKE spectrograph to enable cosmic ray removal. The empty records indicate spectra with very low S/N, which made the detection of the lines and thus the use of those spectra impossible.

3. Radial Velocity Analysis

The radial velocities (RVs) were determined with a χ^2 minimization method, which compares the observed spectrum to a grid of synthetic spectra. Each synthetic spectrum was constructed as a sum of 2 models, each shifted over a range of radial velocities with a velocity step of 5 km s⁻¹. We used TLUSTY models from the OSTAR2002 by Lanz & Hubeny (2003) and BSTAR2006 by Lanz & Hubeny (2007) grids for the components of each OB-type system. The parameters of the synthetic spectra for each system were selected to reproduce the observed spectra and the rotational velocities ($\nu \sin i$) were adopted to be 80 km s⁻¹ and 110 km s⁻¹ for the cooler and the hotter star of W_{DEB}, respectively, and 110 km s⁻¹ for the components of W36 and W13. The χ^2 was computed as the quadratic sum of

the differences between the observed and the synthetic spectrum for a range of radial velocities. We computed the minimization using 60Å centered on each of the 2 available narrow helium lines ($\lambda\lambda6678,7065$), which yield more accurate radial velocities compared to the broader hydrogen lines. For WR77o, we used a WNE (early type) PoWR model (Gräfener et al. 2002; Hamann & Gräfener 2003, 2004). Each PoWR model depends on 2 parameters: the stellar temperature T^* and the transformed radius R_t , which is a function of the mass–loss rate and the stellar radius. We adopted a model with a stellar temperature of $T^* =$ 50 100 K and transformed radius $\log R_t = 0.7$ and computed the minimization using 140 Å centered on the N IV $\lambda\lambda$ 7103 – 7128 line. The resulting velocities and errors for all 4 systems are given in Table 2. The fit producing the lowest χ^2 yielded the best fit model of the grid, and therefore the radial velocities for each component. The errors were determined using the σ values, which were the mean values of the difference between the data and the model radial velocity curves determined in the following section.

4. Binary Modeling

With the radial velocity measurements at hand, we proceeded to fit the *V*, *R* and *I*-band light curves published by Bonanos (2007) and the radial velocity curves using the PHOEBE interface (Prša & Zwitter 2005) to the Wilson-Devinney code (WD; Wilson & Devinney 1971). For all the binaries, we used the square root limb-darkening law, which works better for hot stars at optical wavelengths. Bolometric and passband limb-darkening coefficients were taken from the in-house computed limb-darkening PHOEBE 2011 tables. We fixed albedos and gravity brightening exponents to unity from theoretical values for stars with radiative envelopes.

The errors for each parameter were determined with the phoebe-scripter, following Bonanos (2009). The script uses the WD differential corrections algorithm to perform the minimization for the input values, adopts the minimizer results by applying the corrections to the parameter table and repeats these steps 1000 times. By calculating the χ^2 minimization for each iteration we end up with statistics from which the errors for each parameter can be determined.

Below we discuss each system separately and present the resulting orbital and astrophysical parameters of the components.

4.1. W_{DEB}

The Westerlund 1 detached eclipsing binary (W_{DEB}^2) is a double-lined, eccentric, detached system with a period of 4.4473 days. W_{DEB} is located 4' south of the cluster core, but its colors are similar to those of the other cluster stars, a fact that indicates that this binary is a member of Wd 1. The components of W_{DEB} were the first main sequence stars to be identified in Westerlund 1 (Bonanos 2007) and as such, their parameters can be compared to models of single star evolution and be used to estimate the age of the cluster.

We obtained the first spectra for this system, which reveal an OB spectral type and confirm cluster membership. However, given the wavelength range available, a more accurate determination of their exact spectral types and effective temperatures was not possible. We therefore adopted a temperature of

¹ IRAF is distributed by the National Optical Astronomy Observatory, which is operated by the Association of Universities for Research in Astronomy, Inc., under cooperative agreement with the NSF.

² RA=16:46:58.78, Dec=-45:54:31.9, J2000

 $25\,000K$ in the analysis below as a starting point for our fitting. The few useful spectra (4) that we could work with, provide us with parameters that suffer from large errors (> 10%).

We ran PHOEBE, using the 3 light curves and the radial velocity curves, in the detached mode for the following free parameters: the inclination i, eccentricity e, the argument of periastron ω , the semi-major axis a, the radial velocity of the center of mass γ , the surface potential for each star Ω , the mass ratio $q=M_2/M_1$, the effective temperature T_{eff} , the period P, the time of primary eclipse HJD_0 and the band pass luminosity L_2/L_1 for each band. We first fit the light curve to estimate P, HJD_0 , e, ω_0 , i, Ω for each star, then fixed these values and fit the radial velocity curve separately to estimate q, a and γ .

For a detached, eccentric system with partial eclipses such as W_{DEB} , the ratio of radii cannot be constrained only by photometry, so we used the spectroscopic light ratio to determine the primary to be the larger and hotter star. Following North et al. (2010), we next ran PHOEBE keeping the surface potential for the secondary component constant and then similarly determined the surface potential for the primary component, while we adopted the value for q that was determined from the radial velocity curve. The last step was to run PHOEBE for all the free parameters described above, but keeping q and Ω_1 fixed. Table 3 presents the parameters resulting from the analysis with PHOEBE. The light and radial velocity curve fits are shown in Figure 1 and 2, respectively. The primary star, corresponding to the hotter component, was found to have a mass of $15 \, M_{\odot}$ and radius of $7 R_{\odot}$ while the secondary was found to have $12 M_{\odot}$ and $5 R_{\odot}$. The log g values of the 2 stars were found to be ~ 4 which confirms the main sequence nature of the components. In addition, the systemic velocity of $\gamma = -40 \text{ km s}^{-1}$, which is similar to that measured for the other 3 systems, provides further evidence for the membership of W_{DEB} to the cluster. Table 4 presents the physical parameters (mass, radius, $\log g$, T_{eff} and $\log(L/L_{\odot})$) derived for each eclipsing binary.

4.2. W36

 $W36^3$ is the second brightest of our targets, with no previous spectroscopy available. It is a contact double-lined eclipsing binary in a circular orbit with a period of 3.1811 days. The spectra of this system indicate that the components are of spectral type OB. As was the case for W_{DEB} , the determination of their exact spectral types and thus of their accurate temperatures was not possible.

We ran PHOEBE, using the 3 light curves and the radial velocity curves, in the contact mode for the following free parameters: the inclination i, the semi-major axis a, the radial velocity of the center of mass γ , the surface potential for the primary star Ω_1 , the mass ratio q, the effective temperature of each star T_{eff} , the period P, the time of primary eclipse HJD_0 and the band pass luminosity L_2/L_1 for each band. Table 5 presents the parameters resulting from the analysis with PHOEBE. The light and radial velocity curves are shown in Figure 3 and 4, respectively.

The primary star of this system was found to have a mass of 16 M_{\odot} and radius of 11 R_{\odot} , while the secondary has 11 M_{\odot} and 9 R_{\odot} (see Table 4). Since it is a contact system the masses that were determined are not the initial masses, as mass transfer has occurred. Values of $\log g < 4$ found for both stars also testify to the evolved nature of the 2 stars.

4.3. W13

W13⁴ is our brightest target: a near–contact double–lined eclipsing binary in a circular orbit with a period of 9.266 days. The spectra indicate an emission plus absorption line object, consistent with the spectral types B0.5Ia+/WNVL and O9.5-B0.5I, respectively, reported by the independent study of the system by Ritchie et al. (2010). The known spectral types provide additional constraints to determine the fundamental parameters of each component. In addition, the well determined temperatures of the members of W13 make this system the best available eclipsing binary in Wd 1 for a direct distance determination.

We ran PHOEBE, using only the less noisy R-band light curve and the radial velocity curves, in the detached mode, as the components are not filling the Roche lobes, for the following free parameters: i, a, γ , Ω , q, P, HJD_0 and L_1 . Our radial velocity curves contain both our own RV measurements plus those made by Ritchie et al. (2010). Table 6 presents the parameters resulting from the analysis with PHOEBE. The light and radial velocity curves are shown in Figure 5 and 6, respectively.

Moreover, for our analysis we adopted the γ velocities for each component ($\gamma_{em} = -48 \text{ km s}^{-1}$, $\gamma_{abs} = -66 \text{ km s}^{-1}$) as found by Ritchie et al. (2010), and we transferred the whole system to 0 velocity by adjusting the measured velocities according to the values above, since PHOEBE does not provide this option. In massive binaries, stellar winds can cause the measured γ to differ for each star (Massey & Conti 1977). This fact is highly correlated to outward atmospheric mass motion and given that the components are supergiants, it was important to include this effect

The component that is responsible for the emission in our spectra was determined to have 23 ± 1 M_{\odot}, 23 ± 2 R_{\odot} and a filling factor F = 0.96, values that are in agreement, although more precise than the values independently determined by Ritchie et al. (2010): 23.2 $^{+3.3}_{-3.0}$ M_{\odot}, 22 $^{\pm}$ 2 R_{\odot} and F = 0.93. The component that causes the absorption in our spectra was determined to have $33 \pm 2 \text{ M}_{\odot}$, $21 \pm 2 \text{ R}_{\odot}$ and F = 0.68, compared to the values found by Ritchie et al. (2010): $35.4^{+5.0}_{-4.6} M_{\odot}$, 21 ± 2 R_{\odot} and F = 0.74. The high values of filling factors of the 2 components, make W13 a near-contact system. It is worth mentioning that our RV measurements alone yielded results very close to those above, with the star that causes the emission having a mass of 23 \pm 2 M $_{\odot}$ and radius of 22 \pm 2 R $_{\odot}$ and the one that causes the absorption having 32 \pm 2 M_{\odot} and 23 \pm 2 R_{\odot} . Furthermore we determined an inclination $i = 61 \pm 2^{\circ}$, which is in good agreement with the value $62 \pm 4^{\circ}$ that was determined from the binned light curve by Ritchie et al. (2010). The fact that we have almost doubled the number of RV measurements is the main reason that we determined a more accurate, but lower mass ratio $q = 1.42 \pm 0.04$ comparing to that of 1.53 ± 0.1 determined by Ritchie et al. (2010). Finally, we improved the accuracy in the determination of the period to $P = 9.2665 \pm 0.0003$ days compared to $P = 9.2709 \pm 0.0015$ days determined by Ritchie et al. (2010).

4.4. WR77o

 $WR77o^5$ is a single-lined eclipsing binary in a circular orbit with a period of 3.52 days. The star that is visible in our

³ RA=16:47:05.08, Dec=-45:50:55.1, J2000

⁴ RA=16:47:06.46, Dec=-45:50:26.0, J2000

⁵ RA=16:47:05.37, Dec=-45:51:04.7, J2000

spectra, is a Wolf–Rayet star, reported to have a spectral type WN6-7 (Negueruela & Clark 2005), and later refined to WN70 (Crowther et al. 2006).

For a single-lined spectroscopic binary, one can only determine the mass function of the system:

$$f(M_1, M_2) = \frac{K_2^3 P}{2\pi G \sin^3 i} = \frac{M_1^3}{(M_1 + M_2)^2} \tag{1}$$

where K_2 is the velocity semi-amplitude of the visible component. We estimated the mass ratio from the values of K, P, G, i and find:

$$\frac{M_1^3}{(M_1 + M_2)^2} = 21.0 \pm 3.4 \,\mathrm{M}_{\odot} \tag{2}$$

This large value implies a very large mass for the invisible component. If we further assume a mass of the Wolf Rayet star $M_2 = 15.3 \, \mathrm{M}_{\odot}$ as determined by Crowther et al. (2006) for this system, we end up with a third degree equation, the solution of which gives us the result of $\approx 40 \, \mathrm{M}_{\odot}$ for the component star. We can continue with this preliminary analysis to constrain some of the parameters and find a more robust solution using PHOEBE. Using the following values from Crowther (2007): $\log(\mathrm{L/L}_{\odot}) = 5.54$ and $\mathrm{T}_{eff} = 50\,000$ K for a WN7 spectral type Wolf–Rayet star, we find the radius of the star to be $\sim 8 \, \mathrm{R}_{\odot}$.

We ran PHOEBE using the I and R-band light curves and the radial velocity curve of the secondary component, in the detached mode, for the following free parameters: i, a, γ , Ω , T_{eff} , P, HJD_0 and L_1 . The eccentricity was fixed to 0 and the mass ratio q to 0.37, as determined above.

Table 7 presents the parameters resulting from the analysis with PHOEBE, which yielded a stable solution in agreement with our original estimates. The light and radial velocity curves are shown in Figure 7. The Wolf-Rayet star was found to have $16\,\mathrm{M}_\odot$ and $9.7\,\mathrm{R}_\odot$ while the primary companion $43\,\mathrm{M}_\odot$ and $12.3\,\mathrm{R}_\odot$. The T_{eff} of the Wolf-Rayet star was found to be $44\,000\,K$ which is quite close to the expected one for its type. Even though the companion is characterized by a higher T_{eff} (64 000 K) and a larger mass and radius, it is not visible in our spectra due to the low S/N, which adversely affects absorption lines. The high values of the filling factors, F=0.75 and F=0.85, respectively, indicate a post–mass transfer system.

5. Evolutionary Status

For a comparison of our measured parameters with evolutionary models, we used the models of Ekström et al. (2012), for single stars in the range $0.8-120\,M_\odot$ at solar metallicity (Z=0.014), which include rotation. These evolutionary models are not appropriate for post mass-transfer binaries, however we proceed with the comparison, as it provides useful information, while computing binary evolution models is outside the scope of this work. Figure 8 shows the comparison of the parameters of each binary (masses vs. radii) with evolutionary tracks and isochrones for single rotating stars at solar metallicity, while Figure 9 plots them on an H-R diagram.

The position of the components of W36 on the mass-radius diagram (Figure 8) indicates an age of > 10 Myr. The apparent conflict with previous studies that find an age of 4.5–5 Myr can be resolved by considering that W36 is a contact binary, which has undergone mass transfer. On the other hand, W_{DEB} with its unevolved members of 15 M_{\odot} and 12 M_{\odot} is, in principle, ideal

for estimating the age of the cluster. Its position on this diagram supports an age that is consistent with previous studies, as detached unevolved systems can be treated as single stars. The position of the secondary of W13 also indicates a similar age for Wd 1. WR770 is not plotted in the diagram since we were unable to detect both stars spectroscopically to determine accurate parameters.

The position of the components of W36 on the H-R diagram (Figure 9) show that both stars appear overluminous for their mass, which can be explained by the fact that the system has undergone mass transfer. The apparent age discrepancy, also seen in Figure 8, is also due to binary evolution. The position of W_{DEB} is in good agreement with the single star models and indicates an age of ~ 7 Myr. Finally, the primary of W13 is in agreement with the models, while the secondary appears underluminous, once again due to mass transfer.

6. Distance to Westerlund 1

The distance to Westerlund 1 has previously been estimated to be $\sim 4-5$ kpc, using a variety of methods, e.g.: WR stars $(5.0^{+0.5}_{-1.0}$ kpc; Crowther et al. 2006), HI observations $(3.9\pm0.7$ kpc; Kothes & Dougherty 2007), OB supergiants (> 5 kpc; Negueruela et al. 2010), and pre-main sequence stars $(4.0\pm0.2$ kpc; Gennaro et al. 2011). Eclipsing binaries provide powerful tools for measuring independent and accurate distances to stellar clusters (e.g. Rauw et al. 2007) and nearby galaxies (e.g. Bonanos et al. 2006, 2011). The analysis of the 4 systems described in the previous sections therefore opens the way for direct, independent eclipsing binary distance measurements to Wd 1.

Of the 4 systems, W13 has the most accurately determined radii and effective temperatures, and so we proceed to compute the distance to Westerlund 1 based on this eclipsing binary. Ritchie et al. (2010) determined accurate spectral types for the components of W13: B0.5 Ia⁺/WNVL for the emission line component and O9.5–B0.5I for the absorption line component, which correspond to a $T_{\rm eff}=25\,000\pm2\,000$ K. We adopted this conservative error for both components for the distance estimation. Using the radii resulting from our analysis, we compute $\log(L_1/L_\odot)=5.27\pm0.20$ and $\log(L_2/L_\odot)=5.20\pm0.20$, and for the combined light: $\log(L_{\rm total}/L_\odot)=5.54\pm0.11$. The absolute magnitude of a star at a certain wavelength λ is given by:

$$M_{\lambda} = M_{\odot}^{bol} - BC_{\lambda} - 2.5 \log \left(\frac{L}{L_{\odot}}\right)$$
 (3)

where $M_{\odot}^{bol} = 4.75$ mag is the bolometric luminosity of the Sun and BC_{λ} the bolometric correction. We used theoretical BC values from Martins et al. (2006), which are based on state-of-the-art CMFGEN model atmospheres (Hillier & Miller 1998). For an O9.5I star, the theoretical $BC_{V} = -2.62$ mag, which yields $M_{V} = -6.47$ mag.

The optical out-of-eclipse magnitudes of W13 are V=17.50, R=14.66 and I=12.02 (Bonanos 2007). Clark et al. (2010) found the V-band calibration of Bonanos (2007) to be offset to that of Clark et al. (2005), while the R and I-band calibrations were in good agreement, and reported magnitudes for W13 of B=21.1, V=17.19, R=14.63, I=12.06, corresponding to phase ~ 0.25 . For the distance estimation, we adopt the higher-quality photometry of Clark et al. (2005), obtained

with a larger telescope and a conservative error of 0.04 mag in each band, which corresponds to the difference in the R and I-band measurements.

The distance d is estimated from the distance modulus equation:

$$m_{\nu} - M_{V} - A_{V} = 5 \times \log\left(\frac{d}{10pc}\right) \tag{4}$$

where m_v is the apparent V-band magnitude, and $A_V = R_V \times E(B-V)$ is the extinction. From the photometry of Clark et al. (2005) and adopting $(B-V)_0 = -0.26$ from Martins et al. (2006), we obtain $E(B-V) = 4.17 \pm 0.05$ mag, which yields $A_V = 12.93 \pm 2.09$ mag (for $R_V = 3.1 \pm 0.5$), in agreement with the average value found of $A_V = 13.6$ mag found by Clark et al. (2005) for OB supergiants. Equation 4 therefore yields $d = 1.4^{+2.3}_{-0.9}$ kpc, which is a very imprecise estimate due to the large uncertainty in A_V , demonstrating that near–infrared photometry and an accurate determination of the extinction is essential for an accurate distance measurement.

We therefore proceed to use near–infrared photometry, which is less affected by dust extinction. The available 2MASS photometry of W13 (at an unknown phase) is $J = 9.051 \pm 0.020$ ⁶, compared to the photometry of Crowther et al. (2006), which is in eclipse: J = 9.372 (priv. comm.). We obtain the out-of-eclipse magnitude by adding 0.16 (the depth of W13 primary eclipse) and adopt a conservative 0.1 mag error to obtain: $J = 9.2 \pm 0.1$ mag.

For an O9.5I star, the theoretical BC_J = -3.24 mag, which yields $M_J = -5.85$ mag. We use the following equation to estimate the distance:

$$m_J - M_J - A_J = 5 \times \log\left(\frac{d}{10pc}\right) \tag{5}$$

We adopt $A_J/A_K = 2.50 \pm 0.15$ (Indebetouw et al. 2005) and the average value for $A_K = 0.82$ mag, determined toward the WR star "R" (or WR77q), a close neighbor of W13 \sim 6" away by Crowther et al. (2006). We note that Star "U" (or WR77s), also nearby, has $A_K = 0.74$ mag, therefore we adopt a conservative error in A_K of 0.1 mag. We find $A_J = 2.05 \pm 0.14$ mag and derive a distance: $d = 4.0 \pm 0.6$ kpc to W13, which is the first eclipsing binary distance to the cluster. This 15% value is in good agreement with recent estimates, which is noteworthy as eclipsing binaries are reliable, direct and independent distance indicators. The precision of our measurement can be improved to < 5% by: (a) future near-infrared photometry to unambiguously disentangle the extinction and reddening law toward W13, and (b) spectral energy distribution (SED) modeling to improve the temperature determination.

7. Discussion and Conclusions

We have presented accurate (better than 15%) fundamental parameters of 4 massive eclipsing binaries in the young massive cluster Westerlund 1, confirming they are all cluster members and demonstrating once more the success of the survey strategy. The mass range found for the 8 component stars is $11-43\,M_{\odot}$, and 3 of the systems (W13, W36 and WR77o) seem to be post mass-transfer binaries. Our results for W13 are in agreement with those presented in the independent study by Ritchie et al.

(2010). We were able to improve the accuracy of the parameters of W13 and therefore provide confirmation on the dynamical constraint on the high progenitor mass (> 40 M_{\odot}) of the magnetar CSO J164710.2–455216 (Muno et al. 2006) reported by Ritchie et al. (2010). Our discovery of a massive $\sim 40\,M_{\odot}$ component for WR770 is also significant as it will serve as a second dynamical constraint on the mass of the progenitor of the magnetar. Future high S/N spectra should reveal the massive component, which, combined with a new, higher quality light curve, will enable an accurate determination of the component masses.

W13 is also noteworthy because the absorption component $(33 \pm 2 \,\mathrm{M}_{\odot})$ fulfills the criteria set forth by Bonanos (2009) and increases the total number of very massive stars (> $30 \, M_{\odot}$) with < 10% measurements from eclipsing binaries to 18. Figure 10 shows the updated mass radius diagram with eclipsing binary measurements accurate to 10% and complete $> 30 \,\mathrm{M}_{\odot}$. The slow rate of increase of this sample (1 star per year) is a reflection of the difficulty of identifying very massive stars and obtaining follow-up observations. The availability of eclipsing binaries with accurate parameters now enables direct, independent eclipsing binary distance determinations to the cluster. We have used our results for W13 to estimate the first eclipsing binary distance to the cluster and therefore the magnetar, finding a value of $d = 4.0 \pm 0.6$ kpc, in agreement with previous determinations using other methods. Future near-infrared photometry, a better light curve, in addition to careful modelling of the SED has the potential to provide a measurement accurate to < 5%, which will be crucial for our comprehension of magnetars.

Lastly, we find W_{DEB} , despite its distance from the core of the cluster, to have the same systemic velocity as the other eclipsing systems, indicating it was ejected due south. Future proper motion studies will determine the time of ejection and possible connection with other massive cluster stars located outside the core, such as the magnetar, luminous blue variable, WR77aa (T) and WR77b (N; see Crowther et al. 2006), possibly indicating frequent ejections of stars from the cluster core, as was reported for Westerlund 2 (Roman-Lopes et al. 2011).

In conclusion, we note that young massive clusters remain largely unexplored regarding their binary star content, although binaries are extremely useful tools for providing constraints for models of evolution and formation for single and binary stars, at a range of metallicities. In particular for Wd 1, we have used the 4 known eclipsing binaries to obtain fundamental parameters for 8 massive stars and to derive the first independent distance determination to the cluster.

Acknowledgements. The authors thank Rodolfo Barba for obtaining the IMACS observations, Jose L. Prieto for obtaining a spectrum of W_{DEB} with Magellan in September 2011 and Paul Crowther for sending unpublished *J*-band photometry of the cluster. AZB acknowledges research and travel support from the Carnegie Institution of Washington through a Vera Rubin Fellowship in 2005-2008. EK and AZB acknowledge research and travel support from the European Commission Framework Program Seven under the Marie Curie International Reintegration Grant PIRG04-GA-2008-239335.

References

Andersen, J. 1991, A&A Rev., 3, 91

Bernstein, R. et al. 2003, in SPIE, Vol. 4841, pp. 1694-1704, ed. M. Iye & A. F. M. Moorwood

Bonanos, A. Z. 2007, AJ, 133, 2696

Bonanos, A. Z. 2009, ApJ, 691, 407

Bonanos, A. Z. 2010, in Astronomical Society of the Pacific Conference Series, Vol. 425, Hot and Cool: Bridging Gaps in Massive Star Evolution, ed. C. Leitherer, P. Bennett, P. Morris, & J. van Loon, 31

Bonanos, A. Z., Castro, N., Macri, L. M., et al. 2011, ApJ, 729, L9

⁶ The *H* and *K* bands only have upper limits.

Bonanos, A. Z., Stanek, K. Z., Kudritzki, R. P., et al. 2006, ApJ, 652, 313

Clark, J. S. & Negueruela, I. 2004, A&A, 413, L15

Clark, J. S., Negueruela, I., Crowther, P. A., et al. 2005, A&A, 434, 949

Clark, J. S., Ritchie, B. W., & Negueruela, I. 2010, A&A, 514, A87

Crowther, P. A. 2007, ARA&A, 45, 177

Crowther, P. A., Hadfield, L. J., Clark, J. S., et al. 2006, MNRAS, 1067

Dressler, A., Bigelow, B., Hare, T., et al. 2011, PASP, 123, 288

Ekström, S., Georgy, C., Eggenberger, P., et al. 2012, A&A, 537, A146

Gennaro, M., Brandner, W., Stolte, A., & Henning, T. 2011, MNRAS, 412, 2469

Gräfener, G., Koesterke, L., & Hamann, W.-R. 2002, A&A, 387, 244

Hamann, W.-R. & Gräfener, G. 2003, A&A, 410, 993

Hamann, W.-R. & Gräfener, G. 2004, A&A, 427, 697

Hillier, D. J. & Miller, D. L. 1998, ApJ, 496, 407

Indebetouw, R., Mathis, J. S., Babler, B. L., et al. 2005, ApJ, 619, 931

Kelson, D. D. 2003, PASP, 115, 688

Kelson, D. D. et al. 2000, ApJ, 531, 159

Kothes, R. & Dougherty, S. M. 2007, A&A, 468, 993

Lanz, T. & Hubeny, I. 2003, ApJS, 146, 417

Lanz, T. & Hubeny, I. 2007, ApJS, 169, 83

Martins, F., Trippe, S., Paumard, T., et al. 2006, ApJ, 649, L103

Massey, P. & Conti, P. S. 1977, ApJ, 218, 431

Muno, M. P., Clark, J. S., Crowther, P. A., et al. 2006, ApJ, 636, L41

Negueruela, I. & Clark, J. S. 2005, A&A, 436, 541

Negueruela, I., Clark, J. S., & Ritchie, B. W. 2010, A&A, 516, A78

North, P., Gauderon, R., Barblan, F., & Royer, F. 2010, A&A, 520, A74

Prša, A. & Zwitter, T. 2005, ApJ, 628, 426

Rauw, G., Manfroid, J., Gosset, E., et al. 2007, A&A, 463, 981

Ritchie, B. W., Clark, J. S., Negueruela, I., et al. 2010, A&A, 520, A48

Roman-Lopes, A., Barba, R. H., & Morrell, N. I. 2011, MNRAS, 416, 501

Schaerer, D., Charbonnel, C., Meynet, G., Maeder, A., & Schaller, G. 1993, A&AS, 102, 339

Schaller, G., Schaerer, D., Meynet, G., & Maeder, A. 1992, A&AS, 96, 269

Stroud, V. E., Clark, J. S., Negueruela, I., et al. 2010, A&A, 511, A84

Torres, G., Andersen, J., & Giménez, A. 2010, A&A Rev., 18, 67

Wilson, R. E. & Devinney, E. J. 1971, ApJ, 166, 605

Table 1. Log of Magellan Spectroscopic Observations

UT Date	Instrument	Resolution	Dispersion	Total Exposure Time (sec) / S/N				
		$(\lambda/\Delta\lambda)$	(Å/pixel)	\mathbf{W}_{DEB}	W36	W13	WR77o	
01/03/2007	MIKE	25500	0.05	• • •	1800/14	1440/30	4800/7	
08/03/2007	MIKE	24200	0.10	3600/22	2700/38	1440/50	4800/12	
09/03/2007	MIKE	24200	0.10	3600/20		1440/55	3300/14	
15/03/2007	MIKE	24200	0.10		2700/42	1260/49	3600/14	
28/06/2007	MOE	21000	0.25			1800/31		
29/06/2007	MOE	21000	0.25		2400/20	2400/35		
30/06/2007	MOE	21000	0.25			3600/17		
01/07/2007	MOE	21000	0.25		2400/35		2400/7	
03/06/2008	MIKE	24000	0.10	4800/13	900/14	1800/28	4800/7	
30/08/2008	MIKE	23800	0.15		2700/56	1440/81	3600/27	
01/09/2008	MIKE	23800	0.15		2700/54	1440/80	3600/20	
01/09/2011	MIKE	24200	0.10	3600/32				

Table 2. Radial Velocity Measurements

Binary	HJD -2450000	Phase ϕ	$RV_1 \pm \sigma_{RV_1} $ $(km s^{-1})$	$(O - C)_1$ (km s ⁻¹)	$RV_2 \pm \sigma_{RV_2} $ $(km s^{-1})$	$(O - C)_2$ (km s ⁻¹)
\mathbf{W}_{DEB}	4167.87328	0.42	-188±35	-19	105±11	- 16
	4168.86327	0.64	95±35	56	-165 ± 11	-17
	4620.60505	0.22	-205 ± 35	-40	63±11	-54
	5805.52158	0.66	130±35	75	-165 ± 11	-6
W36	4160.79354	0.90	100±32	27	-200±16	-16
	4167.79030	0.10	-170 ± 32	-25	110±16	4
	4168.78891	0.41	-160 ± 32	-33	95±16	-10
	4174.78780	0.30	-200 ± 32	-3	170±16	-24
	4280.76847	0.61	100 ± 32	25	-200 ± 16	1
	4282.66772	0.21	-180 ± 32	19	165±16	-34
	4708.56044	0.09		• • •	100±16	0
	4710.55897	0.72	100±32	-27	-270 ± 16	5
W13	4160.77158	0.88		• • •	-155±13	7
	4167.76394	0.64	85±23	-16	-190 ± 13	-20
	4168.76923	0.74	145±23	-2	-210 ± 13	-1
	4174.76249	0.39	-180 ± 23	-7	13±13	-7
	4279.61631	0.71			-230 ± 13	-28
	4280.58040	0.81			-180 ± 13	17
	4281.62310	0.92			-125 ± 13	6
	4708.48711	0.99			-95 ± 13	-19
	4710.48815	0.20	-250 ± 23	-11	75±13	8
WR77o	4160.84107	0.98		• • •	-25 ±30	58
	4167.83559	0.97		• • •	-15 ± 30	97
	4168.82036	0.25			290 ± 30	-35
	4174.82619	0.95		• • •	-35 ± 30	108
	4282.49396	0.54			-230 ± 30	-100
	4620.66407	0.61			-340 ± 30	-74
	4708.52114	0.57	• • •		-250 ± 30	-61
	4710.51970	0.14	•••	• • •	255 ± 30	13

Table 3. Results for \mathbf{W}_{DEB} from Combined LC and RV Curve Analysis

Parameter	Value			
Period, P	4.4473 ± 0.0004 days			
Time of primary eclipse, HJD ₀	2453934.741 ± 0.003			
Inclination, i	$86 \pm 2 \deg$			
Eccentricity, e	0.175 ± 0.003			
Longitude of periastron, ω	$252 \pm 1 \deg$			
Surface potential, Ω_1	5.9 ± 0.1			
Surface potential, Ω_2	6.50 ± 0.06			
Light ratio in $V, L_2/L_1$	0.499 ± 0.005			
Light ratio in R , L_2/L_1	0.501 ± 0.005			
Light ratio in I , L_2/L_1	0.505 ± 0.005			
Mass ratio, q	0.80 ± 0.07			
Systemic velocity, γ	$-40 \pm 3 \text{ km s}^{-1}$			
Semi-major axis, a	$34 \pm 1 R_{\odot}$			
Semi-amplitude, K_1	$229 \pm 19 \text{ km s}^{-1}$			
Semi-amplitude, K_2	$187 \pm 6 \text{ km s}^{-1}$			
Radius, r _{1,pole}	0.202 ± 0.006			
r _{1,point}	0.208 ± 0.007			
r _{1,side}	0.203 ± 0.006			
r _{1,back}	0.206 ± 0.007			
r ₁ *	0.204 ± 0.006			
Radius, r _{2,pole}	0.154 ± 0.005			
r _{2,point}	0.157 ± 0.006			
r _{2,side}	0.155 ± 0.006			
r _{2,back}	0.157 ± 0.006			
r ₂ *	0.156 ± 0.006			

^{*}Mean radius.

Table 4. Physical Parameters Of The 4 Wd1 Eclipsing Binaries

Binary	$M_1 (M_{\odot})$	$M_2 (M_{\odot})$	$R_1 (R_{\odot})$	$R_2 (R_{\odot})$	$logg_1$	$logg_2$	Teff ₁ (K)	Teff ₂ (K)	$\log L_1/L_{\odot}$	$\log L_2/L_{\odot}$
W _{DEB}	14.8 ± 3.5	11.9 ± 1.8	6.9 ± 2.0 11.0 ± 1.2 23.0 ± 1.5 12.3 ± 2.0	5.3 ± 2.0	3.93 ± 0.27	4.07 ± 0.33	29 000 ± 580	27000 ± 570	4.48 ± 0.25	4.13 ± 0.33
W36	16.3 ± 1.5	11.3 ± 1.8		9.2 ± 1.2	3.57 ± 0.10	3.56 ± 0.13	30 000 ± 1 500	25500 ± 2900	5.19 ± 0.13	4.51 ± 0.23
W13	23.1 ± 1.1	32.9 ± 1.9		21.3 ± 1.5	3.08 ± 0.06	3.30 ± 0.05	25 000 (fixed)	25000 ± 1000	5.27 ± 0.06	5.21 ± 0.09
WR770	43.4 ± 6.8	16.1 ± 2.5		9.7 ± 2.0	3.89 ± 0.16	3.67 ± 0.19	64 000 ± 5 000	44000 ± 4500	6.36 ± 0.20	5.50 ± 0.25

Table 5. Results for W36 from Combined LC And RV Curve Analysis

Parameter	Value			
Period, P	3.18110 ± 0.00003 days			
Time of primary eclipse, HJD ₀	2453909.8080 ± 0.0005			
Inclination, i	$73.0 \pm 1.7 \deg$			
Surface potential, Ω_1	3.29 ± 0.03			
Surface potential, Ω_2	3.28 (fixed)			
Light ratio in I , L_2/L_1	0.514 ± 0.005			
Light ratio in R , L_2/L_1	0.507 ± 0.005			
Light ratio in $V, L_2/L_1$	0.504 ± 0.005			
Mass ratio, q	0.69 ± 0.03			
Systemic velocity, γ	$-37 \pm 2 \text{ km s}^{-1}$			
Semi-major axis, a	$27.5 \pm 1.5 \; R_{\odot}$			
Semi-amplitude, K_1	$175 \pm 16 \text{ km s}^{-1}$			
Semi-amplitude, K_2	$235 \pm 8 \text{ km s}^{-1}$			
Radius, r _{1,pole}	0.378 ± 0.003			
r _{1,point}	0.47 ± 0.01			
	0.398 ± 0.003			
r _{1,back}	0.423 ± 0.004			
r ₁ *	0.400 ± 0.004			
Radius, r _{2,pole}	0.316 ± 0.003			
$r_{2,point}$	0.40 ± 0.01			
$r_{2,\text{side}}$	0.330 ± 0.004			
r _{2,back}	0.357 ± 0.005			
r ₂ *	0.334 ± 0.005			

^{*}Mean radius.

Table 6. Results for W13 from Combined LC And RV Curve Analysis

Parameter	Value			
Period, P	9.2665 ± 0.0003 days			
Time of primary eclipse, HJD ₀	2453902.3998 ± 0.0002			
Inclination, i	$61 \pm 2 \deg$			
Surface potential, Ω_1	4.6 ± 0.2			
Surface potential, Ω_2	5.6 ± 0.2			
Light ratio in R , L_2/L_1	0.822 ± 0.005			
Mass ratio, q	1.42 ± 0.04			
Systemic velocity, γ_{emis}	$-48.2 \text{ km s}^{-1} \text{ (fixed)}$			
Systemic velocity, γ_{abs}	$-65.9 \text{ km s}^{-1} \text{ (fixed)}$			
Semi-major axis, a	$71 \pm 1 \; R_{\odot}$			
Semi-amplitude, K_1	$198 \pm 7 \text{ km s}^{-1}$			
Semi-amplitude, K_2	$142 \pm 4 \text{ km s}^{-1}$			
Radius, $r_{1,pole}$	0.31 ± 0.01			
r _{1,point}	0.37 ± 0.04			
r _{1,side}	0.32 ± 0.02			
r _{1,back}	0.34 ± 0.02			
r ₁ *	0.32 ± 0.02			
Radius, $r_{2,pole}$	0.29 ± 0.03			
r _{2,point}	0.31 ± 0.03			
r _{2,side}	0.30 ± 0.03			
r _{2,back}	0.31 ± 0.03			
r ₂ *	0.30 ± 0.03			

^{*}Mean radius.

Table 7. Results for WR770 from Combined LC and RV Curve Analysis

Parameter	Value		
Period, P	3.520 ± 0.003 days		
Time of primary eclipse, HJD ₀	2453935.634 ± 0.003		
Inclination, i	$65 \pm 3 \deg$		
Surface potential, Ω_1	3.47 ± 0.03		
Surface potential, Ω_2	2.78 ± 0.03		
Light ratio in I , L_2/L_1	0.258 ± 0.005		
Light ratio in R , L_2/L_1	0.250 ± 0.005		
Semi-amplitude, K_2	$360 \pm 30 \text{ km s}^{-1}$		
Mass ratio, q	0.37 (fixed)		
Systemic velocity, γ	$-35 \pm 3 \text{ km s}^{-1}$		
Semi-major axis, a	$38 \pm 2 R_{\odot}$		
Radius, $r_{1,pole}$	0.32 ± 0.02		
r _{1,point}	0.33 ± 0.03		
r _{1,side}	0.32 ± 0.02		
r _{1,back}	0.33 ± 0.03		
r ₁ *	0.32 ± 0.03		
Radius, r _{2,pole}	0.24 ± 0.02		
r _{2,point}	0.28 ± 0.03		
r _{2,side}	0.25 ± 0.01		
r _{2,back}	0.27 ± 0.02		
r ₂ *	0.25 ± 0.02		

^{*}Mean radius.

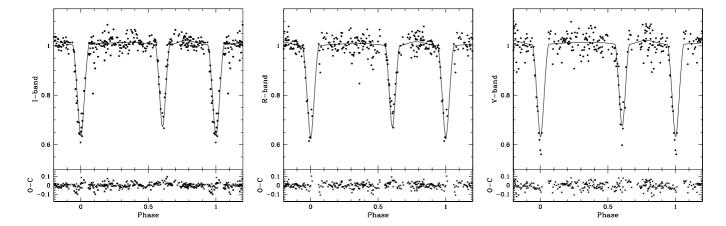


Fig. 1: Phased light curves of W_{DEB} in the I,R and V-band in units of normalized light, with best fit PHOEBE model overplotted (detached configuration). The apparent magnitudes outside of eclipse are I=14.8,R=17.35 and V=20.3. The lower panel in each light curve shows the O-C residuals.

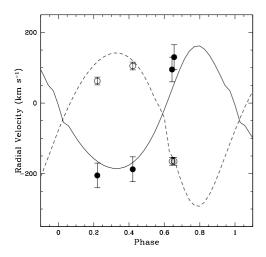


Fig. 2: Radial velocity curve for W_{DEB} . The measurements are shown as filled circles for the primary and open circles for the secondary; overplotted is the best-fit model from PHOEBE, denoted by a solid line for the primary and a dashed line for the secondary.

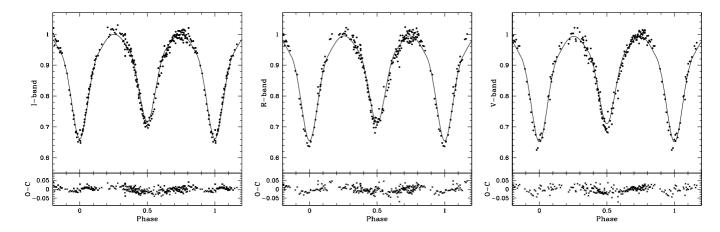
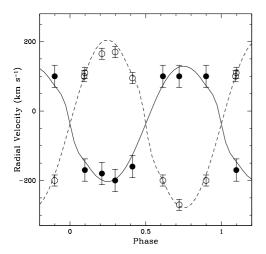
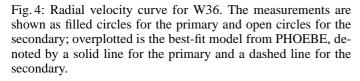


Fig. 3: Phased light curves of W36 in the I,R and V-band in units of normalized light, with best fit PHOEBE model overplotted (contact configuration). The apparent magnitudes outside of eclipse are I=13.1,R=15.8 and V=18.85. The lower panel in each light curve shows the O-C residuals.





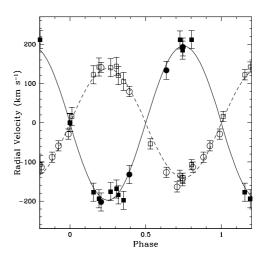


Fig. 6: Radial velocity curve for W13. The measurements are shown as filled circles for the primary and open circles for the secondary; overplotted is the best-fit model from PHOEBE, denoted by a solid line for the primary and a dashed line for the secondary. The measurements from Ritchie et al. (2010) for the primary and secondary are denoted by filled and open squares, respectively. All radial velocities have been shifted to a systemic velocity of zero.

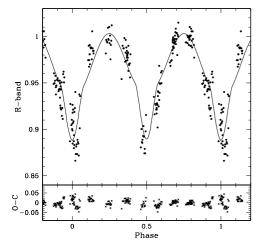


Fig. 5: Phased R-band light curve of W13 in units of normalized light, with best fit PHOEBE model overplotted (detached configuration). The apparent magnitude outside of eclipse is R = 14.65. The lower panel in the light curve shows the O - C residuals.

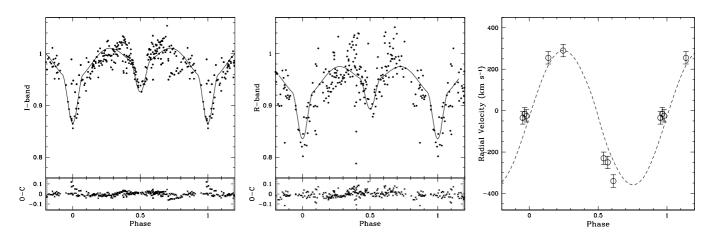


Fig. 7: Phased light curves of WR770 in the I and R-band in units of normalized light and radial velocity curve, with PHOEBE models overplotted (detached mode). The apparent magnitudes outside of eclipse are I=14.3 and R=17.55. The lower panel in each light curve shows the O-C residuals.

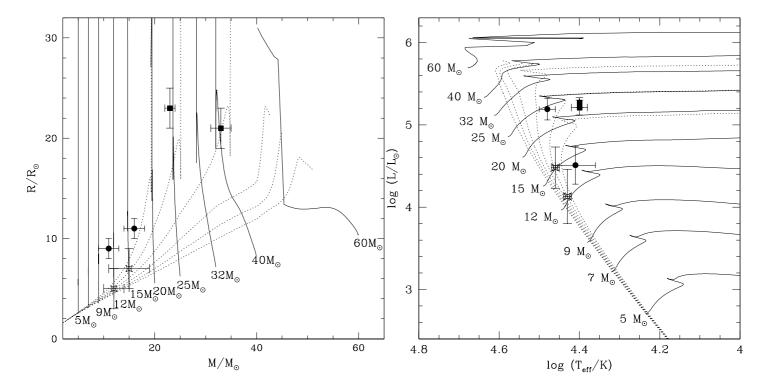


Fig. 8: Comparison of the parameters of W_{DEB} (stars), W36 (circles) and W13 (squares) with evolutionary tracks (solid lines) for stars with 5 – 60 M_{\odot} and isochrones (dotted lines) for single rotating stars at solar metallicity from Ekström et al. (2012). Isochrones, from the bottom up, correspond to 3, 4, 5, 6, 8 and 10 Myr. Single star isochrones are not compatible with the measured parameters for W36 and W13, indicating mass transfer.

Fig. 9: Comparison of the parameters of W_{DEB} (stars), W36 (circles) and W13 (squares) with evolutionary tracks (solid lines) and isochrones (dotted lines) for single rotating stars at solar metallicity from Ekström et al. (2012). Isochrones, from left to right, correspond to 3, 4, 5, 6, 8 and 10 Myr. The comparison finds W_{DEB} in good agreement with single star models, the components of W36 to appear overluminous for their mass, and the primary of W13 in agreement, while the secondary appears underluminous.

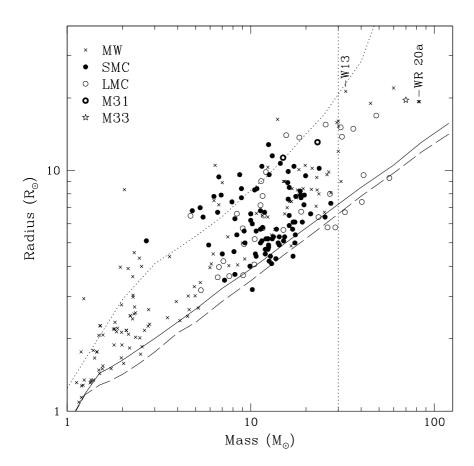


Fig. 10: Mass and radius determinations of stars in eclipsing binaries, accurate to $\leq 10\%$ and complete $\geq 30M_{\odot}$ compiled from the literature by Bonanos (2009), now updated with the massive secondary of W13. The solid line is the Z=0.02 zero–age main sequence (ZAMS) from Schaller et al. (1992); the dashed line is the Z=0.008 ZAMS from Schaerer et al. (1993). W13 brings the total number of stars fulfilling the requirements of mass and accuracy to 18.