## Enhanced ancilla-assisted calibration of a measuring apparatus

G. Brida,<sup>1</sup> L. Ciavarella,<sup>1</sup> I. P. Degiovanni,<sup>1</sup> M. Genovese,<sup>1</sup> A. Migdall,<sup>2</sup>

M. G. Mingolla,<sup>1,3</sup> M. G. A. Paris,<sup>4,5</sup> F. Piacentini,<sup>1</sup> and S. V. Polyakov<sup>2</sup>

<sup>1</sup>INRIM, Strada delle Cacce 91, Torino 10135, Italy

<sup>2</sup> Joint Quantum Institute and National Institute of Standards and Technology,

100 Bureau Dr. Stop 8441, Gaithersburg, MD 20899, U.S.

<sup>3</sup> Dipartimento di Fisica, Politecnico di Torino, Corso Duca degli Abruzzi 24, Torino 10129, Italy

<sup>4</sup>Dipartimento di Fisica, Università degli Studi di Milano, I-20133 Milano, Italy

<sup>5</sup>CNISM, Udr Milano, I-20133 Milan, Italy

(Dated: October 13, 2018)

A quantum measurement can be described by a set of matrices, one for each possible outcome, which represents the probability operator-valued measure (POVM) of the sensor. Efficient protocols of POVM extraction for arbitrary sensors are required. We present the first experimental POVM reconstruction that takes explicit advantage of a quantum resource, i.e. nonclassical correlations with an ancillary state. POVM of a photon-number-resolving detector is reconstructed by using strong quantum correlations of twin-beams generated by parametric downconversion. Our reconstruction method is more statistically robust than POVM reconstruction methods that use classical input states.

PACS numbers: 42.50.Dv, 42.50.Ar, 03.65.Ta, 85.60.Gz

Measurements are at heart of scientific method, because they allow to gauge observables in experimental tests, leading either to the confirmation or to the ruling out of the scientific hypothesis. In quantum mechanics measurements play a critical role because they connect the abstract description of quantum phenomena in Hilbert space to observable events. In the process of measurement, a quantum mechanical object interacts with a measurement device, and a measurement outcome is a result of such interaction. A complete quantum mechanical description of a measurement device is its positive operator-valued measure (POVM). In the quantum realm, sensor calibration corresponds to determining its POVM. In the last decade, the rapid development of innovative quantum technologies promoted POVMs from being an abstract theoretical tool to the experimental realm. In particular, precise and fully quantum characterization techniques for sensors [1–4] play a critical role for the implementation of quantum information processing, metrology and imaging [5–16], as well as tomography of states [17–24] and operations [25–30]. Quantum sensor characterization can be thus seen as a simultaneous measurement of multiple parameters, therefore the efficiency of such measurement is of utmost importance. However, POVM extraction has been experimentally pursued by brute force methods so far, i.e. by probing sensors with a suitably large set of interrelated input signals, classical states, yielding slow convergence [2, 3]. It was shown [1] that taking advantage of quantum resources, e.g. entanglement, can improve convergence beyond the traditional methods. Here, we present the first experimental POVM's reconstruction that explicitly uses a quantum resource, i.e. nonclassical correlations with an ancillary state [31]. Our experiment represents a major step forward towards quantum mechanical treat-

ment of sensors: it demonstrates reconstruction of an inherently quantum measure of an arbitrary detector's performance–its POVM–by realizing for the first time the method of ref.[1].

A POVM is defined as a set of operators (matrices)  $\Pi_n$ that give the probability of the measurement outcomes via the Born Rule  $p_n = \text{Tr}[\rho \Pi_n]$ , where  $\rho$  is the density operator describing the system being measured. In principle, it is possible to extract a POVM of a photon detector using classical states of light (e.g., coherent states [2]) by inverting the Born Rule, after collecting data for a sufficiently large set of states. A direct inversion, however, is a rather delicate and mathematically unstable procedure, so that even a small uncertainty due to a finite statistical sample size can result in a large uncertainty in POVM matrix elements. Having a quantum source producing on-demand Fock states with a defined photon number would simplify the problem significantly, improving accuracy in the same measurement time by at least of a factor  $\sqrt{N}$ , where N is the number of possible measurement outcomes for a detector. Unfortunately, there are no ideal sources of photon number states. A measurement scheme based on non-classically correlated bipartite systems (beyond N = 1) is an attractive alternative that realizes the full potential of the original scheme of [32]. In this case [1], one beam is sent to the Detector Under Test (DUT) and the other (an ancilla state) to an ideal photon-number-resolving (PNR) detector (i.e., 100% efficiency and full photon number resolution), playing the role of what in the following we will address as quantum tomographer. In this case, by using twin beams, one produces heralded (but not pre- defined) Fock states, thus yielding a measurement speedup at least  $\sqrt{N}$ . This alternative retains the statistical reliability advantage of the on-demand Fock state source. Even with an imperfect

tomographer (i.e., efficiency < 1 and no photon-number resolution), significant advantage over classical measurements can be retained. Thus, ancilla-assisted quantum schemes, where nonclassical correlations play a key role in improving both precision and stability, represent a practical advantage of quantum-enabled measurements over their classical counterparts.

Here we provide the first experimental implementation of this novel paradigm, and demonstrate an effective reconstruction method for an arbitrary detector' POVM, thus giving the full quantum characterization of its performance.

Let us assume that a bipartite system may be prepared in a given state, described by the density operator  $\rho_R$ , and that, besides the measurement made by the detector to be calibrated, a known observable with a discrete set of outcomes is measured at the tomographer. In our scheme, the DUT is a phase-insensitive PNR detector, which represents one of the most critical components in quantum technology. The detector's POVM elements are diagonal operators in the Fock basis, and may be written as  $\Pi_n = \sum_m \Pi_{nm} |m\rangle \langle m|$ , where the  $\Pi_{nm}$ 's represent the probability of observing *n* counts when *m* photons are incident on a PNR detector (with the obvious constraint that  $\sum_n \Pi_{nm} = 1$ ).  $\Pi_{nm}$ 's are the matrix elements to be reconstructed by our measurement.

In our experiment, the bipartite state consists of the optical twin beams  $\rho_R = |R\rangle\rangle\langle\langle R|, |R\rangle\rangle =$  $\sum_m R_m |m\rangle |m\rangle$ , where  $|m\rangle$  is the state of one beam with m photons, the tomographer is a simple yes/no detector with a selectable efficiency  $\eta$ , defined as including all optical losses, and assumes that the detector is live and ready to sense incoming light, and  $R_m$  is the probability amplitude of a particular  $|m\rangle$  state. An experimental event is a detection of n photons at the DUT paired with a measurement outcome ("yes" or "no") at the tomographer, which occur with probabilities

$$p(n, \text{yes}) = \sum_{m} \Pi_{nm} |R_m|^2 [1 - (1 - \eta)^m], \text{ and}$$
  
$$p(n, \text{no}) = \sum_{m} \Pi_{nm} |R_m|^2 (1 - \eta)^m, \qquad (1)$$

respectively. Upon collecting data to determine p(n, yes)and p(n, no), one may invert these relations and recover the unknown matrix elements  $\Pi_{nm}$  [31]. The distribution  $|R_m|^2$  of the bipartite states is determined from the photon distribution of the beam addressed to the tomographer, which is identical to its twin that is sent to the DUT. In this case, the data are the unconditional tomographer click events, which occur with probability  $p(\text{no}) = \sum_m |R_m|^2 (1-\eta)^m$ , and allow reliable reconstruction of the  $|R_m|^2$ 's [22] after collecting data at different system detection efficiencies. Note that this procedure is much simpler than full quantum tomography [17–20], as no additional calibration is needed to determine the  $|R_m|^2$  coefficients, other than the calibration of the efficiencies at the tomographer. Notice also that entanglement is not needed to achieve this POVM reconstruction of a PNR detector. It is instead, the strong nonclassical correlation that enhances the accuracy and stability of the reconstruction, thus highlighting the role of squeezing and ancilla states as a crucial technical resource for the development of photonic quantum technologies.

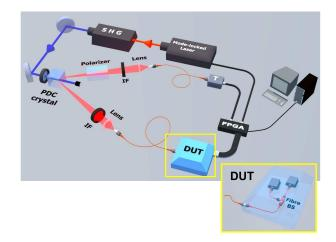


FIG. 1: (color online) Experimental setup: LiIO3 crystal pumped with a pulsed 400 nm beam created through second harmonic generation (SHG) produces two correlated beams. One is sent to the tomographer (T), while its twin is sent to the DUT. The tomographer efficiency is varied by rotating the linear polarizer. Interference filters (IF) with 20 nm bandpasses are used to limit out-of-band light on the detectors. An FPGA is used for real-time processing and data acquisition. The DUT (inset) is a PNR detector made of two Si-SPADs connected through 50:50 fibre beam splitter

The experimental setup (Fig. 1) consists of an 800 nm mode-locked laser, with a repetition rate of 76 MHz, doubled via second harmonic generation (SHG) to 400 nm, which pumps a  $LiIO_3$  crystal to produce degenerate, but non-collinear, photons using parametric down conversion (PDC) with Type-I phasematching [5]. One of the beams from this crystal is sent to the Tomographer, consisting of a calcite polarizer (that allows changing the the detection efficiency), an interference filter (with a passband of 20 nm, full width at half maximum) and a silicon Single Photon Avalanche Diode (SPAD). The beam is delivered to the SPAD through a multimode fiber, which defines the spatial collection of the light. Because the down converted photons have the same polarization in both arms, the polarizer can be used to variably attenuate the input beam and hence change the efficiency of the tomographer. The other PDC beam is directed to our PNR DUT, a detector tree consisting of two Si-SPADs, through a coupling system similar to the tomographer path (i.e., an interference filter and a fibre coupler). This two-SPAD DUT is able to discriminate between 3 possibilities: 0, 1 and 2-or-more photo-detections per pulse. With event 0,

neither SPAD clicks. With event 1, either SPAD clicks, but not both. With event 2, both SPADs click. The outputs of the two Si-SPADs of our PNR detector, together with the tomographer output and a trigger pulse (from the laser), are sent to a Field Programmable Gate Array (FPGA)-based processing and data collection system. We distinguish the three possible outcomes of the DUT along with the results of the tomographer measurements. Because detectors have deadtime, the FPGA is programmed to avoid taking data when either of the detectors in the system is not ready. Before data acquisition, the tomographer arm polarizer is calibrated to provide 20 different system efficiencies needed for the experiment.

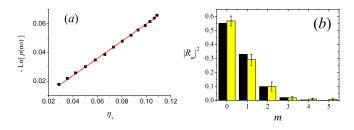


FIG. 2: (color online) (a) A linearized Poisson distribution with respect to detection efficiency. The best fit (red line) of the p(no) data (black points) yields a Poisson distribution with  $\mu = 0.5983 \pm 0.0017$  mean photons per pulse. (b) The reconstructed bipartite state  $|R_m|^2$  distribution, compared to a Poisson distribution with the photon number determined by the fit in (a). Uncertainties shown represent the  $1\sigma$  variations in the reconstructions performed on 30 different data-sets.

To reconstruct the POVM of our DUT, we first determine the relative frequencies f(0), f(1) and f(2), respec-

tively from the number of 0-, 1- and 2-click events normalized to their sum. We also determined the relative frequencies of conditional events, paired with tomographer's clicks  $(f(yes|0,\eta_{\nu}), f(yes|1,\eta_{\nu}), f(yes|2,\eta_{\nu}))$  and no-clicks  $(f(no|0,\eta_{\nu}), f(no|1,\eta_{\nu}), f(no|2,\eta_{\nu}))$  for each efficiency  $\eta_{\nu}$ . As mentioned above, the preliminary step in obtaining the POVM elements is the reconstruction of the photon number distribution  $|R_m|^2$  [22] of the bipartite state. Fig. 2(a) fits the p(no) data to a Poisson distribution with  $\mu = 0.5983 \pm 0.0017$  mean photons per pulse. This is then used to reconstruct the bipartite state  $|R_m|^2$  distribution seen in Fig. 2(b). The experimentally reconstructed photon distribution is in excellent agreement with the Poisson distribution, with a fidelity larger than 99.4% (here and in the following, we use the conventional definition of fidelity as the sum of the square root of the product of the experimental and the theoretical probabilities [22]). Data are shown only up to m = 5 photons since in our experiment the probability of observing more than 5 photon pairs per pulse is negligible (less than 4  $\times 10^{-4}$ ). We then substitute the reconstructed  $|R_m|^{2}$ 's together with the set of calibrated efficiencies  $\{\eta_{\nu}\}$  into Eq. (1), and reconstruct the quantities  $\Pi_{nm}$  using a regularized least square method [2, 3] to minimize the deviation between the measured and theoretical values of the probabilities. In particular, for each output n of the DUT, we minimize the deviation between the observed  $p_{\text{exp}}(n, \text{yes}) = f(n)f(\text{yes}|n, \eta_{\nu})$  and theoretical probabilities p(n, yes) if an event n coincided with a click on a tomographer and between  $p_{\exp}(n, no) = f(n)f(no|n, \eta_{\nu})$ and p(n, no) if an event n was not correlated to a click of a tomographer. This is done for each  $\eta_{\nu}$ .

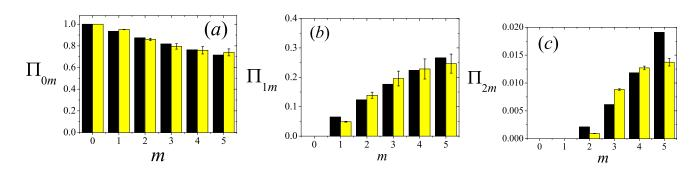


FIG. 3: (color online) Reconstruction of the POVM elements for photon numbers up to m = 5. Experimental reconstructed (yellow) and theoretical (black) histograms for (a)  $\Pi_{0m}$ , (b)  $\Pi_{1m}$ , and (c)  $\Pi_{2m}$ . Quality of reconstruction of POVM elements with m < 5 is independently confirmed by observed fidelities of 99.9%. As expected, the accuracy starts deteriorating for input states with  $m \ge 5$ . The uncertainty bars represent the statistical fluctuations in the reconstructions performed on 30 different data-sets.

The reconstructed  $\Pi_{0m}$ ,  $\Pi_{1m}$ ,  $\Pi_{2m}$  are presented in

Fig. 3 for input states with up to m = 5 photons. For

the first five values (i.e.  $m \leq 4$ ), the high fidelities (larger than 99.9 %) and low uncertainties highlight the excellent agreement between theoretical and experimental results. The quality of the POVM reconstruction rapidly decreases for m > 4, because of the lack of high photon number events, as discussed in connection with Fig. 2. Note that this limitation is not inherent to our calibration method. In practice, estimating the probabilities with sufficient accuracy in the photon number range of interest in a finite measurement time requires a bipartite state with enough Fock states in that range: our twin beam source produces enough states up to m = 4.

To assess the reliability of the reconstruction, we compare the measured probabilities  $p_{\exp}(n, \text{on})$  and  $p_{\exp}(n, \text{off})$  with the ones obtained from Eqs. (1) using the reconstructed POVM and the reconstructed state (see Fig. 4). The excellent agreement, as seen by the near unity fidelities, confirms that the reconstructed POVM provides a reliable quantum description of the detection process.

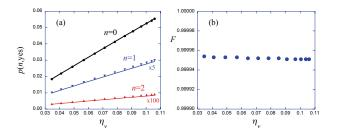


FIG. 4: (color online) (a) Comparison between measured (points) and theoretical (lines) probabilities, p(n, yes), for n = 1, 2, and 3, for each measurement  $\eta_{\nu}$ . Probabilities for n = 2, and 3 are scaled by 5 and 100, respectively. Theoretical probabilities are obtained by substituting the measured values of the efficiencies  $\eta_{\nu}$ , the reconstructed POVM, and the reconstructed  $|R_m|^2$  into Eqs. (1). Panel (b) demonstrates the agreement between the theory and experimental data in terms of fidelity.

In conclusion, we have experimentally reconstructed the POVM of a photon-number-resolving detector by exploiting the quantum correlation of a twin-beam state. The reconstructed POVM elements are in excellent agreement with the theoretically expected ones, as witnessed by their fidelities, always above 99.9% for up to four incoming photons. Our results represent a major step forward towards a quantum photonics for at least two reasons. On the one hand, this is the first experimental demonstration of an enhanced ancilla-assisted quantum detector tomography: we demonstrated the reconstruction of a inherently quantum measure of an arbitrary detector's performances-its POVM. On the other hand, in view of the development of novel PNR detectors with improved efficiency, timing jitter, and dynamic range, we expect a dramatic growth in the demand of robust, reliable, and fully quantum characterization methods, with emphasis on those exploiting quantum resources to go beyond the limits of classical measurement.

The research leading to these results has received funding from the European Union on the basis of Decision No. 912/2009/EC (project IND06-MIQC), by MIUR, FIRB RBFR10YQ3H and RBFR10UAUV, and by Compagnia di San Paolo. We thank Valentina Schettini and Mario Dagrada for collaborating to an early stage of preparation of the set up.

- G. D'Ariano, L. Maccone, and P. Lo Presti, Phys. Rev. Lett. 93, 250407 (2004).
- [2] J. S. Lundeen *et al.*, Nature Phys. 5, 27 (2009).
- [3] G.Brida *et al.*, New J. Phys. [to be published], arXiv: 1103.2991.
- [4] D. Mogilevtsev, Phys. Rev. A 82, 021807(R) (2010).
- [5] M. Genovese, Phys. Rep. 413, 319 (2005) and refs. therein.
- [6] I. Marcikic et al., Phys. Rev. Lett. 93, 180502 (2004).
- [7] D. Bouwmeester et al., Nature **390**, 575579 (1997).
- [8] D. Boschi et al., Phys. Rev. Lett. 80, 1121 (1998).
- [9] J. L. O'Brien, Science **318**, 1567 (2007); P. J. Shadbolt et al., Nature Photonics **6**, 45 (2012).
- [10] P. G. Kwiat et al., Nature 409, 1014 (2001).
- [11] T. Yamamoto et al., Nature 421, 343 (2003).
- [12] J. W. Pan. et al., Nature 410, 1067 (2001).
- [13] C. Sayrin et al., Nature 477, 7377 (2011).
- [14] V. Boyer *et al.*, Science **321**, 544 (2008).
- [15] G. Brida, M. Genovese, and I. Ruo Berchera, Nature Photonics 4, 227 (2010).
- [16] V. Giovannetti, S. Lloyd, and L. Maccone, Phys Rev. Lett. 96, 010401 (2006).
- [17] K. Vogel and H. Risken, Phys Rev. A 40, 2847 (1989).
- [18] G. D'Ariano, C. Macchiavello, and M. G. A. Paris, Phys Rev. A 50, 4298 (1994).
- [19] U. Leonhardt *et al.*, Opt. Commun. **127**, 144 (1996); M.
  Asorey *et al.*, Phys. Lett. A **375**, 861 (2011); Y. Bogdanov *et al.*, Phys. Rev. Lett. **105**, 010404 (2010); M.
   Vasilyev *et al.*, Phys Rev. Lett. **84**, 2354 (2000).
- [20] G. Breitenbach, S. Schiller, and J. Mlynek, Nature 387, 471 (1997).
- [21] A. Agliati *et al.*, J. Opt. B: Quantum and Semiclassical Optics 7, S652 (2005).
- [22] G. Zambra *et al.*, Phys. Rev. Lett. **95**, 063602 (2005).
- [23] A. Allevi *et al.*, Phys. Rev. A **80**, 022114 (2009).
- [24] J. Rehacek, D. Mogilevtsev, and Z. Hradil, Phys. Rev. Lett. **105**, 010402 (2010); Z. Hradil, D. Mogilevtsev, and J. Rehacek, Phys. Rev.Lett. **96**, 230401 (2006).
- [25] G. D'Ariano and P. Lo Presti, Phys. Rev. Lett. 86, 4195(2001).
- [26] J. B. Altepeter et al., Phys. Rev. Lett. 90, 193601 (2003).
- [27] J. L. O'Brien et al., Phys. Rev. Lett. 93, 080502 (2004).
- [28] M. Lobino *et al.*, Science **322**, 563 (2008).
- [29] I. Bongioanni et al., Phys. Rev. A 82, 042307 (2010).
- [30] R. K. Saleh et al., New J. Phys. 13, 013006 (2011).
- [31] This is in contrast to ancilla-based detector calibrations, see e.g. A. P. Worsley *et al.*, Opt. Expr. **17**, 4397 (2009), which require assumptions (i.e. detector linearity) and are aimed at extracting a single detection efficiency pa-

Lett. 9, 40 (1969).

5

rameter, rather than the more extensive quantum description (POVM).[32] B. Ya. Zeldovich and D. N. Klyshko, Sov. Phys. JETP