Effects of four-body breakup on ⁶Li elastic scattering near the Coulomb barrier

Shin Watanabe,^{1,*} Takuma Matsumoto,^{1,†} Kosho Minomo,^{1,‡} and Masanobu Yahiro^{1,§}

¹Department of Physics, Kyushu University, Fukuoka 812-8581, Japan

(Dated: October 25, 2018)

We investigate projectile breakup effects on ${}^{6}\text{Li}+{}^{209}\text{Bi}$ elastic scattering near the Coulomb barrier with the four-body version of the continuum-discretized coupled-channels method (four-body CDCC). This is the first application of four-body CDCC to ${}^{6}\text{Li}$ elastic scattering. The elastic scattering is well described by the $p+n+{}^{4}\text{He}+{}^{209}\text{Bi}$ four-body model. We propose a reasonable three-body model for describing the four-body scattering, clarifying four-body dynamics of the elastic scattering.

PACS numbers: 24.10.Eq, 25.60.Gc, 25.70.De

Introduction. Plenty of nuclei are considered to have twocluster or three-cluster configurations as their main components. Three-cluster dynamics is, however, nontrivial compared with two-cluster dynamics. Systematic understanding of three-cluster dynamics is hence important. There are many nuclei that can be described by three-cluster models. For example, low-lying states of ⁶He and ⁶Li are explained by N $+ N + {}^{4}$ He three-body models [1–6], where N stands for a nucleon. The comparison of the two nuclei is important to see the difference between dineutron and proton-neutron correlations. Two-neutron halo nuclei such as ¹¹Li, ¹⁴Be, and ²²C are reasonably described by an n + n + X three-cluster model, where X is a core nucleus. Properties of these threecluster configurations should be confirmed by measuring scattering of the nuclei and analyzing the measured cross sections with accurate reaction theories. The reactions are essentially four-body scattering composed of three constituents of projectile and a target nucleus. Accurate theoretical description of four-body scattering is thus an important subject in nuclear physics.

The continuum-discretized coupled-channels method (CDCC) is a fully quantum-mechanical method of describing not only three-body scattering but also four-body scattering [7–9]. CDCC has succeeded in reproducing experimental data on both three- and four-body scattering. The theoretical foundation of CDCC is shown with the distorted Faddeev equation [10–12]. CDCC for four-body (three-body) scattering is often called four-body (three-body) CDCC; see Refs [13–25] and references therein for four-body CDCC. So far four-body CDCC was applied to only ⁶He scattering.

For ${}^{6}\text{He} + {}^{209}\text{Bi}$ scattering at 19 and 22.5 MeV near the Coulomb barrier, the measured total reaction cross sections are largely enhanced in comparison with that for ${}^{6}\text{Li} + {}^{209}\text{Bi}$ scattering at 29.9 and 32.8 MeV near the Coulomb barrier [26, 27]. Keeley *et al.* [28] analyzed the ${}^{6}\text{He} + {}^{209}\text{Bi}$ scattering with three-body CDCC in which the ${}^{6}\text{He} + {}^{209}\text{Bi}$ system was assumed to be a ${}^{2}n + {}^{4}\text{He} + {}^{209}\text{Bi}$ three-body system, i.e., a pair of extra neutrons in ${}^{6}\text{He}$ was treated as a

single particle, dineutron (^2n) . The enhancement of the total reaction cross section of the 6 He + 209 Bi scattering is found to be due to the electric dipole (*E*1) excitation of 6 He to its continuum states [29], i.e., Coulomb breakup of 6 He, which is almost absent in the 6 Li + 209 Bi scattering. The three-body CDCC calculation, however, does not reproduce the angular distribution of the measured elastic cross section and overestimates the measured total reaction cross section by a factor of 2.5. This problem is solved by four-body CDCC [19] in which the total system is assumed to be an $n + n + {}^{4}$ He + 209 Bi fourbody system.

The ⁶Li + ²⁰⁹Bi scattering near the Coulomb barrier was, meanwhile, analyzed with three-body CDCC by assuming a $d + {}^{4}$ He + ²⁰⁹Bi three-body model [28]. The three-body CDCC calculation could not reproduce the data without normalization factors for the potentials between ⁶Li and ²⁰⁹ Bi. This result indicates that four-body CDCC should be applied to the ⁶Li + ²⁰⁹Bi scattering.

In this paper, we analyze ${}^{6}\text{Li} + {}^{209}\text{Bi}$ elastic scattering at 29.9 and 32.8 MeV with four-body CDCC by assuming the $p + n + {}^{4}\text{He} + {}^{209}\text{Bi}$ four-body model. This is the first application of four-body CDCC to ${}^{6}\text{Li}$ scattering. The four-body CDCC calculation reproduces the measured elastic cross sections, whereas the previous three-body CDCC calculation does not. Four-body dynamics of the elastic scattering is investigated, and it is discussed what causes the failure of the previous three-body CDCC calculation. Finally we propose a reasonable three-body model for describing the four-body scattering.

Theoretical framework. One of the most natural frameworks to describe ${}^{6}\text{Li} + {}^{209}\text{Bi}$ scattering is the $p + n + {}^{4}\text{He} + {}^{209}\text{Bi}$ four-body model. Dynamics of the scattering is governed by the Schrödinger equation

$$(H - E)\Psi = 0 \tag{1}$$

for the total wave function Ψ , where E is a total energy of the system. The total Hamiltonian H is defined by

$$H = K_R + U + h \tag{2}$$

with

$$U = U_n(R_n) + U_p(R_p) + U_\alpha(R_\alpha) + \frac{e^2 Z_{\rm Li} Z_{\rm Bi}}{R}, \quad (3)$$

^{*}s-watanabe@phys.kyushu-u.ac.jp

[†]matsumoto@phys.kyushu-u.ac.jp

[‡]minomo@phys.kyushu-u.ac.jp

[§]yahiro@phys.kyushu-u.ac.jp

where h denotes the internal Hamiltonian of ⁶Li, R is the center-of-mass coordinate of ⁶Li relative to ²⁰⁹Bi, K_R stands for the kinetic energy operator associated with \mathbf{R} , and U_x describes the nuclear part of the optical potential between x and ²⁰⁹Bi as a function of the relative coordinate R_x . As U_{α} , we adopt the optical potential of Barnett and Lilley [30]. Parameters of U_n are fitted to reproduce experimental data [31] on $n + {}^{209}\text{Bi}$ elastic scattering at 5 MeV, where only the central interaction is taken for simplicity. As shown in Fig. 1, the neutron optical potential $U_n^{\rm OP}$ thus fitted is consistent with the data. The resultant parameter set is the same as that in the global optical potential of Koning and Delaroche [32], except parameters a_V , W_V and W_D are changed into 0.55 fm, 0 MeV and 4.0 MeV, respectively. The proton optical potential U_p is assumed to be the same as U_n . Coulomb interactions in the p-²⁰⁹Bi and α -²⁰⁹Bi subsystems are approximated into $e^2 Z_{\rm Li} Z_{\rm Bi} / R$, because Coulomb breakup effects are negligibly small in the present scattering.

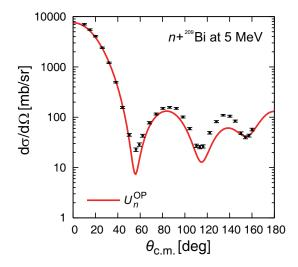


FIG. 1: Angular distribution of elastic cross section for $n + {}^{209}\text{Bi}$ scattering at 5 MeV. The solid line is the result of the neutron optical potential U_n^{OP} . The experimental data is taken from Ref. [31].

The internal Hamiltonian h of ⁶Li is described by the $p + n + {}^{4}$ He orthogonality condition model [33]. The Hamiltonian of ⁶Li agrees with that of ⁶He in Ref. [19], when the Coulomb interaction between p and 4 He is neglected. Namely, the Bonn-A interaction [34] is taken in the p-n subsystem and the so-called KKNN interaction [35] is used in the p- α and n- α subsystems, where the KKNN interaction is determined from experimental data on low-energy nucleon- α scattering.

Eigenstates of h consist of finite number of discrete states with negative energies and continuum states with positive energies. In four-body CDCC, the continuum states of projectile are discretized into a finite number of pseudostates by either the pseudostate method [13–21, 23–25] or the momentum-bin method [22]. The Schrödinger equation (1) is solved in a modelspace \mathcal{P} spanned by the discrete and discretized-continuum states:

$$\mathcal{P}(H-E)\mathcal{P}\Psi_{\text{CDCC}} = 0. \tag{4}$$

In the pseudostate method, the discrete and discretized continuum states are obtained by diagonalizing h in a space spanned by L^2 -type basis functions. As the basis function, the Gaussian [14–16, 19, 23–25] or the transformed Harmonic Oscillator function [13, 17, 18, 20, 21] is usually taken. In this paper, we use the Gaussian function. The modelspace \mathcal{P} is then described by

$$\mathcal{P} = \sum_{nIm} |\Phi_{nIm}\rangle \langle \Phi_{nIm}|, \qquad (5)$$

where Φ_{nIm} is the *n*th eigenstate of ⁶Li with an energy ϵ_{nI} , a total spin *I* and its projection on the *z*-axis *m*.

In actual calculations, the Φ_{nIm} are obtained for $I^{\pi} = 1^+$, 2^+ and 3^+ by diagonalizing h with 10 Gaussian functions for each coordinate in which the range parameters are taken form 0.1 fm to 12 fm in geometric series. The Φ_{nIm} with $\epsilon_{nI} \leq 20$ MeV are excluded from \mathcal{P} , since they do not affect cross sections of ${}^{6}\text{Li} + {}^{209}\text{Bi}$ scattering. The resulting numbers of the discrete states are 65 (including the ground state of ${}^{6}\text{Li}$), 57 and 63 for 1^+ , 2^+ , and 3^+ states, respectively.

The CDCC wave function Ψ_{CDCC}^{JM} , with the total angular momentum J and its projection on the z-axis M, are expressed as

$$\Psi^{JM} = \sum_{nIL} \chi^J_{nIL}(P_{nI}, R) / R \,\mathcal{Y}^{JM}_{nIL} \tag{6}$$

with

$$\mathcal{Y}_{\gamma}^{JM} = [\Phi_{nI}(\boldsymbol{y}_{c}, \boldsymbol{r}_{c}) \otimes i^{L}Y_{L}(\hat{\boldsymbol{R}})]_{JM}$$
(7)

for the orbital angular momentum L regarding R. The expansion-coefficient χ^J_{γ} , where $\gamma = (n, I, L)$, describes a motion of ⁶Li in its (n, I) state with linear and angular relative momenta P_{nI} and L. Multiplying the four-body Schrödinger equation (4) by $\mathcal{Y}^{*JM}_{\gamma'}$ from the left and integrating it over all variables except R, one can obtain a set of coupled differential equations for χ^J_{γ} :

$$\begin{bmatrix} \frac{d^2}{dR^2} - \frac{L(L+1)}{R^2} - \frac{2\mu}{\hbar^2} U_{\gamma\gamma}(R) + P_{nI}^2 \end{bmatrix} \chi^J_{\gamma}(P_{nI}, R)$$
$$= \frac{2\mu}{\hbar^2} \sum_{\gamma' \neq \gamma} U_{\gamma'\gamma}(R) \chi^J_{\gamma'}(P_{n'I'}, R)$$
(8)

with the coupling potentials

$$U_{\gamma'\gamma}(R) = \langle \mathcal{Y}_{\gamma'}^{JM} | U_n(R_n) + U_p(R_p) + U_\alpha(R_\alpha) | \mathcal{Y}_{\gamma}^{JM} \rangle,$$

where μ is the reduced mass between ⁶He and ²⁰⁹Bi. The elastic and discrete breakup *S*-matrix elements are obtained by solving Eq. (8) under the standard asymptotic boundary condition [7, 36].

We also do three-body CDCC calculations by assuming a $d + {}^{4}\text{He} + {}^{209}\text{Bi}$ model, following Refs. [28, 29]. As an interaction between d and ${}^{4}\text{He}$, we take the potential of Ref. [37], which are determined from experimental data on the groundstate energy (-1.47 MeV) and the 3^{+} -resonance state energy (0.71 MeV) of ${}^{6}\text{Li}$ and low-energy d- α scattering phase shifts. The continuum states between d and ⁴He are discretized with the pseudostate method [14] and are truncated at 20 MeV in the excitation energy of ⁶Li from the d-⁴He threshold. The d-²⁰⁹Bi (type-a) optical potential (U_d^{OP}) [38] is taken as U_d , whereas U_{α} is common between three- and four-body CDCC calculations.

Results. Figure 2 shows the angular distribution of elastic cross section for ${}^{6}\text{Li} + {}^{209}\text{Bi}$ scattering at 29.9 MeV. The dotted line shows the result of three-body CDCC calculation with U_d^{OP} as U_d . This result, which is consistent with the previous result of Ref. [28], underestimates the measured cross section [26, 27]. The solid (dashed) line, meanwhile, stands for the result of four-body CDCC calculation with (without) projectile breakup effects. In CDCC calculations with out ${}^{6}\text{Li}$ -breakup, the modelspace \mathcal{P} is composed only of the ${}^{6}\text{Li}$ ground state. The solid line reproduces the experimental cross section, but the dashed line does not. The projectile breakup effects are thus significant and the present ${}^{6}\text{Li}$ scattering is well described by the $p + n + {}^{4}\text{He} + {}^{209}\text{Bi}$ four-body model. This conclusion is true also for ${}^{6}\text{Li} + {}^{209}\text{Bi}$ scattering at 32.8 MeV shown in Fig. 3.

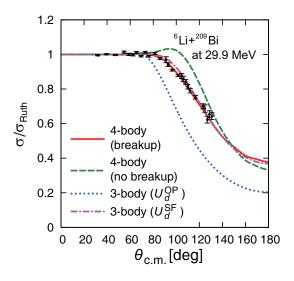


FIG. 2: Angular distribution of the elastic cross section for ${}^{6}\text{Li} + {}^{209}\text{Bi}$ scattering at 29.9 MeV. The cross section is normalized by the Rutherford cross section. The dotted (dot-dashed) line stands for the result of three-body CDCC calculation in which U_{d}^{OP} (U_{d}^{SF}) is taken as U_{d} . The solid (dashed) lines represent the results of four-body CDCC calculations with (without) breakup effects. The experimental data are taken from Ref. [26, 27].

Now we consider *d*-breakup in the ⁶Li scattering in order to understand four-body dynamics of the scattering. In the limit of no *d*-breakup, the interaction between *d* and ²⁰⁹Bi can be obtained by folding U_n and U_p with the deuteron density. This potential is referred to as the single-folding potential U_d^{SF} . In Figs. 2 and 3, the dot-dashed lines show the results of threebody CDCC calculations with U_d^{SF} as U_d . The results well simulate those of four-body CDCC calculations, i.e., the solid lines. This indicates that *d*-breakup is suppressed in the ⁶Li scattering. Intuitive understanding of this property is as follows. As a characteristic of the present ⁶Li scattering, it is

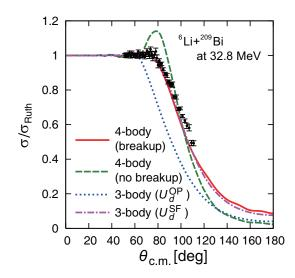


FIG. 3: The same as in Fig. 2 but for ${}^{6}Li + {}^{209}Bi$ scattering at 32.8 MeV. The experimental data are taken from Ref. [26, 27].

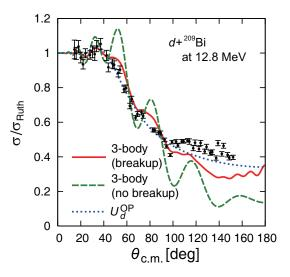


FIG. 4: Angular distribution of the elastic cross section for $d + {}^{209}\text{Bi}$ scattering at 12.8 MeV. The solid (dashed) line stands for the result of three-body CDCC calculation with (without) deuteron breakup, whereas the dotted line is the result of the deuteron optical potential U_d^{OP} . The experimental data are taken from Ref. [38].

quite peripheral in virtue of the Coulomb barrier. The scattering is dominated by the configuration in which α is located between d and the target, because U_{α} is more attractive than U_d . In this configuration, d is out of the range of U_n and U_p , so that d-breakup is suppressed. The ⁶Li elastic scattering near the Coulomb barrier is thus well described by the $d + \alpha + {}^{209}\text{Bi}$ three-body model, if U_d^{SF} is taken as U_d .

Figure 4 shows the angular distribution of elastic cross section for $d + {}^{209}$ Bi scattering at 12.8 MeV. The solid and dashed lines stand for the results of three-body CDCC calculations with and without *d*-breakup, respectively, in which the $p + n + {}^{209}$ Bi model is assumed and both Coulomb and nuclear breakup are taken into account. The solid line re-

produces the data fairly well, but the dashed line does not. Thus *d*-breakup is significant for the deuteron scattering. The deuteron optical potential U_d^{OP} (dotted line) yields fairly good agreement with the data, but the radius of U_d^{OP} is larger than that of U_d^{SF} . This is the reason why three-body CDCC calculations with U_d^{OP} as U_d can not reproduce the measured elastic cross section for ⁶Li + ²⁰⁹Bi scattering. The difference between U_d^{SF} and U_d^{OP} mainly comes from the fact that U_d^{OP} includes *d*-breakup effects, whereas U_d^{SF} does not. Summary. The ⁶Li + ²⁰⁹Bi scattering at 29.9 MeV and 32.8

Summary. The ⁶Li + ²⁰⁹Bi scattering at 29.9 MeV and 32.8 MeV near the Coulomb barrier are well described by fourbody CDCC based on the $p + n + {}^{4}\text{He} + {}^{209}\text{Bi}$ model. This is the first application of four-body CDCC to ⁶Li scattering. In the ⁶Li scattering, *d*-breakup is strongly suppressed, sug-

- S. Funada, H. Kameyama, and Y. Sakuragi, Nucl. Phys. A 575, 93 (1994).
- [2] E. Hiyama and M. Kamimura, Nucl. Phys. A 588, c35 (1995).
- [3] T. Myo, K. Katō, S. Aoyama, and K. Ikeda, Phys. Rev. C 63, 054313 (2001).
- [4] A. Csótó, Phys. Rev. C 49, 3035 (1994).
- [5] K. Arai, Y. Suzuki, and K. Varga, Phys. Rev. C 51, 2488 (1995).
- [6] Y. Kikuchi, N. Kurihara, A. Wano, K. Katō, T. Myo, and M. Takashina, Phys. Rev. C 84, 064610 (2011).
- [7] M. Kamimura, M. Yahiro, Y. Iseri, Y. Sakuragi, H. Kameyama, and M. Kawai, Prog. Theor. Phys. Suppl. 89, 1 (1986).
- [8] N. Austern, Y. Iseri, M. Kamimura, M. Kawai, G. Rawitscher, and M. Yahiro, Phys. Rep. 154, 125 (1987).
- [9] M. Yahiro, K. Ogata, T. Matsumoto, and K. Minomo, arXiv:1203.5392 [nucl-th].
- [10] N. Austern, M. Yahiro, and M. Kawai, Phys. Rev. Lett. 64, 2649 (1989).
- [11] N. Austern, M. Kawai, and M. Yahiro, Phys. Rev. C 53, 314 (1996).
- [12] A. Deltuva, A. Moro, E. Cravo, F. Nunes, and A. Fonseca, Phys. Rev. C 76, 064602 (2007).
- [13] A. M. Moro, J. M. Arias, J. Gómez-Camacho, I. Martel, F. Pérez-Bernal, R. Crespo, and F. Nunes, Phys. Rev. C 65, 011602(R) (2001).
- [14] T. Matsumoto, T. Kamizato, K. Ogata, Y. Iseri, E. Hiyama, M. Kamimura, and M. Yahiro, Phys. Rev. C 68, 064607 (2003).
- [15] T. Matsumoto, E. Hiyama, K. Ogata, Y. Iseri, M. Kamimura, S. Chiba, and M. Yahiro, Phys. Rev. C 70, 061601(R) (2004).
- [16] T. Egami, K. Ogata, T. Matsumoto, Y. Iseri, M. Kamimura, and M. Yahiro, Phys. Rev. C 70, 047604 (2004).
- [17] M. Rodríguez-Gallardo, J. M. Arias, J. Gómez-Camacho, A. M. Moro, I. J. Thompson, and J. A. Tostevin, Phys. Rev. C 72, 024007 (2005).
- [18] A. M. Moro, F. Pérez-Bernal, J. M. Arias, and J. Gómez-Camacho, Phys. Rev. C 73, 044612 (2006).
- [19] T. Matsumoto, T. Egami, K. Ogata, Y. Iseri, M. Kamimura, and M. Yahiro, Phys. Rev. C 73, 051602(R) (2006).
- [20] M. Rodríguez-Gallardo, J. M. Arias, J. Gómez-Camacho, R. C.

gesting that the $d + {}^{4}\text{He} + {}^{209}\text{Bi}$ model becomes good, if the single-folding potential U_d^{SF} with no *d*-breakup is taken as an interaction between *d* and the target. For $d + {}^{209}\text{Bi}$ scattering at 12.8 MeV, meanwhile, *d*-breakup is significant, so that the deuteron optical potential U_d^{OP} includes *d*-breakup effects.

Four-body CDCC is applicable also for $n + {}^{6}\text{Li}$ scattering that is a key reaction in nuclear engineering. In the scattering, ${}^{6}\text{Li}$ breakup into $n + p + \alpha$ is considered to be not negligible for emitted neutron spectra [39]. We will discuss this point in a forthcoming paper.

The authors would like to thank Y. Watanabe, K. Ogata and K. Katō for helpful discussions. This work has been supported in part by the Grants-in-Aid for Scientific Research of Monbukagakusyou of Japan and JSPS.

Johnson, A. M. Moro, I. J. Thompson, and J. A. Tostevin, Phys. Rev. C 77, 064609 (2008).

- [21] A. M. Moro, J. M. Arias, J. Gómez-Camacho, and F. Pérez-Bernal, Phys. Rev. C 80, 054605 (2009).
- [22] M. Rodríguez-Gallardo, J. M. Arias, J. Gómez-Camacho, A. M. Moro, I. J. Thompson, and J. A. Tostevin, Phys. Rev. C 80, 051601(R) (2009).
- [23] T. Egami, T. Matsumoto, K. Ogata, and M. Yahiro, Prog. Theor. Phys. **121**, 789 (2009).
- [24] T. Matsumoto, T. Egami, K. Ogata, and M. Yahiro, Prog. Theor. Phys. **121**, 885 (2009).
- [25] T. Matsumoto, K. Katō, and M. Yahiro, Phys. Rev. C 82, 051602(R) (2010).
- [26] E. F. Aguilera et al., Phys. Rev. Lett. 84, 5058 (2000).
- [27] E. F. Aguilera et al., Phys. Rev. C 63, 061603 (2001).
- [28] N. Keeley, J. M. Cook, K. W. Kemper, B. T. Roeder, W. D. Weintraub, F. Maréchal, and K. Rusek, Phys. Rev. C 68, 054601 (2003).
- [29] K. Rusek, I. Martel, J. Gómez-Camacho, A. M. Moro, and R. Raabe, Phys. Rev. C 72, 037603 (2005).
- [30] A. R. Barnett and J. S. Lilley, Phys. Rev. C 9, 2010 (1974).
- [31] J. Annand, R. Finlay, and P. Dietrich, Nuclear Physics A 443, 249 (1985).
- [32] A. J. Koning and J. P. Delaroche, Nucl. Phys. A 713, 231 (2003).
- [33] S. Saito, Prog. THeor. Phys. 41, 705 (1969).
- [34] R. Machleidt, Adv. Nucl. Phys. 19, 189 (1989).
- [35] H. Kanada, T. Kaneko, S. Nagata, and M. Nomoto, Prog. Theor. Phys. 61, 1327 (1979).
- [36] R. A. D. Piyadasa, M. Yahiro, M. Kamimura, and M. Kawai, Progress of Theoretical Physics 81, 910 (1989).
- [37] Y. Sakuragi, M. Yahiro, and M. Kamimura.
- [38] A. Budzanowski, L. Freindl, K. Grotowski, M. Rzeszutko, M. Słapa, J. Szmider, and P. Hodgson, Nuclear Physics 49, 144 (1963).
- [39] T. Matsumoto, D. Ichinkhorloo, Y. Hirabayashi, K. Katō, and S. Chiba, Phys. Rev. C 83, 064611 (2011).