# The VMC Survey. V. First results for Classical Cepheids<sup>\*</sup>

V. Ripepi<sup>1</sup><sup>†</sup>, M. I. Moretti<sup>2,3</sup>, M. Marconi<sup>1</sup>, G. Clementini<sup>2</sup>, M-R. L. Cioni<sup>4,5</sup>, J. B. Marquette<sup>6</sup>, L. Girardi<sup>7</sup>, S. Rubele<sup>7</sup>, M.A.T. Groenewegen<sup>8</sup>, R. de Grijs<sup>9,10</sup>

B.K. Gibson<sup>11,12,13</sup>, J. M. Oliveira<sup>14</sup>, J. Th. van Loon<sup>14</sup>, J. P. Emerson<sup>15</sup> <sup>1</sup> INAF-Osservatorio Astronomico di Capodimonte, Via Moiariello 16, 80131, Naples, Italy

<sup>2</sup> INAF-Osservatorio Astronomico di Bologna, via Ranzani 1, Bologna, Italy

<sup>3</sup> University of Bologna, Department of Astronomy, via Ranzani 1, 40127, Bologna, Italy

University of Hertfordshire, Physics Astronomy and Mathematics, Hatfield AL10 9AB

University Observatory Munich, Scheinerstrasse 1, 81679 Munich, Germany; Research Fellow of the Alexander von Humboldt Foundation

UPMC-CNRS, UMR7095, Institut d'Astrophysique de Paris, F-75014, Paris, France

INAF-Osservatorio Astronomico di Padova, Vicolo dell'Osservatorio 5, 35122 Padova, Italy

Koninklijke Sterrenwacht van België, Ringlaan 3, 1180, Brussel, Belgium

Kavli Institute for Astronomy and Astrophysics, Peking University, Yi He Yuan Lu 5, Hai Dian District, Beijing 100871, China

<sup>10</sup> Department of Astronomy and Space Science, Kyung Hee University, Yongin-shi, 449-701, Kyungki-do, Republic of Korea

11 Jeremiah Horrocks Institute, University of Central Lancashire, Preston, PR1 2HE

12Department of Astronomy & Physics, Saint Mary's University, Halifax, Nova Scotia, B3H 3C3, Canada

Monash Centre for Astrophysics, School of Mathematical Sciences, Monash University, Clayton, VIC, 3800, Australia

Astrophysics Group, Lennard-Jones Laboratories, Keele University, Staffordshire ST5 5BG

Astronomy Unit, School of Physics & Astronomy, Queen Mary University of London, Mile End Road, London E1 4NS

#### ABSTRACT

The VISTA Magellanic Cloud (VMC, PI M.-R. L. Cioni) survey is collecting deep  $K_{\rm s}$ -band time-series photometry of the pulsating variable stars hosted by the system formed by the two Magellanic Clouds (MCs) and the Bridge connecting them. In this paper we present the first results for Classical Cepheids, from the VMC observations of two fields in the Large Magellanic Cloud (LMC), centred on the South Ecliptic Pole and the 30 Doradus star forming regions, respectively. The VMC  $K_{\rm s}$ -band light curves of the Cepheids are well sampled (12 epochs) and of excellent precision (typical errors of  $\sim 0.01$  mag). We were able to measure for the first time the  $K_{\rm s}$  magnitude of the faintest Classical Cepheids in the LMC ( $K_{\rm s} \sim 17.5$  mag), which are mostly pulsating in the First Overtone (FO) mode, and to obtain FO Period-Luminosity (PL), Period-Wesenheit (PW), and Period–Luminosity–Colour (PLC) relations, spanning the full period range from 0.25 to 6 day. Since the longest period Cepheid in our dataset has a variability period of 23 day, we have complemented our sample with literature data for brighter F Cepheids. On this basis we have built a PL relation in the  $K_s$  band that, for the first time, includes short period – hence low luminosity – pulsators, and spans the full range from 1.6 to 100 day in period. We also provide the first ever empirical PWand PLC relations using the  $(V-K_s)$  colour and time-series  $K_s$  photometry. The very small dispersion ( $\sim 0.07$  mag) of these relations makes them very well suited to study the three-dimensional (3D) geometry of the Magellanic system. The use of "direct" (parallax- and Baade–Wesselink- based) distance measurements to both Galactic and LMC Cepheids, allowed us to calibrate the zero points of the PL, PW, and PLCrelations obtained in this paper, and in turn to estimate an absolute distance modulus of  $(m - M)_0 = 18.46 \pm 0.03$  mag for the LMC. This result is in agreement with most of the latest literature determinations based on Classical Cepheids.

Key words: Stars: variables: Cepheids- galaxies: Magellanic Clouds - galaxies: distances and redshifts – surveys

# 2 V. Ripepi et al.

# 1 INTRODUCTION

The Magellanic Clouds (MCs) represent a benchmark for studies of stellar populations and galactic evolution (see e.g. Harris & Zaritsky 2004, 2009). The Milky Way-Magellanic Cloud system is the closest example of a complex ongoing galaxy interaction (see e.g. Putman et al. 1998; Muller et al. 2004; Stanimirović et al. 2004; Bekki & Chiba 2007). Having a metallicity lower than the Galaxy and hosting significantly younger populous clusters the MCs are also an important laboratory for testing the theory of stellar evolution (see e.g. Brocato et al. 2004; Neilson & Langer 2012).

Amongst extragalactic systems, the LMC represents the "first step" of the extragalactic distance scale, thus holding a key role for the definition of the entire cosmic distance ladder (see e.g. Walker 2012, and references therein). Indeed, the absolute calibration of extragalactic distances obtained by the Hubble Space Telescope (HST) Key project (Freedman et al. 2001) and the Supernovae Ia (SNIa) calibration team (see e.g. Saha et al. 2001) both rest upon an assumption of the distance to the LMC, and on the adoption of the V- and I-bands period-luminosity (PL) relations of Classical Cepheids in this galaxy. Any systematic effects in the distance to the LMC and/or in the slope of the Cepheid PL relations are expected to affect the final calibration of the cosmic distance scale and, in turn, the resulting estimate of the Hubble constant (see Marconi 2009; Bono et al. 2010; Walker 2012, and references therein).

The Classical Cepheid PL relations have been demonstrated by several authors to show a non negligible dependence on chemical composition (see e.g. Caputo, Marconi & Musella 2000;Romaniello et al. 2005,2008;Marconi 2009;Bono et al. 2010;Freedman & Madore 2011) with the effect being significantly reduced at near infrared (NIR) wavelenghts 1999;Caputo, Marconi & Musella (Bono et al. 2000:Marconi, Musella, & Fiorentino 2005; Marconi et al. 2010). The NIR bands are also less affected by reddening and, in these filters, the PL relations show a smaller intrinsic dispersion (see e.g. Madore & Freedman 1991; Caputo, Marconi & Musella 2000) and a much reduced nonlinearity (Bono et al. 1999; Caputo, Marconi & Musella 2000; Marconi 2009) than in the optical range. Furthermore, pulsation amplitudes are much smaller in the NIR than in the optical bands, thus accurate mean magnitudes can be derived from a small number of phase points along the pulsation cycle. NIR observations of Classical Cepheids, as well as of other pulsating stars (see, e.g., Moretti et al. 2012, hereinafter M12), over the whole Magellanic system, including the Bridge connecting the two Clouds, are one of the key objectives of the VISTA near-infrared  $YJK_s$ survey of the Magellanic system (VMC; Cioni et al. 2011, hereinafter Paper I). This ESO public survey is obtaining deep NIR imaging in the Y, J and  $K_s$  filters of a wide area across the Magellanic system, using the VIRCAM camera (Dalton et al. 2006) of the ESO VISTA telescope (Emerson, McPherson & Sutherland 2006). The main science goals of VMC are the determination of the spatially-resolved star-formation history (SFH) and the definition of the 3D structure of the whole Magellanic system. The observations are designed to reach  $K_{\rm s} \sim 20.3$ mag at Signal to Noise ratio (S/N)=10, in order to detect

sources encompassing most phases of stellar evolution: from the main-sequence, to subgiants, upper and lower red giant branch (RGB) stars, red clump stars, RR Lyrae and Cepheid variables, asymptotic giant branch (AGB) stars, post-AGB stars, planetary nebulae (PNe), supernova remnants (SNRs), etc. These different stellar populations will enable the study of age and metallicity evolution within the whole MC system.

In this paper we present results for the Classical Cepheids contained in the first two "tiles" completely observed (the whole 12–epoch time series) by the VMC survey, namely tiles 8\_8 and 6\_6. Some preliminary results from the analysis of the Classical Cepheids in these two tiles were published in Ripepi et al. (2012). Tile 8\_8 is of particular interest, as it covers the South Ecliptic Pole (hereinafter SEP) region that the Gaia astrometric satellite (Lindegren & Perryman 1996; Lindegren 2010) will repeatedly observe for calibration purposes at the start of the mission, just after launch in Spring 2013. It is a tile that lies in an uncrowded, peripheral area of the LMC. Tile 6\_6 is centred instead on the well known 30 Doradus (hereinafter 30 Dor) star forming region. It lies in the central part of the LMC and is a very crowded area.

The VMC data for the SEP and 30 Dor Classical Cepheids are presented in Section 2. The  $K_s PL$ , PW, and PLC relations derived from Fundamental (F) and First Overtone (FO) Classical Cepheids in these two LMC regions are discussed in Sections 3 and 4. The zero-point calibrations of the PL, PW, and PLC relations based on a number of different methods are presented in Section 5. Our final estimate of the distance to the LMC based on the 30 Dor and SEP Classical Cepheids is discussed in Section 6. Finally, a summary of the main results is presented in Section 7.

## 2 THE VMC DATA FOR THE VARIABLE STARS

The VMC observing strategy is described in detail in Paper I. The data acquisition procedures specifically applied to the variable stars, the cross-matching between the VMC and existing optical catalogues for the variable stars, and the derivation of the information needed for their analysis are extensively discussed in M12. The interested reader is referred to these two papers for more details. Here, we briefly recall the main steps of the procedures applied to obtain the  $K_{\rm s}$  light curves and  $\langle K_{\rm s} \rangle$  average magnitudes for the Classical Cepheids in the 30 Dor and SEP fields.

In order to obtain well sampled light curves, the VMC  $K_{\rm s}$ -band time series observations were scheduled into 12 separate epochs distributed over ideally several consecutive months. The VMC data, processed through the pipeline (Irwin et al. 2004) of the VISTA Data Flow System (VDFS, Emerson et al. 2004), were retrieved from the VISTA Science Archive (VSA, Cross et al. 2012)<sup>1</sup>. For our analysis we used the v20110909 VMC release "pawprints" (6 "pawprints" form a "tile", see Paper I and M12). Since usually a variable star is observed in two or three not necessarily

<sup>&</sup>lt;sup>1</sup> http://horus.roe.ac.uk/vsa/

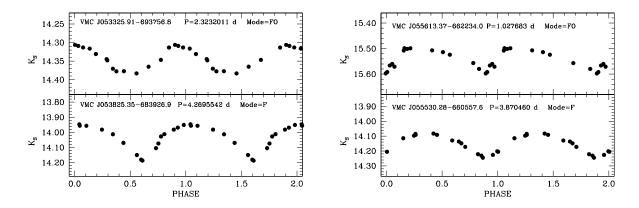


Figure 1. Examples of light curves for Cepheids in the 30 Dor (left panels) and SEP (right panels) fields, respectively. Errors of the single-epoch data are of the same size as the data points. Periods are from the OGLE-III survey for the 30 Dor Cepheids (Soszyński et al. 2008, 2009), and from the EROS-2 survey for the SEP variables (Marquette et al. 2009).

consecutive pawprints, we first calculated a weighted average of the pawprints'  $K_{\rm s}$  magnitudes to obtain the "tile"  $K_{\rm s}$ , which then represented one epoch of data. During this process particular care was devoted to the determination of a proper Heliocentric Julian Day (HJD) for the  $K_{\rm s}$  value of each "tile" per epoch (see M12, for details).

The second phase of the "Expérience pour la Recherche d'Objets Sombres" (EROS-2; Tisserand et al. 2007) is, at present, the largest optical<sup>2</sup> survey covering a large fraction of the LMC, and reaching out to peripheral areas such as the SEP region (see Fig. 4 of M12). The 30 Dor field is covered, instead, by both the EROS-2 and the third phase of the "Optical Gravitational Lensing Experiment" (OGLE-III; Soszyński et al. 2008, 2009) survey. For our analysis we used identification, pulsation period, and optical-band light curves from the EROS-2 photometric archive for the Classical Cepheids contained in the SEP; however, we opted to use the OGLE-III information, which is available in standard Johnson-Cousins V, I bands, for the 30 Dor Cepheids.

As a result of the matching procedure between the VMC and the optical surveys' catalogues we found 11 Classical Cepheids (of which 8 are FO and 3 are F pulsators) in the SEP field, and 323 in the 30 Dor region (of which 161 pulsate in the F mode, 139 pulsate in the FO, whereas 8 and 15 objects are mixed mode F/FO and  $FO/SO^3$ , respectively). The very small number of Cepheids in the SEP field may give rise to concerns about the completeness of the SEP sample. Indeed, we checked whether new Cepheids could be identified from the VMC data alone, however 12 epochs do not seem to be sufficient and the variability flag of the VSA (Cross et al. 2009) does not yet appear reliable enough for this purpose. On the other hand, this small number seems to be consistent with the very peripheral location of the SEP region, which is very far from the LMC bar, where most of the Classical Cepheids are located. There are 324 Classical Cepheids in the OGLE-III catalogue of the 30 Dor tile, of

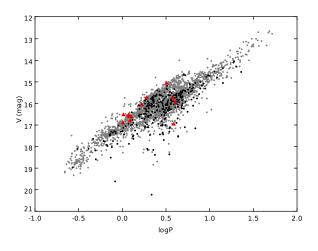


Figure 2. Period range covered by the SEP (red filled triangles) and 30 Dor (black filled circles) Classical Cepheids, over the full range of periods spanned by the LMC Classical Cepheids (grey filled circles), according to the OGLE-III catalogue (Soszyński et al. 2008, 2009). In this figure and in the following ones, the periods are in day unit.

which we recovered 323. Thus in this field we are 99.7%complete.

Time-series  $K_{\rm s}$  photometry for these variables is provided in Table 1, which is published in its entirety in the on-line version of the paper.

Our  $K_{\rm s}$  photometry is in the VISTA system, which is tied to the 2MASS photometry, with the difference in  $K_{\rm s}$  magnitude only mildly depending on the  $(J - K_{\rm s})$ colour. Indeed, the empirical results available to date<sup>4</sup> show that:  $(J - K_s)(2MASS) = 1.081(J - K_s)(VISTA)$  and  $K_{\rm s}(2{\rm MASS}) = K_{\rm s}({\rm VISTA}) - 0.011(J - K_{\rm s})({\rm VISTA})$ . In the absence of a complete light curve in J (only very few phase points are available in this passband), this correction might

<sup>&</sup>lt;sup>2</sup> The EROS-2 *blue* channel (420-720 nm) overlaps with the V and R standard bands, and the red channel (620-920 nm) roughly matches the mean wavelength of the Cousins I band (Tisserand et al. 2007)

<sup>&</sup>lt;sup>3</sup> SO means Second Overtone pulsator

<sup>&</sup>lt;sup>4</sup> http://casu.ast.cam.ac.uk/surveysprojects/vista/technical/photometric-properties

**Table 1.** Sample time-series photometry for the Cepheid VMCJ053048.71-694848.0 in the 30 Dor field.

HJD-2400000	$K_{\rm s}$	$\mathrm{err}_{K_{\mathrm{S}}}$
55140.75594 55141.77415 55143.74588 55147.79060 55152.80550 55155.72048 55161.83663 55164.77643	$\begin{array}{c} 14.347\\ 14.477\\ 14.310\\ 14.394\\ 14.288\\ 14.285\\ 14.336\\ 14.473\\ \end{array}$	0.007 0.007 0.006 0.006 0.007 0.007 0.007
55172.74263 55191.73701 55209.66414 55227.56999 55246.58263 55266.51279 55510.79965	$\begin{array}{c} 14.291 \\ 14.280 \\ 14.425 \\ 14.263 \\ 14.275 \\ 14.277 \\ 14.398 \end{array}$	$\begin{array}{c} 0.006\\ 0.006\\ 0.007\\ 0.006\\ 0.006\\ 0.006\\ 0.007\\ \end{array}$

Table 1 is published in its entirety only in the electronic edition of the journal. A portion is shown here for guidance regarding its form and content.

introduce errors larger than the correction itself. Indeed, for the typical  $(J-K_s)$  colour of Classical Cepheids with periods shorter than 20–30 d  $(J - K_s \sim 0.3-0.4 \text{ mag})$ , the correction is of on the order of 3-4 mmag, hence, for Cepheids, to a very good approximation, the VISTA system reproduces well the 2MASS one at  $K_s$ . Furthermore, this error for the Cepheids is much smaller than the typical uncertainties of the *PL*, *PW* and *PLC* relations (see next sections).

The periods available from the EROS-2 and OGLE-III catalogues were used to fold the  $K_{\rm s}$ -band light curves produced by the VMC observations of the SEP and 30 Dor variables, respectively. Examples of the VMC  $K_{\rm s}$ -band light curves of the Cepheids in the 30 Dor and SEP regions are shown in Fig. 1 (see also Ripepi et al. 2012, for additional examples). The light curves are very well sampled and nicely shaped. Intensity-averaged  $\langle K_s \rangle$  magnitudes were derived from the light curves simply using custom software written in C, that performs a spline interpolation to the data. Final  $\langle K_s \rangle$  magnitudes are provided in Table 2 and 3 for the 30 Dor and SEP Classical Cepheids, respectively, along with the stars main characteristics: VMC Id, coordinates, pulsation mode,  $\langle V \rangle$  and  $\langle I \rangle$  (for the 30 Dor Cepheids only) intensity-averaged magnitudes, period,  $K_{\rm s}$ -band amplitude and individual E(V-I) reddenings (for the 30 Dor Cepheids only. See next section). The predominance of FO (8) with respect to F (4) pulsators, as well as the lack of Cepheids with periods longer than 4 d in the SEP field are both remarkable. This might be related to the specific star formation history in the SEP region (see M12 for details).

In the VMC data a significant departure from linearity due to saturation starts around  $K_{\rm s} \sim 11.5$  mag, the actual value depending on seeing, airmass etc. (see Paper I). This limits the Cepheids that can be analyzed on the basis of the VMC data to variables with pulsation period shorter than 20–30 day. The longest period Classical Cepheids analyzed in the present paper has a variability period of 23 day. However, this threshold was mainly set by the lack of longer period pulsators in the OGLE-III and EROS-2 catalogs for the 30 Dor and SEP fields, rather than by the VMC saturation limit.

Figure 2 shows the period range covered by the SEP

(red filled triangles) and 30 Dor (black filled circles) Classical Cepheids, over the full range of periods spanned by the LMC Cepheids (grey filled circles), according to the OGLE-III catalogue (Soszyński et al. 2008). The variables in the SEP and 30 Dor fields appear to sample very well the full distribution of LMC Cepheids with periods shorter than 20–30 day, thus ensuring a large significance of the *PL*, *PW* and *PLC* relations presented in the present study, that were extended beyond the period limit of 20–30 day set by the saturation threshold of the VMC  $K_s$  exposures by complementing the SEP and 30 Dor samples with Classical Cepheids exceeding the 10 d period from Persson et al. (2004, see Section 3).

## 3 CLASSICAL CEPHEIDS IN THE 30 DOR FIELD

The PLK relations of the 172 F and 154 FO<sup>5</sup> Classical Cepheids in the 30 Dor field are shown in Fig. 3. In order to extend the period coverage beyond the limit of 23 day set by the longest period pulsator in our sample, we have complemented our data with the sample of Persson et al. (2004) which includes 84 F-mode Cepheids with periods mainly ranging between 10 and 100 day. To merge the two samples we first transformed Persson et al.'s original photometry from the Las Campanas Observatory (LCO) to the 2MASS system using the relations of Carpenter (2001). These data are shown as blue filled circles in Fig. 3. Inspection of this figure (or equivalently Fig. 4 or Fig. 5) and the straight line fits to the two sets of data shows no obvious discontinuity between the data, indicating that our approximation  $K_{\rm s}({\rm VISTA}) \approx K_{\rm s}({\rm 2MASS})$  does not introduce a significant error.

To account for the variable reddening which characterizes the 30 Dor field, we adopted the recent evaluations by Haschke, Grebel & Duffau (2011) (reported in column 11 of Table 2), while to correct the Persson et al. (2004) dataset we adopted the reddening values provided by the authors. We have verified that the two reddening systems are consistent with each other within a few hundredths of a mag, and that there is no trend with period.

Finally, we performed least-squares fits to the data of F- and FO-mode variables separately, adopting an equation of the form  $K_s^0 = \alpha + \beta \log P$ . The coefficients derived from the fits are provided in the first portion of Table 4.

In addition to the PL relation in the  $K_s$  band we can consider the PW and PLC relations. The advantages of using these relations in place of a widely PL relation been simple have discussed the literature (see Sandage & Tammann  $_{in}$ e.g. 1982; 1968; Madore Sandage, Tammann & Reindl 2009;Caputo, Marconi & Musella 2000;Marconi, Musella, & Fiorentino 2005; Bono et al. 2008, 2010; Ngeow & Kanbur 2005; Ngeow 2012). These relations include a colour term with a coefficient that, in the case of the PLC relations, takes into account the colour distribution of the variable stars within the instability strip, whereas in the case of the Wesenheit functions it corresponds to the ratio between total to selective extinction in

<sup>&</sup>lt;sup>5</sup> Double mode pulsators F/FO and FO/SO were included in the F and FO samples, respectively.

**Table 2.** Results for Classical Cepheids in the 30 Dor field. M: Pulsation Mode. The complete table is available in electronic form only. An "a" in the last column means that the star was not used to derive the *PL*, *PW* and *PLC* relations.

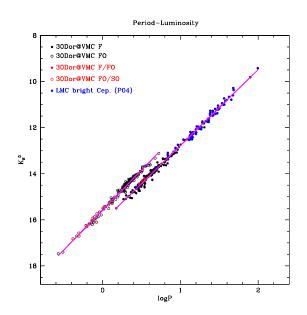
ID	RA J2000	Dec J2000	М	$\langle I \rangle$ mag	$\langle V \rangle$ mag	Period d	$\langle K_{\rm s} \rangle$ mag	$A(K_{ m s})$ mag	$\sigma_{\langle K_{\rm S} \rangle} \ { m mag}$	E(V - I) mag	Notes
VMC J053048.71-694848.0	82.70296	-69.81333	F	15.354	16.105	3.240862	14.353	0.22	0.006	0.08	
/MC J053059.48-693531.2	82.74783	-69.59200	F	14.890	15.693	4.656827	13.917	0.22	0.008	0.09	
VMC J053100.91-694532.4	82.75379	-69.75900	F	14.724	15.453	4.874545	13.775	0.23	0.004	0.08	
VMC J053101.03-690630.3	82.75429	-69.10842	$\mathbf{F}$	15.779	16.722	3.130618	14.589	0.12	0.007	0.12	
VMC J053101.70-690621.5	82.75708	-69.10597	F	15.993	17.003	2.908321	14.694	0.20	0.010	0.12	
VMC J053102.99-693207.2	82.76246	-69.53533	F	14.816	15.547	4.641402	13.957	0.25	0.009	0.09	
VMC J053112.67-700427.3	82.80279	-70.07425	F	14.949	15.679	4.226975	14.041	0.22	0.008	0.02	
VMC J053117.49-695428.3	82.82287	-69.90786	F	14.357	15.133	5.976499	13.388	0.21	0.004	0.10	
VMC J053118.30-693626.4	82.82625	-69.60733	F	14.875	15.716	4.83438	13.833	0.14	0.008	0.10	
VMC J053122.41-695323.0	82.84337	-69.88972	F	15.058	15.643	3.408864	14.120	0.19	0.009	0.10	

Table 3. Results for Classical Cepheids in the SEP field.

ID	RA J2000	DEC J2000	М	$\langle V \rangle$ mag	Period d	$\langle K_{ m s}  angle \mbox{mag}$	$A(K_{ m s})$ mag	$\sigma_{\langle K_{ m S}  angle} \ { m mag}$
VMC J055635.76-654742.2	89.14900	-65.79506	FO	16.596	1.188733	15.264	0.09	0.0037
VMC J055711.13-655116.1	89.29636	-65.85448	FO	16.561	1.044436	15.284	0.10	0.0040
VMC J055638.33-660302.5	89.15971	-66.05070	FO	16.640	1.214786	15.338	0.08	0.0040
VMC J055530.28-660557.6	88.87615	-66.09933	F	15.785	3.870460	14.145	0.15	0.0062
VMC J055613.37-662234.0	89.05570	-66.37611	FO	16.944	1.027683	15.533	0.10	0.0060
VMC J060325.16-663124.5	90.85483	-66.52348	FO	16.677	1.277076	15.224	0.14	0.0154
VMC J060318.77-665244.3	90.82822	-66.87896	FO	15.096	3.227865	13.631	0.09	0.0045
VMC J060117.35-665319.9	90.32228	-66.88885	F	15.986	4.085779	13.900	0.03	0.0070
VMC J055922.13-665709.6	89.84220	-66.95267	FO	16.100	1.683674	14.788	0.11	0.0032
VMC J055535.43-670217.4	88.89761	-67.03818	F	17.009	3.902331	14.130	0.02	0.0079
VMC J055942.93-670346.8	89.92889	-67.06300	FO	15.767	1.907595	14.515	0.09	0.0023

the filter pair (Madore 1982; Caputo, Marconi & Musella 2000), thus making the Wesenheit relations reddening free. We emphasize that these tools are particularly suited to studying the 3D structure of the Magellanic system, as they have much smaller dispersions than a simple PL relation (Caputo, Marconi & Musella 2000; Marconi, Musella, & Fiorentino 2005; Bono et al. 2010). The PW and PLC relations are usually calculated using the (V - I) colour. However, given the data available to us we have built our relations using the  $V - K_{\rm s}$  colour. As far as we know, this is the first empirical PW relation using such a colour. Following Cardelli, Clayton & Mathis (1989) the Wesenheit function is defined as  $W(V, K_s) = K_s - 0.13(V - K_s)$  which is correlated with the logarithm of the period according to a linear relation of the form  $W(V, K_s) = \alpha + \beta \log P$ . Similarly, we adopt a PLC relation of the form  $K^0_{\rm s}=\alpha+\beta$ log  $P + \gamma (V - K_s)_0$ . The coefficients of the relations derived with this procedure are provided in the middle and lower portions of Table 4. The relations are shown in Figs. 4 and 5, respectively.

We point out that in deriving the above relations we decided to not apply any corrections for the inclination of the LMC disc to Persson et al. (2004)'s and our 30 Dor Cepheids, since our attempt to calculate, e.g., the PW relation after de-projecting both Cepheid samples with the widely adopted van der Marel & Cioni (2001) or van der Marel et al. (2001) model parameters resulted in an

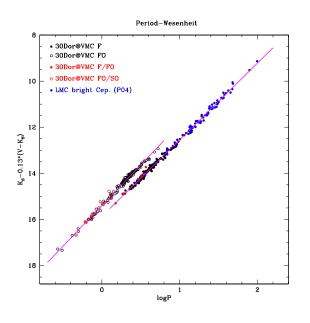


**Figure 3.**  $K_{\rm s}$ -band *PL* relation for Cepheids in the 30 Dor field. Black open and filled circles show FO- and F-mode pulsators, respectively. Blue filled circles show the F-mode Cepheid sample of Persson et al. (2004). The solid lines are the result of the least square fits to the data (see text for details).

# 6 V. Ripepi et al.

**Table 4.** *PL*, *PW* and *PLC* relations for F and FO Classical Cepheids. The Wesenheit function is defined as:  $W(V, K_s) = K_s - 0.13(V - K_s)$ .

mode	α	$\sigma_{lpha}$	β	$\sigma_{eta}$	$\gamma$	$\sigma_{\gamma}$	r.m.s.					
	$K_{\rm s}^0 = \alpha + \beta  \log P$											
F FO	$16.070 \\ 15.580$	$\begin{array}{c} 0.017\\ 0.012\end{array}$	-3.295 -3.471	$\begin{array}{c} 0.018\\ 0.035\end{array}$			$0.102 \\ 0.099$					
	$W(V, K_{\rm s}) = \alpha + \beta  \log P$											
F FO	$15.870 \\ 15.400$	$\begin{array}{c} 0.013\\ 0.008\end{array}$	-3.325 -3.530	$\begin{array}{c} 0.014\\ 0.025\end{array}$			$0.078 \\ 0.070$					
	$K_{\rm s}^0 = \alpha + \beta  \log P + \gamma (V - K_{\rm s})_0$											
F FO	$15.740 \\ 15.355$	$0.073 \\ 0.070$	-3.346 -3.545	$0.013 \\ 0.026$	$\begin{array}{c} 0.216\\ 0.163\end{array}$	$\begin{array}{c} 0.014\\ 0.014\end{array}$	$0.073 \\ 0.070$					



**Figure 4.** PW relation for Cepheids in the 30 Dor field. Symbols are as in Fig. 3

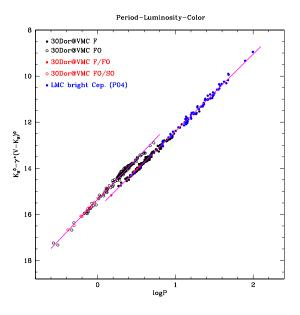


Figure 5. *PLC* relation for Cepheids in the 30 Dor field. Symbols are as in Fig. 3.

Table 4 can be safely applied to estimate the distance to the LMC barycentre.

We can now compare our results with previous studies. The literature values for the coefficients of the PL, PW, and PLC relations are summarized in Table 5. The first four rows in the table report the empirical results for the  $PLK_s$  relation of F pulsators by Groenewegen (2000); Persson et al. (2004); Testa et al. (2007); Storm et al. (2011b), while the fifth row shows the theoretical results by Caputo, Marconi & Musella (2000). Similarly, rows 6-7 display the empirical results by Groenewegen (2000) and the semi-empirical results by Bono et al. (2002), for FO pulsators. A comparison between Tables 4 and 5 reveals that for the  $PLK_s$  relation of the F-mode pulsators,

increased r.m.s. dispersion of the relation. This is likely because current model uncertainties introduce errors of comparable size as the corrections themselves. In our particular case, as Persson et al. (2004)'s Cepheids are spatially well distributed over the whole LMC, their use should not introduce any systematics on the distance to the LMC barycentre. On the other hand, according to the aforementioned LMC disc models, the 30 Dor field is displaced off the LMC barycentre by, on average, only ~0.02 mag (see also Table 3 in Rubele et al. 2012, who performed similar calculations using the comparison between observed and simulated CMDs). Such an effect is much smaller than the intrinsic scatter of the PW relations. We therefore believe that the relations in

there is general agreement within the errors between our results and Groenewegen (2000); Persson et al. (2004); Storm et al. (2011b) (only slope for the latter because the zero point is given in absolute magnitude). Only marginal agreement is found instead with Testa et al. (2007), whose results are based on the Persson et al. (2004) sample complemented at shorter periods by Cepheids belonging to the LMC clusters NGC1866 and NGC2031. This is likely due to the significantly larger sample, both at short and medium periods, presented in the present paper. As for the comparison with theory, we find that there is a satisfactory agreement between our slope and the slope predicted by pulsation models for the LMC's chemical composition (Caputo, Marconi & Musella 2000). The errors in the coefficients of our  $PLK_s$  relation are shorter than in previous studies. This is a result of the large range in period spanned by the Cepheids in our sample, including for the first time a significant number of objects with NIR photometry and periods shorter than 5 day, and the very good sampling of our multi-epoch  $K_{\rm s}$  light curves. In the case of the FO pulsators the agreement with Groenewegen (2000) is less satisfactory than for the F-mode Cepheids. This may be due to the advantage of the deeper magnitude limit achieved by the VMC survey, which allowed us to reach the fainter FO Cepheids populating the short-period tail of the  $PLK_s$  relation, along with the much better sampling of our  $K_{\rm s}$  light curves. The Groenewegen (2000) relations rely in fact on 2MASS and DENIS single epoch NIR data, thus the Cepheid's mean magnitude is, in principle, less well determined increasing, in turn, the r.m.s. of the  $PLK_s$  relation. This is a natural consequence of studying Cepheids in the NIR using only single epoch data.

Since there are no empirical PW and PLC relations in  $K_s$  available in the literature we can only compare our relations with the theoretical results by Caputo, Marconi & Musella (2000). The slope of our  $W(V, K_s)$  relation is in agreement with the theoretical value, while a significant discrepancy is found in the case of the PLC relation (see Table 5). This discrepancy could be due, at least in part, to uncertainties affecting the  $(V - K_s)$ -temperature transformations that might overestimate the coefficient of the predicted colour term and, in turn, the linear regression of the corrected magnitude versus period. This effect is expected to be mitigated in the Wesenheit approach thanks to the adoption of the same colour coefficient (in the empirical and theoretical relations) set by Cardelli's law.

Finally, we note that no statistically significant evidence is found for the PL discontinuity around 10 day claimed by several authors. Ngeow et al. (2005) performed a statistical study of the LMC Cepheid sample obtained from the MACHO database and found that the observed behaviour in the period-magnitude diagrams is best reproduced by two linear relations, with a break at 10 day. A similar deviation from linearity is predicted by nonlinear convective pulsation models (see e.g. Caputo, Marconi & Musella 2000; Fiorentino et al. 2002; Marconi, Musella, & Fiorentino 2005; Marconi et al. 2010), which also suggest a quadratic form of the PL relations, particularly in the optical bands. However, all

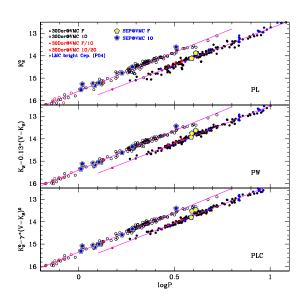


Figure 6. Classical Cepheids (blue and yellow pentagons for F and FO pulsators, respectively) in the SEP field overplotted on the PL, PW and PLC relationships defined by the 30 Dor Cepheids.

these authors predict that the NIR PL and PW relations are well approximated by linear relations (see also Ngeow, Kanbur & Nanthakumar 2008), as we confirm with the present study.

#### 4 CLASSICAL CEPHEIDS IN THE SEP FIELD

The number of SEP Cepheids is too small (11 objects, see Table 3) to define independent PL, PW, and PLC relations. We did not attempt to re-calculate the relations but simply compared the SEP Cepheids with those obtained from the 30 Dor variables. This is done in Fig. 6, where for the SEP Cepheids we have adopted the reddening value E(B-V)=0.06 mag from Rubele et al.  $(2012)^6$ .

The SEP variables overlap well with the 30 Dor Cepheids in all panels of the figure. However, there are a few exceptions: stars VMC J055711.13-655116.1, VMC J055638.33-660302.5, VMC J055613.37-662234.0 and VMC J055922.13-665709.6 deviate by more than  $2\sigma$  from the *PL*, *PW* and *PLC* relations obtained in the 30 Dor field, and appear to be closer to us by a few kpc. Indeed, from the analysis of the CMD data Rubele et al. (2012) find the SEP field to be located on average 0.05 mag closer to us than the 30 Dor region, which is fully consistent with the results we find here from the Cepheids.

 $<sup>^6\,</sup>$  No evaluation of the SEP field reddening is available from the Haschke, Grebel & Duffau (2011) study.

mode	$\alpha$	$\sigma_{lpha}$	$\beta$	$\sigma_{eta}$	$\gamma$	$\sigma_{\gamma}$	r.m.s.	source
					$K_{s}$	$a_{s}^{0} = \alpha + \beta$	$\log P$	
F	16.032	0.025	-3.246	0.036			0.168	Groenewegen (2000) <sup>(a)</sup>
F	16.051	0.05	-3.281	0.040			0.108	Persson et al. $(2004)^{(b)}$
$\mathbf{F}$	15.945	0.040	-3.19	0.040				Testa et al. $(2007)^{(b)}$
$\mathbf{F}$	-2.36	0.04	-3.28	0.09			0.21	Storm et al. $(2011b)$ <sup>(c)</sup>
$\mathbf{F}$	-2.65	0.01	-3.23	0.01			0.07	Caputo, Marconi & Musella (2000) <sup>(d)</sup>
FO	15.533	0.032	-3.381	0.076			0.137	Groenewegen $(2000)$ <sup>(a)</sup>
FO	15.62	0.13	-3.57	0.03			0.14	Bono et al. $(2002)^{(a)}$
					W(V, I)	$K_{\rm s}) = \alpha$	$\alpha + \beta \log l$	0
F	-2.92	0.09	-3.21	0.04			0.09	Caputo, Marconi & Musella (2000)
				$K_{\rm s}^0$	$= \alpha +$	$\beta \log P$	$+\gamma(V - $	$(K_{\rm s})_0$
F	-3.37	0.04	-3.60	0.03	0.61	0.03	0.03	Caputo, Marconi & Musella (2000)

Table 5. Literature values for the coefficients of the *PL*, *PW* and *PLC* relations, for F and FO Classical Cepheids. The Wesenheit function is defined as:  $W(V, K_s) = K_s - 0.13(V - K_s)$ . Note that the photometry of previous studies was converted to the 2MASS system, for consistency with our results (see Section 2).

<sup>(a)</sup> data in the CIT system:  $K_s(2MASS) = K(CIT) - 0.024$  (Carpenter 2001)

<sup>(b)</sup> data in the LCO system:  $K_s(2MASS) = K_s(LCO) - 0.01$  (Carpenter 2001)

<sup>(c)</sup> data in the SAAO system:  $K_s(2MASS) = K(SAAO) + 0.02(J - K)(SAAO) - 0.025$  (Carpenter 2001)

<sup>(d)</sup> models transformed to the Johnson system: for Cepheids  $K(Johnson) \approx K(SAAO)$  (Bessell & Brett 1988)

## 5 CALIBRATION OF THE PL, PW AND PLC ZERO POINTS

Our main goal is to use the Classical Cepheids observed by the VMC (along with the RR Lyrae stars, M12) to trace the 3D geometry of the Magellanic system. However, this analysis would be premature with the few VMC tiles observed so far. Still, we can use the PL, PW and PLC relations derived in the previous section to estimate an absolute distance to the LMC, but first need to calibrate their zero points. In the following we shall use mainly the PW and PLC relations, as they appear to be less dispersed than the PL relation, and derive zero point estimates, adopting for the first time the  $V, (V - K_s)$  combination, and two "direct techniques": the trigonometric parallaxes of Galactic Cepheids, and the Baade-Wesselink method directly applied to LMC Cepheids.

## 5.1 Zero points from the parallax of Galactic Cepheids

Accurate parallaxes for Galactic Cepheids are available for fewer than 20 objects, from observations with the Hipparcos satellite (van Leeuwen et al. 2007), and the HST (Benedict et al. 2007). To use these data for our purpose, we had to: i) derive the K-band PL relation, and, for the first time, the  $V, (V - K_s)$ - PW and PLC relations for these Cepheids; ii) apply them to our sample taking into account that possible differences may exist in the slopes and zero points, due to metallicity effects.

From the van Leeuwen et al. (2007) and Benedict et al. (2007) samples we only retained stars with the most accurate parallax ( $\delta \pi/\pi \leq 0.2$ ). For 10 stars in common be-

tween the two sets we computed weighted averages of the parallaxes. Photometric data (including K-band photometry, transformed to the 2MASS  $K_{\rm s}$  system according to Carpenter 2001) and individual reddening values for these stars were taken from Fouqué et al. (2007), while for the Lutz-Kelker corrections we followed Benedict et al. (2007). We then computed the PL, PW and PLC relations, by excluding from the fit the most deviating stars:  $\alpha$  UMi and S Mus. This left us with a total number of 13 Galactic Cepheids. Their list is provided in Table 6. Inclusion in the fit of the three suspected FO stars (see Table 6) did not change the results significantly, hence we kept these stars to increase the statistics. We also kept all binary objects (see Table 6). Excluding them would considerably reduce the statistical significance of our results. This limitation, due to the paucity of trigonometric parallaxes for Cepheids, will be directly addressed when the astrometric satellite Gaia is launched and goes into operation in 2013. We first calculated the regressions leaving all parameters free to vary. The colour term in the PLC relation turned out to be insignificant, thus the PL and PLC relationships are identical and equal to:  $K_S^0 = -2.44 \pm 0.12 - (3.20 \pm 0.14)\log P$ . Similarly, for the Wesenheit function we have:  $W(V, K_s) =$  $-2.61\pm0.12-(3.28\pm0.13)\log P$ . Although rather uncertain, the slopes of these relations are in good agreement with our results from the 30 Dor Cepheids, within the errors. We thus adopted our slopes from the 30 Dor Cepheids for the PL and PW relations to derive the following weighted-average zero points of the parallax-based relations:

 $K_{\rm s}^0({\rm F}) = -2.40 \pm 0.05 - (3.295 \pm 0.018)\log P$  (1)

$$W(V, K_{\rm s})({\rm F}) = -2.57 \pm 0.05 - (3.325 \pm 0.014)\log P$$
 (2)

**Table 6.** Galactic Cepheids with know parallax, used to calibrate the *PL*, *PW* and *PLC* relations. The column named "LK" gives the Lutz-Kelker corrections applied in this work. An "FO" in the notes means that the star is a suspect first overtone, according to the compilation by Fernie et al. (1995). "O", "B" and "V" mean that the star is a binary with known orbital elements, spectroscopic and visual, respectively; a ":" means that confirmation is needed. After Szabados (2003).

ID	$\pi$	$\sigma_{\pi}_{\prime\prime}$	$\log P$ d	$\langle V \rangle$ mag	$\langle K \rangle$ mag	E(B-V) mag	LK mag	note
SU Cas	2.57	0.33	0.440	5.9700	4.1062	0.2590	-0.1649	FO, O
$\beta$ Dor	3.26	0.14	0.993	3.7570	1.9430	0.0520	-0.0184	
RT Aur	2.40	0.19	0.572	5.4480	3.8962	0.0590	-0.0627	B:
$\zeta$ Gem	2.74	0.12	1.006	3.9150	2.1145	0.0140	-0.0192	V
$\ell  \operatorname{Car}$	2.03	0.16	1.551	3.6980	1.0788	0.1470	-0.0621	
BG Cru	2.23	0.30	0.678	5.4590	3.8704	0.1320	-0.1810	FO, B
X Sgr	3.17	0.14	0.846	4.5640	2.5033	0.2370	-0.0195	0
W Sgr	2.30	0.19	0.880	4.6700	2.8101	0.1080	-0.0682	0
Y Sgr	2.13	0.29	0.761	5.7450	3.5695	0.1910	-0.1854	в
FF Aql	2.64	0.16	0.650	5.3730	3.4706	0.1960	-0.0367	0
T Vul	2.06	0.22	0.647	5.7530	4.1814	0.0640	-0.1141	в
DT Cyg	2.19	0.33	0.550	5.7750	4.4109	0.0420	-0.2271	FO
$\delta$ Cep	3.71	0.12	0.730	3.9530	2.3037	0.0750	-0.0105	V

where the error on the zero point is the standard deviation of the mean. Similarly, by adopting our values of  $0.216 \pm 0.014$  and  $-3.346 \pm 0.013$  for the period and colour coefficients of the *PLC* relation, we obtained:

$$K_{\rm s}^{0} = -2.69 \pm 0.05 - (3.346 \pm 0.013) \log P + (0.216 \pm 0.014) (V - K_{\rm s})_{0}$$
(3)

Here, the errors on the zero point estimates include the contribution of the systematic uncertainty due to the adoption of the same slope for Galactic and LMC Cepheids according to the model predictions by Caputo, Marconi & Musella (2000). The *PL*, *PW* and *PLC* relations obtained with this procedure are shown in Fig. 7. By comparing Eqs. 2 and 3 with the results in Table 4, we obtain distance moduli of the LMC, based on the F-mode Cepheids, of:  $(m - M)_0^{\text{TRIG}}(PW) = 18.44 \pm 0.05$  mag, and  $(m - M)_0^{\text{TRIG}}(PLC) = 18.43 \pm 0.05$  mag, respectively.

#### 5.2 Zero points from the Baade-Wesselink method

#### 5.2.1 Infrared Surface Brightness (IRSB) formulation

Recently, Storm et al. (2011a,b) published individual distances to Galactic and LMC Cepheids (36 objects in the LMC), based on application of the IRSB modification of the Baade-Wesselink technique (see e.g. Gieren, Fouqué & Gomez 2007, and references therein) to a sample of Galactic and LMC Cepheids and a new evaluation of the projection factor (p-factor) that transforms the observed radial velocity into pulsation velocity. We have used their absolute magnitudes in  $K^7$  and V to calibrate the zero points of the *PL*, *PW* and *PLC* relations. As done with the Galactic Cepheids, we adopted our slopes for the relations, and determined their zero points. The assumption is well justified in this case as both our and Storm et al.

Galactic Cepheids with trigonometric parallaxes  $(\sigma_{\pi}/\pi \leq 0.2)$ 

**Figure 7.** PL, PW and PLC relations for Galactic Cepheids with accurate trigonometric parallax. We have highlighted in blue the suspected FO-mode pulsators (see Table 6).

(2011b)'s Cepheids belong to the LMC, hence we do not expect any metallicity effect. As a result we obtain:

$$K_{\rm s}^0({\rm F}) = -2.40 \pm 0.07 - (3.295 \pm 0.018)\log P$$
 (4)

$$W(V, K_{\rm s})({\rm F}) = -2.60 \pm 0.07 - (3.325 \pm 0.014) \log P$$
 (5)

$$K_{\rm s}^0(F) = -2.72 \pm 0.07 - (3.346 \pm 0.013) \log P + (0.216 \pm 0.014) (V - K_{\rm s})_0$$
(6)

where the errors on the zero points include the dispersion of the measurements, as well as an estimate of the systematic error due to the uncertainty on the p-factor (see e.g. Storm et al. 2011a, and references therein). The new zero points are in excellent agreement with those derived from

 $<sup>^7\,</sup>$  Note that these K magnitudes were transformed to the 2MASS  $K_{\rm s}$  system and referred to the centre of the LMC using the corrections by Storm et al. (2011b).

the Galactic Cepheids and confirm Storm et al. (2011a)'s findings. These relations lead to distance moduli for the LMC of:  $(m - M)_0^{\text{IRSB}}(PW) = 18.46 \pm 0.07$  mag and  $(m - M)_0^{\text{IRSB}}(PLC) = 18.46 \pm 0.07$  mag, respectively, in very good agreement with Storm et al. (2011b).

#### 5.2.2 CORS Baade-Wesselink formulation

A different implementation of the Baade-Wesselink technique, the so-called CORS method (see e.g. Caccin et al. 1981; Ripepi et al. 1997; Molinaro et al. 2011), was applied by Molinaro et al. (2012) to 9 Cepheids (7 F- and 2 FO-mode) belonging to NGC1866, a populous widely studied young cluster located about  $4.1^{\circ}$ North–West of the LMC bar. These authors find  $(m - M)_0$ (NGC1866)=18.51 ± 0.03 mag. This value can be used to calibrate the *PL*, *PW* and *PLC* relations following the same procedure described in the previous sections, and with the advantage that we can now calibrate also the relation for FO pulsators (although only based on two stars). In this case we obtain:

$$K_{\rm s}^0({\rm F}) = -2.44 \pm 0.07 - (3.295 \pm 0.018)\log P$$
 (7)

$$K_{\rm s}^{0}({\rm FO}) = -2.94 \pm 0.07 - (3.471 \pm 0.035)\log P$$
 (8)

$$W(V, K_{\rm s})({\rm F}) = -2.62 \pm 0.07 - (3.325 \pm 0.014)\log P$$
 (9)

$$W(V, K_{\rm s})({\rm FO}) = -3.10 \pm 0.07 - (3.530 \pm 0.025)\log P$$
 (10)

$$K_{\rm s}^{0}({\rm F}) = -2.74 \pm 0.07 - (3.346 \pm 0.013) \log P + (0.216 \pm 0.014) (V - K_{\rm s})_{0}$$
(11)

$$K_{\rm s}^{0}({\rm FO}) = -3.15 \pm 0.07 - (3.545 \pm 0.026)\log P + (0.163 \pm 0.014)(V - K_{\rm s})_{0}$$
 (12)

Here, as in the previous section, the errors in the zero points include both the dispersion of the measures, and the uncertainty in the p-factor.

Averaging the results for F and FO Cepheids, we obtain distance moduli of:  $(m - M)_0^{\text{CORS}}(PW) = 18.49 \pm 0.07$  mag and  $(m - M)_0^{\text{CORS}}(PLC) = 18.49 \pm 0.07$  mag, respectively. The marginally significant -0.02 mag difference with Molinaro et al. (2012) is likely due to the relative distance between NGC1866 and the LMC centre. Indeed, a direct comparison of the NGC1866 Cepheids with our *PL* relation reveals a difference on the order of  $-0.02\pm0.02$  mag. Such an uncertainty, when added in quadrature, has negligible effects compared to other sources of error.

#### 6 DISCUSSION AND ESTIMATE OF THE DISTANCE TO THE LMC

In the previous sections we have calibrated the zero points of our PL, PW and PLC relations using different methods, and derived in turn different estimates of the distance to the LMC. By combining these results, we can derive our best estimates for the zero points of the PL, PW and PLCrelations, as well as for the distance to the LMC. In particular, a weighted mean of the zero points for F-mode pulsators leads to the following final PL, PW and PLC relations:

$$K_{\rm s}^0({\rm F}) = -2.41 \pm 0.03 - (3.295 \pm 0.018)\log P$$
 (13)

$$W(V, K_{\rm s})({\rm F}) = -2.59 \pm 0.03 - (3.325 \pm 0.014) \log P$$
 (14)

$$K_{\rm s}^0({\rm F}) = -2.71 \pm 0.03 - (3.346 \pm 0.013) \log P + (0.216 \pm 0.014) (V - K_{\rm s})_0$$
 (15)

As for the distance to the LMC, a similar weighted mean leads to the final value of  $(m - M)_0 = 18.46 \pm 0.03$  mag, in excellent agreement with several independent literature results (see, e.g., Walker 2012, and references therein). In particular, Walker (2012) in his recent review of current LMC distance estimates based on Cepheids, red variables, RR Lyrae, Red Clump stars and Eclipsing Binaries, showed that most of these indicators agree on a mean value of the distance modulus for the LMC of  $18.48\pm 0.05$  mag.

#### 7 SUMMARY AND CONCLUSIONS

We have presented first results for Classical Cepheids observed by the VMC survey in two fields of the LMC, centred on the SEP and the 30 Dor regions, respectively. The identification of the variables and their optical magnitudes were derived from the EROS-2 and OGLE-III catalogues. Our Cepheid  $K_s$  light curves are very well sampled, with at least 12 epochs, and very precise, with typical errors of 0.01 mag, or better, for individual phase points. Our observing strategy allowed us to measure for the first time the  $K_{\rm s}$  magnitude of the faintest Cepheids in the LMC, which are mostly FO pulsators, thus enabling us to obtain PL, PW and PLC relations defined over the whole period range spanned by the LMC FO Cepheids. Since the longest period Cepheid in our dataset is a 23 day variable, we have complemented our sample with data from Persson et al. (2004) for bright F-mode Cepheids. On this basis we have built a PL relation in the  $K_s$  band that for the first time includes also short period (i.e. low luminosity) F pulsators. We have also calculated the first empirical PL, PW and PLC relations using the  $(V - K_s)$  colour. The latter two have very small dispersion ( $\leq 0.07$  mag) and will be particularly suited for the 3D study of the Magellanic system, a main goal of the VMC project, that we cannot yet achieve with only two VMC fields completed so far. We have used "direct" distance measures to both Galactic and LMC Cepheids to calibrate the zero points of the PL, PWand PLC relations derived in this paper. This procedure led to Eqs. 13–15 that we have used to estimate an absolute distance to the LMC of  $(m - M)_0 = 18.46 \pm 0.03$  mag, in excellent agreement with the latest determinations of the LMC distance, based on Classical Cepheids and other independent distance indicators.

The new final distance modulus for the LMC derived in the present study is slightly shorter than the value assumed by the HST Key Project (18.50 mag, according to Freedman et al. 2001), thus implying LMC-calibrated extragalactic distances shorter by about 2 %, a small but still non negligible correction, in the era of the claimed Hubble constant within a few per cent uncertainty (see e.g. Riess et al. 2011).

## ACKNOWLEDGMENTS

It is a pleasure to thank our referee B. Madore for his prompt and helpful report. V.R. warmly thanks Roberto Molinaro for providing the program for the spline interpolation of the light curves. M.I. Moretti thanks the Royal Astronomical Society for financial support during her two-month stay at the University of Hertfordshire. Financial support for this work was provided by PRIN-INAF 2008 (P.I. Marcella Marconi) and by COFIS ASI- INAF I/016/07/0. RdG acknowledges partial research support from the National Natural Science Fundation of China (grant 11073001). We thank the UK's VISTA Data Flow System comprising the VISTA pipeline at the Cambridge Astronomy Survey Unit (CASU) and the VISTA Science Archive at Wide Field Astronomy Unit (Edinburgh) (WFAU) provided calibrated data products, and is supported by STFC.

#### REFERENCES

- Bekki K., Chiba M., 2007, MNRAS, 381, L16
- Benedict G. F., McArthur B. E., Feast M. W., Barnes T. G., Harrison T. E., Patterson R. J., Menzies J. W., Bean J. L., Freedman W. L., 2007, AJ, 133, 1810
- Bessell, M. S., Brett, J. M., 1988, PASP, 100, 1134
- Bono G., Caputo F., Castellani V., Marconi M., 1999, ApJ, 512, 711
- Bono G., Groenewegen M. A. T., Marconi M., Caputo F., 2002, ApJ, 574, L33
- Bono G., Caputo F., Marconi M., Musella I., 2008, ApJ, 684, 102
- Bono G., Caputo F., Marconi M., Musella I., 2010, ApJ, 715, 277
- Borissova J., Rejkuba M., Minniti D., Catelan M., Ivanov, V. D., 2009, A&A, 502, 505
- Brocato E., Caputo F., Castellani V., Marconi M., Musella I., 2004, AJ, 128, 1597
- Caccin R., Onnembo A., Russo G., Sollazzo C., 1981, A&A, 97, 104
- Caputo F., Marconi M., Musella I., 2000, A&A, 354, 610
- Cardelli J. A., Clayton G. C., Mathis J. S., 1989, ApJ, 345, 245
- Carpenter J.M., 2001, AJ, 121, 2851
- Cioni M.-R. L., Clementini G., Girardi L., et al., 2011, A&A, 527, 116 (Paper I)
- Coppola G., Dall'Ora M., Ripepi V., et al., 2011, MNRAS, 416,1056
- Cross N. J. G., Collins R. S., Hambly N. C., Blake R. P., Read M. A., Sutorius E. T. W. and Mann R.G., Williams P. M., 2009, MNRAS, 339, 1730
- Cross N.J.G., et al., 2012, MNRAS, submitted
- Dall'Ora M., Storm J., Bono G., et al., 2004, ApJ, 610, 269
- Dalton G. B., Caldwell M., Ward A.K., et al. 2006, in Society of Photo-Optical Instrumentation Engineers (SPIE)
  Conference Series, Vol. 6269, Society of Photo-Optical Instrumentation Engineers (SPIE) Conference Series
- Di Criscienzo M., Caputo F., Marconi M., Musella, I., 2006, MNRAS, 365, 1357
- Emerson J. P., Irwin M. J., Lewis J., et al., 2004, SPIE, 5493, 401, 41
- Emerson J. P., McPherson A., Sutherland W., 2006, The Messenger, 126, 41

- Fernie J. D., Beattie B., Evans N. R., Seager S., 1995, IBVS, No. 4148
- Fiorentino G., Caputo F., Marconi M., Musella I., 2002, ApJ, 576, 402
- Freedman, W. L. et al., 2001, ApJ, 553, 47
- Freedman W. L., Madore B. F., 2011, ApJ, 734, 46
- Fouqué P., Arriagada P., Storm J., Barnes T. G., Nardetto N., Mérand A., Kervella P., Gieren W., Bersier D., Benedict G. F., McArthur B. E., 2007, A&A, 476, 73
- Gieren W. P., Fouqué P., Gomez, M. I., 1997, ApJ, 488, 74
- Groenewegen M. A. T., 2000, A&A, 363, 901
- Harris J., Zaritsky D., 2004, AJ, 127, 1531
- Harris J., Zaritsky, D., 2009, AJ, 138, 1243
- Haschke R., Grebel E. K., Duffau, S., 2011, AJ, 141, 158
- Irwin M. J., Lewis J., Hodgkin S., et al., 2004, SPIE, 5493, 411
- Lindegren L., Perryman, M. A. C., 1996, A&AS, 116, 579
- Lindegren L., 2010, IAU Symposium, 261, 296
- Madore B. F., 1982, ApJ, 253, 575
- Madore B. F., Freedman W., 1991, PASP, 103, 933
- Marconi M., 2009, MmSAI, 80, 141
- Marconi M., Musella I., Fiorentino G., 2005, ApJ, 632, 590 Marconi M., Musella I., Fiorentino G., et al., 2010, ApJ, 713, 615
- Marquette J.-B., Beaulieu J. P., Buchler J. R., et al., 2009, A&A, 495, 249
- Molinaro R., Ripepi V., Marconi M., Bono G., Lub J., Pedicelli S., Pel J. W., 2011, MNRAS, 413, 942
- Molinaro R., Ripepi V., Marconi M., Musella I., Brocato E., Mucciarelli A., Stetson P. B., Storm J., Walker A. R., 2012, ApJ, 748, 69
- Moretti M. I., Clementini G., Ripepi V., et al., 2012, MN-RAS, to be submitted (M12)
- Muller E., Stanimirović S., Rosolowsky E., Staveley-Smith L., 2004, ApJ, 616, 845
- Neilson H. R., Langer N., 2012, A&A, 537, 26
- Ngeow C.-C., Kanbur S. M., 2005, MNRAS, 360, 1033
- Ngeow C.-C., Kanbur S. M., Nikolae, S., Buonaccorsi J., Cook K. H., Welch D. L., 2005, MNRAS, 363, 831
- Ngeow C.-C., Kanbur S. M., Nanthakumar A., 2008 A&A, 477, 621
- Ngeow, C.-C., 2012, ApJ, 747, 50
- Persson S. E., Madore B. F., Krzemiński W., et al., 2004, AJ, 128, 2239
- Putman M. E., et al., 1998, Nature, 394, 752
- Riess A. et al., 2011, ApJ, 730, 119
- Ripepi V., Barone F., Milano F., Russo G., 1997, A&A, 318, 797
- Ripepi V., Moretti M. I., Clementini G., Marconi M., Cioni M.-R. L., Marquette J. B., Tisserand P., 2012, Ap&SS, in press; also arXiv:1202.5863
- Romaniello M., Primas F., Mottini M., Groenewegen M. A. T., Bono G., François P., 2005, A&A, 429, 37
- Romaniello M., Primas F., Mottini M., Groenewegen M. A. T., Bono G., François P., 2008, A&A, 488, 731
- Rubele S., Kerber L., Girardi L., et al., 2012, A&A, 537, 106 (Paper IV)
- Saha A., Sandage A., Tammann G. A., Dolphin A. E., Christensen J., Panagia N., Macchetto F. D., 2001, ApJ, 562, 314
- Sandage A., Tammann G., 1968, ApJ 151, 531
- Sandage A., Tammann G. A., Reindl B., 2009, A&A, 493,

# 12 V. Ripepi et al.

471S

- Soszyński I., Poleski R., Udalski A., et al., 2008, Acta Astron., 58, 163
- Soszyński I, Udalski A., Szymański M. K., al., 2009, Acta Astron., 59, 1
- Stanimirović S., Staveley-Smith L., Jones P. A., 2004, ApJ, 604, 176
- Storm J., Gieren W., Fouqué P., Barnes T. G., Pietrzyński G., Nardetto N., Weber M., Granzer T., Strassmeier K. G., 2011, A&A, 534, A94
- Storm J., Gieren W., Fouqué P., Barnes T. G., Soszyński I., Pietrzyński G., Nardetto N., Queloz D., 2011, A&A, 534, A95
- Szabados L., 2003, IBVS, No. 5394
- Szewczyk O., Pietrzyński G., Gieren W., et al., 2008, AJ, 136, 272
- Testa V., Marconi M., Musella I., Ripepi V., Dall'Ora M., Ferraro F. R., Mucciarelli A., Mateo M., Côté P., 2007, A&A, 462, 599
- Tisserand P., Le Guillou L., Afonso C., et al., 2007, A&A, 469, 387
- van Leeuwen F., Feast M. W., Whitelock P. A., Laney C. D., 2007, MNRAS, 379, 723
- van der Marel R. P., Cioni M.-R. L., 2001, AJ, 122, 1807
- van der Marel R. P., Alves D. R., Hardy E., Suntzeff N. B., 2002, AJ, 124, 2639
- Walker A., 2012, Ap&SS.tmp, 746 in press, arXiv:1112.3171