Effects of magnetic dipole-dipole interactions in atomic Bose-Einstein condensates with tunable s-wave interactions

Abraham J. Olson,* Daniel L. Whitenack, and Yong P. Chen

Department of Physics,

Purdue University, West Lafayette IN 47907

(Dated: August 24, 2021)

The s-wave interaction is usually the dominant form of interactions in atomic Bose-Einstein condensates (BECs). Recently, Feshbach resonances have been employed to reduce the strength of the s-wave interaction in many atomic species. This opens the possibilities to study magnetic dipole-dipole interactions (MDDI) in BECs, where the novel physics resulting from long-range and anisotropic dipolar interactions can be explored. Using a variational method, we study the effect of MDDI on the statics and dynamics of atomic BECs with tunable s-wave interactions. We benchmark our calculation against previously observed MDDI effects in 52 Cr with excellent agreement, and predict new effects that should be promising to observe experimentally. A parameter of magnetic Feshbach resonances, $\epsilon_{dd,\max}$, is used to quantitatively indicate the feasibility of experimentally observing MDDI effects in different atomic species. We find that strong MDDI effects should be observable in both in-trap and time-of-flight behaviors for the alkali BECs of 7 Li, 39 K, and 133 Cs. Our results provide a helpful guide for experimentalists to realize and study atomic dipolar quantum gases.

PACS numbers: 03.75.-b, 67.85.Bc, 67.85.De

I. INTRODUCTION

The physics of ultracold dipolar quantum gases is a rich and promising area of research. There is great interest in the physical behaviors that result from dipole-dipole interactions [1, 2]. An ultracold atomic gas of atoms that posses a magnetic moment will have a magnetic dipole-dipole interaction (MDDI). However, it is often difficult to observe the effects of MDDI in many atomic species (particularly alkalis), where the MDDI is typically much weaker than the isotropic, s-wave interactions. For atomic species with magnetic Feshbach resonances, however, the s-wave scattering length, a_s , can be tuned via magnetic fields [3]. Employing Feshbach resonances has led to fruitful and impressive developments in ultracold atom research. Of interest here is that it allows for the exploration of MDDI in Bose-Einstein condensates (BECs). By tuning a_s to near zero, MDDI can become the strongest interaction in the BEC.

The effect of MDDI in ultracold atomic gases was first observed using a BEC of $^{52}\mathrm{Cr}$ atoms, which posses a strong magnetic moment, μ , of 6 Bohr magnetons (μ_B) [4]. The MDDI were observed to affect the aspect ratio of the $^{52}\mathrm{Cr}$ BEC in time-of-flight (TOF) free expansion. The MDDI effect on the stability of a BEC was also experimentally studied in $^{52}\mathrm{Cr}$, where for various trap configurations the MDDI either made the BEC more or less stable against collapse [5]. More recently, in $^7\mathrm{Li}$ the MDDI effect was seen when comparing the axial length

of the BEC near $a_s = 0$ for two different trapping geometries [6]. Effects of MDDI have also been observed on the decoherence rate in a ³⁹K BEC atomic interferometer [7], and on the spin domains of a spinor ⁸⁷Rb Bose gas [8]. Very recently, a BEC has been realized with ¹⁶⁴Dy, with a strong magnetic moment of $10\mu_B$, exhibiting dipolar effects even with no tuning of the scattering length [9]. Many further effects due to MDDI have been predicted such as the excitation of collective modes by tuning the dipolar interaction [10], the emergence of a biconcave structure with local collapse [11] [12], and the modification of the phase diagram of dipolar spin-1 BECs [13] [14] [15], of the soliton stability in 1D BECs [16], and of vortices in BECs [17]. We refer the reader to recent reviews for a further discussion of the multiplicity of MDDI effects [1, 2].

Motivated by such rich physics, we theoretically model the effects of MDDI and possibility of experimentally detecting such effects in BECs of ⁵²Cr and all the alkalis. In Section II, we explain the variational method we employ to model MDDI using a cylindrically-symmetric, Gaussian Ansatz for the BEC wave-function [18]. In Section III, we start by discussing the relevant parameters for our simulations. We also introduce a key quantity used in this paper, the ratio of s-wave scattering length, a_s , to a length defined for MDDI, a_{dd} . Next in that section we present simulations of the effects of MDDI in ⁵²Cr, including those reported in Refs. [5] and [19], and predict several additional effects that should be readily observable. We also present simulations for the effects of MDDI in ⁷Li, ³⁹K and ¹³³Cs, the three alkali BECs we identified as promising for observing MDDI effects. In Section IV, we conclude.

^{*} olsonaj@purdue.edu

II. VARIATIONAL METHOD

While a few other methods exist to model dipole-dipole interaction effects in BECs [1, 20–23], the variational method we employ has shown great utility because its simple, analytic solutions are valid over a wide range of experimental parameters [18, 24, 25]. Two types of interactions are considered. The s-wave interaction is characterized by the s-wave scattering length, a_s , and for dipole-dipole interactions a parameter defined as a_{dd} is used. MDDI can be characterized by $a_{dd} = \mu_0 \mu^2 M/(12\pi\hbar^2)$, where μ is the magnetic moment of the atom, M its mass, and μ_0 is the permeability of free space [26]. The atomatom interaction potential thus has two terms, one for each interaction:

$$V_{atom-atom}(\vec{R}) = a_s \frac{4\pi\hbar^2}{M} \delta(\vec{R}) + a_{dd} \frac{3\hbar^2}{M} \frac{1 - 3cos^2\theta}{R^3} \quad (1)$$

Using that interaction term, the Gross-Pitaevskii equation for a BEC takes the form (in dimensionless units):

$$i\frac{\partial \psi(\vec{r})}{\partial t} = -\frac{1}{2}\nabla^{2}\psi(\vec{r}) + V_{ext}(\vec{r})\psi(\vec{r}) + \frac{4\pi Na_{s}}{a_{r}}|\psi(\vec{r})|^{2}\psi(\vec{r}) + \frac{Na_{dd}}{3a_{r}}\int \frac{1 - 3\cos^{2}\theta}{R^{3}}|\psi(\vec{r'})|^{2}d\vec{r'}\psi(\vec{r})$$
(2)

where the length unit is $a_r = \sqrt{\hbar/m\omega_r}$, the trap frequencies are ω_r and ω_z for the respective radial and axial direction, the time unit $t = 2\pi/\omega_r$, ψ is normalized to unity $(|\psi|^2 = 1)$, and $V_{ext}(\vec{r}) = \frac{1}{2}(x^2 + y^2 + \lambda z^2)/2$ is the trap potential where the trap aspect ratio is $\lambda = \omega_z/\omega_r$. For this paper, we adopt the nomenclature for trap shapes that is common to experiments: the symmetrical a.k.a. spherical $(\lambda = 1)$, the cigar a.k.a. prolate $(\lambda < 1)$, and the pancake a.k.a. oblate $(\lambda > 1)$ shapes [5]; we also assume that the magnetic field is applied along the axial direction. Using a cylindrical-symmetric, Gaussian Ansatz for the BEC wave-function [27]

$$\psi(\vec{r}) = \exp\left(-\frac{x^2}{2q_r^2}\right) \exp\left(-\frac{y^2}{2q_r^2}\right) \exp\left(-\frac{z^2}{2q_z^2}\right)$$
(3)

the variational method results in two differential equations that describe the mean axial, q_z , and radial, q_r , lengths of the BEC (detailed solution in Ref. [18], noting [28]):

$$\ddot{q}_r + q_r = \frac{1}{q_r^3} - \sqrt{\frac{2}{\pi}} \frac{1}{q_r^3 q_z} \frac{N}{a_o} [a_{dd} f(\kappa) - a_s]$$
 (4a)

$$\ddot{q}_z + \lambda^2 q_z = \frac{1}{q_z^3} - \sqrt{\frac{2}{\pi}} \frac{1}{q_r^2 q_z^2} \frac{N}{a_r} [a_{dd} g(\kappa) - a_s]$$
 (4b)

where

$$q_r \equiv \sqrt{\frac{\langle x^2 \rangle}{2}} \equiv \sqrt{\frac{\langle y^2 \rangle}{2}} \tag{5a}$$

$$q_z \equiv \sqrt{\frac{\langle z^2 \rangle}{2}} \tag{5b}$$

$$\kappa \equiv q_r/q_z$$
, the BEC aspect ratio (5c)

$$f(\kappa) \equiv \frac{\left[-4\kappa^4 - 7\kappa^2 + 2 + 9\kappa^4 H(\kappa)\right]}{2(\kappa^2 - 1)^2}$$
 (5d)

$$g(\kappa) \equiv \frac{[-2\kappa^4 + 10\kappa^2 + 1 - 9\kappa^2 H(\kappa)]}{(\kappa^2 - 1)^2}$$
 (5e)

$$H(\kappa) \equiv \frac{\tanh^{-1}\left(\sqrt{1-\kappa^2}\right)}{\sqrt{1-\kappa^2}} \tag{5f}$$

These coupled differential equations model BEC behavior with (keeping a_{dd}) and without (setting $a_{dd} = 0$) MDDI effects, and they can be numerically solved to model three experimentally relevant situations:

- 1. The static, in-situ sizes for a trapped BEC are found by setting the time-dependent components, \ddot{q}_T and \ddot{q}_z , to zero.
- 2. In-trap dynamics are modeled by keeping all terms.
- 3. Time-of-flight (TOF) free expansion behavior is modeled by removing the the terms q_r and $\lambda^2 q_z$, which represent the trapping potential, on the left sides of Eqns. 4.

III. RESULTS

In this section, we employ the above method to solve for both the in-trap and TOF behaviors of BECs with MDDI [29]. We also find the threshold a_s , denoted $a_s^{\rm threshold}$, below which the BEC is unstable and collapses. We benchmark our variational calculations against available experimental results in $^{52}{\rm Cr}$ and find good agreement (Section III.B). We also make predictions of MDDI effects in the alkalis, and find that $^7{\rm Li}$, $^{39}{\rm K}$, and $^{133}{\rm Cs}$ are the species most favorable for the exploration of MDDI effects.

A. Parameters

The input parameters used in our simulation are the number of atoms in the trap (N), the magnetic dipole moment of the atom (μ) , the mass of the atom (M), the axial (f_z) and radial (f_r) frequencies of the trap $(2\pi f_{r,z}=\omega_{r,z})$, and the s-wave scattering length (a_s) . An applied magnetic field can tune a_s via a Feshbach resonance with an analytic approximation given by $a_s(B)=a_{bg}\left(1-\frac{\Delta}{B-B_\infty}\right)$, where Δ is the width and B_∞ is the location of the Feshbach resonance, and a_{bg} is the scattering length far from any resonances. An experimental limit for reaching small a_s is the precision of control

Species	$ F, m_F>$	$\mu/\mu_B^{\rm a}$	$a_{s,\min}(a_0)$	a_{dd} (a_0)	$\epsilon_{dd,max}$
⁷ Li	1, +1>	0.94	0.0007	0.041	58.4
23 Na	1, +1>	0.91	0.572	0.047	0.08
^{39}K	1, +1>	0.95	0.0022	0.287	130
$^{41}\mathrm{K}$	1, -1>	0.07	0.104	0.002	.020
$^{85}\mathrm{Rb}$	2, -2>	-0.57	0.067	0.223	3.33
$^{87}\mathrm{Rb}$	1, +1>	0.73	5.98	0.374	0.062
$^{133}\mathrm{Cs}$	3, -3>	-0.75	0.0096	0.607	63.2
$^{52}\mathrm{Cr}$	3, -3>	6	0.473	15.2	32.2

^a Calculated at B_0

TABLE I. Parameters for variational computations, with the maximum value of ϵ_{dd} as calculated from Eqn. 6.

over the magnetic fields. In typical ultracold atom experiments an experimental precision $\delta B/B$ of approximately 10^{-5} can be realized [30–32]. As μ depends on the strength of the magnetic field, we calculate μ at $B_0 = B_\infty + \Delta$ (where $a_s = 0$), denoted μ_{cross} . For reference, some parameters for known Feshbach resonances from the literature are listed along with the calculated values of μ_{cross} in Appendix A Table III.

To compare the potential for experimentally observing MDDI effects in the various atomic species of interest, we employ the dimensionless ratio $\epsilon_{dd} = a_{dd}/a_s$ used in Ref. [19], focusing on its maximal value that can be achieved experimentally:

$$\epsilon_{dd, \text{ max}} \equiv \frac{a_{dd}}{a_{s, \text{min}}} = \frac{\mu_0 \mu^2 m}{12\pi \hbar^2 a_{bg} (\delta B/\Delta)}$$
 (6)

where $a_{s,\min} \approx a_{bg} (\delta B/\Delta)$ is the minimal a_s that can be achieved given a typical experimental magnetic field stability (assumed to be $\delta B/B_0 \approx 10^{-5}$). The alkali species that are the best candidates for observing and studying MDDI effects in BECs are clearly ⁷Li and ³⁹K and ¹³³Cs (see Table I). We note that ⁵²Cr, while having a much larger a_{dd} , does not have a broad Feshbach resonance that allows for as precise tuning of a_s as in some of the alkalis.

As an initial verification of our model, we compute κ , in-situ (t=0) and in the TOF asymptotic limit $(t\to\infty)$ assuming only s-wave interactions, for both strongly interaction $(a_s\to \text{Large})$ and non-interacting $(a_s=0)$ cases. The expected in-trap and TOF behaviors of a BEC in such limiting cases are (see Refs. [33, 34]):

1. If
$$a_s = 0$$
 and $t = 0$, expect $\kappa = \sqrt{\frac{\omega_a}{\omega_r}} = \lambda^{1/2}$.

2. If
$$a_s = \text{Large}$$
, $t = 0$, expect $\kappa = \frac{\omega_a}{\omega_r} = \lambda$.

3. If
$$a_s=0,\,t\to\infty,$$
 expect $\kappa=\sqrt{\frac{\omega_r}{\omega_a}}=\lambda^{-1/2}.$

4. If
$$\lambda \ll 1$$
 or $\lambda \gg 1$, and if $a_s = \text{Large with } t \to \infty$, expect $\kappa = \frac{2}{\pi} \frac{\omega_r}{\omega_a} = 2\lambda^{-1}/\pi$.

Our variational calculation (performed with $\mu = 0$ in these cases) does reproduce these expected values for κ .

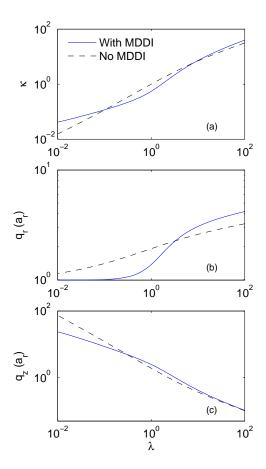


FIG. 1. The calculated in-trap BEC aspect ratio (a), radial length (b), and axial length (c) of a 52 Cr BEC with (solid, blue) and without (dashed, black) MDDI for a range of trap aspect ratios, λ . In this simulation, the $f_{avg} = 700$ Hz, the atom number $N = 2 \times 10^4$, and $a_s = 15a_0$. The magnetic field is, as for all simulations in this paper, aligned along the axial direction.

B. Effects of MDDI in 52 Cr BEC

The first observation of MDDI in a BEC was with $^{52}\mathrm{Cr}$. As $^{52}\mathrm{Cr}$ is the most studied atomic species so far for MDDI effects in BECs, we present and benchmark our calculation and results for $^{52}\mathrm{Cr}$ before discussing the alkalis. We used $^{52}\mathrm{Cr}$ to demonstrate four characteristic MDDI effects, discussed in detail below.

1. Effect of MDDI on in-situ aspect ratio of a BEC

A calculated result of a $^{52}\mathrm{Cr}$ BEC trapped in a harmonic trap is shown in Fig. 1. For a nearly symmetrical trap ($\lambda \approx 1$, which is the case for the experiment in Ref. [5]) the MDDI increase the axial length of the BEC and reduce its radial length compared to a BEC with no MDDI, leading to a decreased aspect ratio. However, if the trap is very prolate, $\lambda \ll 1$ (very oblate, $\lambda \gg 1$), we find that the BEC will shrink (expand) in both the axial

and radial directions, in a way that leads to an *increased* aspect ratio. There are two values of λ , one for when the trap is oblate and one for when the trap is prolate, where the MDDI do not change the aspect ratio of the BEC. Similar in-situ effects of MDDI on κ were found in all simulations of stable BECs for the alkali as well.

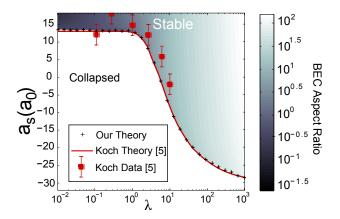


FIG. 2. Stability diagram and aspect ratio of a $^{52}{\rm Cr}$ BEC, with parameters $(f_{avg}=700~{\rm Hz},~{\rm and}~N=2\times10^4)$ chosen to resemble those in the experiment Ref. [5] . The BEC aspect ratio, $\kappa,$ solved using our method, is plotted in the color map as functions of a_s and λ in the stable regime (log 10 scale). The energy variational solution and experimental data from Ref. [5] for $a_s^{\rm threshold}$ are included for comparison. This shows the effectiveness of our method in solving not just the $a_s^{\rm threshold}$ where the BEC collapses but also the BEC size in the stable regime.

2. Effect of MDDI on stability of a trapped BEC

For BECs with only s-wave interactions, it is shown that if $a_s < 0$ (attractive interactions) the BEC will collapse if $N \gtrsim 0.55 a_{ho}/|a_s|$, where $a_{ho} = \sqrt{\hbar/m\bar{\omega}}$ and $\bar{\omega}$ is the average trap frequency [34–36]. For any purely s-wave interacting BECs held in a three dimensional harmonic trap, the BEC will not collapse if $a_s > 0$. However, MDDI can destabilize or stabilize a BEC that would otherwise be stable or unstable. The effect of MDDI on the stability of a trapped BEC was first observed in ⁵²Cr [5]. For cigar traps with the B-field aligned along the axial direction, MDDI can lead to BEC collapse at a larger value of a_s (in some cases, even $a_s > 0$) than in an otherwise identical BEC with no MDDI. For pancake traps, the effect is opposite, and the MDDI stabilize the BEC. Koch et al. performed an experimental study of this MDDI effect [5]. To model their results, Koch et al. employed an energy argument based on a variational Gaussian Ansatz for the BEC density distribution. Their method relied on finding when a minimum in the energy vanishes as

 a_s is reduced. Different from their method, our variational calculation solves Eqns. 4a and 4b over a range of a_s , and find the threshold a_s when those equations do not have stable numerical solutions, which indicates BEC collapse. Our method allows not only the determination of the threshold a_s for collapse (which agrees with those obtained in Ref. [5]) but also the axial and radial BEC lengths over the entire range of a_s where the BEC is stable. We employed our method, using N and f_{avg} identical to those used in Fig. 3 of Ref. [5], to solve for the threshold a_s and also κ for $a_s > a_s^{\rm threshold}$ over a range of λ (see Fig. 2). We find excellent agreement with both Koch et al's calculation and their experimental data. Our calculation shows, as observed in the original experiment [5], that the anisotropic dipole-dipole interactions cause the threshold a_s to depend strongly on the trap geometry. A similar dependence of $a_s^{\text{threshold}}$ on λ is also seen later in this paper for alkali BECs.

3. MDDI effect in time-of-flight behavior

MDDI affects the behavior of a BEC released from a trap, and such an effect was first observed in an experiment on ⁵²Cr, where the BEC's aspect ratio in TOF changed when the applied magnetic field was along the axial verses radial direction [4] [19].

We have simulated the experiment in Ref. [19] (specifically the data shown in their Fig. 4) and find good agreement. We assume cylindrically-symmetric ($f_r = 600 \text{ Hz}$ and $f_z = 370 \text{ Hz}$) trap for ease of calculation with parameters approximating their "trap 2", which had frequencies $f_x, f_y, f_z = 660,540,370 \text{ Hz}$, and $N = 3 \times 10^4$. The values of a_s (112 a_0 , 96 a_0 , 30.5 a_0 , 20.5 a_0) and resulting ϵ_{dd} are chosen to match the values in Fig. 4 a-d of [19] $(\epsilon_{dd} = 0.14, 0.16, 0.5, 0.75)$. Even with the cylindrical trap approximation, the simulation results agree with the observed data quite well, and clearly shows the effect of MDDI to reduce the aspect ratio of the BEC in TOF from this trap configuration, as shown in Fig. 3. We further show that in the case of small a_s , MDDI-induced collapse could also be observed after a BEC is released from a trap if the a_s is tuned to a small value upon release. Fig. 3 also shows the MDDI-induced near-collapse (e) and the collapse (f) of atoms in free-expansion.[37]

4. Effect of MDDI on in-trap dynamics

Our model can also solve the in-trap dynamics of BECs with MDDI. A simulation of the aspect ratio, radial size (q_r) , and axial size (q_a) of a trapped 52 Cr BEC—initially perturbed from its static state—evolving with time is shown in Fig. 4, revealing an oscillatory behavior. One effect of the MDDI in this situation is to reduce amplitude of the oscillations. The oscillations may be difficult to observe in-situ due to the small condensate size, but

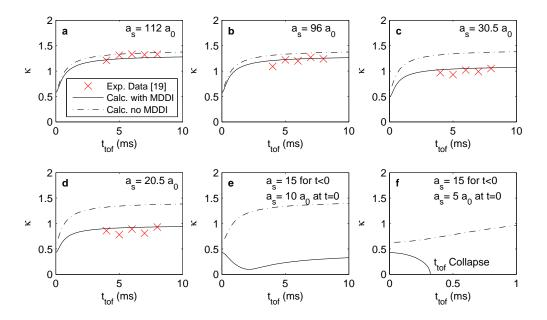


FIG. 3. The aspect ratio of a 52 Cr BEC vs the time-of-flight duration, t_{TOF} , for different scattering lengths (**a-d**) with parameters chosen to resemble those in Ref. [19]. We additionally show simulated TOF behavior where MDDI nearly (**e**) and actually (**f**) causes BEC collapse. Upon the release of the BEC, the scattering length is tuned to $a_s = 10 \, a_0$ in (**e**), and $a_s = 5 \, a_0$ in (**f**). For (**a-f**), $N = 3 \times 10^4$, $f_r = 600$ Hz, and $f_z = 370$ Hz.

would become easier to observe in TOF measurements taken from different instants of the oscillations. As seen in Fig. 4 (d) and (e), the aspect ratio in TOF changes by a factor of about 2 because of the MDDI. An in-depth treatment of the modes of oscillatory, in-trap dynamics of a BEC with MDDI can be found in Refs. [38] and [39].

MDDI effects have been observed in collective oscillations of ⁵²Cr BECs [40]. While the results of Ref. [40] cannot be directly simulated by our method because their magnetic field was not aligned on the axial direction of the BEC, we are motivated by this experiment to study the collective oscillations of BECs with MDDI. By taking the Fourier transform of the time-dependent, in-trap oscillations, we obtain the frequency spectra of the collective oscillations of a BEC with MDDI, exemplified in Fig 5. The three lowest modes of oscillation were observed, and shifts due to MDDI were seen in both the amplitude and frequency of the modes.

C. Results for alkalis

1. Highlight of MDDI effects in Alkali BECs: stability

A central point of our paper is that MDDI effects are also possible to observe in BECs of the alkalis, even with a much smaller μ than $^{52}\mathrm{Cr}$. To show this, we compare

dipolar collapse for BECs of various species in Fig. 6. If the MDDI are not included in the model, then the BECs are stable for any positive value of a_s . However, with MDDI the BEC aspect ratio decreases more substantially as a_s is reduced towards zero. The BEC collapses beyond a $a_s^{\rm threshold}$, indicated by the heavy dot. The value of $a_s^{\rm threshold}$ can be compared with the $a_{s,\rm min}$ of Table I, indicated by the colored bars in the figure. This comparison clearly indicates whether the observation of collapse due to MDDI is feasible with current experimental abilities and reveals $^7{\rm Li}$, $^{39}{\rm K}$, and $^{133}{\rm Cs}$ as promising alkali species for such an observation.

2.
$$^{7}Li$$
. ^{39}K . and ^{133}Cs

We find that $^7\mathrm{Li}$, $^{39}\mathrm{K}$, and $^{133}\mathrm{Cs}$ possess the greatest potential among alkali BECs for exploring MDDI effects. Several examples of such effects are shown in the simulations below. We describe $^7\mathrm{Li}$ in detail, and similar results are presented for $^{39}\mathrm{K}$ and $^{133}\mathrm{Cs}$. The |1,+1> state of $^7\mathrm{Li}$ is excellent for studying MDDI effects as it has the the widest known Feshbach resonance of the alkali atoms; the slope at zero-crossing is only $\approx 0.1 a_0/G$ [6]. Using our variational method, we find that each of the MDDI effects discussed so far in $^{52}\mathrm{Cr}$ should be observable within current experimental capabilities with $^7\mathrm{Li}$ as well.

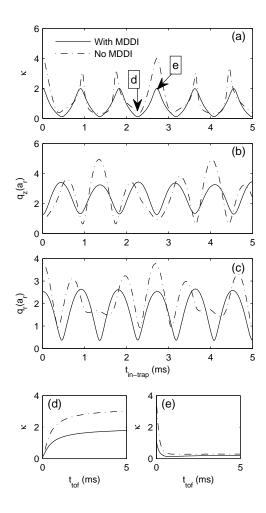


FIG. 4. The aspect ratio,(a), the axial length, (b), and the radial length,(c), for a $^{52}\mathrm{Cr}$ BEC evolving in trap with an initial radial length twice the static value and the initial axial length half the static value. (d) and (e) show the free expansion for the BEC if it were released at times from the trap when the aspect ratio is at a minimum and maximum values respectively. The release points are indicated with arrows in (a). The parameters used in (a-e) are $f_z = f_r = 700Hz$, $N = 2 \times 10^4$, and $a_s = 14a_0$.

In Fig. 7, (a) shows the effect of λ and a_s on the stability of a BEC with MDDI. The line for each simulated BEC atom numbers N indicates the boundary between the stable (above) and unstable (below) regimes. Similar to the 52 Cr case (Fig. 2), the effect of MDDI is to stabilize a BEC in a pancake trap, and to destabilize a BEC in a cigar trap. (b) shows κ over a range of λ , with the collapsed regime indicated by the dotted faint line. (c) shows plots of κ after release from a trap. The in-trap starts with $a_s = 0.01a_0$ (in the stable regime), and upon release (at t=0 in the simulation) a_s is tuned to $0.001a_0$ to induce collapse in free expansion. Such rapid modulation of a_s has already been performed experimentally in

⁷Li BECs [41], and here could be used to reveal MDDI effects. (d) shows the in-trap evolution of a BEC initially at $a_s = 0.01a_0$ and then tuned to $0.001a_0$ at t = 0 to induce in-trap collapse due to MDDI. Neglecting MDDI would result in a stable, oscillating BEC, as seen in Fig. 7 (d). The results in Fig. 7 offer four methods for detecting MDDI in ⁷Li BECs. Similar calculations are provided for ³⁹K and ¹³³Cs, as seen in Fig. 8 and 9 respectively. We have shown that the MDDI can have substantial impact on the shape and stability for each of these alkali BECs.

3. Other Alkalis

While some of the other alkalis have potential for observing the effects of MDDI, the effects are usually small. For example, in 23 Na and 85 Rb BECs with atom number and trapping frequencies similar to current experiments (see Table II), a calculation including MDDI makes a five to ten percent difference in TOF aspect ratio from a calculation where MDDI are not included. Thus, though small, the MDDI effect lies within the bounds of possible experimental observations. For 41 K and 87 Rb, however, the Feshbach resonance is too narrow to provide the precision control of a_s to carry out the type of experiments proposed here, and the MDDI effect is less than a one percent perturbation on the aspect ratio.

D. Results for 164 Dy and 168 Er

Due to the much higher dipole moments in $^{164}\mathrm{Dy}$ and $^{168}\mathrm{Er}$ ($10\mu_B$ [9] and $7\mu_B$ [42], respectively) the effects of MDDI will be strongly apparent with larger values of a_s than the alkalis. In Fig. 10 we present similar calculations to those of the alkali figures for these highly magnetic moment species, with the collapse dynamics occuring at higher values of a_s .

IV. CONCLUSION

We showed that the variational method provides a useful and simple tool to simulate the effects of MDDI in BECs and presented various results for $^{52}\mathrm{Cr}$ and the alkalis. For example, examining the the aspect ratio of freely expanding BECs should be sufficient for detecting the effects of MDDI in many species, and we suggest the investigation of $^7\mathrm{Li}$, $^{39}\mathrm{K}$, and $^{133}\mathrm{Cs}$ as favorable to detect such effects. We mention that future investigation of MDDI among non-alkali species looks promising as well. The achievement of BECs with $^{164}\mathrm{Dy}~(\mu=10\mu_B)[9]$ and $^{168}\mathrm{Er}~(\mu=7\mu_B)~[43]$ is quite exciting, as the a_{dd} for $^{168}\mathrm{Er}$ and $^{164}\mathrm{Dy}$ are $66.3~a_0$ and $131.5a_0$, much greater

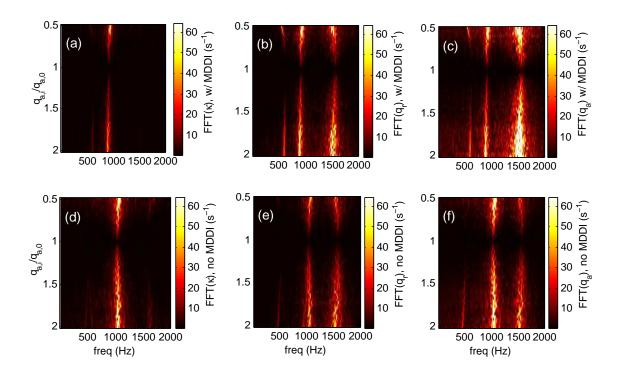


FIG. 5. Simulation of a 52 Cr BEC frequency spectra of the in-trap oscillations. Frequency spectra are obtained by taking the Fourier transform of the in-trap oscillations of the aspect ratio κ (a,d), radial length q_r (b,e), and the axial length q_z (c,f) that occur after changing the axial size to $q_{a,i}$ from its in-trap equilibrium value, $q_{a,0}$. The colorbar gives the amplitude of the FFT for each plot. Note the shifts in both amplitude and frequency of oscillations between the simulations including (a-c) and not including (d-f) MDDI. The parameters assumed a spherical trap with $f_r = f_a = 700$ Hz, $N=2 \times 10^4$, and $a_s = 14a_0$.

than even that of 52 Cr. The ability to tune a_s by Feshbach resonance could make these species unparalleled for the observation of strong MDDI effects. The method presented here is applicable to both species. To close, we highlight that the effects of MDDI on the BEC shape provide a clear and intuitive picture of MDDI in BECs. The examination of the BEC aspect ratio, for example, can be used as a sensitive measurement of the a_s value in situ, and may prove a helpful calibration method for future studies of other—perhaps more exotic—MDDI effects. We also note that while our discussion is limited to magnetic dipole-dipole interactions in this paper, the variational method we present is general for all dipolar BECs and may be employed in calculating effects of electric dipole-dipole interactions (e.g. polar molecular BECs) as well [18].

Appendix A: Supplemental Experimental Parameters

Typical atom numbers and trap frequencies currently employed in experimental studies of alkali BECs from the literature are listed below to show the experimental feasibility of the simulations provided here (Table II).

Species	f_r (Hz)	f_z (Hz)	Num of Atoms	Ref
⁷ Li	193	3	3×10^{5}	[6]
23 Na	1500	150	3×10^{5}	[44]
^{39}K	65 to 74	92	3×10^{4}	[45]
$^{41}\mathrm{K}$	325	15	3×10^{5}	[46]
$^{85}\mathrm{Rb}$	17	6.8	1×10^{5}	[47]
$^{87}\mathrm{Rb}$	930	11	3.6×10^{6}	[30]
$^{133}\mathrm{Cs}$	14	14	1.6×10^{4}	[48]
$^{52}\mathrm{Cr}$	600	370	3×10^{4}	[19]

TABLE II. An example list of representative parameters for alkali BECs from the literature.

Appendix B: Calculating the Magnetic Moment

A key parameter for the variational simulation is the value of the magnetic dipole moment, as $a_{dd} \propto \mu^2$. In low fields, the magnetic moment is found from the Zeeman effect, where

$$\Delta E_{|Fm_F\rangle} = \mu_B g_F m_F B_z \tag{B1}$$

In such a case, $\mu = \mu_B g_F m_F$. For higher fields, however, the Breit-Rabi formula is used for the ground states of

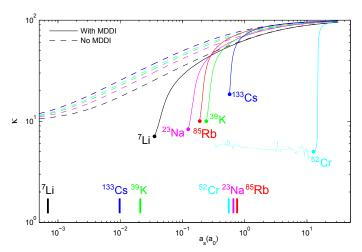


FIG. 6. The in-trap aspect ratio for a BEC near $a_s=0$. The colored, vertical bars indicate the minimum scattering length currently achievable in typical experiments, $a_{s, \rm min}$. Calculation for each species assumes a cigar trap with $\lambda=100$ where $f_z=20$ Hz, $f_r=2000$ Hz, and 10^6 atoms in the BEC. A thick dot at the end of each solid curve indicates the $a_s^{\rm threshold}$, which depends both on the mass and the magnetic moment of the atom. The dotted line, shown only for $^{52}{\rm Cr}$ as a demonstrative example, indicates the numerically unstable solutions for $a_s < a_s^{\rm threshold}$ and is used to determine the threshold a_s . Collapse threshold values from the smallest to largest are $(0.01,\ 0.02,\ 0.20,\ 0.24,\ 0.54,\ 13.50) \times a_0$ for $(^7{\rm Li},\ ^{23}{\rm Na},\ ^{85}{\rm Rb},\ ^{39}{\rm K},\ ^{133}{\rm Cs},\ ^{52}{\rm Cr})$ respectively.

alkali atoms [49]:

$$E = \frac{-\Delta E_{hfs}}{2(2I+1)} + g_I \mu_B m_F B \pm \frac{\Delta E_{hfs}}{2} \left(1 + \frac{2m_F}{I+1/2} x + x^2 \right)$$
(B2)

where $m_F = m_I \pm 1/2$, $\Delta E_{hfs} = A_{hfs}(I+1/2)$ is the hyperfine splitting, $x = \frac{g\mu_B B}{\Delta E_{hfs}}$, and $g = g_J - g_I$.

The magnetic dipole moment is simply the derivative of the energy with respect to the magnetic field, resulting in

$$\mu(B) = g_I \mu_B m_F \pm \frac{\frac{2m_F}{2I+1} + x}{2\left(1 + \frac{4m_F}{2I+1}x + x^2\right)^{1/2}} g\mu_B \quad (B3)$$

This is used to calculate the magnetic moment, μ_{cross} , at B where $a_s = 0$ of all the alkali species (see Table III).

The authors thank R.M. Wilson, R.G. Hulet, Han Pu, Yi Su and Li You for discussions, and T. Lahaye and T. Koch for providing the ⁵²Cr data. YPC acknowledges the support of the Miller Family Foundation and NSF Grant No. CCF-0829918. AJO was supported by

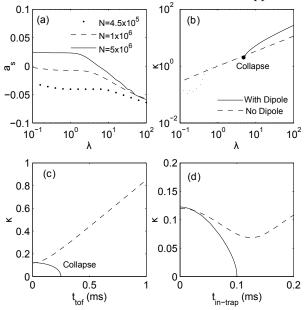


FIG. 7. Effect of MDDI in a 7 Li BEC. (a) the calculated threshold a_s between stable and unstable regimes for a range of λ and three representative atom numbers. (b) the BEC 2 aspect ratio over a range of λ , with the collapse regime indicated by the faint dotted line, for which there is no stable solution found for Eqns. 4a and 4b. (c) Evolution of the aspect ratio of the BEC in TOF expansion after release from a trap. In the trap $a_s = 0.1a_0$ (where the BEC is stable), and upon release a_s is tuned to $0.001a_0$ to induce collapse in free expansion. (d) the in-trap evolution of a BEC similar to (c) with a_s tuned to $0.001a_0$ at t=0 to induce in-trap dipolar collapse. Parameters used in the simulation: (a) and (b) $f_{avg} = 700$ Hz; (b), $N = 5 \times 10^6$ and $a_s = 0.001a_0$; (c) and (d), $f_z = 200$ Hz and $f_r = 2000$ Hz with $N = 5 \times 10^6$.

the Department of Defense through the National Defense Science and Engineering Graduate (NDSEG) Fellowship Program.

ACKNOWLEDGMENTS

T. Lahaye, C. Menotti, L. Santos, M. Lewenstein, and T. Pfau, Reports on Progress in Physics 72, 126401 (2009)

^[2] M. Baranov, Physics Reports **464**, 71 (2008).

^[3] T. Köhler, K. Góral, and P. S. Julienne, Reviews of Modern Physics 78, 1311 (2006).

^[4] J. Stuhler, A. Griesmaier, T. Koch, M. Fattori, T. Pfau, S. Giovanazzi, P. Pedri, and L. Santos, Physical Review

Species	I_{nuc}	A_{hfs} (MHz)	g_I	$ F, m_F>$	$B_{\infty}(G)$	Δ (G)	a_{bg} (a_0)	Calculated μ_{cross}/μ_B	Ref
$^{-7}\mathrm{Li}$	3/2	401.752	-0.001182	1, +1>	736.8	-192.3	-24.5	0.94	[6]
23 Na	3/2	885.813	-0.000805	1, +1>	907	1	63	0.91	[44]
$^{39}\mathrm{K}$	3/2	230.859	-0.000142	1, +1>	403.4	-52	-33	0.95	[45, 50]
$^{41}{ m K}$	3/2	127.007	-0.000078	1, -1>	51.34	0.3	60.54	0.07	[46]
$^{85}\mathrm{Rb}$	5/2	1011.910	-0.000294	2, -2>	155.4	11	-443	-0.57	[47]
$^{87}\mathrm{Rb}$	3/2	3417.341	-0.000995	1, +1>	1007.4	0.170	100.5	0.73	[30, 51]
$^{133}\mathrm{Cs}$	7/2	2298.157	-0.000399	3, -3>	-11.7	28.7	1411.8	75	[48, 52]
$^{52}\mathrm{Cr}$	0	_	_	3, -3>	589.1	1.4	112	6*	[53]

TABLE III. Various parameters for the atomic species discussed in this paper. Values for g_I are from Ref. [54]. Values for A_{hfs} are from [49]. We use $g_J = 2.0023193043622(15)$ from [55]. Other values are from references listed in the table and [3]. * from Ref. [53].

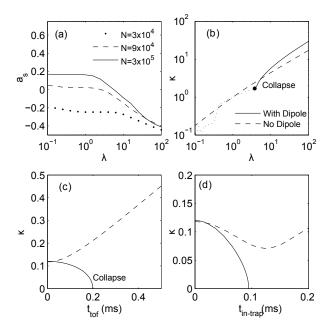


FIG. 8. Effect of MDDI in a 39 K BEC. (a) the calculated threshold a_s between stable and unstable regimes for a range of λ and three representative atom numbers. (b) the BEC aspect ratio over a range of λ , with the collapse regime indicated by the faint dotted line, for which there is no stable solution found for Eqns. 4a and 4b. (c) Evolution of the aspect ratio of the BEC in TOF expansion after release from a trap. In the trap $a_s = 0.5a_0$ (where the BEC is stable), and upon release a_s is tuned to $0.05a_0$ to induce collapse in free expansion. (d) the in-trap evolution of a BEC similar to (c) with a_s tuned to $0.05a_0$ at t=0 to induce in-trap dipolar collapse. Parameters used in the simulation: (a) and (b), $f_{avg} = 700$ Hz; (b), $N = 5 \times 10^5$ and $a_s = 0.05a_0$; (c) and (d), $f_z = 200$ Hz and $f_r = 2000$ Hz with $N = 5 \times 10^5$.



- [5] T. Koch, T. Lahaye, J. Metz, B. Frohlich, A. Griesmaier, and T. Pfau, Nat Phys 4, 218 (2008).
- [6] S. E. Pollack, D. Dries, M. Junker, Y. P. Chen, T. A. Corcovilos, and R. G. Hulet, Phys. Rev. Lett. 102, 090402 (2009), 0811.4456.
- [7] M. Fattori, G. Roati, B. Deissler, C. D'Errico, M. Zaccanti, M. Jona-Lasinio, L. Santos, M. Inguscio, and G. Modugno, Phys. Rev. Lett. 101, 190405 (2008).
- [8] M. Vengalattore, S. R. Leslie, J. Guzman, and D. M.

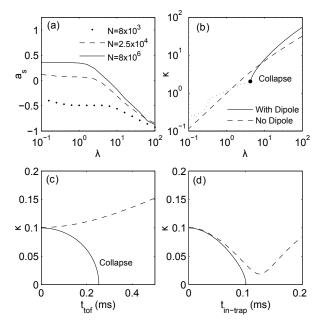


FIG. 9. Effect of MDDI in a 133 Cs BEC. (a) the calculated threshold a_s between stable and unstable regimes for a range of λ and three representative atom numbers. (b) the BEC aspect ratio over a range of λ , with the collapse regime indicated by the faint dotted line, for which there is no stable solution found for Eqns. 4a and 4b. (c) Evolution of the aspect ratio of the BEC in TOF expansion after release from a trap. In the trap $a_s = 5a_0$ (where the BEC is stable), and upon release a_s is tuned to $0.1a_0$ to induce collapse in free expansion. (d) the in trap evolution of a BEC similar to (c) with a_s tuned to $0.1a_0$ at t=0 to induce in-trap dipolar collapse. Parameters used in the simulation: (a) and (b), $f_{avg} = 700$ Hz; (b), $N = 2 \times 10^6$ and $a_s = 0.1a_0$; (c) and (d), $f_z = 200$ Hz and $f_r = 2000$ Hz with $N = 2 \times 10^6$.

- Stamper-Kurn, Physical Review Letters **100**, 170403 (2008).
- [9] M. Lu, N. Q. Burdick, S. H. Youn, and B. L. Lev, Phys. Rev. Lett. 107, 190401 (2011).
- [10] S. Giovanazzi, A. Görlitz, and T. Pfau, Physical Review Letters 89, 130401 (2002).
- [11] S. Ronen, D. C. E. Bortolotti, and J. L. Bohn, Physical Review Letters 98, 030406 (2007).
- [12] R. M. Wilson, S. Ronen, and J. L. Bohn, Physical Review A 80, 023614 (2009).
- [13] S. Yi, L. You, and H. Pu, Physical Review Letters 93,

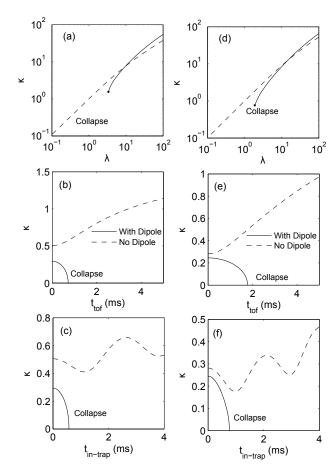


FIG. 10. Effects of MDDI in 164 Dy and 168 Er. The left column (a-c) contains results for 164 Dy and the righ column (a-c) for 168 Er. (a,d) the BEC aspect ratio over a range of λ , with the collapse regime indicated by the faint dotted line, for which there is no stable solution found for Eqns. 4a and 4b. (b,e) Evolution of the aspect ratio of the BEC in TOF expansion after release from a trap. In the trap $a_s = 150a_0$ (where the BEC is stable for both species), and upon release a_s is tuned to $75a_0$ ($50a_0$) for 164 Dy (168 Er) to induce collapse in free expansion. (c,f) the in trap evolution of a BEC similar to (b) with a_s tuned to $75a_0$ ($50a_0$) for 164 Dy (168 Er) at t=0 to induce in-trap dipolar collapse. For all 164 Dy calculations $N=1.5\times 10^4$, and for all 168 Er $N=7\times 10^4$. For (a,d), $f_{avg}=170$ Hz. For (b,c), $f_z=100$ Hz and $f_r=200$ Hz, and for (e,f) $f_z=70$ Hz and $f_r=250$ Hz.

040403 (2004).

- [14] S. Yi and H. Pu, Physical Review Letters 97, 020401 (2006).
- [15] S. Yi and H. Pu, Physical Review A 73, 061602 (2006).
- [16] G. Gligorić, A. Maluckov, L. Hadžievski, and B. A. Malomed, Physical Review A 79, 053609 (2009).
- [17] M. Abad, M. Guilleumas, R. Mayol, M. Pi, and D. M. Jezek, Physical Review A 79, 063622 (2009).
- [18] S. Yi and L. You, Physical Review A 63, 053607 (2001).
- [19] T. Lahaye, T. Koch, B. Fröhlich, M. Fattori, J. Metz, A. Griesmaier, S. Giovanazzi, and T. Pfau, Nature 448, 672 (2007).
- [20] L. Santos, G. V. Shlyapnikov, P. Zoller, and M. Lewen-

- stein, Physical Review Letters 85, 1791 (2000).
- [21] W. Bao, Y. Cai, and H. Wang, J. Comput. Phys. 229, 7874 (2010).
- [22] R. M. W. van Bijnen, N. G. Parker, S. J. J. M. F. Kokkelmans, A. M. Martin, and D. H. J. O'Dell, Physical Review A 82, 033612 (2010).
- [23] I. Sapina, T. Dahm, and N. Schopohl, Physical Review A 82, 053620 (2010).
- [24] V. M. Pérez-García, H. Michinel, J. I. Cirac, M. Lewenstein, and P. Zoller, Phys. Rev. Lett. 77, 5320 (1996).
- [25] S. Yi and L. You, Physical Review A 67, 045601 (2003).
- [26] Electronic dipole-dipole interactions could be similarly characterized but are not considered further in this paper.
- [27] We note that there are limitations to the Gaussian anzatz. For example, it does not account for biconcave structure predicted to occur in pancake traps. However, this is an issue more specific to the pancake traps and only in a certain region of interactions[11]. For most trap geometries (especially cigar traps) and properties studied in this paper, the Gaussian ansatz provides a good model to guide the experimental investigation of MDDI effects.
- [28] Typo in [18, 25] corrected. (S. Yi, Private Communications).
- [29] Code developed for this were written in Matlab, and are available at www.physics.purdue.edu/quantum/MDDI. html and www.abeolson.com/physics/MDDI.html.
- [30] A. Marte, T. Volz, J. Schuster, S. Dürr, G. Rempe, E. G. M. van Kempen, and B. J. Verhaar, Physical Review Letters 89, 283202 (2002).
- [31] C. Chin, V. Vuletic, A. J. Kerman, and S. Chu, Physical Review Letters 85, 2717 (2000).
- [32] B. DeMarco, Quantum Behavior of an Atomic Fermi Gas, Ph.D. thesis, University of Colorado (2001).
- [33] Y. Castin and R. Dum, Physical Review Letters 77, 5315 (1996).
- [34] C. J. Pethick and H. Smith, Bose-Einstein Condensation in Dilute Gases (Cambridge University Press, 2008).
- [35] C. A. Sackett, H. T. C. Stoof, and R. G. Hulet, Phys. Rev. Lett. 80, 2031 (1998).
- [36] E. A. Donley, N. R. Claussen, S. L. Cornish, J. L. Roberts, E. A. Cornell, and C. E. Wieman, Nature 412 (2001).
- [37] We have verified that typical experimental limitations in changing a_s will not limit the observation of this effect, as collapse still occurs even when a_s is changed after a short (a few 100's of μ s for this simulation) TOF.
- [38] D. H. J. O'Dell, S. Giovanazzi, and C. Eberlein, Phys. Rev. Lett. 92, 250401 (2004).
- [39] S. Giovanazzi, L. Santos, and T. Pfau, Phys. Rev. A 75, 015604 (2007).
- [40] G. Bismut, B. Pasquiou, E. Maréchal, P. Pedri, L. Vernac, O. Gorceix, and B. Laburthe-Tolra, Physical review letters 105, 040404 (2010).
- [41] S. E. Pollack, D. Dries, R. G. Hulet, K. M. F. Magalhães, E. A. L. Henn, E. R. F. Ramos, M. A. Caracanhas, and V. S. Bagnato, Physical Review A 81, 053627 (2010).
- [42] J. J. McClelland and J. L. Hanssen, Phys. Rev. Lett. 96, 143005 (2006).
- [43] K. Aikawa, A. Frisch, M. Mark, S. Baier, A. Rietzler, R. Grimm, and F. Ferlaino, Phys. Rev. Lett. 108, 210401 (2012).
- [44] J. Stenger, S. Inouye, M. R. Andrews, H. J. Miesner, D. M. Stamper-Kurn, and W. Ketterle, Physical Review

- Letters 82, 2422 (1999).
- [45] G. Roati, M. Zaccanti, C. D'Errico, J. Catani, M. Modugno, A. Simoni, M. Inguscio, and G. Modugno, Physical Review Letters 99, 010403 (2007).
- [46] T. Kishimoto, J. Kobayashi, K. Noda, K. Aikawa, M. Ueda, and S. Inouye, Physical Review A 79, 031602 (2009).
- [47] S. T. Thompson, E. Hodby, and C. E. Wieman, Physical Review Letters **94**, 020401 (2005).
- [48] T. Weber, J. Herbig, M. Mark, H.-C. Nagerl, and R. Grimm, Science 299, 232 (2003).
- [49] A. Corney, Atomic and laser spectroscopy (Oxford University Press, 2006).
- [50] C. D'Errico, M. Zaccanti, M. Fattori, G. Roati, M. In-

- guscio, G. Modugno, and A. Simoni, New J. Phys. 9, 223 (2007).
- [51] T. Volz, S. Dürr, S. Ernst, A. Marte, and G. Rempe, Physical Review A 68, 010702 (2003).
- [52] C. Chin, V. Vuletić, A. J. Kerman, S. Chu, E. Tiesinga, P. J. Leo, and C. J. Williams, Physical Review A 70, 032701 (2004).
- [53] J. Werner, A. Griesmaier, S. Hensler, J. Stuhler, T. Pfau, A. Simoni, and E. Tiesinga, Physical Review Letters 94, 183201 (2005).
- [54] E. Arimondo, M. Inguscio, and P. Violino, Reviews of Modern Physics 49, 31 (1977).
- [55] B. Taylor and P. Mohr, "The NIST reference on constants, units, and uncertainty," (2006).