# Thermal emission from WASP-24b at 3.6 and 4.5 $\mu m$

A. M. S. Smith<sup>1†</sup>, D. R. Anderson<sup>1</sup>, N. Madhusudhan<sup>2</sup>, J. Southworth<sup>1</sup>, A. Collier Cameron<sup>3</sup>, J. Harrington<sup>4</sup>, C. Hellier<sup>1</sup>, P. F. L. Maxted<sup>1</sup>, D. Pollacco<sup>5</sup>, D. Queloz<sup>6</sup>, B. Smalley<sup>1</sup>, A. H. M. J. Triaud<sup>6</sup>, and P. J. Wheatley<sup>7</sup>

<sup>1</sup> Astrophysics Group, Lennard-Jones Laboratories, Keele University, Keele, Staffordshire, ST5 5BG, UK

<sup>2</sup> Department of Astronomy, Yale University, New Haven, CT 06511, USA

<sup>3</sup> SUPA, School of Physics and Astronomy, University of St. Andrews, North Haugh, St. Andrews, Fife, KY16 9SS, UK

<sup>4</sup> Planetary Sciences Group, Department of Physics, University of Central Florida, Orlando, FL 32816-2385, USA

<sup>5</sup> Astrophysics Research Centre, Physics Building, Queen's University, Belfast, County Antrim, BT7 1NN, UK

<sup>6</sup> Observatoire de Genève, Université de Genève, 51 Chemin des Maillettes, 1290 Sauverny, Switzerland

<sup>7</sup> Department of Physics, University of Warwick, Coventry CV4 7AL, UK

<sup>†</sup>e-mail: amss@astro.keele.ac.uk

Submitted to A&A, 2012 March 27

#### ABSTRACT

*Aims.* We observe occultations of WASP-24b to measure brightness temperatures and to determine whether or not its atmosphere exhibits a thermal inversion (stratosphere).

*Methods.* We observed occultations of WASP-24b at 3.6 and 4.5  $\mu$ m using the Spitzer Space Telescope. It has been suggested that there is a correlation between stellar activity and the presence of inversions, so we analysed existing HARPS spectra in order to calculate log  $R'_{\rm HK}$  for WASP-24 and thus determine whether or not the star is chromospherically active. We also observed a transit of WASP-24b in the Strömgren u and y bands, with the CAHA 2.2-m telescope.

*Results.* We measure occultation depths of  $0.159 \pm 0.013$  per cent at 3.6  $\mu$ m and  $0.202 \pm 0.018$  per cent at 4.5  $\mu$ m. The corresponding planetary brightness temperatures are 1974 ± 71 K and 1944 ± 85 K respectively. Atmosphere models with and without a thermal inversion fit the data equally well; we are unable to constrain the presence of an inversion without additional occultation measurements in the near-IR. We find log  $R'_{\rm HK} = -4.98 \pm 0.12$ , indicating that WASP-24 is not a chromospherically active star. Our global analysis of new and previously-published data has refined the system parameters, and we find no evidence that the orbit of WASP-24b is non-circular.

*Conclusions.* These results emphasise the importance of complementing *Spitzer* measurements with observations at shorter wavelengths to gain a full understanding of hot Jupiter atmospheres.

**Key words.** planetary systems – Planets and satellites: atmospheres – Stars: individual: WASP-24 – Planets and satellites: individual: WASP-24b – Infrared: planetary systems

# 1. Introduction

Observing the occultation of an exoplanet by its host star at nearinfrared wavelengths allows the direct detection of thermal emission from the planet. Since the first such measurement with the *Spitzer Space Telescope* (Charbonneau et al. 2005; Deming et al. 2005), the occultations of numerous planets have been measured using both *Spitzer* at 3.6 to 24  $\mu$ m, and ground-based telescopes at shorter wavelengths.

Measuring the depth of a single occultation allows us to measure the brightness temperature of the dayside of the planet and estimate how efficiently heat is redistributed from the dayside to the nightside. Occultation measurements made at multiple wavelengths enable the construction of a spectral energy distribution (SED) of the planet's dayside atmosphere. The atmospheric depth probed by observations at a given wavelength depends on the opacity of the atmosphere in that passband, meaning that a spectrum can inform us of the vertical structure of the atmosphere. In particular, thermal inversions (stratospheres), where the temperature increases with altitude, have been inferred for some planetary atmospheres on the basis of occultation data.

It was previously suggested that inversions are present in atmospheres hot enough to maintain high-opacity absorbers (such as TiO and VO) in the upper atmosphere (Fortney et al. 2008). More recent results (Machalek et al. 2008; Fressin et al. 2010) and theory (Spiegel et al. 2009), however, have challenged this picture. An alternative hypothesis has been put forward by Knutson et al. (2010), who note the apparent correlation between stellar activity and the absence of a thermal inversion. The planets that lack thermal inversions orbit chromospherically active stars; it is proposed that the high levels of ultraviolet flux associated with chromospheric activity destroy the high-altitude compounds that would otherwise cause inversions. This hypothesis is based on a small number of systems; observations of more planets are required to test it.

WASP-24 is a late-F star which is host to a massive (1.1  $M_{Jup}$ ) transiting planet in a short-period (2.34 d), prograde orbit (Street et al. 2010; Simpson et al. 2011). The stellar flux received by WASP-24b (2.28 × 10<sup>9</sup> Wm<sup>-2</sup>) places the planet well into the pM class proposed by Fortney et al. (2008), so according to this theory a strong inversion should be present. In this paper, we present *Spitzer* occultation observations of WASP-24b at 3.6 and 4.5  $\mu$ m and we measure log  $R'_{HK}$  for WASP-24.

# 2. New observations

#### 2.1. Spitzer occultation photometry

We observed two occultations of the planet WASP-24b by its host star with the *Spitzer Space Telescope* (Werner et al. 2004), during its warm mission, on 2011 April 16 and 2011 April 18. We used the Infrared Array Camera (IRAC; Fazio et al. 2004) in full-array mode ( $256 \times 256$  pixels, 1.2 " pixel<sup>-1</sup>). The first occultation was observed at  $3.6 \,\mu$ m (channel 1) and the second at  $4.5 \,\mu$ m (channel 2). Each of the observations consisted of a total of 2054 exposures, each of 10.4 s duration, spanning a total of 7.46 hours.

We used the images calibrated by the standard *Spitzer* pipeline (version S18.18.0) and delivered to the community as Basic Calibrated Data (BCD). We performed the photometry using the method presented in Anderson et al. (2011b). For each image, we converted flux from MJy sr<sup>-1</sup> to electrons and then used IRAF to perform aperture photometry of the target, using circular apertures with radii ranging from 1.5 to 6.0 pixels. The apertures were centred by fitting a Gaussian profile on the target. We measured the sky background in an annulus centered on the target with an inner radius of 8 pixels and an outer radius of 12 pixels, and subtracted it from the flux measured within the on-source apertures.

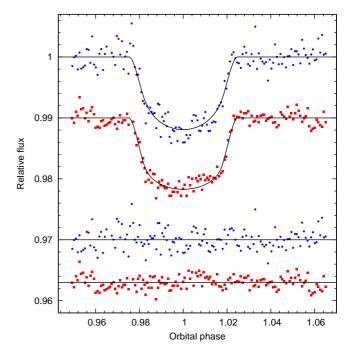
We estimated the photometric uncertainty as the quadrature addition of the uncertainty in the sky background (estimated as the standard deviation of the flux in the sky anulus) in the onsource aperture, the read-out noise, and the Poisson noise of the total background-subtracted counts within the on-source aperture. The mid-exposure times (in the HJD (UTC) time system) are calculated by adding half the integration time (FRAMTIME value in the image headers) to the MHJD\_OBS values, which are the start times of the DCEs (Data Collective Events). These times were then converted to the BJD (TDB) system using the routines of Eastman et al. (2010).

We adopt the aperture radii (2.6 pixels for channel 1 and 2.4 pixels for channel 2) that give the highest signal-to-noise, and the smallest residual scatter in the fitted light curves (see section 3 for details of our fitting procedure). The variation in both the channel 1 and 2 occultation depths is much smaller than 1  $\sigma$  across a wide range in aperture radius.

In order to account for cosmic-ray hits, we rejected any flux measurement that was discrepant with the median of its 20 neighbours (a window width of 4.4 min) by more than four times its theoretical error bar. We also performed a rejection on target position. For each image and for the x and y detector coordinates separately, we computed the difference between the fitted target position and the median of its 20 neighbours. For each dataset, we then calculated the standard deviation,  $\sigma$ , of these *median differences* and rejected any points discrepant by more than 4  $\sigma$ . We reject a total of 82 (4.0 per cent) channel 1 data points (73 on flux, 8 on x-position, and 1 on y-position) and 23 (1.1 per cent) channel 2 data points (18 on flux, 1 on x-position, and 4 on yposition). The post-rejection data are displayed raw and binned in the first and second panels respectively of Figure 1.

# 2.2. CAHA 2.2-m transit photometry

We observed a transit of WASP-24b on 2010 May 05/06 with the CAHA 2.2-m telescope at Calar Alto, Spain. We used the Bonn University Simultaneous CAmera (BUSCA) to observe simultaneously in the Strömgren u, b and y passbands, and the SDSS z passband, with exposure times of 90 to 120 s. Further

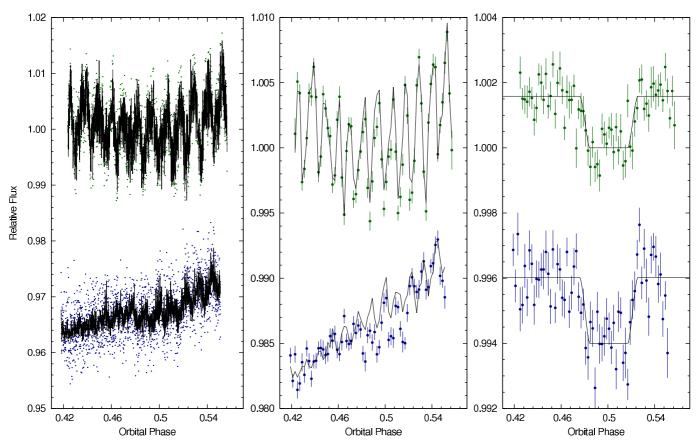


**Fig. 2.** Transit photometry from the CAHA 2.2-m telescope. The upper curve (blue circles) is the transit in the Strömgren u passband, and the curve below it (red squares) is the transit in Strömgren y, offset in flux for clarity. In each case our best fitting model is overplotted (solid line) and the residuals are shown beneath, offset from zero and with the same symbols as the corresponding light curve.

details of our BUSCA observation strategy may be found in Southworth et al. (2012). Aperture photometry was performed using the pipeline of Southworth et al. (2009), which uses the IDL implementation of the DAOPHOT APER algorithm (Stetson 1987) provided by the ASTROLIB library. An ensemble of comparison stars were used and a systematic trend in the form a linear function of time was removed. The b and z-band data were both found to exhibit an unacceptably large scatter, the cause of which is unknown; we use only the Strömgren u and y data in our subsequent analysis. These data are shown overplotted with our best-fitting model in Figure 2.

# 3. Data analysis

Our new Spitzer data and transit photometry were incorporated into a global analysis alongside the following data: a total of 29993 data points from SuperWASP-N and WASP-South, spanning 2008 March 5 to 2010 July 26 (including the 9750 presented by Street et al. 2010 who included only the data taken prior to 2009 April 28); the three complete follow-up transit light curves of Street et al. (2010) from the Liverpool (V+R band), Faulkes North and Faulkes South Telescopes (both PanSTARRS-z band); the ten radial velocities (RVs) measured by the Nordic Optical Telescope, and the eighteen CORALIE RVs presented by Street et al. (2010); and the 63 HARPS radial velocities of Simpson et al. (2011). We analysed the data using an adaptive Markov-chain Monte Carlo (MCMC) algorithm (Collier Cameron et al. 2007; Pollacco et al. 2008; Enoch et al. 2010; see Anderson et al. 2011a for a description of the current version of our code).



**Fig. 1.** In each of the above three plots, the 3.6  $\mu$ m data (green points) are shown above the 4.5  $\mu$ m data (blue points), which is offset in relative flux for clarity. *Left*: Raw *Spitzer* data with the best-fitting trend and occultation models superimposed. *Middle*: The same data binned in phase ( $\Delta \phi = 0.002 \approx 6.74$  min) with the best-fitting trend models superimposed. *Right*: The binned data after dividing by the best-fitting trend models, and with the best-fitting occultation models superimposed. The error bar on each binned measurement in the panels in the middle and on the right is the standard deviation of the points within the bin.

The MCMC proposal parameters (which are defined in Table 3) we used are:  $t_c$ , P,  $(R_{pl}/R_*)^2$ ,  $t_{14}$ , b,  $K_1$ ,  $T_{eff}$ , [Fe/H],  $\sqrt{e} \cos \omega$ ,  $\sqrt{e} \sin \omega$ ,  $\sqrt{v \sin i} \cos \lambda$ ,  $\sqrt{v \sin i} \sin \lambda$ ,  $\Delta F_{3.6}$ , and  $\Delta F_{4.5}$ . At each step in the MCMC procedure, each proposal parameter is perturbed from its previous value by a small, random amount. From the proposal parameters, model light and RV curves are generated and  $\chi^2$  is calculated from their comparison with the data. A step is accepted if  $\chi^2$  (our merit function) is lower than for the previous step, and a step with higher  $\chi^2$  is accepted with probability  $\exp(-\Delta\chi^2/2)$ . In this way, the parameter space around the optimum solution is thoroughly explored. The value and uncertainty for each parameter are taken as the median and central 68.3 per cent confidence interval of the parameter's marginalised posterior probability distribution respectively (e.g. Ford 2006).

The transit light curves were modelled using the formulation of Mandel & Agol (2002) and limb darkening was accounted for using a four-coefficient, non-linear model, employing coefficients appropriate to the passband from the tabulations of Claret (2000, 2004). The coefficients were determined using an initial interpolation in  $\log g_*$  and [Fe/H] (using the values reported in Street et al. 2010), and an interpolation in  $T_{*,\text{eff}}$  at each MCMC step. The coefficient values corresponding to the bestfitting value of  $T_{*,\text{eff}}$  are given in Table 1.

#### 3.1. De-trending Spitzer data

Both the IRAC 3.6 and 4.5  $\mu$ m detectors are known to have an inhomogeneous intra-pixel sensitivity which results in a correlation between the measured flux of a star and its position on the array (e.g. Knutson et al. 2008, and references therein). This, combined with a small, periodic ( $P \approx 40$ min) pointing wobble thought to be caused by thermal cycling of a heater aboard the spacecraft<sup>1</sup>, results in a periodic modulation of the photometry (Fig. 1). We model this so-called 'pixel-phase' effect as a quadratic function of the x and y positions of the centre of the PSF, after Charbonneau et al. (2008). We include in our model the additional cross-term of Désert et al. (2009) as well as a term linear in time, such that the stellar flux relative to its weighted mean,  $df = f - \hat{f}$ , is given by

$$df = a_0 + a_x dx + a_y dy + a_{xy} dx dy + a_{xx} dx^2 + a_{yy} dy^2 + a_t dt$$
(1)

where  $dx = x - \hat{x}$  and  $dy = y - \hat{y}$  are the coordinates of the PSF centre relative to their weighted means, dt is the time elapsed since the first observation, and  $a_0$ ,  $a_x$ ,  $a_y$ ,  $a_{xy}$ ,  $a_{xx}$ ,  $a_{yy}$  and  $a_t$  are the coefficients for which we fit.

At each MCMC step, after dividing the data by the eclipse model we determine the trend model coefficients using the singular value decomposition routine of Press et al. (1992). The

<sup>&</sup>lt;sup>1</sup> http://ssc.spitzer.caltech.edu/warmmission/news/21oct2010memo.pdf

Table 1. Limb-darkening coefficients

Claret band	Light curves	$a_1$	$a_2$	$a_3$	$a_4$
Cousins R	WASP, RISE	0.581	0.011	0.373	-0.236
Sloan z'	FTS, FTN	0.673	-0.353	0.600	-0.303
Strömgren u	BUSCA	0.429	-0.049	1.055	-0.528
Strömgren y	BUSCA	0.498	0.224	0.277	-0.206

Table 2. Trend model parameters and coefficients

	3.6 µm	4.5 μm
Ĵ	193116.39	103427.12
â	79.03	127.44
ŷ	55.37	129.41
$a_0$	$63.9 \pm 5$	$-84.8 \pm 2.4$
$a_x$	$20586 \pm 18$	$-756.4 \pm 5$
$a_{y}$	$-21433 \pm 53$	$-3937.5 \pm 6$
$a_{xy}$	$-9277 \pm 756$	$-6791 \pm 329$
$a_{xx}$	$-26000 \pm 1302$	$7784 \pm 150$
$a_{yy}$	$37604 \pm 891$	$8236 \pm 282$
$a_t$	$-633 \pm 39$	$59 \pm 21$

See Sec 3.1 for the definition of these parameters.

best-fitting trend models are superimposed on the binned photometry in the middle panel of Figure 1, and the trend model coefficients are given in Table 2.

#### 3.2. Photometric noise

We scaled the formal uncertainties of each photometric dataset by an individual factor in order to obtain a reduced  $\chi^2$  of unity. This ensures that each dataset is properly weighted with respect to the others in the MCMC analysis and that realistic uncertainties are obtained. The errors on the transit photometry were multiplied by factors ranging from 0.95 to 2.62, while those on the *Spitzer* channel 1 and 2 data were multiplied by 1.070 and 1.007 respectively. It was not necessary to add any jitter to the RV uncertainties in order to obtain a reduced spectroscopic- $\chi^2$  of unity. We plotted the rms of the binned residuals as a function of bin width to assess the presence of correlated noise in the *Spitzer* light curves (Fig. 3). A small amount of correlated noise is detected in the 4.5 $\mu$ m light curve on timescales of the order of 10 minutes.

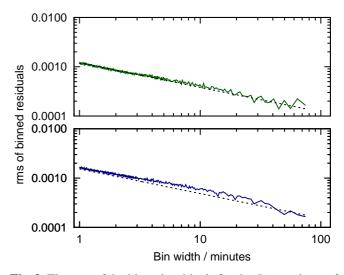
# 3.3. Time systems and light-travel time

The data that we include in our analysis from Street et al. (2010) and Simpson et al. (2011) were originally in the HJD (UTC) and BJD (UTC) time systems. We converted these to the BJD (TDB) system, using the routines described by Eastman et al. (2010), so that there is consistency between all our data. In order to account for the light-travel time across the orbit when comparing transit and occultation photometry, we made a first-order adjustment to the timings of the *Spitzer* data, subtracting 36 s from the time of each observation. For comparison, we measure the mid-occultation time to a precision of 111 s.

# 4. Results

## 4.1. Brightness temperatures

The median values of the system parameters and their associated  $1\sigma$  uncertainties from our MCMC analysis are displayed in Table 3. Our occultation models are shown with the de-trended



**Fig. 3.** The rms of the binned residuals for the *Spitzer* data at 3.6  $\mu$ m (upper) and 4.5  $\mu$ m (lower) (solid lines). The white-noise expectation, where the rms decreases in proportion to the square root of the bin size, is indicated by the dashed line in each panel.

Spitzer photometry in the third panel of Figure 1. We find occultation depths of  $0.159\pm0.013$  percent at  $3.6 \,\mu$ m and  $0.202\pm0.018$ per cent at  $4.5 \,\mu$ m. We calculated corresponding brightness temperatures by equating the occultation depth with the product of  $(R_{\rm pl}/R_*)$  and the ratio of the planet-to-star flux density (calculated using a model stellar spectrum of Kurucz 1979) integrated over the bandpass and corrected with the *Spitzer* transmission curve. We then scaled the planetary blackbody temperature so that the occultation depth equalled the calculated quantity. We find brightness temperatures of  $1974 \pm 71$  K at  $3.6 \,\mu$ m and  $1944 \pm 85$  K at  $4.5 \,\mu$ m. These uncertainties account for only the uncertainty in the occultation depth, which is the dominant source of error.

## 4.2. Orbital eccentricity

Street et al. (2010) found no evidence for a non-zero orbital eccentricity of WASP-24b, and adopted a circular orbital solution. Given the additional constraints that occultation observations place on  $e \sin \omega$ , and particularly  $e \cos \omega$ , we chose not to constrain the orbital eccentricity within our MCMC analysis. We do not detect a non-zero eccentricity with any significance, however. Our median value is  $e = 0.0031^{+0.0097}_{-0.0024}$ , and our  $3\sigma$  upper limit to the eccentricity is 0.0388. Our best-fitting phase of midoccultation,  $\phi_{\text{mid-occ.}} = 0.50028^{+0.00069}_{-0.00049}$ , corresponds to an occultation occurring  $57^{+125}_{-99}$  s later than expected for a circular orbit.

# 5. Discussion

# 5.1. Brightness and equilibrium temperatures

The fact that the 3.6 and 4.5  $\mu$ m brightness temperatures are essentially identical (Table 3; Section 4.1) is suggestive that no strong temperature inversion exists in the atmosphere of WASP-24b. The observed occultation depths are well fitted by a blackbody SED for the planet (Fig. 4), with a best-fitting blackbody temperature of 1952 K.

The brightness temperatures may be compared with equilibrium temperatures calculated under various assumptions. The

#### Table 3. System parameters of WASP-19

Relative planet-to-star flux at 4.5 $\mu$ m $\Delta F_{4.5}$ $0.202 \pm 0.018$ per centPlanet brightness temperature at 3.6 $\mu$ m $T_{b,3.6}$ $1974 \pm 71$ KPlanet brightness temperature at 4.5 $\mu$ m $T_{b,4.5}$ $1944 \pm 85$ KSky-projected stellar rotation velocity $v \sin i$ $5.86 \pm 0.63$ km s <sup>-1</sup> Sky-projected angle between stellar spin and planetary orbit axes $\lambda$ $-5.8 \pm 4.1$ $^{\circ}$ Stellar mass $R_*$ $1.154 \pm 0.025$ $M_{\odot}$ Stellar radius $R_*$ $0.465 \pm 0.028$ $\rho_{\odot}$ Stellar density $\rho_*$ $0.465 \pm 0.017$ (cgs)Stellar effective temperature $T_{*,eff}$ $6038 \pm 95$ KStellar metallicity[Fe/H] $0.099 \pm 0.071$ (dex)	Parameter	Symbol	Value	Unit
$\begin{array}{ccccc} \text{Epoch of mid-transit (BJD, TDB)} & t_c & 2455149.27535 \pm 0.00015 & d \\ \text{Transit duration (from first to fourth contact)} & t_{14} & 0.11364 \pm 0.00682 & d \\ \text{Planet-to-star area ratio} & t_{12} \approx t_{34} & 0.01839 \pm 0.00082 & d \\ \text{Planet-to-star area ratio} & b & 0.669 \pm 0.016 & \\ \text{Orbital inclination} & i & 83.30 \pm 0.30 & \circ \\ \text{Semi-amplitude of the stellar reflex velocity} & K_1 & 150.6 \pm 2.5 & \text{m s}^{-1} \\ \text{Centre-of-mass velocity} & \gamma_{rv1} & -17803 \pm 0.15 & \text{m s}^{-1} \\ \text{Offset between CORALIE and NOT} & \gamma_{CORALIE-NOT} & 102.85 \pm 0.15 & \text{m s}^{-1} \\ \text{Orbital eccentricity} & e & 0.0031_{-0.0024}^{+0.0024} & \text{m s}^{-1} \\ \text{Orbital eccentricity} & e & 0.0031_{-0.0024}^{+0.0024} & \circ \\ \text{Orbital eccentricity} & e & 0.0031_{-0.0024}^{+0.0024} & \circ \\ \text{Orbital eccentricity} & e & 0.0031_{-0.0024}^{+0.0024} & \circ \\ \text{Orbital eccentricity} & e & 0.0004_{-0.0024}^{+0.0007} & \circ \\ \text{Argument of periastron} & \omega & 677_{-148}^{+14} & \circ \\ e & 0.0004_{-0.0024}^{+0.00076} & \circ \\ \text{Outiation duration ingress \approx duration of occultation egress} & 0.11892_{-0.0001}^{+0.0007} & d \\ \text{Duration of occultation ingress \approx duration of occultation egress & t_{56} \approx t_{78} & 0.01862_{-0.0001}^{+0.0007} & d \\ \text{Relative planet-to-star flux at 3.6 \ \mu\text{m} & T_{5.56} & 1974 \pm 71 & \text{K} \\ \text{Planet brightness temperature at 3.6 \ \mu\text{m} & T_{5.56} & 1974 \pm 71 & \text{K} \\ \text{Planet brightness temperature at 3.6 \ \mu\text{m} & T_{5.56} & 1974 \pm 71 & \text{K} \\ \text{Planet brightness temperature at 4.5 \ \mu\text{m} & T_{5.45} & 1944 \pm 85 & \text{K} \\ \text{Sky-projected stellar rotation velocity} & v \sin i & 5.86 \pm 0.63 & \text{km s}^{-1} \\ \text{Sky-projected stellar rotation velocity} & v \sin i & 5.86 \pm 0.63 & \text{km s}^{-1} \\ \text{Stellar mass} & M_* & 1.154 \pm 0.032 & M_{\odot} \\ \text{Stellar mass} & M_* & 1.54 \pm 0.032 & M_{\odot} \\ \text{Stellar metallicity} & P_* & 0.465 \pm 0.017 & \text{(cgs)} \\ \text{Stellar metallicity} & P_* & 0.465 \pm 0.017 & \text{(cgs)} \\ \text{Stellar metallicity} & P_* & 0.465 \pm 0.017 & \text{(cgs)} \\ \text{Stellar metallicity} & P_* & 0.465 \pm 0.017 & \text{(cgs)} \\ Stellar metallicit$	Orbital period	Р	$2.3412132 \pm 0.0000018$	d
$\begin{array}{ccc} \mbox{Transit duration (from first to fourth contact)} & t_{14} & 0.11364 \pm 0.00069 & d \\ \mbox{Duration of transit ingress \approx duration of transit egress} & t_{12} \approx t_{34} & 0.01839 \pm 0.00082 & d \\ \mbox{Planet-to-Star area ratio} & (R_{pl}/R_s)^2 & 0.01102 \pm 0.00013 & \\ \mbox{Dimpact parameter} & b & 0.669 \pm 0.016 & \\ \mbox{Orbital inclination} & i & 83.30 \pm 0.30 & \circ \\ \mbox{Semi-amplitude of the stellar reflex velocity} & K_1 & 150.6 \pm 2.5 & m  {\rm s}^{-1} & \\ \mbox{Offset between CORALIE and NOT} & \gamma_{\rm CORALIE-NOT} & 102.85 \pm 0.15 & m  {\rm s}^{-1} & \\ \mbox{Offset between CORALIE and HARPS} & \gamma_{\rm HARPS-CORALIE} & -14.21 \pm 0.64 & m  {\rm s}^{-1} & \\ \mbox{Offset between CORALIE and HARPS} & \gamma_{\rm HARPS-CORALIE} & -14.21 \pm 0.64 & m  {\rm s}^{-1} & \\ \mbox{Orbital eccentricity} & e & 0.0031^{+0.0097}_{-0.0024} & \\ \mbox{Orbital eccentricity} & e & 0.0038 (3  \sigma) & \\ \mbox{Occultation duration} & 0 & 67^{+24}_{-140} & \circ & \\ \mbox{Occultation duration} & t_{58} & 0.11395^{+0.0008}_{-140} & \\ \mbox{Ouccultation ingress $\pi duration of occultation egress} & t_{56} \approx t_{78} & 0.01862^{+0.00091}_{-0.00091} & \\ \mbox{Output to for cultation ingress $\pi duration of occultation egress} & t_{5.5} & 1974 \pm 71 & K \\ \mbox{Planet brightness temperature at 3.6 $\mu m & T_{5.3.6} & 1974 \pm 71 & K \\ \mbox{Planet brightness temperature at 4.5 $\mu m & T_{5.3.6} & 1974 \pm 71 & K \\ \mbox{Planet brightness temperature at 4.5 $\mu m & T_{5.3.6} & 1974 \pm 71 & K \\ \mbox{Planet brightness temperature at 4.5 $\mu m & T_{5.3.6} & 1974 \pm 71 & K \\ \mbox{Planet brightness temperature at 4.5 $\mu m & T_{5.3.6} & 1974 \pm 71 & K \\ \mbox{Stellar radius} & R_* & 1.354 \pm 0.025 & M_{\odot} \\ \mbox{Stellar radius} & R_* & 1.354 \pm 0.025 & M_{\odot} \\ \mbox{Stellar radius} & R_* & 1.354 \pm 0.025 & M_{\odot} \\ \mbox{Stellar reflex velocity} & P_* & 0.465 \pm 0.017 & (cgs) \\ \mbox{Stellar reflex velocity} & [Fe/H] & 0.099 \pm 0.071 & (dex) \\ \end{tabular}$		tc	$2455149.27535 \pm 0.00015$	d
$ \begin{array}{c c} \text{Duration of transit ingress }\approx \text{duration of transit egress} & t_{12} \approx t_{34} & 0.01839 \pm 0.00082 & \text{d} \\ \text{Planet-to-star area ratio} & (R_p/R_s)^2 & 0.01102 \pm 0.00013 & 0.669 \pm 0.016 & 0.691 \pm 0.00082 & \text{d} \\ \text{Orbital inclination} & i & 83.30 \pm 0.30 & \circ & \\ \text{Semi-amplitude of the stellar reflex velocity} & K_1 & 150.6 \pm 2.5 & \text{m s}^{-1} & -17803 \pm 0.15 & \text{m s}^{-1} & 0.0182 \pm 0.012 \pm 0.00013 & 0.0182 \pm 0.015 & \text{m s}^{-1} & 0.0152 \pm 0.15 & \text{m s}^{-1} & 0.0152 \pm 0.015 & \text{m s}^{-1} & 0.0162 \pm 0.016 & 0.0162 \pm 0.016 & 0.0162 \pm 0.016 & 0.0162 \pm 0.0162 & 0.0131 & 0.0071 & 0.0031 \pm 0.0071 & 0.0031 \pm 0.0071 & 0.0031 \pm 0.0071 & 0.0031 \pm 0.0071 & 0.0031 & 0.0071 & 0.0031 \pm 0.0071 & 0.0031 & 0.00091 & 0.00001 & 0.00001 & 0.00001 & 0.00001 & 0.00001 & 0.00001 & 0.00001 & 0.$		-		
Planet-to-star area ratio $(R_{pl}/R_*)^2$ $0.01102 \pm 0.00013$ Impact parameterb $0.669 \pm 0.016$ Orbital inclinationi $83.30 \pm 0.30$ Semi-amplitude of the stellar reflex velocity $K_1$ $150.6 \pm 2.5$ Centre-of-mass velocity $\gamma_{rv1}$ $-17803 \pm 0.15$ Offset between CORALIE and NOT $\gamma_{CORALIE-NOT}$ $102.85 \pm 0.15$ Offset between CORALIE and HARPS $\gamma_{HARPS-CORALIE}$ $-14.21 \pm 0.64$ Orbital eccentricity $e$ $0.00031_{\pm 0.0021}^{+0.00074}$ Argument of periastron $\omega$ $67_{\pm 0.4}^{-24}$ Occultation, having accounted for light travel time $0.0009_{\pm 0.0028}^{+0.00074}$ Occultation duration $\omega$ $0.0009_{\pm 0.00074}^{-0.00076}$ Duration of occultation ingress $\approx$ duration of occultation egress $L_{56} \approx t_{78}$ $0.01862_{\pm 0.00091}^{+0.00074}$ Relative planet-to-star flux at 3.6 $\mu$ m $\Delta F_{3.6}$ $0.159 \pm 0.013$ per centPlanet brightness temperature at 3.6 $\mu$ m $T_{b.3.5}$ $1974 \pm 71$ KPlanet brightness temperature at $3.6 \mu$ m $T_{b.3.5}$ $1974 \pm 71$ KStellar radius $R_*$ $1.354 \pm 0.025$ $M_{\odot}$ Stellar radius $R_*$ $1.354 \pm 0.032$ $R_{\odot}$ Stellar radius $R_*$ $R_*$ $R_*$ $R_*$ Stellar and $R_*$ $R_*$ <td< td=""><td></td><td></td><td></td><td>d</td></td<>				d
$\begin{array}{c c c c c c c c c c c c c c c c c c c $				
$\begin{array}{cccc} \mbox{Orbital inclination} & i & 83.30 \pm 0.30 & \circ \\ \mbox{Semi-amplitude of the stellar reflex velocity} & K_1 & 150.6 \pm 2.5 & m s^{-1} \\ \mbox{Centre-of-mass velocity} & \gamma_{rv1} & -17803 \pm 0.15 & m s^{-1} \\ \mbox{Offset between CORALIE and NOT} & \gamma_{CORALIE-NOT} & 102.85 \pm 0.15 & m s^{-1} \\ \mbox{Offset between CORALIE and HARPS} & \gamma_{HARPS-CORALIE} & -14.21 \pm 0.64 & m s^{-1} \\ \mbox{Offset between CORALIE and HARPS} & \gamma_{HARPS-CORALIE} & -14.21 \pm 0.64 & m s^{-1} \\ \mbox{Orbital eccentricity} & e & 0.0031_{-0.0077}^{+0.0077} \\ \mbox{Orbital eccentricity} & e & 0.0031_{-100077}^{+0.0077} \\ \mbox{Orbital eccentricity} & e & 0.00044_{-100077}^{+2.46} & \circ \\ \mbox{Occultation, having accounted for light travel time} \\ \mbox{Occultation duration} & 0.0009_{-0.0071}^{+0.0077} \\ \mbox{Occultation ingress} \approx duration of occultation egress & t_{58} & 0.11395_{-0.0038}^{+0.00077} \\ \mbox{Occultation ingress} \approx duration of occultation egress & t_{58} & 0.11395_{-0.0091}^{+0.00071} \\ \mbox{Occultation ingress} & duration of occultation egress & t_{56} \approx t_{78} & 0.01862_{-0.0091}^{+0.00071} \\ \mbox{Occultation ingress} temperature at 3.6 \mbox{$\mu$m} & \Delta F_{3.6} & 0.159 \pm 0.013 \\ \mbox{Planet brightness temperature at 3.6 \mbox{$\mu$m} & T_{b.3.6} & 1974 \pm 71 \\ \mbox{Planet brightness temperature at 3.6 \mbox{$\mu$m} & T_{b.4.5} & 1944 \pm 85 \\ \mbox{Sky-projected stellar rotation velocity} & v \sin i & 5.86 \pm 0.63 & km s^{-1} \\ \mbox{Stellar mass} & M_* & 1.154 \pm 0.025 & M_{\odot} \\ \mbox{Stellar mass} & R_* & 1.354 \pm 0.032 & R_{\odot} \\ \mbox{Stellar matice gravity} & \log g_8 & 4.236 \pm 0.017 & (cgs) \\ \mbox{Stellar metallicity} & \log g_8 & 4.236 \pm 0.017 & (cgs) \\ \mbox{Stellar metallicity} & F_{eff} & 6038 \pm 95 \\ \mbox{Stellar metallicity} & F_{eff} & 6038 \pm 95 \\ \mbox{Stellar metallicity} & F_{eff} & 6038 \pm 95 \\ \mbox{Stellar metallicity} & F_{eff} & 6038 \pm 95 \\ \mbox{Stellar metallicity} & F_{eff} & 6038 \pm 95 \\ \mbox{Stellar metallicity} & F_{eff} & 6038 \pm 95 \\ \mbox{Stellar metallicity} & F_{eff} & 6038 \pm 95 \\ Stellar metal$				
$\begin{array}{cccc} \mbox{Centre-of-mass velocity} & \gamma_{\rm rv1} & -17803 \pm 0.15 & {\rm ms^{-1}} \\ \mbox{Offset between CORALIE and NOT} & \gamma_{\rm CORALIE-NOT} & 102.85 \pm 0.15 & {\rm ms^{-1}} \\ \mbox{Offset between CORALIE and HARPS} & \gamma_{\rm HARPS-CORALIE} & -14.21 \pm 0.64 & {\rm ms^{-1}} \\ \mbox{Orbital eccentricity} & e & 0.0031 \pm 0.0097 \\ \mbox{Argument of periastron} & e & 0.0004 \pm 0.0007 \\ \mbox{ecconstruction, having accounted for light travel time} & \phi_{\rm mid-occ} & 0.0004 \pm 0.00097 \\ \mbox{ecconstruction} & e \sin \omega & 0.0009 \pm 0.0009 \\ \mbox{ecconstruction} & 0.50028 \pm 0.00094 \\ \mbox{output} & e & 0.50028 \pm 0.00094 \\ \mbox{output} & e & 0.00044 \pm 0.00097 \\ \mbox{ecconstruction} & e & \sin \omega & 0.0009 \pm 0.0008 \\ \mbox{Occultation, having accounted for light travel time} & \phi_{\rm mid-occ} & 0.50028 \pm 0.00094 \\ \mbox{Occultation duration} & t_{58} & 0.11395 \pm 0.013 \\ \mbox{Duration of occultation ingress} \approx duration of occultation egress & t_{56} \approx t_{78} & 0.01862 \pm 0.00091 \\ \mbox{det det planet-to-star flux at 3.6 } \mu m & \Delta F_{3.6} & 0.159 \pm 0.013 \\ \mbox{Planet brightness temperature at 3.6 } \mu m & T_{b,3.6} & 1974 \pm 71 & K \\ \mbox{Planet brightness temperature at 3.6 } \mu m & T_{b,3.6} & 1974 \pm 71 & K \\ \mbox{Planet brightness temperature at 4.5 } \mu m & T_{b,4.5} & 1944 \pm 85 & K \\ \mbox{Sky-projected stellar rotation velocity} & \nu \sin i & 5.86 \pm 0.63 & {\rm kms^{-1}} \\ \mbox{Stellar radius} & R_* & 1.154 \pm 0.025 & M_{\odot} \\ \mbox{Stellar aduus} & R_* & 1.354 \pm 0.032 & R_{\odot} \\ \mbox{Stellar aduus} & R_* & 1.354 \pm 0.032 & R_{\odot} \\ \mbox{Stellar aduus} & R_* & 1.354 \pm 0.032 & R_{\odot} \\ \mbox{Stellar surface gravity} & \log g_* & 4.236 \pm 0.017 & (cgs) \\ \mbox{Stellar metallicity} & [Fe/H] & 0.099 \pm 0.071 & (dex) \\ \end{tabular}$	1 1			0
Offset between CORALIE and NOT $\gamma_{CORALIE-NOT}$ $102.85 \pm 0.15$ $m s^{-1}$ Offset between CORALIE and HARPS $\gamma_{HARPS-CORALIE}$ $-14.21 \pm 0.64$ $m s^{-1}$ Orbital eccentricity $e$ $0.0031^{+0.0071}_{-0.0024}$ $< 0.0388(3 \sigma)$ Argument of periastron $\omega$ $67^{\pm 24}_{-149}$ $\circ$ $o$ $67^{\pm 24}_{-149}$ $e \cos \omega$ $0.00044^{+0.00077}_{-0.0028}$ Phase of mid-occultation, having accounted for light travel time $\phi_{mid-occ.}$ $0.50028^{+0.00062}_{-0.00091}$ Occultation duration $t_{58}$ $0.11395^{+0.0101}_{-0.00091}$ dDuration of occultation ingress $\approx$ duration of occultation egress $\delta F_{3.6}$ $0.159 \pm 0.013$ per centRelative planet-to-star flux at 3.6 $\mu$ m $\Delta F_{3.6}$ $1974 \pm 71$ KPlanet brightness temperature at $3.6 \mu$ m $T_{b,3.6}$ $1974 \pm 71$ KPlanet brightness temperature at $4.5 \mu$ m $T_{b,4.5}$ $1944 \pm 85$ KSky-projected stellar rotation velocity $v \sin i$ $5.86 \pm 0.63$ $km s^{-1}$ Stellar mass $M_*$ $1.154 \pm 0.025$ $M_{\odot}$ Stellar radius $R_*$ $1.354 \pm 0.012$ $\rho_{\odot}$ Stellar surface gravity $\log g_*$ $4.236 \pm 0.017$ (cgs)Stellar uensity $\rho_*$ $0.465 \pm 0.028 \rho_{\odot}$ $\phi_{\odot}$ Stellar metallicity $[Fe/H]$ $0.099 \pm 0.071$ (dex)	Semi-amplitude of the stellar reflex velocity	$K_1$	$150.6 \pm 2.5$	${ m m~s^{-1}}$
Offset between CORALIE and HARPS $\gamma_{HARPS-CORALIE}$ $-14.21 \pm 0.64$ m s^{-1}Orbital eccentricity $e$ $0.0031^{+0.0097}_{-0.0024}$ $< 0.0388 (3 \sigma)\circArgument of periastron\omega67^{+24}_{-14}e \cos \omega\circDescentricity\omega67^{+24}_{-14}e \cos \omega\circPhase of mid-occultation, having accounted for light travel timedocultation duration\phi_{mid-occ.}0.50028^{-0.00023}_{-0.00024}t_{58}0.11395^{+0.0003}_{-0.00024}t_{58}dDuration of occultation ingress \approx duration of occultation egressL_{56} \approx t_{78}0.01862^{-0.00091}_{-0.0091}dRelative planet-to-star flux at 3.6 \mum\Delta F_{3.6}0.159 \pm 0.013153.6per centPlanet brightness temperature at 3.6 \mumT_{b,3.6}1974 \pm 71KKPlanet brightness temperature at 4.5 \mumT_{b,4.5}1944 \pm 85KSky-projected stellar rotation velocityv \sin i5.86 \pm 0.63\kappa^{-1}s^{-1}Stellar massM_*1.154 \pm 0.025M_{\odot}M_{\odot}Stellar density\rho_*0.465 \pm 0.028\rho_{\odot}\rho_{\odot}Stellar density\log g_*4.236 \pm 0.017(cgs)cgsStellar density\log g_*4.236 \pm 0.017(cgs)cgsStellar metallicity[Fe/H]0.099 \pm 0.071dex$	Centre-of-mass velocity	$\gamma_{\rm rv1}$	$-17803 \pm 0.15$	
$\begin{array}{ccc} P_{11111} & P_{111111} & P_{111111} & P_{1111111} & P_{1111111111} & P_{111111111111111111111111111111111111$	Offset between CORALIE and NOT	$\gamma_{\text{CORALIE-NOT}}$	$102.85 \pm 0.15$	${ m m~s^{-1}}$
Argument of periastron $\omega$ $67^{+24}_{-149}$ $e \cos \omega$ $\circ$ Phase of mid-occultation, having accounted for light travel time $\phi_{mid-occ.}$ $0.0004^{+0.0007}_{-0.0002}$ $e \sin \omega$ $0.0009^{+0.0001}_{-0.0002}$ $t_{58}$ $0.11395^{+0.0001}_{-0.0002}$ $t_{58}$ $0.11395^{+0.0001}_{-0.0002}$ $d$ Occultation duration $t_{58}$ $0.11395^{+0.0001}_{-0.0002}$ $t_{58}$ $0.01862^{+0.0004}_{-0.0004}$ $d$ Relative planet-to-star flux at 3.6 $\mu$ m $\Delta F_{3.6}$ $0.159 \pm 0.013$ $Per centPer centRelative planet-to-star flux at 4.5 \mum\Delta F_{4.5}0.202 \pm 0.018Per centPer centPlanet brightness temperature at 3.6 \mumT_{b.3.6}1974 \pm 71V_{b.4.5}KPlanet brightness temperature at 4.5 \mumT_{b.4.5}1944 \pm 85KSky-projected stellar rotation velocitySky-projected angle between stellar spin and planetary orbit axes\lambda-5.8 \pm 4.1\circStellar massStellar densityP_*\rho_*0.465 \pm 0.022\rho_{0.00000000000000000000000000000000000$	Offset between CORALIE and HARPS		$-14.21 \pm 0.64$	${ m m~s^{-1}}$
Argument of periastron $\omega$ $67^{+24}_{-149}$ $e \cos \omega$ $\circ$ Phase of mid-occultation, having accounted for light travel time $\phi_{mid-occ.}$ $0.0004^{+0.0007}_{-0.0002}$ $t_{58}$ $0.0009^{+0.0011}_{-0.0002}$ $t_{58}$ $0.11395^{+0.0001}_{-0.0002}$ $t_{58}$ $d$ Duration of occultation ingress $\approx$ duration of occultation egress $t_{56} \approx t_{78}$ $0.01862^{+0.0004}_{-0.0004}$ $d$ Relative planet-to-star flux at 3.6 $\mu$ m $\Delta F_{3.6}$ $0.159 \pm 0.013$ $P = centper centPlanet brightness temperature at 3.6 \mumT_{b.3.6}1974 \pm 71T_{b.4.5}KPlanet brightness temperature at 4.5 \mumT_{b.4.5}1944 \pm 85KSky-projected stellar rotation velocityv \sin i5.86 \pm 0.63Akm s^{-1}$ $\circ$ Stellar mass $M_*$ $1.154 \pm 0.025$ $M_{\odot}$ Stellar radius $\rho_*$ $0.465 \pm 0.028$ $\rho_{\odot}$ $\rho_{\odot}$ Stellar density $\rho_*$ $0.465 \pm 0.017$ (cgs)Stellar metallicity $IP_*$ $0.463 \pm 95$ KStellar metallicity $IP_*$ $0.099 \pm 0.071$ (dex)	Orbital eccentricity	е	$0.0031^{+0.0097}_{-0.0024}$	
$\begin{array}{ccc} e\cos\omega & 0.0004^{+0.0007}_{-0.0028} \\ e\sin\omega & 0.0009^{+0.0011}_{-0.00028} \\ 0.0009^{+0.0011}_{-0.00028} \\ 0.0009^{+0.0011}_{-0.00028} \\ 0.0009^{+0.0011}_{-0.00028} \\ 0.0009^{+0.0011}_{-0.00091} \\ d \end{array}$ Phase of mid-occultation, having accounted for light travel time $\phi_{\text{mid-occ.}}$ $0.50028^{+0.00062}_{-0.00091} \\ ts8 & 0.11395^{-0.00088}_{-0.00091} \\ d \end{array}$ Relative planet-to-star flux at 3.6 $\mu$ m $\Delta F_{3.6}$ $0.159 \pm 0.013$ per cent Relative planet-to-star flux at 4.5 $\mu$ m $\Delta F_{4.5}$ $0.202 \pm 0.018$ per cent Planet brightness temperature at 3.6 $\mu$ m $T_{\text{b},3.6}$ $1974 \pm 71$ K Planet brightness temperature at 4.5 $\mu$ m $T_{\text{b},4.5}$ $1944 \pm 85$ K Sky-projected stellar rotation velocity $v\sin i$ $5.86 \pm 0.63$ km s <sup>-1</sup> ° Stellar mass $M_*$ $1.154 \pm 0.025$ $M_{\odot}$ Stellar radius $R_*$ $1.354 \pm 0.032$ $R_{\odot}$ Stellar radius $R_*$ $0.465 \pm 0.028$ $\rho_{\odot}$ Stellar surface gravity $\log g_*$ $4.236 \pm 0.017$ (cgs) Stellar effective temperature $T_*$ , eff $6038 \pm 95$ K Stellar metallicity $P_*$ $0.099 \pm 0.071$ (dex)			$< 0.0388 (3 \sigma)$	
$\begin{array}{ccc} e\cos\omega & 0.0004^{+0.0007}_{-0.0028} \\ e\sin\omega & 0.0009^{+0.0011}_{-0.00028} \\ 0.0009^{+0.0011}_{-0.00028} \\ 0.0009^{+0.0011}_{-0.00028} \\ 0.0009^{+0.0011}_{-0.00028} \\ 0.0009^{+0.0011}_{-0.00091} \\ d \end{array}$ Phase of mid-occultation, having accounted for light travel time $\phi_{\text{mid-occ.}}$ $0.50028^{+0.00062}_{-0.00091} \\ ts8 & 0.11395^{-0.00088}_{-0.00091} \\ d \end{array}$ Relative planet-to-star flux at 3.6 $\mu$ m $\Delta F_{3.6}$ $0.159 \pm 0.013$ per cent Relative planet-to-star flux at 4.5 $\mu$ m $\Delta F_{4.5}$ $0.202 \pm 0.018$ per cent Planet brightness temperature at 3.6 $\mu$ m $T_{\text{b},3.6}$ $1974 \pm 71$ K Planet brightness temperature at 4.5 $\mu$ m $T_{\text{b},4.5}$ $1944 \pm 85$ K Sky-projected stellar rotation velocity $v\sin i$ $5.86 \pm 0.63$ km s <sup>-1</sup> ° Stellar mass $M_*$ $1.154 \pm 0.025$ $M_{\odot}$ Stellar radius $R_*$ $1.354 \pm 0.032$ $R_{\odot}$ Stellar radius $R_*$ $0.465 \pm 0.028$ $\rho_{\odot}$ Stellar surface gravity $\log g_*$ $4.236 \pm 0.017$ (cgs) Stellar effective temperature $T_*$ , eff $6038 \pm 95$ K Stellar metallicity $P_*$ $0.099 \pm 0.071$ (dex)	Argument of periastron	ω	$67^{+24}_{-149}$	0
Occultation duration $t_{58}$ $0.11395_{-0.0001}^{+0.00101}$ dDuration of occultation ingress $\approx$ duration of occultation egress $t_{56} \approx t_{78}$ $0.01862_{-0.00091}^{+0.00101}$ dRelative planet-to-star flux at 3.6 $\mu$ m $\Delta F_{3.6}$ $0.159 \pm 0.013$ per centPlanet brightness temperature at 3.6 $\mu$ m $\Delta F_{4.5}$ $0.202 \pm 0.018$ per centPlanet brightness temperature at 3.6 $\mu$ m $T_{b,3.6}$ $1974 \pm 71$ KPlanet brightness temperature at 4.5 $\mu$ m $T_{b,4.5}$ $1944 \pm 85$ KSky-projected stellar rotation velocity $v \sin i$ $5.86 \pm 0.63$ km s <sup>-1</sup> Sky-projected angle between stellar spin and planetary orbit axes $\lambda$ $-5.8 \pm 4.1$ $^{\circ}$ Stellar mass $M_*$ $1.154 \pm 0.025$ $M_{\odot}$ Stellar radius $R_*$ $1.354 \pm 0.032$ $R_{\odot}$ Stellar surface gravity $\log g_*$ $4.236 \pm 0.017$ (cgs)Stellar effective temperature $T_{*,eff}$ $6038 \pm 95$ KStellar metallicity[Fe/H] $0.099 \pm 0.071$ (dex)		$e\cos\omega$	$0.00044^{+0.00097}_{-0.00076}$	
Occultation duration $t_{58}$ $0.11395_{-0.0001}^{+0.00101}$ dDuration of occultation ingress $\approx$ duration of occultation egress $t_{56} \approx t_{78}$ $0.01862_{-0.00091}^{+0.00101}$ dRelative planet-to-star flux at 3.6 $\mu$ m $\Delta F_{3.6}$ $0.159 \pm 0.013$ per centPlanet brightness temperature at 3.6 $\mu$ m $\Delta F_{4.5}$ $0.202 \pm 0.018$ per centPlanet brightness temperature at 3.6 $\mu$ m $T_{b,3.6}$ $1974 \pm 71$ KPlanet brightness temperature at 4.5 $\mu$ m $T_{b,4.5}$ $1944 \pm 85$ KSky-projected stellar rotation velocity $v \sin i$ $5.86 \pm 0.63$ km s <sup>-1</sup> Sky-projected angle between stellar spin and planetary orbit axes $\lambda$ $-5.8 \pm 4.1$ $^{\circ}$ Stellar mass $M_*$ $1.154 \pm 0.025$ $M_{\odot}$ Stellar radius $R_*$ $1.354 \pm 0.032$ $R_{\odot}$ Stellar surface gravity $\log g_*$ $4.236 \pm 0.017$ (cgs)Stellar effective temperature $T_{*,eff}$ $6038 \pm 95$ KStellar metallicity[Fe/H] $0.099 \pm 0.071$ (dex)		$e\sin\omega$	$0.0009^{+0.0011}_{-0.0028}$	
Occultation duration $t_{58}$ $0.11395_{-0.0001}^{+0.00101}$ dDuration of occultation ingress $\approx$ duration of occultation egress $t_{56} \approx t_{78}$ $0.01862_{-0.00091}^{+0.00101}$ dRelative planet-to-star flux at 3.6 $\mu$ m $\Delta F_{3.6}$ $0.159 \pm 0.013$ per centPlanet brightness temperature at 3.6 $\mu$ m $\Delta F_{4.5}$ $0.202 \pm 0.018$ per centPlanet brightness temperature at 3.6 $\mu$ m $T_{b,3.6}$ $1974 \pm 71$ KPlanet brightness temperature at 4.5 $\mu$ m $T_{b,4.5}$ $1944 \pm 85$ KSky-projected stellar rotation velocity $v \sin i$ $5.86 \pm 0.63$ km s <sup>-1</sup> Sky-projected angle between stellar spin and planetary orbit axes $\lambda$ $-5.8 \pm 4.1$ $^{\circ}$ Stellar mass $M_*$ $1.154 \pm 0.025$ $M_{\odot}$ Stellar radius $R_*$ $1.354 \pm 0.032$ $R_{\odot}$ Stellar surface gravity $\log g_*$ $4.236 \pm 0.017$ (cgs)Stellar effective temperature $T_{*,eff}$ $6038 \pm 95$ KStellar metallicity[Fe/H] $0.099 \pm 0.071$ (dex)	Phase of mid-occultation, having accounted for light travel time	$\phi_{ m mid-occ}$	$0.50028^{+0.00062}_{-0.00040}$	
Duration of occultation ingress $\approx$ duration of occultation egress $t_{56} \approx t_{78}$ $0.01862^{+0.00104}_{-0.00091}$ dRelative planet-to-star flux at 3.6 $\mu$ m $\Delta F_{3.6}$ $0.159 \pm 0.013$ per centRelative planet-to-star flux at 4.5 $\mu$ m $\Delta F_{4.5}$ $0.202 \pm 0.018$ per centPlanet brightness temperature at 3.6 $\mu$ m $T_{b,3.6}$ $1974 \pm 71$ KPlanet brightness temperature at 4.5 $\mu$ m $T_{b,4.5}$ $1944 \pm 85$ KSky-projected stellar rotation velocity $v \sin i$ $5.86 \pm 0.63$ km s <sup>-1</sup> Sky-projected angle between stellar spin and planetary orbit axes $\lambda$ $-5.8 \pm 4.1$ $^{\circ}$ Stellar mass $R_*$ $1.154 \pm 0.025$ $M_{\odot}$ Stellar radius $R_*$ $0.465 \pm 0.028$ $\rho_{\odot}$ Stellar surface gravity $\log g_*$ $4.236 \pm 0.017$ (cgs)Stellar metallicity $F_*$ $0.099 \pm 0.071$ (dex)			$0.11395^{+0.00101}_{+0.00088}$	d
Relative planet-to-star flux at 4.5 $\mu$ m $\Delta F_{4.5}$ $0.202 \pm 0.018$ per centPlanet brightness temperature at 3.6 $\mu$ m $T_{b,3.6}$ $1974 \pm 71$ KPlanet brightness temperature at 4.5 $\mu$ m $T_{b,4.5}$ $1944 \pm 85$ KSky-projected stellar rotation velocity $v \sin i$ $5.86 \pm 0.63$ km s <sup>-1</sup> Sky-projected angle between stellar spin and planetary orbit axes $\lambda$ $-5.8 \pm 4.1$ °Stellar mass $M_*$ $1.154 \pm 0.025$ $M_{\odot}$ Stellar radius $R_*$ $1.354 \pm 0.032$ $R_{\odot}$ Stellar density $\rho_*$ $0.465 \pm 0.028$ $\rho_{\odot}$ Stellar surface gravity $\log g_*$ $4.236 \pm 0.017$ (cgs)Stellar metallicity $T_{*,eff}$ $6038 \pm 95$ KStellar metallicity[Fe/H] $0.099 \pm 0.071$ (dex)	Duration of occultation ingress $\approx$ duration of occultation egress	$t_{56} \approx t_{78}$	$0.01862^{+0.00184}_{-0.00091}$	d
Sky-projected angle between stellar spin and planetary orbit axes $\lambda$ $-5.8 \pm 4.1$ °Stellar mass $M_*$ $1.154 \pm 0.025$ $M_{\odot}$ Stellar radius $R_*$ $1.354 \pm 0.032$ $R_{\odot}$ Stellar density $\rho_*$ $0.465 \pm 0.028$ $\rho_{\odot}$ Stellar surface gravity $\log g_*$ $4.236 \pm 0.017$ (cgs)Stellar effective temperature $T_{*,eff}$ $6038 \pm 95$ KStellar metallicity[Fe/H] $0.099 \pm 0.071$ (dex)	Relative planet-to-star flux at 4.5 $\mu$ m Planet brightness temperature at 3.6 $\mu$ m	$\Delta F_{4.5}$ $T_{\mathrm{b},3.6}$	$0.202 \pm 0.018$ 1974 ± 71	
Sky-projected angle between stellar spin and planetary orbit axes $\lambda$ $-5.8 \pm 4.1$ °Stellar mass $M_*$ $1.154 \pm 0.025$ $M_{\odot}$ Stellar radius $R_*$ $1.354 \pm 0.032$ $R_{\odot}$ Stellar density $\rho_*$ $0.465 \pm 0.028$ $\rho_{\odot}$ Stellar surface gravity $\log g_*$ $4.236 \pm 0.017$ (cgs)Stellar effective temperature $T_{*,eff}$ $6038 \pm 95$ KStellar metallicity[Fe/H] $0.099 \pm 0.071$ (dex)	Sky-projected stellar rotation velocity	v sin i	$5.86 \pm 0.63$	km s <sup>-1</sup>
Stellar radius $R_*$ $1.354 \pm 0.032$ $R_{\odot}$ Stellar density $\rho_*$ $0.465 \pm 0.028$ $\rho_{\odot}$ Stellar surface gravity $\log g_*$ $4.236 \pm 0.017$ (cgs)         Stellar effective temperature $T_{*,eff}$ $6038 \pm 95$ K         Stellar metallicity       [Fe/H] $0.099 \pm 0.071$ (dex)				°
Stellar radius $R_*$ $1.354 \pm 0.032$ $R_{\odot}$ Stellar density $\rho_*$ $0.465 \pm 0.028$ $\rho_{\odot}$ Stellar surface gravity $\log g_*$ $4.236 \pm 0.017$ (cgs)         Stellar effective temperature $T_{*,eff}$ $6038 \pm 95$ K         Stellar metallicity       [Fe/H] $0.099 \pm 0.071$ (dex)	Stellar mass	$M_{*}$	$1.154 \pm 0.025$	$M_{\odot}$
Stellar density $\rho_*$ $0.465 \pm 0.028$ $\rho_{\odot}$ Stellar surface gravity $\log g_*$ $4.236 \pm 0.017$ (cgs)Stellar effective temperature $T_{*,eff}$ $6038 \pm 95$ KStellar metallicity[Fe/H] $0.099 \pm 0.071$ (dex)	Stellar radius	$R_*$		$R_{\odot}$
Stellar surface gravity $\log g_*$ $4.236 \pm 0.017$ (cgs)Stellar effective temperature $T_{*,eff}$ $6038 \pm 95$ KStellar metallicity[Fe/H] $0.099 \pm 0.071$ (dex)	Stellar density	$ ho_*$	$0.465 \pm 0.028$	-
Stellar effective temperature $T_{*,eff}$ $6038 \pm 95$ KStellar metallicity[Fe/H] $0.099 \pm 0.071$ (dex)	Stellar surface gravity	$\log g_*$	$4.236 \pm 0.017$	•. •
Stellar metallicity $[Fe/H]$ $0.099 \pm 0.071$ $(dex)$			$6038 \pm 95$	
	Stellar metallicity	[Fe/H]	$0.099 \pm 0.071$	(dex)
Planet mass $M_{\rm pl}$ $1.091 \pm 0.025$ $M_{\rm Jup}$	Planet mass	$M_{ m pl}$	$1.091 \pm 0.025$	$M_{ m Jup}$
Planet radius $R_{\rm pl}$ 1.383 ± 0.039 $R_{\rm Jup}$	Planet radius	$R_{ m pl}$		$R_{ m Jup}$
Planet density $\rho_{\rm pl}$ $0.412 \pm 0.032$ $\rho_{\rm Jup}$		$ ho_{ m pl}$	$0.412 \pm 0.032$	$ ho_{ ext{Jup}}$
Planet surface gravity $\log g_{\rm P}$ 3.115 ± 0.022 (cgs)			$3.115 \pm 0.022$	
Scaled orbital major semi-axis $a/R_*$ 5.75 ± 0.11		$a/R_*$	$5.75 \pm 0.11$	
Orbital major semi-axis $a = 0.03619 \pm 0.00027$ AU			$0.03619 \pm 0.00027$	AU
Planet equilibrium temperature <sup>†</sup> (full redistribution) $T_{P,A=0,f=1}$ 1781 ± 34 K	Planet equilibrium temperature <sup>†</sup> (full redistribution)	$T_{\mathrm{P,A=0,f=1}}$	$1781 \pm 34$	Κ
Planet equilibrium temperature <sup>†</sup> (day side redistribution) $T_{P,A=0,f=2}$ 2118 ± 41 K			$2118 \pm 41$	Κ
Planet equilibrium temperature <sup>†</sup> (instant re-radiation) $T_{P,A=0,f=8/3}$ 2276 ± 44 K	Planet equilibrium temperature <sup>†</sup> (instant re-radiation)	$T_{\rm P,A=0,f=8/3}$	$2276 \pm 44$	Κ

<sup>†</sup>  $T_{P,A=0,f} = f^{\frac{1}{4}} T_{eff} \sqrt{\frac{R_*}{2a}}$  where *f* is the redistribution factor, with f = 1 for full redistribution, f = 2 for dayside redistribution and f = 8/3 for instant re-radiation (Cowan & Agol 2011). We assumed the planet albedo to be zero, A = 0.

equilibrium temperature for a zero-albedo planet is given by

$$T_{\rm P,A=0} = f^{\frac{1}{4}} T_{*,\rm eff} \sqrt{\frac{R_*}{2a}},$$
 (2)

where f parameterises the redistribution of heat; f = 1 indicates isotropic re-radiation over the whole planet (i.e. the redistribution of heat from the dayside to the nightside is fully efficient). The case where the heat is uniformly distributed on the dayside of the planet, but there is no redistribution of heat to the nightside corresponds to f = 2. A third case, corresponding to  $f = \frac{8}{3}$  (equivalent to  $\varepsilon = 0$  and  $f = \frac{2}{3}$  in the notations of Cowan & Agol 2011 and López-Morales & Seager 2007 respectively), occurs when the incident radiation is immediately re-radiated and there is no redistribution of heat within even the

dayside. Because the hottest region of the dayside is most visible close to occultation, a deeper occultation is observed than if the dayside had a uniform temperature.

The zero-albedo equilibrium temperatures for the three aforementioned cases are presented at the bottom of Table 3. Our brightness temperatures fall between the equilibrium temperatures for f = 1 and f = 2, suggesting that there is significant redistribution of heat to the nightside. We find a dimensionless dayside effective temperature, the  $T_d/T_0$  of Cowan & Agol (2011), of 0.77  $\pm$  0.03. In a plot of  $T_d/T_0$  vs. the maximum-expected dayside temperature (Fig. 7 of Cowan & Agol 2011), WASP-24b is placed close to TrES-4b, amongst the main cluster of points.

# 5.2. Atmosphere model

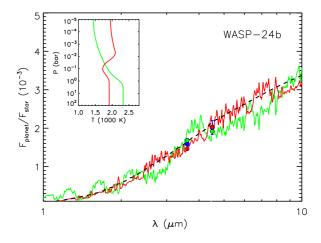
We model the dayside thermal emission from WASP-24b using the exoplanetary atmospheric modeling and retrieval method of Madhusudhan & Seager (2009, 2010). The model computes line-by-line radiative transfer in a plane parallel atmosphere in local thermodynamic equilibrium. The model assumes hydrostatic equilibrium and global energy balance. The model atmosphere includes the major sources of opacity expected in hot hydrogen-dominated giant planet atmospheres, namely, molecular absorption due to H<sub>2</sub>O, CO, CH<sub>4</sub>, and CO2, and continuum opacity due to H<sub>2</sub>-H<sub>2</sub> collision-induced absorption (CIA). Our molecular line-lists were obtained from Freedman et al. (2008), Freedman (2009, private comm.), and Rothman et al. (2005), and we use the CIA opacities from Borysow et al. (1997) and Borysow (2002). The chemical composition and the temperature structure of the atmosphere are input parameters to the model. Given a set of atmospheric observations, we explore the space of chemical composition and temperature structure to determine the regions constrained by the data for a desired level of confidence (e.g. Madhusudhan et al. 2011). However, given that we have only two data points at present, a unique fit to the composition and temperature structure is not feasible. Consequently, we fix the molecular mixing ratios under the assumption of chemical equilibrium with solar elemental abundances (e.g. Burrows & Sharp 1999), and explore the range of temperature structures required to explain the data.

We find that both our planet-star flux ratios can be explained by a planetary blackbody at 1900 K. Consequently, the data are consistent with an isothermal atmosphere. However, an isothermal temperature structure over the entire atmosphere is unrealistic in radiatively efficient atmospheres at low optical depth (e.g. Hansen 2008). More realistic is an atmosphere with temperature decreasing outward, i.e. one without a thermal inversion; such an atmosphere explains the data just as well (Fig. 4, green curve). However, a second model with identical chemical composition, but with an inversion is an equally good fit to the data (Fig 4, red curve). Both models predict very efficient day-night heat redistribution; the inversion model has 50 per cent redistribution, and the non-inversion model 40 per cent. Our two Spitzer data points are therefore insufficient to constrain the presence of a thermal inversion in the atmosphere of WASP-24b. The two models predict different flux ratios in the near-IR, so a measurement of the occultation depth at one or more near-IR wavelengths (e.g. J, H, K-bands) would break the degeneracy between the models.

#### 5.3. Thermal inversion

Knutson et al. (2010) note a correlation between the presence / absence of thermal inversions in the atmospheres of hot Jupiters and stellar activity. Planets orbiting active stars are found to lack stratospheres, perhaps because the high-levels of ultraviolet flux associated with chromospherically active stars destroys the high-altitude sources of opacity thought to be responsible for thermal inversions.

We determined the log  $R'_{\rm HK}$  activity index (Noyes et al. 1984) of WASP-24 by measuring the weak emission in the cores of the Ca II H+K lines, using the HARPS spectra obtained by Simpson et al. (2011) and the method of Lovis et al. (2011). Using the spectra with the highest signal-to-noise, we find log  $R'_{\rm HK} = -4.98 \pm 0.12$ . This places (although not conclusively) WASP-24 among the inactive stars ( $-5.5 < \log R'_{\rm HK} < -4.9$ ) that Knutson et al. (2010) finds are host to planets with inversions. Furthermore, we find no evidence in the long-baseline WASP



**Fig. 4.** Spectral energy distribution of WASP-24b relative to that of its host star. The blue circles with error bars are our best-fitting occultation depths. The light green line is a model-atmosphere spectrum, based on a model which assumes solar abundances in thermochemical equilibrium and lacks a temperature inversion, and the dark red line is a model with a temperature inversion. The band-integrated model fluxes are indicated with circles of the corresponding colours. The dashed black line shows a planetary black body model with a temperature of 1900 K. Inset: temperature-pressure profiles for our models.

light curves for evidence of any rotational variability (there is no periodic variation above 1 mmag at a confidence level of 95 per cent). Rotational modulation is indicative of stellar chromospheric activity, and is observed in e.g. WASP-19, which has  $\log R'_{\rm HK}$  in the region of -4.5 (Anderson et al. 2011c).

We calculate the model-independent, empirical metric of Knutson et al. (2010) for classifying hot Jupiter spectra, finding  $\zeta = -0.005 \pm 0.025$  per cent  $\mu$ m<sup>-1</sup> (adopting the notation of Anderson et al. 2011c). This value suggests an inversion is present, but is close to the boundary between inverted and noninverted atmospheres ( $\approx -0.05$  per cent  $\mu$ m<sup>-1</sup>). On a plot of log  $R'_{\rm HK}$  vs.  $\zeta$  (Fig. 5 of Knutson et al. 2010), WASP-24b lies in the upper left corner of the cluster of planets classified as having inversions, very close to XO-1b.

## 6. Conclusions

We have detected thermal emission from WASP-24b at 3.6 and 4.5  $\mu$ m. Our measured occultation depths correspond to planetary brightness temperatures which are very similar in the two bandpasses; a blackbody planetary model is a good fit to the data. Theoretical model atmospheres which have so-lar abundances, both with and without a thermal inversion are also a good fit (Fig. 4). We are unable to constrain the presence of the thermal inversion in the atmosphere predicted by both the TiO/VO (Fortney et al. 2008) and the stellar activity (Knutson et al. 2010) hypotheses.

With  $\log R'_{HK} = 4.98 \pm 0.12$ , WASP-24 appears to be chromospherically inactive, however the relatively large uncertainty on this value means that the star is close to the boundary between active and inactive stars, although nothing else about the star suggests that it has an active chromosphere. This system would therefore present a challenge to the stellar activity hypothesis if near-IR occultation measurements were found to favour an atmosphere lacking an inversion.

We find the orbit of WASP-24b to be consistent with a circular orbit; we place a  $3\sigma$  upper limit of 0.039 to the orbital eccentricity.

Acknowledgements. This work is based on observations made with the Spitzer Space Telescope, which is operated by the Jet Propulsion Laboratory, California Institute of Technology under a contract with NASA.

## References

- Anderson, D. R., Collier Cameron, A., Gillon, M., et al. 2011a, A&A, 534, A16 Anderson, D. R., Smith, A. M. S., Lanotte, A. A., et al. 2011b, MNRAS, 416,
- 2108
- Anderson, D. R., Smith, A. M. S., Madhusudhan, N., et al. 2011c, ArXiv e-prints Borysow, A. 2002, A&A, 390, 779
- Borysow, A. 2002, A&A, 550, 775 Borysow, A., Jorgensen, U. G., & Zheng, C. 1997, A&A, 324, 185
- Burrows, A. & Sharp, C. M. 1999, ApJ, 512, 843
- Charbonneau, D., Allen, L. E., Megeath, S. T., et al. 2005, ApJ, 626, 523
- Charbonneau, D., Knutson, H. A., Barman, T., et al. 2008, ApJ, 686, 1341
- Claret, A. 2000, A&A, 363, 1081
- Claret, A. 2004, A&A, 428, 1001
- Collier Cameron, A., Wilson, D. M., West, R. G., et al. 2007, MNRAS, 380, 1230
- Cowan, N. B. & Agol, E. 2011, ApJ, 729, 54
- Deming, D., Seager, S., Richardson, L. J., & Harrington, J. 2005, Nature, 434, 740
- Désert, J.-M., Lecavelier des Etangs, A., Hébrard, G., et al. 2009, ApJ, 699, 478
- Eastman, J., Siverd, R., & Gaudi, B. S. 2010, PASP, 122, 935
- Enoch, B., Collier Cameron, A., Parley, N. R., & Hebb, L. 2010, A&A, 516, A33+
- Fazio, G. G., Hora, J. L., Allen, L. E., et al. 2004, ApJS, 154, 10
- Ford, E. B. 2006, ApJ, 642, 505
- Fortney, J. J., Lodders, K., Marley, M. S., & Freedman, R. S. 2008, ApJ, 678, 1419
- Freedman, R. S., Marley, M. S., & Lodders, K. 2008, ApJS, 174, 504
- Fressin, F., Knutson, H. A., Charbonneau, D., et al. 2010, ApJ, 711, 374
- Hansen, B. M. S. 2008, ApJS, 179, 484
- Knutson, H. A., Charbonneau, D., Allen, L. E., Burrows, A., & Megeath, S. T. 2008, ApJ, 673, 526
- Knutson, H. A., Howard, A. W., & Isaacson, H. 2010, ApJ, 720, 1569
- Kurucz, R. L. 1979, ApJS, 40, 1
- López-Morales, M. & Seager, S. 2007, ApJL, 667, L191
- Lovis, C., Dumusque, X., Santos, N. C., et al. 2011, ArXiv e-prints
- Machalek, P., McCullough, P. R., Burke, C. J., et al. 2008, ApJ, 684, 1427
- Madhusudhan, N., Harrington, J., Stevenson, K. B., et al. 2011, Nature, 469, 64
- Madhusudhan, N. & Seager, S. 2009, ApJ, 707, 24
- Madhusudhan, N. & Seager, S. 2010, ApJ, 725, 261
- Mandel, K. & Agol, E. 2002, ApJ, 580, L171
- Noyes, R. W., Weiss, N. O., & Vaughan, A. H. 1984, ApJ, 287, 769
- Pollacco, D., Skillen, I., Collier Cameron, A., et al. 2008, MNRAS, 385, 1576
- Press, W. H., Teukolsky, S. A., Vetterling, W. T., & Flannery, B. P. 1992, Numerical recipes in FORTRAN. The art of scientific computing, ed. Press, W. H., Teukolsky, S. A., Vetterling, W. T., & Flannery, B. P.
- Rothman, L. S., Jacquemart, D., Barbe, A., et al. 2005, J. Quant. Spec. Radiat. Transf., 96, 139
- Simpson, E. K., Pollacco, D., Cameron, A. C., et al. 2011, MNRAS, 414, 3023
- Southworth, J., Hinse, T. C., Jørgensen, U. G., et al. 2009, MNRAS, 396, 1023
- Southworth, J., Mancini, L., Maxted, P. F. L., et al. 2009, Mittel B, 590
- Spiegel, D. S., Silverio, K., & Burrows, A. 2009, ApJ, 699, 1487
- Stetson, P. B. 1987, PASP, 99, 191
- Street, R. A., Simpson, E., Barros, S. C. C., et al. 2010, ApJ, 720, 337
- Werner, M. W., Roellig, T. L., Low, F. J., et al. 2004, ApJS, 154, 1