Production and evolution of Li, Be and B isotopes in the Galaxy

N.Prantzos¹

Institut d'Astrophysique de Paris, UMR7095 CNRS, Univ.P. & M.Curie, 98bis Bd. Arago, 75104 Paris, France; e-mail: prantzos@iap.fr

ABSTRACT

Context. We reassess the problem of the production and evolution of the light elements Li, Be and B and of their isotopes in the Milky Way in the light of new observational and theoretical developments.

Aims. The main novelty is the introduction of a new scheme for the origin of Galactic cosmic rays (GCR), which for the first time enables a self-consistent calculation of their composition during galactic evolution.

Methods. The scheme accounts for key features of the present-day GCR source composition, it is based on the wind yields of the Geneva models of rotating, mass-losing stars and it is fully coupled to a detailed galactic chemical evolution code.

Results. We find that the adopted GCR source composition accounts naturally for the observations of primary Be and helps understanding why Be follows Fe more closely than O. We find that GCR produce $\sim 70\%$ of the solar $^{11}\text{B}/^{10}\text{B}$ isotopic ratio; the remaining 30% of ^{11}B presumably result from ν -nucleosynthesis in massive star explosions. We find that GCR and primordial nucleosynthesis can produce at most $\sim 30\%$ of solar Li. At least half of the solar Li has to originate in low-mass stellar sources (red giants, asymptotic giant branch stars, or novae), but the required average yields of those sources are found to be much higher than obtained in current models of stellar nucleosynthesis. We also present radial profiles of LiBeB elemental and isotopic abundances in the Milky Way disc. We argue that the shape of those profiles - and the late evolution of LiBeB in general - reveals important features of the production of those light elements through primary and secondary processes.

Key words. Cosmic rays - acceleration of particles - abundances - Milky Way: evolution

1. Introduction

The idea that the light and fragile elements Li, Be and B are produced by the interaction of the energetic nuclei of galactic cosmic rays (CGR) with the nuclei of the interstellar medium (ISM) was introduced 40 years ago (Reeves et al. 1970; Meneguzzi et al. 1971, hereafter MAR). In those early works it was shown that taking into account the relevant cross-sections and with plausible assumptions about the GCR properties - source composition, intensity, and spectrum - one may reproduce the abundances of those light elements observed in GCR and in meteorites (=pre-solar) reasonably well. The only exception is Li, which can have only a minor contribution (<20%) from GCR and requires a stellar source. Despite more than 30 years of theoretical and observational work, the stellar source of Li remains elusive at present.

A new impetus was given to the subject by observations of halo stars in the 1990ies showing that Be and B behave as Fe, i.e. as primary elements (Gilmore et al. 1992; Ryan et al. 1992; Duncan et al. 1992), contrary to theoretical expectations. The reason for this "puzzling" behaviour was rapidly inferred by Duncan et al. (1992): GCR must have a metallicity-independent composition to produce primary LiBeB (see also Prantzos 1993). Other ideas (e.g. Prantzos et al. 1993) were only partially successful in that respect (see Reeves 1994 for a summary of the situation in the mid-90ies). Ramaty et al. (1997) showed that a metallicity-independent GCR composition is the only viable alternative for energetic reasons: if in the early Galaxy GCR had a metallic content much lower than today, they would need

much more energy than supernovae can provide to always yield primary Be. It was claimed that GCR can aquire a metallicity-independent composition in the environment of superbubbles, powered and enriched by the ejecta of dozens of massive stars and supernovae (Higdon et al. 1997). In the absence of convincing alternatives, the "superbubble paradigm" became the physical explanation for both the origin of GCR (e.g. Parizot et al. 2004) and - by default - for primary Be (despite some criticism, e.g. in Prantzos 2006a).

Independently of the crucial question of the GCR origin, the Be and B observations of the 1990ies made it necessary to link the physics of GCR to detailed models of galactic chemical evolution (Prantzos et al. 1993; Ramaty et al. 1997). In the past few years, important developments occured in both observations and theory, making a reassessment of this vast subject necessary.

From the observational side, large surveys of Be in stars of low metallicities (Primas 2010; Tan et al. 2009; Smiljianic et al. 2009; Boesgaard et al. 2011) considerably improved the statistics of the Be vs Fe, but also of Be vs. O relationships, providing combined and tighter constraints to models than those previously available. Furthermore, observations of Li isotopic ratios became available, both in low-metallicity halo stars (Asplund et al. 2006; Garcia-Perez et al. 2009) and in the local ISM (Kawanomoto et al. 2009). The former, suggesting a surprisingly high ⁶Li/⁷Li ratio in the early Galaxy, stimulated a large body of theoretical work (see Prantzos 2006b and references therein) but remains controversial (Spite and Spite 2010 and references

therein); the latter, combined to the well-known meteoritic ratio of $^6\mathrm{Li}/^7\mathrm{Li}$, constrains the late evolution of Li isotopes in the local region of the Galaxy.

On the theoretical side, Prantzos (2012) argued that GCR are accelerated mainly by the forward shocks of supernova explosions, propagating through the winds of massive stars and the ISM. By using detailed recent models of nucleosynthesis in massive, mass losing stars, he showed quantitatively that the most prominent feature of the observed GCR composition, namely the high isotopic ²²Ne/²⁰Ne ratio (~5 times solar), can be nicely obtained if acceleration occurs in the early Sedov phase of supernova remnants, for shock velocities >1500 km/s. Furthermore, models of rotating, mass-losing stars were calculated by the Geneva group (Hirschi et al. 2005), showing that the amounts of CNO nuclei released in the stellar winds are almost independent of stellar metallicity (Hirschi 2006). These theoretical results open the way, for the first time, for a self-consistent calculation of the GCR composition (and the resulting LiBeB production from spallation of CNO) throughout the whole Galactic evolution.

The aim of this work is threefold: 1) to evaluate the GCR (spallogenic) production of LiBeB on the basis of the new scheme for the GCR origin; 2) to constrain the yields of the stellar sources of Li by removing the contribution of GCR and primordial nucleosynthesis; 3) to explore the late evolution of the Li and B isotopic ratios, both in the solar neighbourhood and in the Galactic disc, to assess the importance of the secondary component of their production (which reveals itself only at high metallicities). The plan of the paper is as follows:

In Sec. 2 we present an overview of the problem of LiBeB production by GCR. After a short presentation of some basic results (Sec. 2.1), we discuss the problem raised by the observed primary behaviour of Be vs. Fe (Sec. 2.2) and of the implications it has for the composition of GCR. By comparing the various ideas for the origin of GCR we conclude that the only site compatible with all direct observational requirements (which concern the present-day GCR composition) is the one involving shock waves propagating through the winds of massive stars (Sec. 2.3). We argue then, based on recent stellar models (Sec. 2.4), that the circumstellar environment of rotating, mass-losing stars naturally provides a GCR composition across Galactic history that is compatible with the observed evolution of Be.

In Sec. 3.1 we present the model for the chemical evolution of the Milky Way (stellar initial mass function, supernova rates, yields of chemical elements, observational constraints other than those of LiBeB), and the results obtained with this model for the evolution of the key elements C, N and O in the ISM. In Sec. 3.2 we calculate the composition of the GCR as a function of metallicity, by using the results of the chemical evolution model and the new scheme of the GCR origin presented in Sec. 2. In Sec. 3.3 we present in some detail the adopted treatment of the LiBeB production from GCR (spectra, composition, coupling to SN energetics, etc.).

In Sec. 4.1 we discuss the results obtained for Be and the reason for its primary behaviour with respect to Fe rather than O. In Sec. 4.2 we present results for the B isotopes, in particular concerning the contribution of neutrino nucleosynthesis in core-collapse supernovae (CCSN) to $^{11}{\rm B}$ production.

The evolution of the Li isotopes is considered in Sec. 5. In Sec. 5.1 we consider the evolution of $^7\mathrm{Li}$ and from our models we infer the required yields of the low-mass stellar component of that isotope, after taking into account contributions from primordial nucleosynthesis and GCR. We find that the required $^7\mathrm{Li}$ yields are much higher than those calculated in the literature. We discuss the controversial question of high early $^6\mathrm{Li}$ in Sec. 5.2 and the implications of the late evolution of $^6\mathrm{Li}/^7\mathrm{Li}$ ratio in Sec. 5.3. In Sec. 6 we discuss the radial profiles of LiBeB and of the corresponding isotopic ratios across the Milky Way disc. Summary and conclusions are presented in Sec. 7.

2. Overview of the subject

2.1. Definitions and basic results

The present-day abundances of LiBeB, produced after ~ 10 Gyr of cosmic evolution through spallation of CNO nuclei by GCR, can be obtained in a straightforward way, at least to a first approximation¹. The production rate (s⁻¹) of the abundance $Y_L = N_L/N_H$ (per H atom) of LiBeB nuclei in the ISM is given by

$$\frac{dY_L^{ISM}}{dt} = F_{p,a}^{GCR} \sigma_{pa+CNO} Y_{CNO}^{ISM} + F_{CNO}^{GCR} \sigma_{pa+CNO} Y_{p,a}^{ISM} P_L + F_a^{GCR} \sigma_{a+a} Y_a^{ISM} P_L, \qquad (1)$$

where F (cm⁻² s⁻¹) is the average GCR flux of protons, alphas or CNO, Y^{ISM} the abundances (per H atom) of those nuclei in the ISM, and σ (cm²) is the average (over the equilibrium energy spectrum of GCR) cross-section for the corresponding spallation reactions producing LiBeB. The first term of the right-hand side of this equation (fast protons and alphas hitting CNO nuclei of the ISM) is known as the direct term, the second one (fast CNO nuclei being fragmented on ISM protons and alphas) is the reverse term, and the last one involves "spallation-fusion" $\alpha+\alpha$ reactions, concerning only the Li isotopes. P_L is the probability that nuclide L (produced at high energy) will be thermalised and remain in the ISM (see Sec. 3.3 for details). Obviously, the GCR flux term $F_{CNO}^{GCR} \propto Y_{CNO}^{GCR}$ is proportional to the abundances of CNO nuclei in GCR, a fact of paramount importance for the evolution of Be and B, as we shall see below.

In Eq. (1) one may substitute typical values - see MAR - for GCR fluxes ($F_p^{GCR} \sim 10~\mathrm{p~cm^{-2}~s^{-1}}$ for protons and scaled values for other GCR nuclei), for the corresponding cross sections (averaged over the GCR equilibrium spectrum $\sigma_{p,a+CNO\longrightarrow Be} \sim 10^{-26}~\mathrm{cm^2}$) and for ISM abundances ($Y_{CNO} \sim 10^{-3}$); integrating for $\Delta t \sim 10~\mathrm{Gyr}$, one finds then that $Y_{Be} \sim 2~10^{-11}$, i.e. approximately the meteoritic Be value (Lodders 2003). Satisfactory results are also obtained for the abundances of ⁶Li and ¹⁰B. Despite the crude approximations adopted (constant GCR fluxes and ISM abundances for 10 Gyr, average production cross sections, secondary production channels ignored), the above calculation correctly reproduces both the absolute values (within a factor of two) and the relative values (within 10 % of the solar abundances) of ⁶Li, ⁹Be and ¹⁰B. This constitutes the

 $^{^1\,}$ The full calculation should include production by spallation of other primary and secondary nuclides, such as $^{13}{\rm C};$ however, this has only second order effects.

strongest, quantitative, argument for the validity of the idea of LiBeB produced by GCR.

In the original MAR paper, two problems were identified with the GCR production of LiBeB nuclei, compared to the meteoritic composition: they concern the $^7\mathrm{Li}/^6\mathrm{Li}$ ratio, which is \sim 2 in GCR, but \sim 12 in meteorites; and the $^{11}\mathrm{B}/^{10}\mathrm{B}$ ratio, which is ~ 2.5 in GCR, but ~ 4 in meteorites. It was then suggested in MAR that supplementary sources are needed for ⁷Li and ¹¹B. The idea of an ad hoc low-energy GCR component (a "carrot"), producing mostly ⁷Li (because of the corresponding large $\alpha + \alpha$ cross sections at low energies) was quantitatively explored in Menneguzzi and Reeves (1975). However, it implied high ionisation rates of the ISM near the acceleration sites and strong γ -ray fluxes from p-p collisions and subsequent pion decay - which have not been detected (see, however, Indriolo and McCall 2011 for recent observations suggesting higher ionisation rates than found before).

Modern solutions to those problems involve stellar production of $\sim 40\%$ of $^{11}\mathrm{B}$ (through ν -induced spallation of $^{12}\mathrm{C}$ in CCSN, see Sec. 4.2) and of $\sim 60\%$ of $^{7}\mathrm{Li}$ (in the hot envelopes of red giants, AGB stars and/or novae, see Sec. 5.1). In both cases, however, uncertainties in the yields are such that observations are used to constrain the yields of the candidate sources rather than to confirm the validity of the scenario. We shall turn to those questions in the corresponding sections.

2.2. The problem of primary Be

Observations of halo stars in the 90ies revealed a linear relationship between Be/H and Fe/H (Gilmore et al. 1992; Ryan et al. 1992) as well as between B/H and Fe/H (Duncan et al. 1992). That was unexpected, since Be and B were thought to be produced as $secondaries^2$. It is clear that the "direct" term in Eq. 1 leads to secondary production of Be and B, since it depends explicitly on the ever increasing abundances Y_{CNO} of the ISM. The "reverse" term was thought to be symmetric to the direct one, with the GCR fluxes of CNO nuclei F_{CNO}^{GCR} being proportional to the ISM abundances of those nuclei. Indeed, according to the "paradigm" for the GCR composition in the 80ies (Meyer 1985), GCR originate in the coronae of ordinary, low-mass stars (sharing the composition of the ambient ISM), from where they are injected in the ISM and are subsequently accelerated by SN shock waves. For both the direct and the reverse terms, then, the production rate of Be in Eq. 1 is proportional to Y_{CNO}^{ISM} and leads to Be production as a secondary. Only the Li isotopes, produced at low metallicities mostly by $\alpha + \alpha$ reactions - third term in Eq. 1 - were thought to be produced as primaries (Steigman and Walker 1992), since the abundance of ⁴He varies little during galactic evolution. However, Li abundance at low metallicities is totally dominated by primordial ⁷Li, and the small fraction of ⁶Li was below detectability levels in the 90ies.

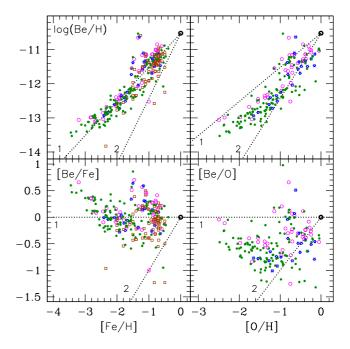


Fig. 1. Observations of Be vs. Fe (*left*) and vs. O (*right*). In all panels, *dotted lines* indicate slopes of 1 (primary) and 2 (secondary). Data are from Primas (2010, *circles*), Tan et al. (2009, *asterisks*), Smiljanic et al. (2009, *open squares*), and Boesgaard et al. (2011, *dots*).

A compilation of recent measurements for Be appears in Fig. 1, as a function of Fe/H and of O/H³. Evidently, Be/H behaves as a primary with respect to Fe in the whole metallicity range (covering three orders of magnitude, from [Fe/H]=-3.4 to [Fe/H]=0) while the situation with respect to O is more complex: while at low metallicities ([O/H]<-1) the slope of Be/H vs O/H is 1, at higher metallicities the scatter in the data prevents one from defining a slope; however, a secondary-like behaviour is apparently required to explain the late evolution of Be up to [O/H]=0. The lower panels of Fig. 1 display those same features more clearly, emphasising the large scatter of Be/Fe or Be/O (about 1 dex) at any metallicity.

The only way to produce primary Be is by assuming that GCR always have the same CNO content, as suggested in Duncan et al. (1992). In the first ever work combining a detailed chemical evolution code with the physics of LiBeB production by GCR, Prantzos et al. (1993) attempted to enhance the early production of secondary Be by invoking a better confinement of GCR in the early Galaxy, leading to higher GCR fluxes F^{GCR} ; a similar reasoning was adopted in Fields et al. (2001). Fields and Olive (1999) explored the possibility of a high O/Fe at low metallicities, which increases the contribution of the term Y_{CNO}^{ISM} . All those efforts - and a few others - slightly alleviated the problem, but could not solve it. The reason for that failure was clearly re-

² In galactic chemical evolution, *primary* elements have a production rate independent of metallicity (they are produced by H and He), while *secondary* elements have a production rate proportional - explicitly or implicitly - on metallicity (or time, because metallicity increases approximately proportionally to time and thus can be taken as a proxy for it).

³ It should be emphasized that the scatter displayed in Fig. 1 - and all other figures displaying abundance data from different sources - is partly due to systematic uncertainties in the data analysis (effective temperature scales, oxygen abundance indicators, etc.); the true scatter would be less than suggested by the figure.

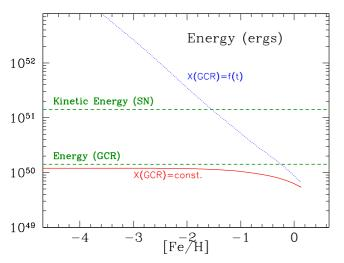


Fig. 2. Energy input required from energetic particles accelerated by one CCSN to produce a given mass of Be, such as to have [Be/Fe]=0 (solar), assuming that a core-collapse SN produces, on average, 0.1 $\rm M_{\odot}$ of Fe. Solid curve corresponds to the case of a constant composition for GCR, dotted curve corresponds to a time-variable composition, following that of the ISM. In the former case, the required energy is approximately equal to the energy imparted to energetic particles by supernovae, namely \sim 0.1 of their kinetic energy of \sim 1.5 10^{51} ergs; in the latter case, the energy required to keep [Be/Fe]=0 becomes much higher than the total kinetic energy of a CCSN for metallicities [Fe/H]≤-1.6.

vealed by the energetics argument put forward by Ramaty et al. (1997): if SN are the main source of GCR energy, there is a limit to the amount of light elements produced per SN, which depends on GCR and ISM composition, but also on the energy imparted to the GCR particles, i.e. on the magnitude of the term F^{GCR} in Eq. 1. If the CNO content of both ISM and GCR becomes too low, there is simply not enough energy in GCR to keep the Be yields constant.

Anticipating on the content of Sec. 3.3, we display in Fig. 2 the results of such a calculation. If the CNO content of GCR is assumed to be always constant and equal to its present-day value, it takes 10% of the SN kinetic energy, i.e. $\sim 10^{50}$ ergs per SN, to produce a constant yield of Be $y_{Be} \sim 10^{-7} \text{ M}_{\odot}$; combined with a typical Fe yield of CCSN $y_{Fe} \sim 0.1 \text{ M}_{\odot}$, this leads to a production ratio [Be/Fe]=0, as observed. In contrast, if the CNO content of GCR is assumed to decrease at low metallicities, following that of the ISM, then below [Fe/H]=-1.6 it takes more than the total kinetic energy of a CCSN to obtain $y_{Be} \sim 10^{-7} \text{ M}_{\odot}$. The only possibility left to achieve roughly constant LiBeB yields is then to assume that the "reverse" component is primary, i.e. that GCR have a roughly constant metallicity. This has profound implications for our understanding of the GCR origin, as we discuss in the next section. Of course, before the aforementioned Be and B observations, no one would have had the idea to ask about the GCR composition in the early Galaxy.

2.3. The origin of Galactic cosmic rays

For quite some time it was thought that GCR originate from the average ISM, where they are accelerated by the *forward shocks* of SN explosions (Fig. 3A). However, this can only produce secondary Be.

A roughly constant abundance of C and O in GCR can "naturally" be understood if SN accelerate their own ejecta through their reverse schock (Ramaty et al. 1997, see Fig. 3B). However, the absence of unstable $^{59}{\rm Ni}$ (decaying through e $^-$ capture within $10^5~{\rm yr}$) from observed GCR suggests that acceleration occurs ${>}10^5~{\rm yr}$ after the explosion (Wiedenbeck et al. 1999) when SN ejecta are presumably already diluted in the ISM. Furthermore, the reverse shock has only a small fraction of the SN kinetic energy, while observed GCR require a large fraction of it 4 .

Taking up an idea of Kafatos et al. (1981), Higdon et al. (1998) suggested that GCR are accelerated out of superbubble (SB) material (Fig. 3C), enriched by the ejecta of many SN as to have a large and approximately constant metallicity. In this scenario, it is the forward shocks of SN that accelerate material ejected from other, previously exploded SN. Furthermore, it has been argued that in such an environment GCR could be accelerated to higher energies than in a single SN remnant (Parizot et al. 2004). That scenario has also been invoked to explain the present-day source isotopic composition of GCR (Higdon and Lingenfelter 2003; Binns et al. 2005, 2008). Notice that the main feature of that composition, namely a high ²²Ne/²⁰Ne ratio, is explained as being caused by the contribution of winds from Wolf-Rayet (WR) stars (Cassé and Paul 1982), and the SB scenario apparently offers a plausible framework for bringing together contributions from both SN and WR stars.

In a recent work, Prantzos (2012, hereafter P12) showed both qualitatively - on the basis of a simple nucleosynthesis argument - and quantitatively that superbubbles cannot be the main source of GCR acceleration. Indeed, the main feature of the GCR source composition, namely the high ²²Ne/²⁰Ne ratio, cannot be obtained in a superbubble environment: the reason is that massive stars are the only source of both ²²Ne and ²⁰Ne in the Universe and a full mixture of their ejecta - such as the one presumably obtained in a superbubble - is expected to have a solar ²²Ne/²⁰Ne ratio. This powerful qualititative argument was substantiated in P12 by a detailed calculation of the evolving ²²Ne/²⁰Ne ratio in a superbubble, progressively enriched by the winds and the explosions of massive stars: only under unrealistically favourable circumstances and for a short early period is the ²²Ne/²⁰Ne ratio in a superbubble comparable to the observed one in GCR sources.

In that same work, P12 showed quantitatively how the GCR source ratio of $^{22}\mathrm{Ne}/^{20}\mathrm{Ne}$ can be explained by assuming acceleration by the forward shocks of supernova explosions, running through the winds of massive stars and the ISM (Fig. 3D). As already discussed, the idea of GCR $^{22}\mathrm{Ne}/^{20}\mathrm{Ne}$ being due to WR winds has been suggested long ago (Cassé and Paul 1982); however, the appropriate mixture of wind and ISM material was always obtained by

 $^{^4}$ The power of GCR is estimated to ${\sim}10^{41}~\rm erg\,s^{-1}$ galaxywide, i.e. about 10% of the kinetic energy of SN, which is ${\sim}10^{42}~\rm erg\,s^{-1}$ (assuming 3 SN/century for the Milky Way, each one endowed with an average kinetic energy of 1.5 $10^{51}~\rm ergs)$.

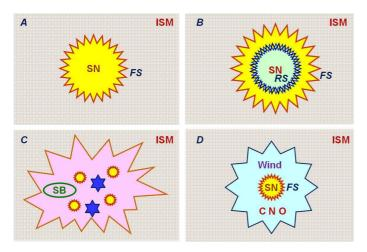


Fig. 3. Scenarios for the origin of GCR. A: GCR originate from the interstellar medium (ISM) and are accelerated from the forward shock (FS) of SN. B: GCR originate from the interior of supernovae and are accelerated by the reverse shock (RS), propagating inwards. C: GCR originate from superbubble (SB) material, enriched by the metals ejected by supernovae and massive star winds; they are accelerated by the forward shocks of supernovae and stellar winds. D: GCR originate from the wind material of massive rotating stars, always rich in CNO (but not in heavier nuclei) and they are accelerated by the forward shock of the SN explosion.

hand⁵ while the connexion between the composition and the acceleration of GCR was left unclear. P12 proposed a "unified" treatment, which brings together all massive stars (both low-mass ones with negligible winds and massive ones with large mass losses, linked by the stellar initial mass function) and which couples in a natural way the acceleration by the forward shock in the circumstellar medium to the (time-dependent) composition of accelerated particles: in the most massive stars, mostly wind material (rich in ²²Ne) is accelerated, while in the less massive stars mostly ISM (with solar ²²Ne) is accelerated. The main finding of P12 is that acceleration has to occur only in the early Sedov-Taylor phase of the supernova remnant, for shock velocities higher than 1600-2000 km/s. Indeed, to reproduce the GCR source ²²Ne/²⁰Ne ratio, only a few tens of solar masses of circumstellar material must be swept-up by the shock, otherwise the ²²Ne/²⁰Ne ratio will be diluted to low values.

In this work we follow the ideas of P12 and assume that during the evolution of the Galaxy, GCR are accelerated mainly by the forward shocks of supernovae, as they sweep up the massive star winds and the ISM. The novel - and most important - feature of this work is that we calculate the evolving composition of GCR (instead of assuming it to be constant, as previous workers in the field) by adopting realistic models of rotating massive stars with mass loss, as we discuss in the next section.

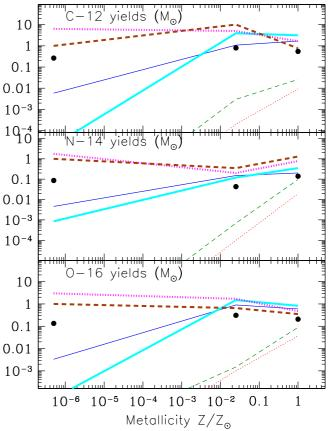


Fig. 4. CNO content of the winds of rotating massive stars from the Geneva group. In all panels, yields are for stars of 120 $\rm M_{\odot}(thick\ dotted),\ 80\ M_{\odot}(thick\ dashed),\ 60\ M_{\odot}(thick\ solid),\ 40\ M_{\odot}(thin\ solid),\ 25\ M_{\odot}(thin\ dashed)$ and $15\ M_{\odot}(thin\ dotted).$ The curves connect yields that are provided at three values of the metallicity $Z\ (Z=10^{-8},\ 10^{-5},\ 0.02).$ The thick dots correspond to yields averaged over a Salpeter IMF; average values depend little on metallicity, because they are always dominated by the extremely high yields of the most massive stars.

2.4. Wind composition of rotating massive stars

The properties of rotating, massive stars are nicely summarised in the recent review paper of Maeder and Meynet (2011) and are presented in considerable depth in the monograph of Maeder (2008). In particular, rotation has a twofold effect on stellar yields: it increases the size of the nuclearly processed layers (since it mixes material further than convection alone) and reduces the escape velocity in the stellar equator, allowing larger amounts of mass to be ejected into the wind. Both effects enhance the wind yields up to some mass limit; above it, the wind has removed so much mass that less material is left in the star to be processed in subsequent stages of the evolution, thus reducing the corresponding yields with respect to non-rotating models

To calculate the $^{22}\mathrm{Ne}/^{20}\mathrm{Ne}$ ratio in present-day GCR, P12 adopted the models of the Geneva group (Hirschi et al. 2005), calculated for solar metallicity. The initial rotational velocity of those models is v_{Rot} =300 km/s on the

⁵ Meyer (1985) require a mixture of 1 part of He-burning material with 49 parts of normal ISM composition, Cassé and Paul (1982) and Prantzos et al. (1987) infer 1 part of WC-star material with 50 parts of ISM, while Binns et al. (2005) require a mixture of 80% ISM with 20% WR star material.

ZAMS, corresponding to an average velocity of 220 km/s on the main sequence, i.e. close to the average observed value. For the purposes of this work, we adopted a set of yields from the same group, extending down to a metallicity of $Z{=}10^{-8}$, i.e. ${\sim}5~10^{-6}~\rm Z_{\odot}$ (Fig. 4). In principle, this latter set is not quite homogeneous, since for the two lowest metallicities ($Z=10^{-8}$, calculated in Hirschi 2006, and $Z=10^{-5}$, calculated in Decressin et al. 2007) initial rotational velocities are v_{init} =800 km/s. As convincingly argued in Hirschi (2006), higher rotational velocities at lower metallicities are a consequence of angular momentum conservation, since less metallic stars are hotter and more compact than their higher metallicity counterparts. This theoretical argument seems to be supported by observations of rotating Be stars in the Magellanic Clouds and the Milky Way (Martavan et al. 2007), although the observational situation is far from settled yet (see Penny and Gies 2009).

An indirect support for considerably higher rotational velocities at low metallicities is provided by the observed evolution of nitrogen. The puzzle of the observed primary behaviour of N vs Fe was known for a long time. Although intermediate-mass stars were known to be able to provide primary N through hot-bottom burning (e.g. Renzini and Voli 1981), these stars appear relatively late in the evolution of the Galaxy and cannot account for the observations, especially after the VLT data of Spite et al. (2005) became available down to metallicities $[Fe/H] \sim -3$. In an early attempt using yields of rotating massive stars, Prantzos (2003a) noticed that the then available N yields of the Geneva group, which concerned only rotational velocities of 300 km/s across the full metallicity range, are too low to reproduce the observations. In contrast, subsequently calculated yields at $Z=10^{-8}$ with velocities of 800 km/s (Hirschi 2006) produce much more N at low Z and are indeed able to reproduce the observed evolution of N, as shown in Chiappini et al. (2007). This result should by no means be considered as a proof of the validity of the concept of these high rotational velocities at low Z, but it certainly constitutes an encouraging hint towards that direction and we adopt those same yields in this work.

The main feature of Fig. 4 is that the yields of the rotating massive stars, when averaged over a stellar initial mass function (the one of Salpeter being adopted here) show a remarkable constancy with metallicity: the winds of those stars expel about the same overall amount of C, N and O nuclei at all metallicities. If GCR are accelerated from such material, then they can naturally provide primary Be, as observed. Notice, however, that the actual calculation of the GCR composition from the aforementioned yields is not straightforward; we present it in some detail in Sec. 3.2.

3. Model and ingredients

3.1. Model of galactic chemical evolution

The model adopted here is an updated version of the one presented in Goswami and Prantzos (2000, hereafter GP2000). The set of chemical evolution equations is solved without the instantaneous recycling approximation (IRA), for two galactic systems representing the halo and the local disc, respectively. The halo is formed on a timescale of 1 Gyr with a star formation rate (SFR) proportional to the gas mass and an outflow rate equal to eight times the SFR; the latter ingredient is necessary in order to reproduce the ob-

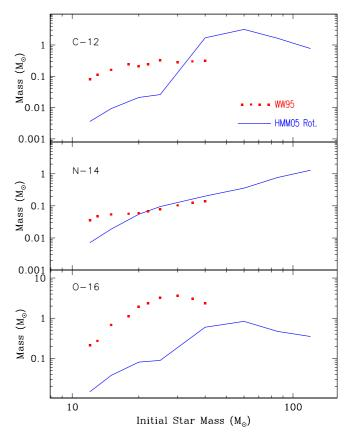


Fig. 5. CNO yields of massive stars of solar initial metallicity adopted in this work: total yields for stars with no mass loss and no rotation in the 11-40 $\rm M_{\odot}$ range, from WW95 (points); and wind yields of rotating mass-losing stars in the 12-120 $\rm M_{\odot}$ range, from Hirschi et al. (2005, curves).

served halo metallicity distribution (see Prantzos 2003b and references therein). The local disc is formed with the same prescription as for the SFR, but on a longer timescale of 8 Gyr, allowing one to reproduce the corresponding metallicity distribution; the combination of SFR and infall rates reproduces the present-day local gas fraction of $\sigma_{Gas} \sim 0.2$.

The IMF is taken from Kroupa (2003) and extends from 0.1 M_{\odot} to 120 M_{\odot} . The adopted yields are from van den Hoek and Gronewegen (1997) for low and intermediate mass stars and taken from Woosley and Weaver (1995, hereafter WW95) for stars in the 11-40 M_{\odot} range, where stellar winds play a negligible role even at solar metallicity. For stars more massive than 40 M_{\odot} , instead of extrapolating the WW95 yields, we adopted the yields of rotating, mass-losing stars of the Geneva group for H, He, C, N, and O, as described in Sec. 2.4. The adopted massive star yields at solar metallicity appear in Fig. 5. It can be seen that the contribution of the winds to the O yields is negligible, but it becomes substantial for C and N; it becomes dominant for N at low metallicities, because N is produced as secondary in WW95. All the yields are metallicity-dependent and they are properly interpolated in mass and metallicity. This concerns also the yields of ⁷Li and ¹¹B from massive stars, which are produced by ν -induced nucleosynthesis in WW95 and will be further discussed in Sec. 4.2 and 5.1, re-

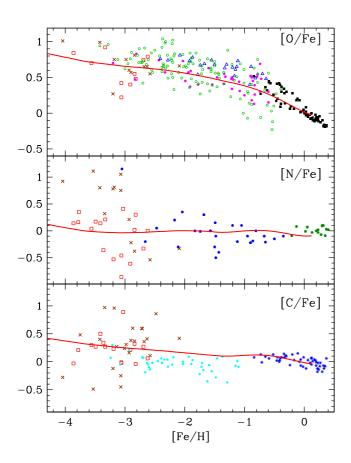


Fig. 6. Evolution of O/Fe, N/Fe and C/Fe vs Fe/H. Data sources: Spite et al. (2005, open squares for C,N,O), Lai et al. (2008, X for C,N,O), Primas (2010, filled circles for O), Tan et al. (2009, open triangles for O), Boesgaard et al. (2011, open circles for O), Bensby et al. 2003, filled squares for O), Israelian et al. (2004, filled pentagons for N), Bensby et al. (2006, asterisks for C), Fabbian et al. (2009, filled circles for C).

spectively. It is assumed that the ejecta of stars of all masses contain no ⁶Li, Be or ¹⁰B, i.e. that those fragile isotopes are astrated with a 100% efficiency. Those nuclides suffer more from astration than deuterium - which receives a continuous contribution from infalling gas of primordial composition - and their astration has to be included in chemical evolution models. Low-mass stars may be net producers of ⁷Li, at least within some mass range (see discussion in Sec. 5.1). Yields for SNIa are taken from Iwamoto et al. (1999), while the SNIa rate (important for the evolution of Fe) follows the prescription of Greggio (2005) for the single-degenerate scenario.

As described in GP2000, the model reproduces the main features of the local halo and disc well, including the absolute abundances of most elements and isotopes between C and Zn at the Sun's formation 4.5 Gyr ago. In Fig. 6 it can be seen that it reproduces quite satisfactorily the full evolution of the abundance of all three elements that contribute to LiBeB production, namely C, N and O. In the case of N, the success is due to the adoption of the Geneva yields of rapidly rotating stars at low metallicities (unavailable at the time of GP2000), as already shown by Chiappini et al.

(2007). Fig. 6 indicates then that the evolution of the *direct* component of the LiBeB production will be consistently calculated, since the ISM abundances of all CNO elements as a function of metallicity agree with the observations. The only other work on LiBeB presenting the ISM abundances of all three CNO elements is the one of Alibes et al. (2002), where early N was calculated as secondary.

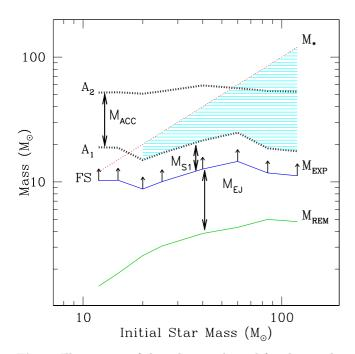
3.2. Composition of GCR

It was realised early on that the elemental composition of GCR at the source (i.e. after accounting for propagation effects) differs significantly from that of the ISM. Volatiles behave differently from refractories: the former display a mass-dependent enrichment with respect to H, which reaches a factor of 10 for the heaviest of them; the latter are all overabundant (w.r.t. H) by a factor of 20, while C and O display intermediate overabundances, by factors of 9 and 5, respectively (e.g. Wiedenbeck et al. 2007 and references therein). Finally, He is slightly underabundant, with $({\rm He/H})_{GCR}/({\rm He/H})_{\odot}{=}0.8$

This complex pattern is now thought to result not from ionisation effects (as suggested in Cassé and Goret 1978, and further developped by Meyer 1985) but rather from effects related to elemental condensation temperature (Meyer et al. 1997). Supernova shocks pick up and accelerate gas ions and dust grains simultaneously. The gas ions are accelerated directly to cosmic-ray energies in the shock, which produces an enhancement of ions with higher mass/charge ratios (i.e., heavier elements). On the other hand, refractories are locked in dust grains, which are sputtered by repeated SN shocks and the released ions are easily picked-up and accelerated (see Ellison et al. 1997 for a detailed presentation of the model). This quite elaborate scheme, which builds on earlier ideas by e.g. Bibring and Cesarsky (1981), accounts quantitatively for most of the observed features of GCR source composition.

The most conspicuous feature of GCR source composition is undoubtely the high isotopic $^{22}\mathrm{Ne}/^{20}\mathrm{Ne}$ ratio, which is 5.3 ± 0.3 times the value of the $(^{22}\mathrm{Ne}/^{20}\mathrm{Ne})_{\odot}$ ratio in the solar wind (Binns et al. 2008). Contrary to the case of the elemental source GCR abundances, which may be affected by various physico-chemical factors (first ionisation potential, condensation temperature, etc.), isotopic ratios can only be affected by nucleosynthetic processes and thus provide crucial information on the origin of cosmic ray particles. P12 showed how this ratio can be explained quantitatively by assuming that the forward shocks of supernovae accelerate circumstellar material of mass-losing stars, which is composed either of nuclearly processed material (rich in ²²Ne, in the case of stars with mass $M>40 M_{\odot}$) or by pure ISM (with normal ²²Ne, in the case of stars with M<30 ${\rm M}_{\odot}$). To obtain the observed GCR source ${\rm ^{22}Ne/^{20}Ne}$ ratio, P12 found that acceleration had to occur only in the early Sedov-Taylor phase of the supernova for shock velocities higher than ~ 1900 km/s for the rotating stars of the Geneva group⁶. This value is obtained after all stars between 10 and 120 M_{\odot} are considered and the corresponding composition is averaged over the IMF.

 $^{^6}$ If acceleration proceeds at lower shock velocities, too much ISM material is accelerated and the resulting $^{22}{\rm Ne}/^{20}{\rm Ne}$ ratio becomes too low.



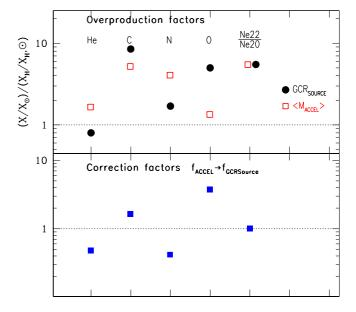


Fig. 7. Illustration of the scheme adopted for the acceleration of GCR in Prantzos (2012) and here. At explosion, the star of initial mass M_* has a mass M_{EXP} and leaves behind a remnant of mass M_{REM} , i..e the explosively ejected mass is M_{EJ} , while the mass previously ejected by the wind is $M_{Wind}=M_*-M_{EXP}$. Particle acceleration starts at the beginning of the Sedov-Taylor phase, located at mass coordinate $A_1=M_{Exp}+M_{Ej}$, i.e. when the forward shock (FS, arrows), launched at M_{Exp} , has swept up a mass $M_{S1}=M_{Ej}$. Acceleration stops at mass coordinate A_2 , selected in P12 to reproduce - after an average with a Salpeter IMF - the GCR source ratio of ²²Ne/²⁰Ne=5.3 in solar units; in the case of rotating stars adopted here, it corresponds to a shock velocity of 1900 km/s. The mass sampled by the FS between those two regions is $M_{Acc}=A_2-A_1$. For rotating stars with mass $M > 30 \text{ M}_{\odot}$, an increasing part of M_{Acc} includes nuclearly processed material (shaded aerea), while for rotating stars with $M < 18 \text{ M}_{\odot}, M_{Acc}$ contains only material of ISM composition. The yields of Fig. 4 correspond to the mass $M_{Wind}=M_*-M_{EXP}$, while the composition of GCR adopted here corresponds to the mass M_{ACC} .

Fig. 7 illustrates the scheme adopted in P12. In that work it was shown that this scheme, although nicely fitting the GCR ²²Ne/²⁰Ne ratio, cannot directly reproduce the observed GCR abundancs of CNO elements. The resulting C/O and N/O ratios (expressed in solar units) are higher than the corresponding GCR source ratios by factors of ~ 2 (see Fig. 6 in P12). The reason is that the winds of massive stars are loaded essentially with products of H-burning (He and N) and early He-burning (C and ²²Ne), while O is a product of late He-burning and appears only marginally in the stellar winds. P12 argued that this apparent disagreement can be easily understood in the framework proposed by Meyer et al. (1997) and Ellison et al. (1997): the (mildly) refractory O is more easily picked up and accelerated by the shock than the less refractory C and the volatile N. Its abundance in GCR is then enhanced and the calculated C/O and N/O ratios (shaped by nucleosynthesis and mass

Fig. 8. Source abundances in GCR (filled circles) and in the particles accelerated in the mass M_{Acc} of Fig. 6 (open squares). They are normalised to the abundance of hydrogen and expressed in the corresponding solar units: $f = \frac{X/X_{\odot}}{X_H/X_{H,\odot}}$. By construction, the $^{22}\text{Ne}/^{20}\text{Ne}$ ratio - unaffected by atomic affects - matches the GCR source value. For He, C, N and O, a correction factor (simulating atomic effects) $R_{cor} = f_{GCR}/f_{M_{ACC}}$ is calculated and applied to the accelerated composition of M_{ACC} at all metallicities (see bottom panel of Fig. 9).

loss) have to decrease accordingly, modulated by atomic effects of shock acceleration.

This modulation appears in Fig. 8. The abundances of He, C, N and O (with respect to H and in solar units) appear in the upper panel for both the GCR sources and the accelerated material, according to the model results of P12, which are obtained for the Geneva models at solar metallicity. Clearly, O/H is much higher in GCR sources than in accelerated material and C/H only slightly so, while for volatiles the ratios He/H and N/H are lower in GCR sources than in the model.

The lower panel of Fig. 8 displays the correction factors R_{cor} required to bring into agreement the model results $(f_{M_{ACC}})$ with the GCR source abundances (f_{GCR}) : a large enhancement $(R_{cor}{=}4)$ has to be aplied to O (which is efficiently accelerated as a refractory), a smaller enhancement to the less refractory C and depletion factors $(R_{cor} < 1)$ to both volatiles He and N. Those corrections, which are justified from the current paradigm of GCR acceleration, bring into agreement the model results with the observed GCR source values of all elements participating in LiBeB production through the reverse component.

Such a GCR source composition, valid for the present-day cosmic rays, has been adopted in some previous works in the subject (e.g. Ramaty et al. 1997). In those works

⁷ Ramaty et al. (1997) adopted a GCR source composition from Engelman et al. (1990), slightly more enhanced in C and

it was assumed that at lower metallicities the same GCR composition applies also (as suggested by the observed linearity of Be vs. Fe) and a theoretical justification for that was invoked, namely the superbubble scenario for GCR acceleration. In this work we dispense with these assumptions, but we actually calculate the GCR source composition as a function of metallicity, by using the wind composition of pre-supernova stars (provided by the Geneva rotating models of Sec. 2.4) and the ISM composition (provided by our model of Sec. 3.1): in each time step we calculate the composition of accelerated particles (as a mixture of ISM and wind compositions, properly weighted by the IMF according to the scheme of Fig. 7) and we apply to it the correction factors of Fig. 8.

The results appear in Fig. 9, displaying the He, C, N, and O abundances of the evolving ISM (top), of the stellar winds (middle) and of the GCR sources (bottom). The latter fits well the observed GCR source composition today by construction (i.e. through the application of the correction factors discussed in the beginning of this subsection).

After calculating in a consistent way the abundances of all key elements that produce LiBeB both in the ISM and in GCR, we proceed with the calculation of spallogenic LiBeB production in the next section.

3.3. Production of LibeB by GCR

The abundances by number $Y_L^{ISM} = N_L/N_H$ (per hydrogen atom of the ISM) of the light nuclides L during the evolution of the Galaxy are calculated by

$$\frac{\vartheta Y_L}{\vartheta t} \, = \sum_j Y_j^{ISM} \, \sum_i \int_T^\infty F_i^{GCR}(E) \, \sigma_{ij}^L(E) \, P_{ij}^L(E_P) \, dE. (2)$$

In this expression, L=1,...,5 for $^6\text{Li},^7\text{Li}, ^9\text{Be}, ^{10}\text{B}$ and ^{11}B . The indices i and j run over the range 1,...,5 for H, $^4\text{He}, ^{12}\text{C}, ^{14}\text{N}$, and ^{16}O . The omnidirectional flux of GCR particles

$$F_i(E) = N_i(E) v(E) \tag{3}$$

(where v(E) is the particle velocity as a function of the energy per nucleon E), is obtained by assuming that the propagated energy spectrum $N_i(E)$ of GCR reaches equilibrium, i.e. that the various losses (through escape, ionisation, spallation etc.) just balance continuous injection from sources with an injection spectrum $Q_i(E)$; the equilibrium solution for primary nuclei, like H,He,C,N,O, as obtained e.g. in MAR, is

$$N_i(E) = \frac{1}{b_i(E)} \int_E^{\infty} Q_i(E') \exp\left[-\frac{R_i(E') - R_i(E)}{\Lambda}\right] dE', (4)$$
The quantities $P_{ij}^L(E_P)$ represent the probability of the pro

where

$$R_i(E) = \int_0^E \frac{\rho \ v(E')}{b_i(E')} \ dE' \tag{5}$$

is the ionisation range, with ρ the ISM mass density and $\Lambda = \rho v \tau_{ESC}$ is the escape length from the Galaxy, τ_{ESC} the corresponding time scale, and b(E) represents ionisation losses. The functions b(E) and $\tau(E)$ are determined from basic physics and from the observed properties of the ISM (density, composition, ionisation stage) and of the CR

O than in this work, where the composition of Meyer et al. (1997) is adopted.

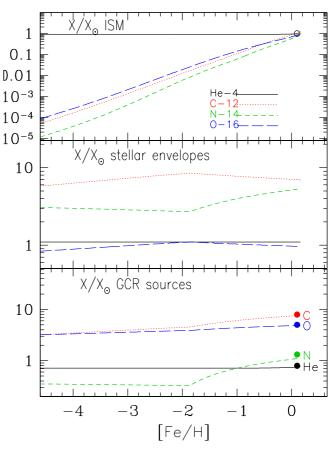


Fig. 9. Evolution of the chemical composition (normalised to corresponding solar abundances) of He (solid), C (dotted), N (short dashed) and O (long dashed)in: ISM (top), massive star winds (middle) and GCR (bottom); the latter is the one calculated for the accelerated particles of M_{ACC} (Fig. 6) corrected to reproduce GCR source abundances today (as in Fig. 7). Dots in lower panel indicate estimated GCR source composition today, from Ellison et al. (1997).

(abundance ratios of primary to secondary and of unstable to stable nuclei), see e.g. Strong et al. (2007) and references therein.

The cross sections $\sigma_{ij}^L(E)$ represent the probability of producing nucleus L through the interaction of nuclei i and j, and they have a threshold T (Fig. 10).

The quantities $P_{ij}^L(E_P)$ represent the fraction of light nuclei L that are produced at energy E_P and are incorporated in the ISM. They are given by

$$P_{ij}^{L}(E_P) = \exp\left[-\frac{R_L(E_P)}{\Lambda}\right] \tag{6}$$

where $R_L(E)$ is the ionisation range of nucleus L. The energy E_P is close to zero when a fast proton or alpha hits a CNO nucleus of the ISM (i.e. the resulting light nucleus is created at rest and $P \sim 1$), and $E_P = E$ when fast CNO nuclei are spallated by ISM protons and alphas (i.e. the resulting light nuclei inherit the same energy per nucleon). For the fusion reaction $\alpha + \alpha \longrightarrow {}^{6,7}\text{Li }(i = j = 2)$ the resulting Li nuclei are created with a velocity about half

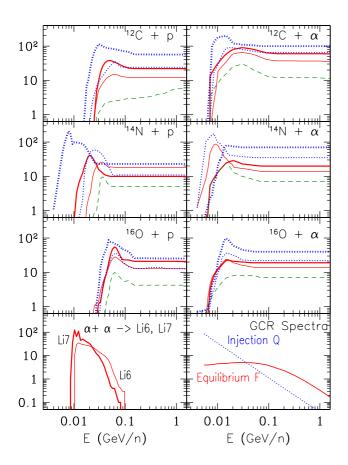


Fig. 10. Cross sections (mb) for the production of Li, Be and B by spallation of CNO nuclei with protons and alphas, as a function of particle energy per nucleon. Data are from Read and Viola (1984) and Mercer et al (2001, $\alpha + \alpha$ reactions). In all panels thick dotted curves correspond to production of ¹¹B, thin dotted to ¹⁰B, thick solid to ⁷Li, thin solid to ⁶Li and dashed to ⁹Be. In the bottom right panel appear the adopted GCR spectra (arbitrary units): injection Q (dotted) and equilibrium F (solid).

that of the fast α particles, and $E_P = E/4$ (see Eq. (6) in MAR).

The CR equilibrium spectrum is known very poorly at low energies, precisely those that are important for LiBeB production (in view of the relevant production cross sections, see Fig. 10). The reason is the poorly understood modulation effects of the solar wind. Instead of using a demodulated spectrum (e.g. Ip and Axford 1985), in most studies of Li production, a theoretical injection spectrum is adopted and propagated in the Galaxy to recover the equilibrium spectrum through Eq. (3). The form of the injection spectrum is motivated by theories of collisionless shock acceleration (e.g. Ellison and Ramaty 1985) and we adopt here the frequently used (Prantzos et al. 1993; Fields et al. 1994, 2001; Ramaty et al. 1997, 2000) momentum spectrum of the form

$$Q_i(E) = Y_i^{GCR} \frac{p^{-s}}{\beta} \exp(-E/E_C), \tag{7}$$

where $\beta=v/c$ is the velocity expressed as a fraction of the light velocity, p the particle momentum per nucleon, the factor s is usually 2 < s < 3 (in the case of strong shocks) and we adopte s=2.3 here and E_C is a cut-off energy that we take here to be $E_C=1$ TeV. The resulting injection and equilibrium spectra (after propagation through a "canonical" path length of $\Lambda=10$ gr cm⁻² appear in Fig. 10 (bottom right panel).

The total power (energy per unit time) in accelerated particles is

$$\dot{W} = \frac{\vartheta W}{\vartheta t} = \sum_{i} A_{i} \int_{0}^{\infty} E Q_{i} dE, \qquad (8)$$

where multiplication by the mass number A_i accounts for the fact that energy E is always expressed in units of energy/nucleon. This power is provided by the main energy source of GCR, namely supernovae. Theoretical arguments suggest that a fraction $e_{GCR} \sim 0.1$ of the kinetic energy $E_K \sim 1.5 \ 10^{51}$ erg of supernovae goes into GCR acceleration. Thus

$$\dot{W} = e_{GCR} E_K SNR, \tag{9}$$

where SNR is the rate of supernovae (number of SN explosions per unit time) given by the model.

The link between the chemical evolution model and the local production of LiBeB by GCR is provided by Eqs. (2) to (7) concerning the chemistry $(Y_i^{ISM}$ appears in Eq. (2) and Y_i^{GCR} in Eq. 7) and through Eqs. (8) and (9) concerning the energetics (since the latter equations allow one to normalise the injection spectra Q(E)). The self-consistent calculation of the "coupling term" Y_i^{ISM} has firstly been performed in Prantzos et al. (1993) and that of the energetics in Ramaty et al. (1997) but it is the first time that the term $Y_i^{GCR}(t)$ is calculated on the basis of realistic models (see Sec. 3.2) and not just assumed, as in all previous studies.

Before proceeding to present the results of our model, we notice that the uncertainties due to the nuclear physics are small. Indeed, the uncertainties in the adopted cross-sections are, in general, smaller than 10% (at least at low energies, where most of the GCR particles reside, see discussion in Mercer et al. 2001). Moreover, Kneller et al. (2003) investigated the key approximations made in the simplified calculation (Eqs. 2 to 6) from the nuclear physics point of view and found that the introduced errors are negligible. Thus, the overall uncertainties of our calculation will be almost exclusively of astrophysical origin.

4. Evolution of Be and B

This section presents the results for the evolution of Be and B of the chemical evolution model of Sec. 3.1, augmented with the calculation of GCR composition of Sec. 3.2 and the spallogenic production of LiBeB of Sec. 3.3.

4.1. Be evolution

The evolution of Be is presented in the middle and bottom panels of Fig. 11 as a function of Fe/H and O/H, respectively. Evidently, the adopted prescriptions lead to a Be/H evolution that is linear with respect to Fe/H, to a very high accuracy: over four decades in [Fe/H] (from -4 to 0) the differences from linearity are less than 0.1 dex, as can be best

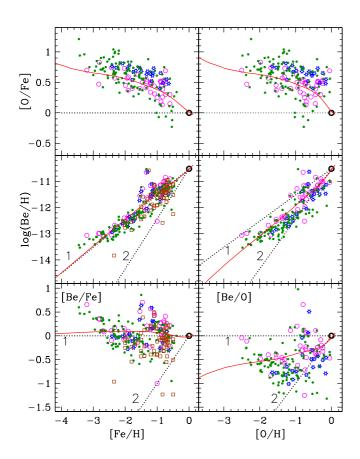


Fig. 11. Evolution of O/Fe (top), Be/H (middle) and Be/Fe bottom, as a function of Fe (left) and O (right). Dotted lines in middle and bottom panels indicate primary and secondary evolution, respectively. Data sources are as in Fig. 1, but only stars with both O and Be detected are displayed here.

seen in the bottom-left panel of Fig. 11. This result is due to two factors:

- i) The adopted GCR energetics and Fe yields, which are independent of the metallicity. At all metallicities, it is assumed that core-collapse SN release ${\sim}0.07~M_{\odot}$ of Fe (the average of WW95 yields) and accelerate GCR with an average energy of $1.5~10^{50}$ ergs.
- ii) The combination of the compositions of the evolving ISM and of the winds of *rotating* massive stars which render the resulting GCR composition approximately metallicity independent (notice that the slow increase of C and O in GCR see bottom panel of Fig. 9 plays some role in the late behaviour of LiBeB isotopes, as discussed below).

Notice that, although ingredients (i) and (ii) play a key role in the resulting linearity of Be/H with Fe/H, the solution they provide is - at least formally - degenerate: the same result would be obtained if e.g. Fe yields and GCR energies were allowed to vary in lockstep during galactic evolution (i. e. the present-day values of those quantities could be reached after starting from values 10 times higher or lower in the early Galaxy). In that case, the variation in the Be production would be compensated by a similar vari-

ation in the Fe production, leaving the Be/Fe ratio intact⁸. A similar degeneracy would occur if variation in GCR energetics were accompanied by a similar variation in GCR composition. In that case, the equality of Eq. 8 would be preserved with both members varying in the same way, i.e. by assuming a variation of $\dot{W}(t)$ (from Eq. 9) equal to the variation of $Q_i(E,t)$ (from $Y_i^{GCR}(t)$ in Eq. 7). Although the combined variation of those properties cannot be excluded⁹, such a precise synchronisation appears improbable and we shall consider here only our basic scenario, i.e. quasi-constant yields of primary elements and constant SN energetics.

In Fig. 11 we also present the evolution of Be vs. O and O vs. Fe, but in contrast to the case of Fig. 1 we display O vs. Fe observations only for the stars with detected abundances of Be. Clearly, Be correlates better with Fe than with O, both observationally and theoretically. This may appear puzzling at first sight, because Be is produced by spallation of O, not Fe. However, O in the ISM (now seen in halo stars) is produced by metallicity-independent yields of massive stars, while Be in ISM (seen in halo stars) is produced by slowly increasing O of GCR (bottom panel in Fig. 9). The amount of O in GCR increases at late times because their composition results from a mixture of ISM and stellar winds; the latter is quasi-constant in time (hence the flat early Be/Fe ratio), while the former increases steadily and dominates Be production at late times. This enhanced late Be production rate compensates for the late increase in Fe from SNIa and makes Be/Fe roughly constant also at high metallicities. For that reason [Be/O] (bottom right panel in Fig. 11) displays a behaviour that mirrors the one of [O/Fe] (top right panel in Fig. 11). Because of the large scatter in the O data, it is unclear at present whether Be behaves as primary or secondary with respect to oxygen. However, in the stars with the lowest O metallicities detected so far, the behaviour of Be appears to be much closer to that of a primary element.

Despite its success, the simple picture presented here for the evolution of Be cannot be the whole story. It has been known for some time (Nissen and Schuster 1997) that $[\alpha/\text{Fe}]$ displays a bi-modal distribution in halo stars, and this was recently confirmed by Nisssen and Schuster (2010) with a precise abundance analysis of 94 stars in the solar neighborhood. Building on that work, Primas (2010) found systematic differences in the Be abundances among the high $[\alpha/\text{Fe}]$ and the low $[\alpha/\text{Fe}]$ populations, and her work was substantiated by Tan and Zhao (2011) with high-resolution and high signal/noise ratio VLT spectra: Be abundances in stars with low $[\alpha/\text{Fe}]$ ratios are systematically lower (by 0.3 dex) than in stars with higher $[\alpha/\text{Fe}]$ ratios, for stars of similar metallicities (in the range $[Fe/H] \sim -1.2$ to -0.8). This variation cannot be reproduced in the framework of the simple model presented in Fig. 11, which is only meant to reproduce average trends of abundances and abundance ratios.

⁸ The same variation should be then assumed for the yields of all other elements X, as to leave the X/Fe ratio intact.

⁹ One may well imagine that in the early Galaxy stars produced smaller amounts of wind yields (and thus smaller Y_i^{GCR}) and that stellar explosions were weaker (because pre-supernova stars were heavier due to lower mass losses), providing lower kinetic energies E_K and lower Fe yields.

At this point it should be recalled that according to the current paradigm of galaxy formation, the Milky Way as a whole and its halo in particular were formed not through a monolithic collapse, but from the merging of smaller units with different evolutionary histories. Prantzos (2008) has shown semi-analytically that one key property of the halo, namely, its metallicity distribution, can be satisfactorily reproduced in that framework, assuming that the smaller and more abundant - units had a lower effective yield (attributed to an easier escape of the supernova ejecta from lower potential wells). It is expected therefore that the different evolutionary histories of the merging units will affect the chemical evolution of the halo, producing e.g. some scatter in abundance ratios (Prantzos 2006c).

We perform here a limited investigation of those ideas for the case of Be, aiming to reproduce the findings of Tan and Zhao (2011). We used oxygen as a proxy for α elements, since they display a similar behaviour for metallicities [Fe/H]<-1.5. The results appear in Fig. 12. It is seen that the "baseline" model (presented in Fig. 11) reproduces the data for the high $[\alpha/\text{Fe}]$ sample. Adopting a lower SFR efficiency makes it possible to obtain the observed low $[\alpha/\text{Fe}]$ values for the same [Fe/H] (upper panels); the reason is that Fe contribution from SNIa comes at lower metallicities in that case. However, the corresponding low values of Be/O cannot be satisfactorily reproduced, unless it is assumed that the GCR nucleosynthesis was also less efficient than in the standard case; we chose to simulate this effect by adopting a shorter escape length ($\Lambda=6$ g cm⁻² instead of 10 g cm^{-2}) and this allows us to obtain lower Be/O values than in the standard case.

The expected variety in the physical properties of the merging components of the Galactic halo (size, gas content, potential well, magnetic field) implies a corresponding variety in the properties of the accelerated particles (different confinement times and escape lengths). This implies different efficiencies in the spallogenic production of LiBeB, even if the composition of GCR is assumed to be approximately constant during that period. One should expect then a rather large - albeit difficult to quantify - scatter in the Be/Fe or Be/O abundance ratios at a given metallicity. Incidentally, this argues against the idea of "Be as a chronometer" (see Smilijanic et al. 2009) and references therein: at any given time - or metallicity - the Be/H value is expected to differ among the evolving components that will later merge to form the halo. Be would be a good chronometer only if GCR would have the same properties across the whole galactic system. This excludes the MW halo (made from components differing in their GCR properties), but could be realised in the local disc, which apparently underwent little merging in its late evolution and which is pervaded by a homogeneous GCR "fluid": a welldefined relationship between Be/H and stellar age would be the expected signature of such a process. However, radial migration of stars in the galactic disc is known to induce scatter in the age-metallicity relation (Sellwood and Binney 2002), bringing in the local volume stars born in different galactocentric radii, with different initial abundances. We calculate the radial profile of Be/H in the MW disc in Sec. 6 and show that a sizeable gradient of Be/H is expected in the ISM, steeper than for oxygen. In that case, radial migration would blur any Be-age relation.

Fig. 13 displays the detailed contributions of the various components to the *spallogenic* production of Li, Be and

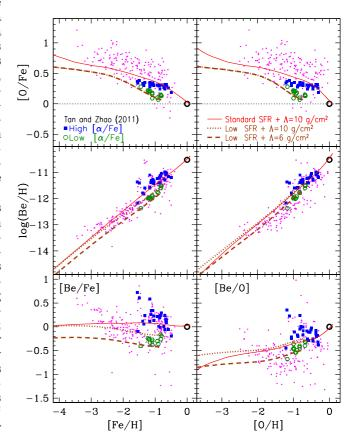


Fig. 12. Same as Fig. 11, with two new data sets (thick symbols) for stars with high $[\alpha/\text{Fe}]$ (filled squares) and low $[\alpha/\text{Fe}]$ (open squares) from Tan and Zhao (2011); all other data of Fig. 11 are displayed as dots. The thin solid curves correspond to the "standard" model presented in Fig. 11, while the thick dotted curves to a model with reduced SF efficiency and the thick dashed curves to a model with reduced SF efficiency and reduced escape length Λ for GCR (see text).

B (i.e. percentages of LiBeB production by GCR alone). In the right panels, it can be seen that the reverse component always dominates LiBeB production, even at high metallicities; the direct component contributes at most 25-40% at the highest metallicities. This appears counterintuitive, because the reverse component produces fast LiBeB nuclei: some of them are lost from the Galaxy in the leakybox model adopted here, while all the slow LiBeB nuclei produced by the direct component are immediately incorporated in the ISM (the probabilities P_{ij}^L in Eq. 6 are 1 for the direct component terms but lower than 1 for those of the reverse component). However, this "advantage" of the direct component is more than compensated for by the higher C and O abundances of the reverse component: as discussed in Sec. 3.2, the GCR source abundances of C/H and O/H adopted here, are considerably higher than those of the ISM. The same is true for the Li isotopes, where the reverse component dominates even at the lowest metallicities while the $\alpha + \alpha$ component contributes $\sim 20\%$ at most. Because of the enhanced presence of C and O in the reverse

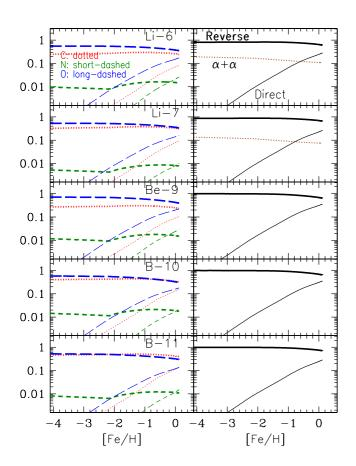


Fig. 13. Left: Contributions (percentages) to the production rate of Li, Be and B isotopes, with thick curves indicating the reverse component and thin curves the direct one for C (dotted), N(short-dashed) and O (long-dashed). Right: Same thing, with the sums of C+N+O contributions for each component and the contributions of $\alpha+\alpha$ (dotted curves) indicated for the Li isotopes.

component and of its primary nature, the situation for Li is different from that envisioned in Steigman and Walker (1992), who suggested that $\alpha + \alpha$ reactions would dominate production of Li isotopes at low metallicities.

In the left panels of Fig. 13 appear the separate contributions of C, N, and O to the spallogenic production of LiBeB. As expected, C and O dominate, while N has a negligible contribution (at the 1% level) because of its low abundance. With the adopted GCR composition, O dominates the early production of ⁶Li and ⁹Be, while its contribution matches that of C for the other LiBeB isotopes.

4.2. Evolution of B isotopes

From the two boron isotopes, ¹⁰B is an almost 100% product of GCR, like the monoisotopic Be. Indeed, the meteoritic ¹⁰B/Be ratio is nicely reproduced by our calculations (to better than 10%) with the adopted GCR spectra and composition. In fact, the well-known spallation cross-sections (Fig. 10) are the key ingredient here, because both ⁹Be and ¹⁰B are produced in about the same amounts by ¹²C and ¹⁶O. On the other hand, as already mentioned in

Sec. 2, a supplementary source of ¹¹B is required to obtain the meteoritic $(^{11}B/^{10}B)_{\odot}=4$ ratio. That source may be the ν -process in CCSN, extensively studied in Woosley et al. (1990): a fraction of the most energetic among the $\sim 10^{59}$ neutrinos of a SN explosion have energies above a few MeV and are able to spallate $^{12}{\rm C}$ nuclei in the C-shell of the stellar envelope, providing $^{11}{\rm B}$ as well as some $^{7}{\rm Li}$ in the He layer (see Sect. 5.1). Soon after the HST observations of the primary behaviour of B (Duncan et al. 1992) it was realised that the ν -process can provide such primary ¹¹B (Olive et al. 1994). But, if Be is produced as primary by GCR, as suggested by observations, then more than $\sim 50\%$ of $^{11}\mathrm{B}$ is also produced as primary by that same process, leaving a rather small role to the ν -process. That role was subsequently investigated in models with parametrised neutrino spectra (e.g. Heger et al. 2005; Nakamura et al. 2010). In fact, the large uncertainties in the ν yields of $^{11}{\rm B}$ do not allow one to perform an accurate evaluation of the B evolution: instead the observed B evolution (resulting from both GCR and ν -process) has to be used to constrain the $^{11}{\rm B}$ yields of CCSN. Thus, Yoshida et al. (2008) argued that the temperature of ν_{μ,τ^-} and $\overline{\nu}_{\mu,\tau^-}$ neutrinos inferred from the supernova contribution of ¹¹B in Galactic chemical evolution models is constrained to the 4.3-6.5 MeV range. Notice that the ν -yields of $^{11}{\rm B}$ depend also on other factors: the available amount of ¹²C in the C-shell, which in turn depends - among other things - on 3- α and $^{12}\mathrm{C}(\alpha,\gamma)$ reaction rates (see Austin et al. 2011); and the compactness of the exploding star, which enhances the neutrino flux (see Nakamura et al. 2010 for progenitor stars of type Ic super-

In Fig. 14 we present the results of our model for the total B (produced by both GCR and ν -process) and we compare them to observations. B clearly behaves as primary with respect to Fe, for the same reasons as Be (see Sec. 4.1). Notice that to fit the meteoritic B abundance, the ν yields of ¹¹B in WW95 had to be divided by a factor of \sim 5, otherwise B/H and B/Fe would be largely overproduced¹⁰. Those yields display some metallicity dependence - yields at Z=Z $_{\odot}$ are higher than those at Z=0.1 Z $_{\odot}$ by a factor of a few - and this is visible in the increase of the B/Be ratio after Z=0.1 Z $_{\odot}$; however, the late rise of the secondary component of Be (exclusively produced by GCR) makes that ratio decrease again as the metallicity approaches Z=Z $_{\odot}$. This behaviour is also found in the ¹¹B/¹⁰B ratio (see below).

Notice that the model B/Be ratio is ~ 24 (i.e. approximately solar) during the whole galactic evolution, while the average observed ratio in halo stars is B/Be ~ 15 and it

¹⁰ Practioners in the field should be cautious with the use of the WW95 yields. It is well known that to fit the α /Fe ratio of halo stars, the WW95 Fe yields should be divided by a factor of two (see e.g. Timmes et al. 1995 or Goswami and Prantzos 2000) and this reduction is adopted here. After considering primary production of Be and B from GCR, the remaining ¹¹B production to fit the solar ¹¹B/¹⁰B - requires reducing the WW95 ν-yields of ¹¹B by a factor of 6. If the reduction of Fe yield is not applied, then the reduction of ¹¹B yields has to be smaller. Furthermore, the WW95 yields at Z_{\odot} are a few times higher than those at lower metallicities. It is sufficient to apply the reduction factor of 6 only to the solar metallicity yields and not to the others to obtain the correct ¹¹B/¹⁰B ratio at solar system formation; for consistency reasons, we applied that correction to all ¹¹B yields here.

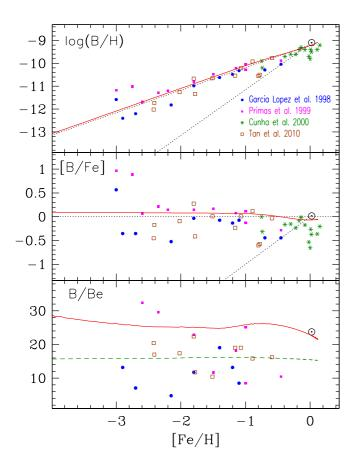


Fig. 14. From top to bottom: evolution of B/H, B/Fe and B/Be. In the first two panels *dotted lines* indicate primary and secondary evolution. In the bottom panel, the *solid* curve corresponds to the total ¹¹B production (GCR + ν -nucleosynthesis) and the *dotted* curve to ¹¹B produced by GCR alone. Data are from: Primas et al. (1999, *filled squares*), Garcia-Lopez et al. (1999, *filled circles*), Cunha et al. (2000, *asterisks*), and Tan et al. (2010, *open squares*).

is compatible with pure GCR production of both elements (dashed curve in the bottom panel of Fig. 14). However, the large error bars of that ratio prevent any conclusions and call for future observations to clarify this important issue.

Finally, in Fig. 15 we present the results of our calculations for the evolution of the boron isotopic ratio $^{11}B/^{10}B$. We compare them to the meteoritic ratio $(^{11}B/^{10}B)_{\odot}=4.02$ (Lodders 2003) and to the one measured in local diffuse intestellar clouds $(^{11}B/^{10}B)_0 = 3.4 \pm 0.7$ (Lambert et al. 1998). If the spallogenic production alone is considered (dashed curves in Fig. 15), one sees that ¹¹B/¹⁰B remains quasiconstant with metallicity (or time) and decreases only slightly at late times. The reason lies in the evolution of the GCR composition calculated in Fig. 9 (bottom) and in the weight that C and O have in the production of the two boron isotopes (Fig. 13). At the time of solar system formation (t=7.5 Gyr) we find a value of $(^{11}\text{B}/^{10}\text{B})_{GCR}=2.8$, slightly higher than the usually quoted value of 2.5; this small difference is attributed to the GCR composition adopted here, particularly enriched in C (which favours production of ¹¹B rather than ¹⁰B).

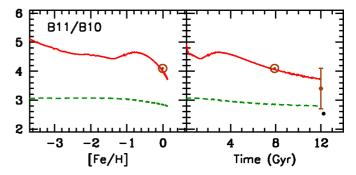


Fig. 15. Evolution of $^{11}\text{B}/^{10}\text{B}$ as a function of metallicity (left) and time (right). Solid curves correspond to the total ^{11}B production (GCR + ν -nucleosynthesis) and dashed curves to ^{11}B produced by GCR alone. The meteoritic (=solar) value ($^{11}\text{B}/^{10}\text{B}$) $_{\odot}$ =4.02 (Lodders 2003) is indicated at [Fe/H]=0 and at time t=7.5 Gyr, whereas the local value ($^{11}\text{B}/^{10}\text{B}$) $_{\odot}$ =3.4±0.7 (Lambert et al. 1998) is plotted at t=12 Gyr.

The evolution of the total ratio $(^{11}B/^{10}B)_{GCR+\nu}$ (i.e. considering the production of ^{11}B by both GCR and ν nucleosynthesis) is displayed as solid curves in Fig. 15. The pre-solar (meteoritic) value of $(^{11}B/^{10}B)_{\odot}=4$ is correctly reproduced by construction, since the ν yields of CCSN have been adjusted to that. An interesting feature is the slow decrease of the predicted ¹¹B/¹⁰B ratio during the late evolution, for [Fe/H]>-0.6, i.e. later than 4 Gyr. This is a generic feature of the calculation and arises because during this late evolution, the rising secondary (direct) GCR component contributes more to ¹⁰B than to ¹¹B (which receives a metallicity-independent 40% contribution from ν nucleosynthesis); as a result, the ¹¹B/¹⁰B ratio declines slowly. Observations (Lambert et al. 1998) find a local ¹¹B/¹⁰B ratio lower than, but certainly compatible with, solar, because of large associated uncertainties. In any case, according to the theoretical framework presented in this work, the present-day ¹¹B/¹⁰B ratio has to be lower than solar.

5. Evolution of Li isotopes

Among the 92 naturally occuring elements, Li is certainly the one with the richest and most complex history, which is poorly understood at present. The reason is that Li - in particular the isotope ⁷Li - has three different nucleosynthesis sites: primordial nucleosynthesis, stars, and GCR. Only the contribution of the latter is relatively well known at present, because it is tightly connected to the production of Be (an exclusive product of GCR) through the corresponding spallation cross-sections (Fig. 10).

The primordial component is uncertain at present, because of the as yet unsettled question of the difference between theory and observations: the so-called "Spite plateau" of Li/H in low-metallicity halo stars (Spite and Spite 1982) lies a factor of ~ 3 below theoretical predictions of standard Big Bang nucleosynthesis (SBBN in the following) corresponding to the cosmic baryon density provided by WMAP results (see Steigman 2010 and Iocco et al. 2009 for recent summaries). To make the situation worse,

Table 1. Models of Li production

	Model A	Model B	
Primordial	SBBN + WMAP		
GCR	Standard GCR (constrained by ⁹ Be)		
Massive stars	ν -yieds from WW95	None	
Int. mass stars	$3-4~{\rm M}_{\odot}({\rm or~novae})$	$12~\mathrm{M}_\odot$	

it appears that below [Fe/H]=-2.5 Li/H decreases with decreasing Fe/H and displays some dispersion (Sbordone et al. 2010), two features that do not characterise halo stars of higher [Fe/H].

Mechanisms for Li destruction involving physics beyond the Standard model have been proposed in the literature (see Jedamzik and Pospelov 2009 and references therein). Astrophysical mechanisms, such as astration of high primordial Li by a pre-galactic Pop. III population of massive stars (Piau et al. 2006) face severe problems of metal overproduction (Prantzos 2006c). Alternatively, primordial Li may have been depleted in the surface layers of halo stars by internal stellar processes (atomic diffusion and mixing and/or rotation; observational arguments for the latter alternative have been provided by Korn et al. (2006), on the basis of parametrised models of Richard et al. (2005), and their results have been confirmed with a substantially larger sample by Lind et al. (2009). In the following we shall adopt the high primordial ⁷Li value, assuming that its difference with the Spite plateau is caused by as yet unspecified internal stellar processes.

5.1. Evolution of the stellar component of Li

The stellar source of Li is extremely controversial at present¹¹, but it involves generical production by the ⁴He+³He reaction in various sites: in AGB stars, where the so-called "Cameron-Fowler mechanism" operates in the hot base of their convective envelopes (d'Antona and Ventura 2010 and references therein); in low-mass red giants (RG), through extra deep mixing and the associated "cool-bottom processing" (Sackmann and Boothroyd 1999); in novae, with explosive nucleosynthesis in the He-layer accreted onto the white dwarf (Hernanz et al. 1996); and in core-collapse SN, with the μ and τ neutrinos of the explosion producing ³He through excitation and subsequent de-excitation of the α particles in the He shell (Woosley et al. 1990). The various uncertainties still hampering our understanding of all those sites render the calculated Li yields highly speculative at present. In the case of RGs and AGBs neither the mass range of Li producers, nor the corresponding Li yields or their possible metallicity dependence are known. In the case of CCSN, the temperature of the neutrinosphere - which fixes the energy of spallating neutrinos - is poorly known (see Mueller et al. 2012), while the position of the He-layer - affecting the neutrino flux through the $1/r^2$ factor - depends a lot on poorly constrained stellar physics. Finally, in the case of novae, neither the Li yields nor the nova rate and its evolution with time are well known.

To make things worse, observed Li abundances on the surfaces of low-mass long-lived stars offer no real con-

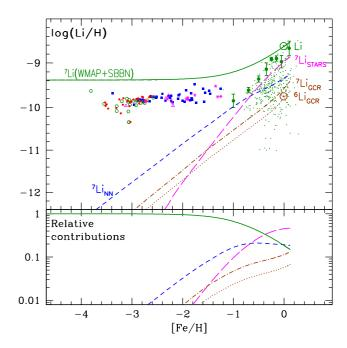


Fig. 16. Evolution of Li (top) according to our Model A (see Table 1) and percentages of its various components (bottom): ⁷Li from GCR (dot-dashed), ⁶Li from GCR (dotted), ⁷Li from ν-nucleosynthesis (NN, dashed) and ⁷Li from a delayed stellar source (novae and/or AGB stars, long dashed). Solid curves indicate total Li (upper panel) and primordial ⁷Li (lower panel). Abundance data (upper panel for halo stars are taken from Charbonnel and Primas (2005, filled squares), Sbordone et al. (2010, filled circles), Bonifacio et al. (2007, open circles), Garcia-Perez et al. (2009, open triangles), Asplund et al. (2006, asterisks) and for disc stars from Lambert and Reddy (2004, dots). In the latter case, points with error bars indicate the average values of the six most Li-rich stars in the corresponding metallicity bins.

straints on the Li evolution, contrary to the case of other elements, because Li is depleted in them by poorly known factors: the Spite plateau most probably does not reflect the true value of Li in the gas from which the stars were formed and the same probably holds for disc stars (see Lambert and Berry 2004 for discussion).

In those conditions, we perform calculations for only a few cases - out of the many possible - to illustrate some, hopefully realistic, aspects of the true Li evolution. For that purpose we adopt Li from four different types of sources:

- 1) SBBN with a high primordial value: $log(Li/H)_P = 0.4$
- 2) GCR, as presented in Sec. 3 (but see next section for the possibility of pre-galactic contribution to ⁷Li).
- 3) ν -nucleosynthesis in CCSN, with yields provided by WW95. We keep the nominal values of those yields, without applying a reduction by a factor of \sim 6 (contrary to what was done in the case of 11 B yields, where boron overproduction had to be avoided). Although our procedure is not self-consistent, we seek here the maximum possible contribution of the WW95 yields to the Li abundance, to see if they violate any observational constraint (see also

¹¹ See contributions to the recent IAU Symposium 268 "Light elements in the Universe", Eds. C. Charbonnel et al. (2010).

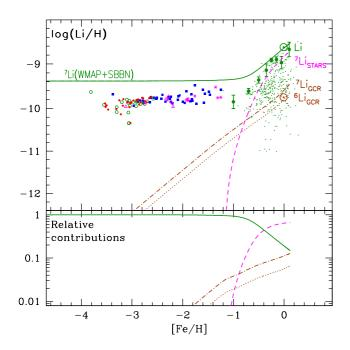


Fig. 17. Same as the previous figure, but for Model B, with no contribution from CCSN and a different assumption for the stellar Li component (see Table 1 and text).

Matteucci et al. 1995); results can be easily scaled downwards and even down to zero contribution from CCSN.

4) Stellar sources other than CCSN, that is low-mass RGs, AGB stars, and novae. The situation has not evolved much since the extensive discussions in Travaglio et al. (2001) and Romano et al. (2001), which clearly show that the uncertainties in all those Li sources make any quantitative calculation of Li evolution almost meaningless.

Our baseline model (Model A) includes all classes of sources (1), (2), (3), and (4). We find that the first three sources can produce at most $\sim 45\%$ of solar (=meteoritic) Li after 7.5 Gyr of evolution, thus leaving more than half of solar Li to be produced by class (4) sources. In Model A we adopt 2-4 M_{\odot} AGB stars, their yields (assumed constant with metallicity and stellar mass) being adjusted to have the solar (=meteoritic) Li reproduced. Notice that the death rate of 2-4 M_{\odot} stars turns out to be approximately proportional to that of SNIa, at least according to the formalism of Greggio (2005) for single-degenerate white dwarfs that is adopted here. In its turn, the evolution of the SNIa rate is as good a guess as can be made at present for the evolution of the unknown nova rate, because both phenomena involve accretion onto white dwarfs in binary systems. Then the absolute rate of nova is obtained by normalising the model value of SNIa rate at t=12 Gyr by the factor $f = R_{nova}/R_{SNIa}$, where $R_{nova} \sim 20$ -30 yr⁻¹ is the present-day nova rate in the whole Galaxy and $R_{SNIa} \sim 4$ 10^{-3} yr^{-1} is the present-day SNIa rate (see e.g. Prantzos et al. 2011 and references therein). Thus, we can use Model A to infer average Li yields of either AGBs of 2-4 ${\rm M}_{\odot}$ or of typical novae (assuming that each one of those sources is, alternatively, the only stellar source of Li of class 4).

In Model B, we drop source (3), because CCSN can produce at most 20 % of solar Li and the results of the B

Table 2. Yields of Li (in M_{\odot}) from low-mass sources

	Inferred from this work ^a	Calculated in literature (Ref.)
Novae	10^{-9}	$10^{-10} (1)$
$AGB (2-6 M_{\odot})$	$1.5 10^{-7}$	$< 3. 10^{-8} (2, 3)$
$AGB (2-4 M_{\odot})$	$2. 10^{-7}$	$< 5 \ 10^{-9} \ (2)$
RG $(1-2 M_{\odot})$	1. 10^{-7}	$< 10^{-8} (3)$

a: Under the assumption that each class of sources produces 50% of solar Li (the remaining coming from SBBN+GCR+ ν -nucleosynthesis in CCSN). References: (1): Hernanz et al. (1996), (2): Ventura and d'Antona, yields presented in Romano et al. (2001) and (3): Travaglio et al. (2001).

evolution suggest a severe downwards revision for the corresponding WW95 yields. We explore then the constraints on the Li yields of stars of either 1-2 $\rm M_{\odot},~2\text{--}4~M_{\odot}$ or 2-6 $\rm M_{\odot},$ assuming that each stellar class produces half of the solar Li. The former class of stars corresponds to the low-mass red giants where Li may be produced by "cool-bottom processing" according to Sackmann and Boothroyd (1999). The other two include most of the AGB stars.

The results of Model A appear in Fig. 16. As already discussed, observations provide no constraints on Li/H evolution, because it is assumed that Li in stellar surfaces has been depleted by internal processes from its original value. The first three of the aforementioned Li sources can produce a total of $\sim 47\%$ of the solar Li¹². This leaves about 50% of the solar Li to be produced by the low-mass stellar sources. Notice that if the CCSN Li yields of WW95 are reduced by e.g. a factor of 6 (as we did for ¹¹B yields, see Sec. 4.2), the CCSN contribution to the solar Li will be reduced by a similar factor (from 18% to 3%) and the contribution of low-mass sources will grow by that same amount (15%), i.e. it will increase from $\sim 50\%$ to $\sim 65\%$.

We find that to produce $\sim 50\%$ to $\sim 65\%$ of solar Li, 2-4 M $_{\odot}$ AGBs have to eject a Li yield of $y_{2-4}(\text{Li}) \sim 2 \ 10^{-7}$ M $_{\odot}$ on average (independent of mass or metallicity). These values are considerably higher than most of the Li yields found for AGB stars by Ventura and d'Antona (as provided in Romano et al. 2001) or by Karakas (2010) for various parametrisations of the AGB envelopes. On the other hand, if novae provide $\sim 50\%$ to $\sim 65\%$ of solar Li, they ought to have a typical Li yield of $y_{nova}(\text{Li}) \sim 10^{-9} \ \text{M}_{\odot}$. This is considerably higher than values found with hydrodynamical models by Hernanz et al. (1996) for classical CO novae and, taken at face value, it implies that those objects are quite insignificant sources of Li in the Galaxy. This conclusion was also reached in Romano et al. (2001) on the basis of similar arguments.

The results of Model B appear in Fig. 17. CCSN are dropped as Li sources, and 1-2 $\rm M_{\odot}$ stars start enriching the ISM at [Fe/H]~-1, i.e. about 1 Gyr after the beginning. To produce the required 70% of solar Li (SBBN and GCR accounting for ~30%), these low-mass stars must produce an average yield of $y_{1-2}(\rm Li)\sim 10^{-7}~M_{\odot}$. Again, these values are much higher than those evaluated for red giants by e.g. Travaglio et al. (2001) or Karakas (2010). Notice that the sharp rise with metallicity of the Li contribution

¹² Notice that the model accounts for astration of Li by low-mass stars, but there is also infall of primordial Li during the evolution.

from low-mass stars with metallicity-independent Li yields mimics the behaviour of higher mass stars with metallicity-dependent Li yields (increasing with increasing metallicity). Even in that case, however, the requirement of Table 2 on the *average* yields remain.

It seems then that the main Li source remains elusive at present: clearly, the firmly established Li sources (SBBN and GCR) can only produce $\sim\!30\%$ of the solar Li and the uncertain contribution of ν -nucleosynthesis from CCSN yields at most another $\sim\!20\%$; but the remaining part - the majority of solar Li - can hardly be explained by present-day models of novae, RGs or AGB stars.

The situation may appear more optimistic in the case of novae: 1D hydrodynamical calculations of nucleosynthesis in CO novae find an overproduction factor of $\sim 10^3$ for ⁷Li (Hernanz et al. 1996) in the ejecta, i.e. a mass fraction of $X_7 \sim 10^{-5}$, and a typical ejecta mass of $\sim 10^{-5}$ M_{\odot}; the latter, however, is \sim 5-10 times lower than observationally inferred ejecta masses, suggesting a problem of 1D nova models at this level. If this "low ejecta mass" problem is fixed, then for the same overproduction factor the ⁷Li yield will increase to 10^{-9} M_{\odot}, exactly to the level required by chemical evolution arguments. In that case, our baseline Model A would be, perhaps, not far from reality - provided the nova rate is approximately proportional to the SNIa rate and the SNIa rate follows the Greggio (2005) formalism, as assumed here. However, as Travaglio et al. (2001) correctly point out, in that case novae would overproduce by large factors the minor CNO isotopes (¹³C, ¹⁵N and ¹⁷O, see their Table 2); this constitutes a powerful argument against novae as significant ⁷Li producers and leaves RGs and AGBs as the only viable source. It should be stressed, at this point, that nucleosynthesis in those sites has been calculated with 1D models up to now and that mass loss plays a critical role in the overall evolution and the ⁷Li yields of those sources. The introduction of 2D or 3D models and a better treatment of mass loss may change our understanding of those complex astrophysical sites considerably and, perhaps, increase their Li yields drastically.

In Fig. 18 we plot the late evolution of Li for metallicities higher than [Fe/H]=-1.3 and we compare it with data for the local disc from Lambert and Reddy (2004). In their discussion, Lambert and Reddy (2004) acknowledged the possibility that the upper envelope of their data - represented by the averages of the six most Li-rich stars in each of their [Fe/H] bins - does not reflect the true Li evolution, contrary to views held previously (before the release of WMAP results). After a detailed analysis of the Li abundances as a function of the metallicities and masses of the stars of their sample, Lambert and Reddy (2004) suggest that, at least for [Fe/H]<-0.4, the true Li/H value was probably higher by ~ 0.5 dex and, therefore, Li/H may have evolved little through the lifetime of the thin disc. Our results support this view, although they are clearly model-dependent: different choices of the rate of the main Li source, or even simply the adoption of metallicity-dependent Li yields (increasing with metallicity) would lead to a model curve closer to the data. Taken at face value, the difference between our model curve and the data may imply a metallicity- (or age-) dependent depletion of Li in stars. However, as Lambert and Reddy (2004) pointed out, other factors, such as mass and rotation may also play a role. Clearly, a lot of work is still required to separate the various factors affecting the evolution of Li inside stars and in the ISM.

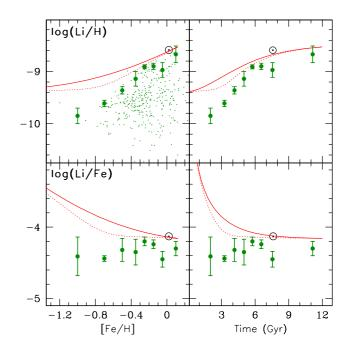


Fig. 18. Evolution of Li/H (top) and of Li/Fe (bottom) in the local disc, as a function of [Fe/H] (left) and of time (right). In all panels, solid curves correspond to Model A and dotted curves to Model B. Data are from Lambert and Reddy (2004) and are provided as a function of metallicity. They are plotted as a function of time (right panels) by applying the model age-metallicity relation.

Table 3. Contributions (%) of various sources to solar LiBeB production

	SBBN	GCR	ν in CCSN	Low-mass stars a
⁶ Li		100^{b}		
$^7{ m Li}$	12	18	< 20	50-70
${}^{9}{ m Be}$		100		
$^{10}\mathrm{B}$		100		
$^{11}\mathrm{B}$		70	30	

a: Red giants, AGBs, novae; b: Assuming no pregalactic ⁶Li.

Finally, Table 3 summarises the contributions of the various sources to the solar abundance of each one of the LiBeB isotopes. As already stated, three of those isotopes, namely $^6\mathrm{Li},\,^9\mathrm{Be}$ and $^{10}\mathrm{B},\,$ are exclusively produced by GCR (with the possible exception of a pre-galactic production for $^6\mathrm{Li},\,$ see next section). $^{11}\mathrm{B}$ requires the contribution of $\sim\!30\%$ of a non-GCR source, presumably $\nu\text{-nucleosynthesis}$. Finally, $\sim\!12\%$ of the solar $^7\mathrm{Li}$ is due to SBBN (after accounting for all factors affecting its evolution, namely astration and infall) and $\sim\!20\%$ to GCR. This leaves $\sim\!70\%$ to the stellar source(s); $\nu\text{-nucleosynthesis}$ can produce at most 20%, but certainly much less, leaving more than half of the solar $^7\mathrm{Li}$ to be produced by low mass stars.

5.2. Early ⁶Li: "high" or "low"?

The report of an "upper envelope" for ⁶Li/H in low-metallicity halo stars by Asplund et al. (2006) gave a new twist to the LiBeB saga. The reported ⁶Li/H value at [Fe/H]=-2.7 is much higher - by a factor of fifteen - than expected if GCR are the only source of the observed ⁶Li/H in that star, assuming that GCR account for the observed evolution of Be (see Fig. 19). Things are even worse if the true primordial Li is the one corresponding to the WMAP+SBBN value (as assumed here), because ⁶Li is more fragile than ⁷Li: in that case, the initial ⁶Li values in halo stars should be at least a factor of 3 higher than evaluated by Asplund et al. (2006), bringing the dicrepancy with the theory to a factor of >40.

Cayrel et al. (2007) argued that asymmetric convective motions in stellar atmospheres could alter the profile of the Li line, mimicking the presence of ⁶Li. Because of those uncertainties, the reality of high ⁶Li values in halo stars has not been definitely established yet; the answer will require 3D model atmospheres in the non-LTE regime (see Asplund and Lind 201;, Steffen et al. 2010 and Spite and Spite 2010 and references therein). As clearly stated in Asplund and Lind (2010): "it is not yet possible to say that ⁶Li has definitely been detected, but it is definitely too early to say that ⁶Li has not been detected".

The possibility of important pre-galactic production of 6 Li by non-standard GCR has drawn considerable attention from theoreticians, who proposed several scenarios:

- 1) Primordial, non-standard, production during Big Bang nucleosynthesis: the decay/annihilation of some massive particle (e.g. neutralino) releases energetic nucleons/photons that produce ³He or ³H by spallation/photodisintegration of ⁴He, while subsequent fusion reactions between ⁴He and ³He or ³H create ⁶Li (e.g. Kusakabe et al. 2008; Jedamzik and Pospelov 2009 and references therein). Observations of ⁶Li/H constrain then the masses/cross-sections/densities of the massive particle.
- 2) Pre-galactic, by fusion reactions of ⁴He nuclei, accelerated by the energy released by massive stars (Reeves 2005) or by shocks induced during structure formation (Suzuki and Inoue 2002; Rollinde et al. 2005, 2006; Evoli et al. 2008).
- 3) In situ production by stellar flares, through ${}^{3}\text{He}+{}^{4}\text{He}$ reactions (Deliyannis and Malaney 1995) involving large amounts of accelerated ${}^{3}\text{He}$ (Tatischeff and Thibaud 2007).

Prantzos (2006b) showed that the energetics of ⁶Li production by accelerated particles severely constrain any scenario proposed in category (2) above, including jets accelerated by massive black holes; this holds also for the "stellar flare" scenario (3), the parameters of which have to be pushed to their extreme values to obtain the "upper envelope" of the Asplund et al. (2006) observations. This difficulty is confirmed by Evoli et al. (2008), who calculated pre-galactic ⁶Li production by $\alpha + \alpha$ reactions with a semi-analytical model for the evolution of the early Milky Way; they found maximum values lower by factors >10 (and plausible values lower by 3 orders of magnitude) than the values reported by Asplund et al. (2006). According to the authors "neither the level nor the flatness of the ⁶Li distribution with [Fe/H] can be reproduced under the most favourable conditions by any model in which ⁶Li production is tied to a (data constrained) Galactic star formation rate via cosmic ray spallation." Those results confirm that the

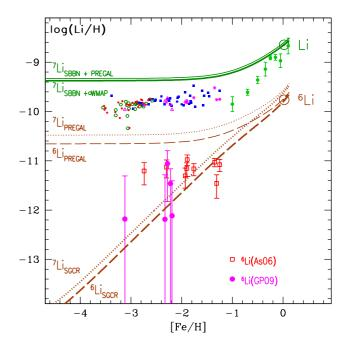


Fig. 19. Evolution of total Li (solid curves, ⁶Li (dashed curves) and ⁷Li from GCR (dotted curves) in the standard case (low ⁶Li from SBBN, thick curves) and in the case of high pre-galactic ⁶Li and ⁷Li (thin curves). In the latter case, a minimum amount of depletion of ⁶Li within stars (equal to that of ⁷Li) has been conservatively assumed. ⁷Li data for halo stars are as in Fig. 16, while ⁶Li data are from Asplund et al. (2006, As09, open squares) and Garcia-Perez et al. (2009, GP09, filled circles).

putative pre-galactic cosmic rays are unable to produce ⁶Li at the level suggested by Asplund et al. (2006), unless they are powered by some new energy source, unrelated to star formation and Fe production. Notice also that the problem becomes much worse if it is assumed that the enhanced ⁶Li abundance is *cosmic* and not *local* (see discussion in Prantzos 2006b): in the former case, the total baryonic content of the Universe is polluted to that high level, while in the latter only the material involved in the formation of halo stars is concerned. Taking into account that the mass of the halo is $\sim 1\%$ of the Milky Way and that the baryons in stars or intracluster plasma today constitute only $\sim 10\%$ of the total baryonic content of the Universe (90% being in intergalactic plasma, Fukugita and Peebles 2004), ones sees that the energetic requirements are 1000 times more severe in the former case than in the latter.

In Fig. 19 we plot the results of our model for ⁶Li, assuming it is exclusively produced by standard GCR (thick curve) and a pre-galactic production from some unspecified mechanism (thin curve). In the latter case, it is assumed that the pre-galactic ⁶Li value exceeds the "Asplund upper envelope" by a factor of three, i.e. by the same factor separating the SBBN+WMAP value from the Spite plateau. This a conservative estimate of ⁶Li destruction within stellar envelopes, because ⁶Li is more fragile than ⁷Li and it should be more depleted than the latter. The total pregalactic Li (⁷Li+⁶Li) produced in that case by cosmic rays is about 17% of the Li produced in SBBN(+WMAP). It

seems implausible that such an energetically inefficient process as spallation-fusion reactions can produce almost as much Li as the Big Bang itself. If it turns out that ${\sim}5\%$ of Li in halo stars is indeed in the form of $^6\mathrm{Li}$ as claimed by Asplund et al. (2006), a solution involving localised processes (rather than affecting the total baryonic content of the Universe), should be favoured, because it is less problematic energetically.

5.3. Evolution of the ⁶Li/⁷Li ratio

After the determinations of the $^6\mathrm{Li}/^7\mathrm{Li}$ isotopic ratio in the local ISM in the 1990ies (Lemoine et al. 1993; Meyer et al. 1993), Reeves (1993) and Steigman (1993) assessed the importance of that ratio for our understanding of Li sources and chemical evolution since the formation of the Sun. However, the complexity of the topic (related to the large number of unknowns) made a quantitative - and even a qualitative - assessment impossible 13.

In this section we reassess the late evolution of the $^6\mathrm{Li}/^7\mathrm{Li}$ ratio on the basis of our models and motivated by the recent measurements of that ratio in the local ISM by Kawanomoto et al. (2009). While Lemoine et al. (1993) found a $^6\mathrm{Li}/^7\mathrm{Li}$ value equal to the solar one along one line of sight, Meyer et al. (1993) found more than twice that value along two lines of sight. Kawanomoto et al. (2009) found intermediate values along three lines of sight and their 1σ error bars extend between the values found by Lemoine et al. (1993, 1995) and Meyer et al. (1993). In view of those results, it appears that the $^6\mathrm{Li}/^7\mathrm{Li}$ ratio in the local ISM has either remained almost constant or increased in the past 4.5 Gyr.

Fig. 20 displays the evolution of the $^6\mathrm{Li}/^7\mathrm{Li}~$ ratio according to our models compared to data for the early halo (highly uncertain, see discussion in previous section) and in the local ISM. Theoretical predictions for the early evolution obviously depend on the adopted pre-galactic ⁶Li/⁷Li ratio. Late evolution depends on the adopted yields of ⁷Li, since the evolution of ⁶Li is well determined. A generic feature of our models (i.e. independent of whether the sources are low mass RGs, AGBs or novae) is the slow late rise of $^6\text{Li}/^7\text{Li}$, which brings the model results up to $^6\text{Li}/^7\text{Li} \sim 0.1$, i.e. within the 1σ error bars of the measurements. This slow increase is due to the fact that ⁷Li behaves essentially as a a primary (the dominant stellar component has metallicityindependent yields) while ⁶Li has a substantial secondary contribution ($\sim 30\%$) from its direct component (thin curve in the right panel of Fig. 9). The increase of ⁶Li is thus slightly faster than the one of ⁷Li and this is reflected in the rise of the ${}^{6}\text{Li}/{}^{7}\text{Li}$ ratio.

Notice, however, that if the $^7\mathrm{Li}$ yields of low-mass sources turn out to be increasing with metallicity, the tendency would be inversed and the late $^6\mathrm{Li}/^7\mathrm{Li}$ ratio would be found to decrease (before or after solar system formation). On the other hand, if the current 1σ error bars of the measurements shrink to, say, 0.01 (and the average local $^6\mathrm{Li}/^7\mathrm{Li}$ value is still twice as high as the meteoritic one), then possible alternatives might involve $^7\mathrm{Li}$ yields decreasing with metallicity; or localised irradiation of the ISM by GCR, increasing the $^6\mathrm{Li}/^7\mathrm{Li}$ ratio. Much more precise

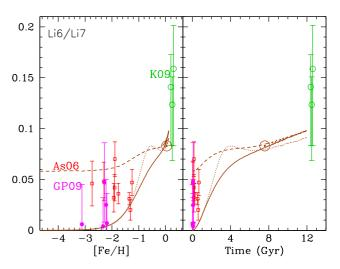


Fig. 20. Left: Evolution of ⁶Li/⁷Li ratio as a function of [Fe/H] (left) and of time (right). Data are taken from Asplund et al. (2006, As06), Garcia-Perez et al. (2009, GP09) and Kawanomoto et al. (2009, K09). Solid curves correspond to Model A and dotted curves to Model B, respectively, both starting with standard (low) pre-galactic ⁶Li; dashed curves correspond to Model A with high pregalactic ⁶Li.

measurements of the local $^6{\rm Li}/^7{\rm Li}$ ratio are required to definitely conclude on this important question.

6. Radial profiles of LiBeB in the MW disc

Profiles of chemical abundances in galactic discs provide key diagnostics of the evolutionary processes that shaped them because they depend on i) stellar nucleosynthesis, i.e. whether they were made as primaries or secondaries and in short- or long-lived sources, and ii) galactic processes, in particular the ratio between the rates of star formation and infall. For the Milky Way disc, much observational and theoretical work has been made on the profiles of several key elements, such as oxygen, and their evolution (see e.g. the discussion in Chapt. 4 of Stasinska et al. 2012 for oxygen profiles).

The abundances of the light elements Li, Be and B have not been observed in other parts of the Milky Way disc except in the solar neighbourhood, up to now. Still, it is interesting to see what current models of the MW disc evolution predict for the radial profiles of those elements and their isotopes, because future observations may provide additional constraints on models of LiBeB evolution, supplementing those already obtained in the local halo and disc.

We adopt here a considerably updated version of the evolutionary model for the Milky Way disc presented in Boissier and Prantzos (1999), which satisfies all the major observational constraints (radial profiles of gas, stars and SFR, total rates of CCSN and SNIa, luminosities in various wavelength bands, etc.). That model was also used to study in considerable detail the radial profiles of several elements, confronting successfully model predictions to observations (Hou et al. 2000). Among the various improvements brought to the model, which are relevant for this

¹³ For instance, at that time the dominant role of the reverse (primary) GCR component to the production of ⁶Li at all metallicities was not realised.

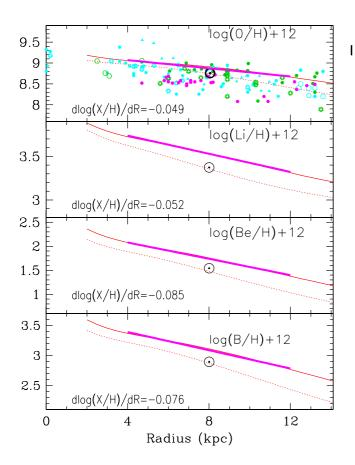


Fig. 21. Radial profiles of O/H, Li/H, Be/H and B/H (from top to bottom) at time t=7.5 Gyr (solar system formation, dotted curves) and at t=12.Gyr (now, solid curves). Present-day profiles between 4 and 12 kpc are fitted with exponentials (thick segments) and the corresponding slopes appear in the lower left corner of each panel.

work, are the introduction of the Greggio (2005) SNIa rate; and, in particular, the implementation of the full formalism of LiBeB production (Sec. 3.3) taking into account the evolving composition of GCR (according to Sec. 3.2). The results presented here have been obtained with Model A for Li production (see Sec. 5.1).

The results of the model for O, Li, Be and B are presented in Fig. 21. Oxygen presents a present-day gradient of $d\log(O/H)/dR=-0.049$ dex/kpc in the range 4-12 kpc, in broad agreement with observations (although there is no general agreement as to the precise value of that gradient and even on the exact shape of the oxygen profile at present). Li displays a similar profile, clearly suggesting its primary nature, since it behaves like oxygen. The reason is, obviously, the fact that in Model A the major Li source is low-mass stars with metallicity-independent yields. Be, on the other hand, displays an interestingly different behaviour, since its final abundance profile is considerably steeper than those of O and Li. The reason is that in the late evolution of Be, the secondary component plays a substantial role (Fig. 13), which becomes even more important in the inner, metal-rich regions of the disc. In the case of B, late evolution involves both the secondary component

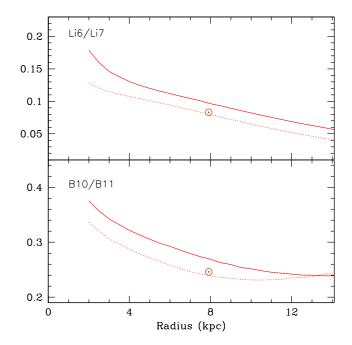


Fig. 22. Radial profiles of $^6\text{Li}/^7\text{Li}$ (top) and $^{11}\text{B}/^{10}\text{B}$ (bottom) at time $t{=}7.5$ Gyr (solar system formation, dotted curves) and at $t{=}12.\text{Gyr}$ (now, solid curves).

and the primary one (from ν -nucleosynthesis), making its profile less steep than the one of Be. Thus, detection of the Li, Be and B profiles in the MW disc could provide crucial information on the importance of the secondary component on the production of those elements: for instance, if the Li profile turns out to be much steeper than predicted here, it would imply that the stellar Li source (be it CCSN, RGs or AGbs) has metallicity-dependent yields. Similarly, a Be profile flatter than predicted here would imply that the secondary component plays a much less important role than found here, and this would in turn impact on our assumptions on the GCR composition in the inner disc. Obviously, such conclusions would be drawn only after a proper treatment of various biases, such as depletion of Li in stars by internal processes and in the ISM by fractionation.

Finally, in Fig. 22 we present the results for the abundance ratios of the Li and B isotopic ratios. Both ⁶Li/⁷Li and ¹⁰B/¹¹B increase towards the inner disc, for reasons similar to those discussed in the previous section for Be: in each one of the two isotopic ratios, the isotopes in the nominator (⁶Li and ¹⁰B, respectively) have a stronger secondary component than those in the denominator (because the latter also have substantial primary components). It is precisely for this reason that $^6\mathrm{Li}/^7\mathrm{Li}$ and $^{10}\mathrm{B}/^{11}\mathrm{B}$ increase slowly in the last few Gyr in the solar neighbourhood (see Figs. 20 and 15, respectively). This secondary component is more pronounced in the higher metallicities of the inner galactic regions, making the corresponding isotopic ratios reach higher values there. This is a robust prediction of the model and any qualitative deviations from it - for example, a flat ¹¹B/¹⁰B profile - would have profound implications for our understanding of the synthesis of the corresponding isotopes.

7. Summary

In this work we reassessed the problem of the production and evolution of the light elements Li, Be and B and of their isotopes in the Milky Way in the light of new observational and theoretical developments. The main novelty with respect to the large body of previous theoretical work in the field is the introduction of a new scheme for the origin of Galactic cosmic rays (sec. 2.3), which for the first time enables a self-consistent calculation of their evolving composition (Sec. 3.2). The scheme, proposed and quantitatively elaborated in Prantzos (2012), accounts for the key feature of the present-day GCR source composition, namely the high ²²Ne/²⁰Ne ratio, and is based on the wind yields of the Geneva models of rotating, mass-losing stars (Sec. 2.4). The adopted model of Galactic chemical evolution (Sec. 3.1) satisfies all the major observational constraints in the solar neighbourhood and it is properly coupled to the detailed formalism of LiBeB production (Sec. 3.3) through the energetics of GCRs and of their power sources (CSSN and SNIa).

The GCR source composition is strongly enhanced in CO nuclei, rendering the reverse LiBeB component (fast CNO nuclei hitting protons and alphas of the ISM) dominant at all metallicities. We showed that the GCR composition calculated within the new scheme leads naturally to a primary production of Be, as observed (Sec. 4.1). Although the result is not new, we think that it is now established both qualitatively and quantitatively - on more solid theoretical foundations than before (i.e. when incorrect arguments about GCR composition originating in superbubbles were used). Moreover, the adopted GCR composition helps understanding why Be follows Fe better than O: the late increase of C and O in GCR (because of the contribution of the accelerated ISM) compensates for the late Fe contribution of SNIa and makes the Be/Fe ratio nearly constant. We interpreted the recent finding of lower Be abundances in stars with lower $[\alpha/\text{Fe}]$ ratios (Tan and Zhao 2011) in terms of the inhomogeneous chemical evolution of the halo in the framework of hierarchical galaxy formation. We argued that this implies that Be (or any other element) cannot be used as a "chronometer", at least for the period of the halo evolution.

We found (Sec. 4.2) that GCR alone can produce a boron isotopic ratio of $^{11}\mathrm{B}/^{10}\mathrm{B}$ =2.8 at solar system formation, i.e. about 70% of the meteoritic one; the remaining 30% of $^{11}\mathrm{B}$ can be provided by $\nu\text{-nucleosynthesis}$ in CCSN, but the WW95 yields of $^{11}\mathrm{B}$ have to be reduced by a factor of $\sim\!\!6$ to obtain that result. We showed that the $^{11}\mathrm{B}/^{10}\mathrm{B}$ ratio has to decline slowly in late times, because of the rising importance of the direct component - producing secondary LiBeB -, which contributes more to $^{10}\mathrm{B}$ than to $^{11}\mathrm{B}$. Current observations are compatible with that trend, but their error bars are too large to allow conclusions.

We showed that the two well-known sources of Li, namely primordial nucleosynthesis and GCR, can provide $\sim 12\%$ and $\sim 18\%$ of solar Li, respectively (assuming a primordial ⁷Li value obtained through SBBN+WMAP). ν -nucleosynthesis in CCSN can provide another 20% at most, assuming nominal values for the WW95 yields of ⁷Li; if those yields are reduced by the same factors as those of ¹¹B, then CCSN contribute only $\sim 3\%$ of solar Li (Sec. 5.1). In any case, more than 50% of solar Li require another source, which must involve low stellar mass objects: RGs, AGBs,

and/or novae. The 7 Li yields of all those sources suffer from large uncertainties, making any quantitative evaluation of their role infeasible at present. Here we inverted the question and estimated the average 7 Li yield of each one of those candidate sources, assuming that it is the sole source of 50% of solar Li. It turned out that those yields are higher by substantial factors (~ 10) than yields proposed in the literature (Table 2): the low-mass source of Li is unknown at present. New models, accounting properly for mass loss and mixing effects in 2D or 3D, may help to improve our understanding of Li production in those sites.

Claims for a high abundance of ⁶Li in low-metallicity halo stars remain controversial at present. We confirm that standard GCR can produce only 1/15th of the claimed value (Sec. 5.2); if depletion of 6 Li by a factor of ~ 3 is allowed (as is done for Li in the "Spite plateau"), then the discrepancy between theory and observations rises to a factor of >45. Energy requirements put stringent constraints on any sources of pre-galactic ⁶Li production through spallation-fusion reactions, in particular on astrophysical sources assumed to enrich the total baryonic content of the Universe. If the observations of high early ⁶Li are confirmed, then only localised astrophysical sources (i.e. within the galactic structures enriched in ⁶Li) should be considered as viable. Similarly to the case of $^{11}\mathrm{B}/^{10}\mathrm{B}$ isotopic ratio, we showed that the ⁶Li/⁷Li ratio should slowly increase at late times. Again, observations are compatible with that prediction, but large error bars make it impossible to draw any quantitative conclusion (Sec. 5.3).

Finally, the radial abundance profiles of LiBeB in the MW disc were calculated, through a detailed model that reproduces all the relevant observational constraints (Sec. 6). We found that Li has a present-day profile similar to that of O, i.e. it displays a purely primary behaviour (because low-mass stars, which constitute its major production component, are assumed here to have constant ⁷Li yields). In contrast, Be is found to display a much steeper profile, because the direct component of its production by GCR is secondary in nature and becomes important in the inner disc. For the same reason, the ⁶Li/⁷Li and ¹⁰B/¹¹B profiles are found to rise in the inner Galaxy. We argued that future and accurate observations of those isotopic ratios are required to understand the respective roles of the reverse (primary) and direct (secondary) components of LiBeB production, since their importance becomes comparable only at late times.

In summary, this work provides a coherent theoretical framework allowing one to put in perspective the vast body of relevant observational data and to study all aspects of the LiBeB production and evolution in the Galaxy. The identification of the main Li source and the extent of Li depletion in the envelopes of low-mass stars remain, in our opinion, the major open questions in the field, as far as theory is concerned; other important problems are related to the possibility of pre-galactic ⁶Li production, the extent of ν -nucleosynthesis in CCSN and the GCR properties in the merging units that formed the halo. From the observations point of view, key questions concern: the upper envelope of Li/H across the full metallicity range, from the earliest halo stars to the youngest stars in the solar neighbourhood; the amount of early 6 Li and the B/Be ratio in low Z halo stars; the accurate determination of ⁶Li/⁷Li and ¹¹B/¹⁰B isotopic ratios in the local ISM; and the determination of radial LiBeB abundance profiles across the MW disc.

Acknowledgments: I am grateful to F. Primas and to G. Meynet, R. Hirschi and T. Decressin for providing data and for enightening discussions; also to Poul Nissen for drawing my attention to the problem of Be abundances in stars with low and high α /Fe ratios and to an anonymous referee for a constructive report.

References

Alibés, A., Labay, J., & Canal, R. 2002, ApJ, 571, 326

Asplund M., Lambert D., Nissen P., Primas F., Smith V., 2006, ApJ, 644, 229

Asplund, M., & Lind, K. 2010, IAU Symposium, 268, 191

Austin, S. M., Heger, A., & Tur, C. 2011, Physical Review Letters, $106,\ 152501$

Bensby, T., Feltzing, S., & Lundström, I. 2003, A&A, 410, 527

Bensby, T., & Feltzing, S. 2006, MNRAS, 367, 1181

Bibring, J.-P., & Cesarsky, C. J. 1981, International Cosmic Ray Conference, 2, 289

Binns W., Wiedenbeck M., Arnould M., et al., 2005, ApJ, 634, 351 Binns W., Wiedenbeck M., Arnould M., et al., 2008, New Astr. Rev., 52, 427

Boesgaard, A. M., Rich, J. A., Levesque, E. M., & Bowler, B. P. 2011, ApJ, 743, 140

Bonifacio, P., Molaro, P., Sivarani, T., et al. 2007, A&A, 462, 851

Boissier, S., & Prantzos, N. 1999, MNRAS, 307, 857 Casse, M., & Goret, P. 1978, ApJ, 221, 703

Casse, M., & Paul, J. A. 1982, ApJ, 258, 860

Cayrel, R., Steffen, M., Chand, H., et al. 2007, A&A, 473, L37 Charbonnel, C., & Primas, F. 2005, A&A, 442, 961

Chiappini C., Hirschi R., Meynet G. et al., 2006, A&A, 449, L27 Cunha, K., Smith, V. V., Boesgaard, A. M., & Lambert, D. L. 2000, ApJ, 530, 939

Decressin, T., Mevnet, G., Charbonnel, C., Prantzos, N., & Ekström, S. 2007, A&A, 464, 1029

Deliyannis, C. P., & Malaney, R. A. 1995, ApJ, 453, 810

Duncan, D. K., Lambert, D. L., & Lemke, M. 1992, ApJ, 401, 584 Ellison, D. C., & Ramaty, R. 1985, ApJ, 298, 400

Ellison D. C., Drury L. O., Meyer J.-P., 1997, ApJ, 487, 197

Engelmann, J. J., Ferrando, P., Soutoul, A., Goret, P., & Juliusson, E. 1990, A&A, 233, 96

Evoli, C., Salvadori, S., & Ferrara, A. 2008, MNRAS, 390, L14

Fabbian, D., Nissen, P. E., Asplund, M., Pettini, M., & Akerman, C. 2009, A&A, 500, 1143

Fields, B. D., Olive, K. A., & Schramm, D. N. 1994, ApJ, 435, 185 Fields, B. D., Olive, K. A., Cassé, M., & Vangioni-Flam, E. 2001, A&A, 370, 623

Fukugita, M., & Peebles, P. J. E. 2004, ApJ, 616, 643

Garcia Lopez, R. J., Lambert, D. L., Edvardsson, B., et al. 1998, ApJ, 500. 241

García Pérez, A. E., Aoki, W., Inoue, S., et al. 2009, A&A, 504, 213 Gilmore, G., Gustafsson, B., Edvardsson, B., & Nissen, P. E. 1992, Nature, 357, 379

Goswami, A., & Prantzos, N. 2000, A&A, 359, 191

Greggio, L. 2005, A&A, 441, 1055

Heger, A., Kolbe, E., Haxton, W. C., et al. 2005, Physics Letters B, 606, 258

Hernanz, M., Jose, J., Coc, A., & Isern, J. 1996, ApJ, 465, L27

Higdon J., Lingenfelter R., Ramaty R., 1998, ApJ, 509, L33 Higdon, J. C., & Lingenfelter, R. E. 2003, ApJ, 590, 822

Hirschi, R., & et al. 2006, Reviews in Modern Astronomy, 19, 101

Hirschi, R., Meynet, G., & Maeder, A. 2005, A&A, 433, 1013

Hou, J. L., Prantzos, N., & Boissier, S. 2000, A&A, 362, 921

Indriolo, N., & McCall, B. J. 2012, ApJ, 745, 91 Iocco, F., Mangano, G., Miele, G., Pisanti, O., & Serpico, P. D. 2009, Phys. Rep., 472, 1

Ip, W.-H., & Axford, W. I. 1985, A&A, 149, 7

Israelian, G., Ecuvillon, A., Rebolo, R., et al. 2004, A&A, 421, 649 Iwamoto, K., Brachwitz, F., Nomoto, K., et al. 1999, ApJS, 125, 439 Jedamzik, K., & Pospelov, M. 2009, New Journal of Physics, 11, 105028

Kafatos, M., Bruhweiler, F., & Sofia, S. 1981, International Cosmic Ray Conference, 2, 222

Karakas, A. I. 2010, MNRAS, 403, 1413

Kawanomoto S., Kajino T., Aoki, W., et al., 2009, ApJ, 701, 1506 Kneller, J. P., Phillips, J. R., & Walker, T. P. 2003, ApJ, 589, 217

Korn, A. J., Grundahl, F., Richard, O., et al. 2006, Nature, 442, 657 Kroupa, P., Tout, C. A., & Gilmore, G. 1993, MNRAS, 262, 545 Kusakabe, M., Kajino, T., Boyd, R. N., Yoshida, T., & Mathews, G. J.

2008, ApJ, 680, 846

Lai, D. K., Bolte, M., Johnson, J. A., et al. 2008, ApJ, 681, 1524 Lambert, D. L., Sheffer, Y., Federman, S. R., et al. 1998, ApJ, 494,

Lemoine, M., Ferlet, R., Vidal-Madjar, A., Emerich, C., & Bertin, P. 1993, A&A, 269, 469

Lemoine, M., Ferlet, R., & Vidal-Madjar, A. 1995, A&A, 298, 879 Lind, K., Primas, F., Charbonnel, C., Grundahl, F., & Asplund, M. 2009, A&A, 503, 545

Lodders K., 2003, ApJ, 591, 1220 Maeder, A., 2008, "Physics, formation and evolution of rotating stars", Springer

Maeder, A., & Meynet, G. 2012, Reviews of Modern Physics, 84, 25 Martayan, C., Frémat, Y., Hubert, A.-M., et al. 2007, A&A, 462, 683 Matteucci, F., D'Antona, F., & Timmes, F. X. 1995, A&A, 303, 460 Meneguzzi, M., Audouze, J., & Reeves, H. 1971, A&A, 15, 337

Meneguzzi, M., & Reeves, H. 1975, A&A, 40, 91

Mercer, D. J., Austin, S. M., Brown, J. A., et al. 2001, Phys. Rev. C, 63, 065805

Meyer, D. M., Hawkins, I., & Wright, E. L. 1993, ApJ, 409, L61

Meyer J.-P., 1985, ApJSuppl., 57, 173

Meyer J.-P., Drury L. O., Ellison D. C., 1997, ApJ, 487, 182

Mueller, B., Janka, H.-T., & Marek, A. 2012, arXiv:1202.0815 Nakamura, K., Yoshida, T., Shigeyama, T., & Kajino, T. 2010, ApJ, 718, L137

Nissen, P. E., & Schuster, W. J. 1997, A&A, 326, 751

Nissen, P. E., & Schuster, W. J. 2010, A&A, 511, L10

Olive K., Prantzos N., Scully S., Vangioni-Flam E., 1994, ApJ, 424,

Parizot E., Marcowith A., van der Swaluw E., Bykov A., Tatischeff V., 2004, A&A, 424, 747

Penny, L. R., & Gies, D. R. 2009, ApJ, 700, 844

Piau L., Beers T., Balsara D., et al., 2006, ApJ, 653, 300

Prantzos, N. 1993, in "Nuclei in the Cosmos II", Eds. F. Kappeler and K. Wisshak, (IOP), p. 471

Prantzos, N. 2003a, in "CNO in the Universe", ASP Conf. 304, Eds. C. Charbonnel et al. , p. 361 (arXiv:astro-ph/0301043)

Prantzos, N. 2003b, A&A, 404, 211

Prantzos, N. 2006a, in "Chemical Abundances and Mixing in Stars in the Milky Way and its Satellites", ESO Symp. Eds S. Randich et al. p. 351 (arXiv:astro-ph/0411569)

Prantzos, N. 2006b, A&A, 448, 665

Prantzos, N. 2006c, in "Nuclei in the Cosmos IX", CERN, p.254 (arXiv:astro-ph/0612633)

Prantzos, N. 2008, A&A, 489, 525

Prantzos, N. 2010, IAU Symposium, 268, 473

Prantzos, N. 2012, A&A, 538, A80

Prantzos, N., Arnould, M., & Arcoragi, J.-P. 1987, ApJ, 315, 209

Prantzos, N., Casse, M., & Vangioni-Flam, E. 1993, ApJ, 403, 630

Prantzos, N., Boehm, C., Bykov, A. M., et al. 2011, Reviews of Modern Physics, 83, 1001

Primas, F. 2010, IAU Symposium, 268, 221

Primas, F., Duncan, D. K., Peterson, R. C., & Thorburn, J. A. 1999, A&A, 343, 545

Ramaty, R., Kozlovsky, B., Lingenfelter, R. E., & Reeves, H. 1997, ApJ, 488, 730

Ramaty, R., Scully, S. T., Lingenfelter, R. E., & Kozlovsky, B. 2000, ApJ, 534, 747 bibitem[Read & Viola(1984)]Read84 Read, S. M., & Viola, V. E., Jr. 1984, Atomic Data and Nuclear Data Tables, 31, 359

Reeves, H. 1993, A&A, 269, 166

Reeves, H. 1994, Reviews of Modern Physics, 66, 193

Reeves, H. 2005, EAS Publications Series, 17, 15

Reeves, H., & Meyer, J.-P. 1978, ApJ, 226, 613

Reeves, H., Fowler W., Hoyle F., 1970, Nature, 226, 727

Renzini, A., & Voli, M. 1981, A&A, 94, 175

Richard, O., Michaud, G., & Richer, J. 2005, ApJ, 619, 538

Rollinde, E., Vangioni, E., & Olive, K. 2005, ApJ, 627, 666 Rollinde, E., Vangioni, E., & Olive, K. A. 2006, ApJ, 651, 658

Romano, D., Matteucci, F., Ventura, P., & D'Antona, F. 2001, A&A, 374, 646

Ryan, S. G., Norris, J. E., Bessell, M. S., & Deliyannis, C. 1992, ApJ, 388, 184

Ryan, S. G., Kajino, T., Beers, T. C., et al. 2001, ApJ, 549, 55 Sackmann, I.-J., & Boothroyd, A. I. 1999, ApJ, 510, 217

Sbordone, L., Bonifacio, P., Caffau, E., et al. 2010, A&A, 522, A26

Sellwood, J. A., & Binney, J. J. 2002, MNRAS, 336, 785

Smiljanic, R., Pasquini, L., Bonifacio, P., et al. 2009, A&A, 499, 103

Spite, F., & Spite, M. 1982, A&A, 115, 357 Spite, M., & Spite, F. 2010, IAU Symposium, 268, 201

Spite, M., Cayrel, R., Plez, B., et al. 2005, A&A, 430, 655 Stasinska, G., et al., 2012, "Oxygen in the Universe", in press

Steffen, M., Cayrel, R., Bonifacio, P., Ludwig, H.-G., & Caffau, E. 2010, IAU Symposium, 268, 215

Steigman, G. 2010, IAU Symposium, 268, 19

Steigman, G. 1993, ApJ, 413, L73 Steigman, G., & Walker, T. P. 1992, ApJ, 385, L13

Strong, A. W., Moskalenko, I. V., & Ptuskin, V. S. 2007, Annual Review of Nuclear and Particle Science, 57, 285

Suzuki, T. K., & Inoue, S. 2002, ApJ, 573, 168

Tan, K., Shi, J., & Zhao, G. 2010, ApJ, 713, 458

Tan, K., Zhao, G. 2011, ApJ, 738, L33

Tatischeff, V., & Thibaud, J.-P. 2007, A&A, 469, 265

Timmes, F. X., Woosley, S. E., & Weaver, T. A. 1995, ApJS, 98, 617 Travaglio, C., Randich, S., Galli, D., et al. 2001, ApJ, 559, 909

van Dyk, S. D., Hamuy, M., & Filippenko, A. V. 1996, AJ, 111, 2017 van den Hoek, L. B., & Groenewegen, M. A. T. 1997, A&AS, 123, 305

Ventura, P., & D'Antona, F. 2010, MNRAS, 402, L72

Wiedenbeck M. E., et al., 1999, ApJ, 523, L6 Wiedenbeck M. E., et al., 2007, SSRv, 130, 415

Woosley, S. E., Hartmann, D. H., Hoffman, R. D., & Haxton, W. C. $1990,\,\mathrm{ApJ},\,356,\,272$

Woosley S. E., Weaver T. A., 1995, ApJS, 101, 181

Yoshida, T., Suzuki, T., Chiba, S., et al. 2008, ApJ, 686, 448