

Hall helps Ohm: some corrections to negative-U centers approach to transport properties of $\text{YBa}_2\text{Cu}_3\text{O}_x$ and $\text{La}_{2-x}\text{Sr}_x\text{CuO}_4$

S.V. Baryshev*

Argonne National Laboratory, 9700 S. Cass Avenue, Argonne, IL 60439, USA and
Ioffe Institute, 26 Polytekhnicheskaya, St.-Petersburg 194021, Russia

A.I. Kapustin†

St. Petersburg State Polytechnical University, 29 Polytekhnicheskaya, St. Petersburg, 195251, Russia

K.D. Tsendin‡

Ioffe Institute, 26 Polytekhnicheskaya, St.-Petersburg 194021, Russia and
St. Petersburg State Polytechnical University, 29 Polytekhnicheskaya, St. Petersburg, 195251, Russia

For broad oxygen and strontium doping ranges, temperature dependences (T -dependences) of the normal state resistivity $\rho(T)$ of $\text{YBa}_2\text{Cu}_3\text{O}_x$ (YBCO) and $\text{La}_{2-x}\text{Sr}_x\text{CuO}_4$ (LSCO) are calculated and compared to experiments. Holes transport was taken in the τ -approximation, where τ is due to acoustic phonons. Besides, T -dependence of the chemical potential $\mu(T)$ and effective carrier mass $m^* \sim 10$ -100 free electron masses, obtained by negative- U centers modelling the T -dependence of the Hall coefficient, were used to calculate $\rho(T)$. In addition, it is demonstrated that anisotropy of the cuprates does not affect the calculated T -variation of neither Hall coefficient nor ρ , but only rescale their magnitudes by factors depending on combinations of m_{ab} and m_c .

INTRODUCTION

The negative- U centers (NUC) conception is a way to describe and understand properties of high-temperature cuprate superconductors [1, 2]. One of the approaches [1] on how to build such a center is based on an idea proposed by P.W. Anderson [3] (Fig.1) and the results of Kulik and Pedan [4]. It is described by Hubbard Hamiltonian with a negative correlation energy [4]. In terms of this approach, we have obtained dome-shaped dependence of the critical temperature of the superconducting transition, T_c , on the doping level [1] and calculated nonmonotonic T -dependences of the normal-phase Hall coefficient for YBCO and LSCO [5].

RESULTS, DISCUSSION AND CONCLUSION

Assuming that the electric field is directed along the z axis, in order to obtain the T -dependence of the conductivity we solve the kinetic Boltzmann equation for holes in the τ -approximation. In the case of the hole parabolic dispersion relation, the conductivity is as follows

$$\sigma(T) = \frac{\sqrt{2 \cdot m^*} \cdot e^2}{3 \cdot \pi^2 \cdot \hbar^3} \int_{-\infty}^0 \frac{1}{1 + e^{\frac{\mu(T) - \varepsilon}{T}}} \frac{\partial}{\partial \varepsilon} (\tau \cdot (-\varepsilon)^{\frac{3}{2}}) d\varepsilon. \quad (1)$$

Further, temperature dependence $\mu(T)$ along with effective mass m^* were extracted from numerical Hall concentration calculations. In general, free model parameters were NUC concentration D , m^* and Δ (distance between the valence band top and the Fermi level, see

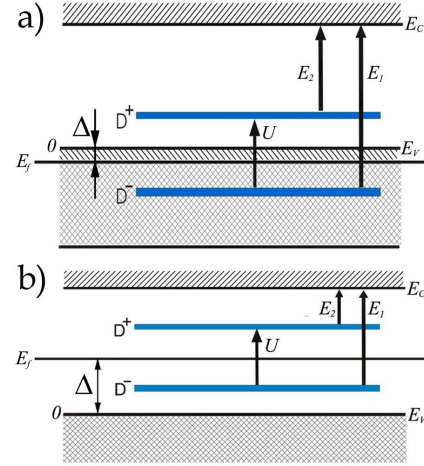


FIG. 1: Band diagram of cuprate HTSs in the NUC model: (a) optimal doping mode with metallic conductivity ($\Delta > 0$) and (b) low doping mode with semiconducting conductivity ($\Delta < 0$). E_1 and E_2 are the first and the second ionization energies of the D^- state, $U = (E_1 - E_2)$ is the absolute value of the correlation energy, D^+ and D^- are NUC bands, and $\Delta = E_v - E_f$, where E_v is the valence band top and E_f is the Fermi level.

Fig.1) [5, 6]. In accord with known $1/\tau \sim T$ [7], scattering owing to acoustic phonons [8] was considered

$$\tau(\varepsilon, T) = \frac{9 \cdot \pi}{4 \cdot \sqrt{2}} \cdot \frac{M \cdot v_0^2 \cdot \hbar^4}{\Omega_0 \cdot C^2 \cdot (m^*)^{3/2} \cdot k \cdot T} \cdot \frac{1}{\sqrt{\varepsilon}}, \quad (2)$$

where M is the mass of a lattice ion, $C = \frac{\hbar^2}{2 \cdot m^* \cdot a}$ is the electron-phonon interaction constant, a is lattice constant, v_0 is speed of sound of $\sim 10^5$ - 10^6 cm/s [9], Ω_0 is

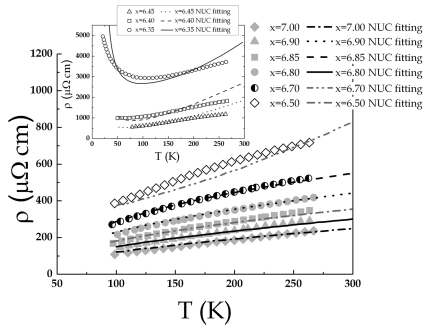


FIG. 2: T -dependence of the resistivity for the $\text{YBa}_2\text{Cu}_3\text{O}_x$ system: symbols are experimental data from Ref.[10], lines are fitting curves obtained in terms of the NUC model.

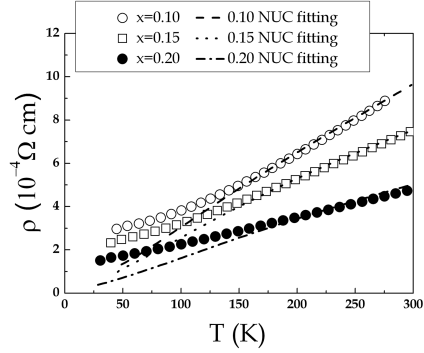


FIG. 3: T -dependence of the resistivity for the $\text{La}_{2-x}\text{Sr}_x\text{CuO}_4$ system: symbols are experimental data from Ref.[11], lines are fitting curves obtained in terms of the NUC model.

unit cell volume, k is the Boltzmann constant, ε is the energy.

Results of the resistivity temperature dependence calculations based on Eqs. (1) and (2) taking into account $\mu(T)$ and m^* are demonstrated in Figs.2 and 3.

In our previous studies, we assumed that the Fermi level moves into the band gap at a certain doping level x . The Fig.3 demonstrates that $\rho(T)$ starts to show the semiconducting behavior at increasingly high temperatures as the Fermi level moves into the band gap (Δ becomes increasingly negative). At $x = 6.35$, this "switching" temperature is ~ 110 K or ~ 9 meV (see also Ref.[6]).

In addition, generalizing the parabolic dispersion relation $\varepsilon(k)$ used for the Hall and hence for the resistivity calculations to the anisotropic case one can get only corrections in the form of coefficients $(\frac{m_1}{m_2})^2$, where

$$\frac{1}{m_1} = \frac{1}{3} \cdot \left(\frac{1}{m_c} + \frac{2}{m_{ab}} \right) \text{ and } \frac{1}{m_2} = \sqrt{\frac{1}{3} \cdot \left(\frac{2}{m_c \cdot m_{ab}} + \frac{1}{m_{ab}^2} \right)},$$

for the Hall coefficient and $\sqrt[3]{\frac{m_c}{m_{ab}}}$ for ρ (see also Ref.[8]). Thus, anisotropy of charge carriers dispersion does not introduce change in the T -run of the resistivity (and T -dependence of the Hall coefficient as well). For both LSCO and YBCO, m^* was ~ 10 -100 free electron masses. This mass is mostly of the same anisotropic origin being overestimated, equalled $\sqrt[3]{m_{ab}^2 \cdot m_c}$.

The comparison of the calculations results against experimental data suggests that the NUC model consistently describes T -dependences of the Hall coefficient and the resistivity of cuprate HTSCs in the normal phase plus to correctly calculated T_c values.

ACKNOWLEDGEMENTS

The study was funded by the RF Ministry of Education and Science (project 2.1.1/988) and in part under contract DE-AC02-06CH11357 between UChicago Argonne, LLC and the US DOE.

* Electronic address: sergey.v.baryshev@gmail.com

† Electronic address: kapustinaalex@yandex.ru

‡ Electronic address: Tsendin@mail.ioffe.ru

- [1] Tsendin, K.D. and Popov, B.P.: Supercond. Sci. Tech. **12**, 255 (1999).
- [2] Mitsen, K.V. and Ivanenko, O.M.: Phys.-Usp. **47**, 493 (2004).
- [3] Anderson, P.W.: Phys. Rev. Lett. **34**, 953 (1975).
- [4] Kulik, I.O. and Pedan, A.G.: Sov. Phys. JETP **79**, 1469 (1980).
- [5] Tsendin, K.D., Barygin, I.A., Kapustin, A.I. and Popov, B.P.: Phys. JETP **105**, 788 (2007).
- [6] Baryshev, S.V., Kapustin, A.I., Bobyl, A.V. and Tsendin, K.D.: Supercond. Sci. Technol. **24**, 075026 (2011).
- [7] Timusk, T., Porter, C.D. and Tanner, D.B.: Phys. Rev. Lett. **66**, 663 (1991).
- [8] Anselm, A.I., *Introduction to Semiconductor Theory*. Prentice Hall, Englewood Cliffs, NJ (1982).
- [9] Nieva, G., Martinez, E.N., de la Cruz, F., Esparza, D.A., and D'Ovidio, C.A.: Phys. Rev. B **36**, 8780 (1987).
- [10] Jones, E.C., Christen, D.K., Thompson, J.R., Feenstra, R., Zhu, S., Lowndes, D.H., Phillips, J.M., Siegal, M.P. and Budai, J.D.: Phys. Rev. B **47**, 8986 (1993).
- [11] Suzuki, M.: Phys. Rev. B **39**, 2312 (1989).