Dynamics of conflicts in Wikipedia

Taha Yasseri^{1*}, Robert Sumi¹, András Rung¹, András Kornai^{1,2}, János Kertész¹

1 Department of Theoretical Physics, Budapest University of Technology and Economics, Budapest, Hungary.

2 Computer and Automation Research Institute, Hungarian Academy of Sciences,

Budapest, Hungary.

* E-mail: yasseri@phy.bme.hu

Abstract

In this work we study the dynamical features of editorial wars in Wikipedia (WP). Based on our previously established algorithm, we build up samples of controversial and peaceful articles and analyze the temporal characteristics of the activity in these samples. On short time scales, we show that there is a clear correspondence between conflict and burstiness of activity patterns, and that memory effects play an important role in controversies. On long time scales, we identify three distinct developmental patterns for the overall behavior of the articles. We are able to distinguish cases eventually leading to consensus from those cases where a compromise is far from achievable. Finally, we analyze discussion networks and conclude that edit wars are mainly fought by few editors only.

Introduction

New media such as the internet and the web enable entirely new ways of collaboration, opening unprecedented opportunities for handling tasks of extraordinary size and complexity. Such collaborative schemes have already been used to solve challenges in software engineering [1] and mathematics [2]. Understanding the laws of internet-based collaborative value production is of great importance.

Perhaps the most prominent example of such value production is Wikipedia (WP), a free, collaborative, multilingual internet encyclopedia [3]. WP evolves without the supervision of a pre-selected expert team, its voluntary editors define the rules and maintain the quality. WP has grown beyond other encyclopedias both in size and in use, having unquestionably become the number one reference in practice. Although criticism has been continuously expressed concerning its reliability and accuracy, partly because the editorial policy is in favor of consensus over credentials [4], independent studies have shown that, as early as in 2005, science articles in WP and Encyclopedia Britannica were of comparable quality [5]. As every edit and discussion post is saved and available, WP is particularly well suited to study internet-based collaborative processes. Indeed, WP has been studied extensively from different aspects including the growth of content and community [6, 7], coverage [8, 9] and evolution of the hyperlink networks [10–14], the extraction of semantic networks [15–17], linguistic studies [18–20], user reputation [21] and collaboration quality [22, 23], vandalism detection [24–26], and the social aspects of the editor community [27–32].

Usually, different editors constructively extend each other's text, correct minor errors and mistakes until a consensual article emerges – this is the most natural, and by far the most common, way for a WP entry to be developed [33]. Good examples include (WP articles will be cited in typewriter font throughout the text) Benjamin Franklin, Pumpkin or Helium. As we shall see, in the English WP close to 99% of the articles result from this rather smooth, constructive process. However, the development of WP articles is not always peaceful and collaborative, there are sometimes heavy fights called *edit wars* between groups representing opposing opinions. Schneider et al. [34] estimated that in the English WP, among the highly edited or highly viewed articles (these notions are strongly correlated, see [35]), about 12% of discussions are devoted to reverts and vandalism, suggesting that the WP development process for articles of major interest is highly contentious. The WP community has created a full system of measures to resolve conflict situations, including the so called "three revert rule" (see Wikipedia:Edit warring), locking articles for non-registered editors, tagging controversial articles, and temporal or final banning of malevolent editors. It is against this rich backdrop of explicit rules, explicit or implicit regulations, and unwritten conventions that the present paper undertakes to investigate a fundamental part of the collaborative value production, how conflicts emerge and get resolved.

The first order of business is to construct an automated procedure to identify controversial articles. For a human reader the simplest way to do so is to go to the discussion (talk) pages of the articles, which often show the typical signatures of conflicts as known from social psychology [36]. The length of the discussion page could already be considered a good indicator of conflict: the more severe the conflict, the longer the talk page is expected to be (this will be shown in detail later). However, this feature is very language dependent: while conflicts are indeed fought out in detail on discussion pages in the English WP, German editors do not use this vehicle for the same purpose. Moreover, there are WPs, e.g. the Hungarian one, where discussion pages are always rather sparse, rarely mentioning the actual arguments. Clearly the discussion page alone is not an appropriate source to identify conflicts if we aim at a general, multi-lingual, culture-independent indicator.

Conflicts in WP were studied previously both on the article and on the user level. Kittur et al. [37,38] and Vuong et al. [39] measured controversiality by counting the "controversial" tag in the history of an article, and compared other possible metrics to that. It should be noted, however, that this is at best a one-sided measure as highly disputed pages such as Gdansk or Euthanasia in the English WP lack such tags, and the situation is even worse in other WPs. In [38], different page metrics like the number of reverts, the number of revisions etc. were compared to the tag counts and in [39] the number of deleted words between users were counted and a "Mutual Reinforcement Principle" [40] was used to measure how controversial a given article is. Clearly, there are several features of an article which correlate with its controversiality, making it highly non-trivial to choose an appropriate indicator. Some papers try to detect the negative "conflict" links between WP editors in a given article and, based on this, attempt to classify editors into groups. The main idea of the method used by Kittur et al. [38] is to relate the severity of the conflict between two editors to the number of reverts they carry out on each other's versions. In a more recent study [41,42], Brandes et al. counted the number of deleted words between editors and used this as a measure of controversy.

There is no question that reverting a part of an article expresses strong disagreement, but sometimes this is just related to eliminating vandalized texts, while in other cases it is related to conflict about the contents of the article. Here we are interested in the second case and it will be one of our goals to distinguish between deeper conflict and mere vandalism. Beyond identifying conflict pages and edit wars, we aim at relating different properties of the articles to their level of controversiality. In the Methods section we describe the dataset, summarize our conflict identification method, and relate it to other measures proposed in the literature. In the main body of the paper we analyze the temporal evolution of conflicts both on the micro and the macro timescales and, based on that, we try to categorize them.

Methods

To analyze edit wars in WP first we need to be able to detect the articles where significant debates occur. For the human viewer of page histories it is evident that an article such as Liancourt Rocks, discussing a group of small islets claimed by both Korea and Japan, or the article on Homosexuality were the subject of major edit wars. Yet articles with a similar number or relative proportion of edits such as Benjamin Franklin or Pumpkin were, equally evidently to the human reader, developed peacefully. For our conflict detection method (previously reported in [43], [44]), similar to most pattern recognition tasks such as speech or character recognition, we take human judgment to be the gold standard or "truth" against which machine performance is to be judged. How human judgment is solicited is discussed in Text S1.

The whole structured dataset and the implementation of the ranking algorithm described below, along with the raw results, are available at *WikiWarMonitor* webpage: http://wwm.phy.bme.hu/.

Dataset

Our analysis is based on the January 2010 dump of the English WP [45], which contains all the versions of all pages up to that date. The dataset originally contains 3.2 M articles, but we have filtered out all short (less than 1,000 characters) and evidently conflict-free (less than 100 edits) articles, leaving a final set of around 223 k articles.

Detecting edit wars

Our detection method is entirely based on statistical features of edits and is therefore independent of language characteristics. This makes possible both inter-cultural comparisons and cross-language checks and validation.

Revert maps

To detect reverts we calculated the MD5 [46] hash for each revision, and reverts were identified by comparing the hash of different revisions. Let $\ldots, i - 1, i, i + 1, \ldots, j - 1, j, j + 1, \ldots$ be stages in the history of an article. If the text of revision j coincides with the text of revision i - 1, we considered this a revert between the editor of revision j and i respectively. Let us denote by N_i the total number of edits in the given article of that user who edited the revision i. We characterize reverts by pairs (N_i^d, N_j^r) , where r denotes the editor who makes the revert, and d refers to the reverted editor (self-reverts are excluded). Figure 1 represents the *revert map* of the non-controversial Benjamin Franklin and the highly controversial Israel and the apartheid analogy articles. Each mark corresponds to one or more reverts. The revert maps already distinguish disputed and non-disputed articles, and we

can improve the results by considering only those cases where two editors revert each other mutually, hereafter called *mutual reverts*. This causes little change in disputed articles (compare the right panels of Figure 1 but has great impact on non-disputed articles (compare left panels).

Controversy measure

Based on the rank (total edit number within an article) of editors, two main revert types can be distinguished: when one or both of the editors have few edits to their credit (these are typically reverts of vandalism since vandals do not get a chance to achieve a large edit number, as they get banned by experienced users) and when both editors are experienced (created many edits). In order to express this distinction numerically, we use the *lesser* of the coordinates N^{d} and N^{r} , so that the total count includes vandalism-related reverts as well, but with a much smaller weight. Thus we define our raw measure of controversiality as

$$M_{\rm R} = \sum_{(N_i^{\rm d}, N_j^{\rm r})} \min(N_i^{\rm d}, N_j^{\rm r}) \tag{1}$$

Once we developed our first auto-detection algorithm based on $M_{\rm R}$, we iteratively refined the controversial and the noncontroversial seeds on multiple languages by manually checking pages scoring very high or very low. In this process, we improved $M_{\rm R}$ in two ways: first, by multiplying with the number of editors E who ever reverted mutually (the larger the armies, the larger the war) and define $M_{\rm I} = E \times M_{\rm R}$ and second, by censuring the topmost mutually reverting editors (eliminating cases with conflicts between two persons only). Our final measure of controversiality M is thus defined by

$$M = E \times \sum_{\substack{(N_i^{d}, N_j^{r}) < max}} \min(N_i^{d}, N_j^{r}).$$
⁽²⁾

Evaluation and accuracy

One conceptually easy (but in practice very labor-intensive) way to validate M is by simply taking samples at different M values and counting how many controversial pages are found (see Figure 2), considering human judgment as the "truth". We have checked this measure for six different languages and concluded that its overall performance is superior to other measures [44].

Results and Discussion

Having validated the *M*-based selection process, we can start analyzing the controversial and peaceful articles from a variety of perspectives. We calculated *M* for all the articles in the sample – a histogram is shown in Figure 3. The primary observation here is that the overall population of controversial articles is very small compared to the large number of total articles. Out of our sample of 233 k articles, there are some 84 k articles with nonzero *M*, and only about 12 k with $M > 10^3$. The number of super-controversial articles with $M > 10^6$ is less than 100.

We mention in passing that the topical distribution of the controversial issues differs significantly spatially (across different language editions of WP): for example, soccer-related issues are massively controversial in the Spanish WP but not elsewhere. There are flashpoints common to all languages and cultures, in particular religious and political topics, but we leave the detailed cross-cultural analysis for another occasion [47]. Here we focus on the temporal aspects of conflict (based, unless specifically mentioned otherwise, on the English WP), first at the *micro-dynamic* level (hours, days, and weeks), and next on a macro timescale (the lifetime of the article, typically measured in years) to see the *overall patterns* of conflicts.

Micro-dynamics of conflicts

Once we have a reliable measure of controversiality, not only can we find and rank controversial issues in WPs, but we actually begin to see important phenomena and common characteristics of wars and disputes. Here we report our findings on the temporal characteristics of edits on high and low controversiality pages. We make use of the fact that in the WP dump a timestamp with one second precision is assigned to each edit. One month of activity (the time-line of all edits irrespective of who performed them) on two sample articles are depicted in Figure 4.

West et. al. [48] and Adler et. al. [26] have developed vandalism detection methods based on temporal patterns of edits. In both studies the main assumption is that offensive edits are reverted much faster than normal edits, and therefore, by considering the time interval between an arbitrary edit and its subsequent reverts, one can classify vandalized versions with high precision.

Edit frequency

Most of the articles are frequently edited. Figure 5 shows the empirical probability density function of the average time τ between two successive edits. As already noted in [35] edit frequency also depends on the controversiality of a page, and one expects higher edit frequency for more controversial pages. However, as Figure 6 makes clear, the correlation is quite weak (correlation coefficient C = -0.03).

Burstiness

It is clear that edits are clustered in a way that there are many edits done in a rather short period, followed by a rather long period of silence. This feature is known in the literature as *burstiness* [49, 50], and is quantified based on the coefficient of variation by a simple formula as

$$B \equiv \frac{\sigma_{\tau} - m_{\tau}}{\sigma_{\tau} + m_{\tau}} \tag{3}$$

where m_{τ} and σ_{τ} denote respectively the mean and standard deviation of the interval τ between successive edits. We have calculated *B* for all the articles in the sample, considering all the edits made on them by any user. As it can be seen from Figure 7, overall burstiness of edits correlates rather weakly with controversiality (C = 0.05).

To see the impact of controversiality on burstiness we calculated B for different groups of articles separately: Disputed articles (M > 1000), Listed articles coming from the List of controversial articles in WP [51], Randomly selected articles, and Featured articles (assumed to be least controversial given WPs stringent selection criteria for featuring an article). The histograms in Figure 8(A) show the PDF of B in these four classes. As can be seen, the peaks are shifted to the right (higher B) for more controversial articles, but not strongly enough to base the detection of controversy on burstiness of editorial activity alone. Reverting is a useful tool to restore vandalized articles, but it is also a popular weapon in heated debates. Figure 8(B) shows the distribution of B calculated not for all edits, but for reverts alone: the shift is now more marked. Finally, we considered an even stronger form of warfare: mutual reverts. It is evident that the temporal pattern of mutual reverts provides a better characterization of controversiality than that of all edits or all reverts, and the very visible shift observed in Figure 8(C) constitutes another, albeit less direct, justification of our decision to make mutual reverts the central element in our measure of controversiality. To gain a better understanding of the microdynamics of edit wars, we selected two samples of 20 articles each, extracted from a pool of articles with average successive edit time intervals of 10 hours $\pm 5\%$. One sample contains the most controversial articles in the pool with $10^4 < M < 7 \times 10^4$, whereas the other one contains the most peaceful articles with 100 < M < 150. The probability distribution of time τ between edits for these samples is shown in Figure 9. Both samples have a rather fat-tailed distribution with a shoulder in the distribution (as observed both in the empirical data and the model calculation), indicating that a characteristic time, $\tau \approx 10^5$ seconds (one day), is present in the system. However, only the sample consisting of controversial articles displays a clear power-law distribution, $P(\tau) \sim \tau^{-\gamma}$, with $\gamma = 0.97$. All exponents were calculated by applying the Gnuplot implementation [52] of the nonlinear least-squares Marquardt-Levenberg algorithm [53] on the log-binned data with an upper cut-off to avoid system size effects.

To fit the data depicted in Figure 9, we used a model based on a queuing mechanism introduced in [50] and further developed in [54]. Here we briefly explain its basis and how we use it to model our empirical findings. Let us assume that there is a list of L articles and there is only one editor (mean-field approximation) who edits at each step once. With probability 1 - P, the editor selects the article to edit from the list randomly and with no preference among L choices. With probability P the articles will be selected according to a priority $x_i \in (0, 1)$ which is assigned randomly to the *ith* article after each edit on it. The key parameters are L, P and the real time t_p associated to the model time step. Controversial articles are fitted well by P close to 1 and small L. Uncontroversial articles fit with large L and smaller P, in nice agreement with the real situation, where editors tend to edit a few controversial articles more intentionally and many peaceful articles in a more or less uncorrelated manner with no bias and memory. To check the validity of the model, we calculated the ratio of the number of controversial articles (with M > 1000) to the rest of the articles (M < 1000) to be ~ 0.052 , which is in nice agreement with the fitting model parameters, 20/500=0.04.

Another important characteristic quantity is the autocorrelation function A(T). To calculate it, first we produce a binary series of 0/1 X(t) similar to the one in Figure 4. Then A(T) is computed simply as

$$A(T) = \frac{\langle X(t)X(t+T)\rangle_t - \langle X(t)\rangle_t^2}{\langle X(t)\rangle_t - \langle X(t)\rangle_t^2}$$
(4)

where $\langle . \rangle_t$ stands for the time average over the whole series. A(T) for the same samples of controversial and

peaceful articles are shown in Figure 10. We calculate the same quantity for a shuffled sequence of events as a reference. The shuffled sequence has the same time interval distribution as the original sequence, but with a randomized order in the occurrence of events. In both cases, a power-law of $A(T) \sim T^{-\alpha}$ describes A(T) very well. Usually it is assumed that slow (power law) decay of the autocorrelation function is an indicator for long time memory processes. However, if *independent* random intervals taken from a power law distribution separate the events, the resulting autocorrelation will also show power law time dependence [55, 56]. Assuming that the exponent of the independent inter-event time distribution is α and the exponent of the decay of the correlation function is γ , we have the relationship $\alpha + \gamma = 2$. Deviations from this scaling law reflect intrinsic correlations in the events.

There is another measure which indicates long time correlations between the events even more sensitively. Take a period to be bursty if the time interval between each pair of successive edits is not larger than w, and define E as the number of events in the bursty periods. If events in the time series are independent and there is no memory in the system (i.e. in a Poisson process), one can easily show that P(E) should have an exponential decay, whereas in the presence of long range memory, the decay is in the form of $P(E) \sim E^{-\beta}$ [56]. In Figure 11, P(E) is shown for samples of highly controversial and peaceful articles. In the high controversy sample a well defined slope of -2.83 is observed, while in the low controversy sample edits are more independent and P(E) is very close to the one obtained for the shuffled sequence. Note that by shuffling the sequence of time intervals, all the correlations are eliminated and the resulting sequence should mimic the features of an uncorrelated occurrence of the intervals.

The same measurements are performed for a sample of users, see Figure S1 in Supporting Information. In Table.1, a summary of the scaling exponents for the both article samples and users is reported.

The simplest explanation of these results is to say that conflicts induce correlations in the editing history of articles. This can already be seen in Figure 10, where shuffling influences the decay of the autocorrelation functions much more for high-M articles than for low-M ones. For the more sensitive measure P(E) the original and the shuffled data are again quite close to each other for the low-M case, while a power-law type decay can be observed in the empirical data for high-M articles.

Overall patterns of conflicts

Before we can consider the macro-scale evolution of M (during the entire life of the article), we need to make an important distinction between endo- and exogenous causes of conflict. Our principal interest is with endogenous forces, which originate in internal sources of conflict and disagreement, but it cannot be denied that in a significant number of cases conflicts are occasioned by some exogenous event, typically some recent development related to the real-world subject of the article rather than to its text (see Figure12 for some examples).

Categorization

In the presence of significant exogenous events one can best follow the increase of M as a function of time M(t), but if endogenous edits dominate (as is the case with most science articles and bibliographies of persons long dead) it is more natural to trace M as a function of the number of edits on the article M(n) because temporal frequency of edits changes from time to time and from article to article, due to many different known and unknown causes [57, 58]. Since exogenous factors are completely unpredictable, in the following section we try to categorize articles according to M(n).

Even if we restrict attention to endogenous growth, very different patterns can be observed in the evolution of M, depending not just on the current controversiality of a subject (by definition, M never decreases except for small truncation effects due to changes in who are the most engaged pair of reverters), but also on the micro-dynamics of edit wars. Here we try to recognize some general features based on numerical properties of M(n) and its derivative, and categorize the articles accordingly. We applied a maximum detection tool to the smoothed derivative curve to locate both the hot periods of wars and the 'consensus reached' situations where the derivative of M(n) is very small or zero. Based on the statistics of the war and consensus periods, we categorize articles into three main categories.

a) Consensus. The common scenario for the cases where at the end consensus is reached is the following. Usually growth starts slowly and with an increasing acceleration until it reaches a maximum speed of growth. Afterwards, when the hot period of war is passed, the growth rate decreases and consensus is reached, where M does not, or only very slightly, increases upon the next edits. We do not offer a mathematical model for such growth here, but we note that a Gompertz function $M(n) = M_{\infty}e^{be^{cn}}$ (with M_{∞} being the final value of M, and (b, c < 0) are the displacement parameter and growth rate respectively) offers a reasonable fit ($R^2 > 0.95$) for almost all M(n) in this category (see Figure 13 for an example). In general, the Gompertz function fares better than sigmoid because it does not force symmetry around the initial and the final asymptote, and the literature such as [59] suggests it is a more appropriate model for growth in a confined space. We leave the matter of how controversiality becomes

a consumable resource for future research, but we find it quite plausible that certain articles can become so well polished that it becomes extremely hard to pick a fight about them.

b) Sequence of temporary consensuses. The common feature of the articles in this category is sequential appearance of war and peace periods in a quasi-periodic manner. After the first cycle of war and consensus as described in (a), internal or external causes initiate another cycle. Exogenous changes happen completely randomly, but the endogenous causes may be contributed by a simple mechanism such as a constant influx of new editors, who are not satisfied with the previously settled state of the article (see Figure 14 for an example).

We do not have the means to make the required systematic distinction between internal end external causes (manual evaluation is too expensive, auto-detection would require too much world knowledge). Therefore, we created a limited sample of 44 articles, which are entirely about solid concepts and facts, in order to measure the periodicity of endogenous controversies. Figure 15 gives a histogram of the distance (number of edits) between two successive war periods. We obtain a mean value of $n^* = 1300 \pm 90$.

c) Never-ending wars. In the evolution of the articles in this category no permanent, or even temporary, consensus gets ever built. Articles describing intrinsically highly controversial/hot topics tend to belong in this category.

We sorted all articles with $M_{\infty} > 1000$ in one of the categories (a-c) and calculated the relative share of each category at a given M_{∞} . The results are shown in Figure 17. Keeping in mind that less than 1% of WP pages is controversial (some 12 k out of 3.2 M in the original data set have $M \ge 10^3$), we see that only a small fraction of these fit the 'multiple consensuses' category (b), with the majority fitting rather clearly in the two polarly opposed classes (a) and (c). Quite as expected, with the growth of M category (a) dies out, since consensus is reached, and only articles in the never-ending war category remain. While in earlier research we set the controversiality threshold at $M > 10^3$, Figure 17 is suggestive that there is hope for consensus by natural process as long as $M < 10^6$, while the remaining subjects are truly 'bad apples', and it is a credit to the WP community that such cases are kept to a minuscule proportion of less than 100 in the entire set of 3.2 M articles.

Talk pages and conflict resolution

Talk pages (also known as a discussion pages) in WP are supposed to be pages where editors can discuss improvements to an article or other Wikipedia page [60]. Each article could have its own talk page in addition to user talk pages, which host more personal discussions. In Ref. [34], case studies of talk pages of 58 selected articles were reported – the authors concluded that a considerable portion of talk pages are dedicated to discussions about removed materials and controversial edits. In the following, we report our preliminary results on how well talk pages reflect editorial wars and to what extent they help in resolving disputes.

Talk page length

Those familiar only with the English WP may come to the conclusion that the length of talk pages associated to each article could provide a simple, direct measure of controversiality, especially as the whole mechanism of talk pages was invented to channel controversies. As can be seen from Figure 18, article length and talk page length are distributed quite differently, with the log-normal providing a very good fit for article length (and a reasonable genesis as a multiplicative process with a left barrier, here the minimum length of an article, [61]) but not for talk page length, which is no surprise, since there is no left barrier for the lengths of the talk pages. (We mention that the total number of edits on an article has also been argued to be log-normally distributed [33].)

As can be seen from Figure 19, the correlation between article and talk page length is not very strong (C = 0.26) – the most natural hypothesis is that the discrepancy is caused by the fact that articles of the same length can nevertheless have different degrees of controversiality. In the English WP talk page length correlates reasonably well (C = 0.54) with M (see Figure 20), yet in other WPs, talk pages are used far less: for example, in the Hungarian WP editors solve their conflicts directly on the pages, changing and reverting the versions which they do not like, generally without any talk or arguments, while in the Spanish WP (which has the longest talk pages after normalization by article length) or the Czech WP, the talk pages are generally more cooperative. According to this result, it becomes evident that the philosophy of "talk before type" [62] is not truly followed in practice. Depending on culture, talk pages can be reflective of the conflicts and edit wars, but they do not act as a dampening mechanism.

Discussion networks

We begin by some qualitative observations that emerge from the manual study of the networks of editorial interactions such as depicted in Figure 21. It appears that the discussions on talk pages are dominated by continual back and forth between those editors who hardly change their opinion. In contrast to other social networks, clusters beyond pairs are rare. Editors joining the discussion at later stages have very little chance of becoming one of these high-activity editors. Less active editors tend to address the more active ones rather than each other – from studying the text one gets the distinct impression that they do not consider the other low activity editors worthy of commenting upon. Also, the less prolific editors appear more negative, more fierce, hysterical in tone, sometimes downright irrational. Debates rarely conclude on the basis of merit: typically they are ended by outside intervention, sheer exhaustion, or the evident numerical dominance of one group.

Based on these observations we hypothesized that most of the editorial war is carried on by only a few editors. To check this, we have looked at the top 5 ratio, $r_5(n)$ defined as $M_5(n)/M(n)$ where M_5 is the value of M only considering the contributions of the top 5 pair of editors (ranked by their mutual reverts) among all the editor pairs of the article. In Figure 22, values of r_5 calculated from the whole sample are visualized as a function of n and M. The color code is corresponding to the average value of r_5 for the points located in each cell. Perhaps surprisingly, this number is quite large (> 0.5)) for many articles and for long periods of the article's life, meaning that a large fraction of the whole war is indeed caused by a small number of fighting pairs. r_5 becomes smaller than 0.5 only for the articles which are already in the controversial region (M > 1000) and were edited many times ($n > 10^4$). Smaller values of r_5 can be observed only in the articles which belong to the category of never-ending wars. In these articles, many different editors have fought at different periods of time, and a steady flow of replacement armies keeps the article always far from equilibrium.

In conclusion, we showed that conflicts and editorial wars, although restricted to a limited number of articles which can be efficiently located, consume considerable amounts of editorial resources. Moreover, we observed that conflicts have their own temporal fingerprint which is rooted in memory effects and the correlation between edits by different editors. Finally, we demonstrated that, even in the controversial articles, often a consensus can be achieved in a reasonable time, and that those articles which do not achieve consensus are driven by an influx of newly arriving editors and external events. We believe that these empirical results could serve as the basis of more theoretical agent-centered models which could extend beyond the WP development process to other large-scale collective and collaborative problemsolving projects.

Acknowledgments

Financial support from EU's FP7 FET-Open to ICTeCollective Project No. 238597 and OTKA grant No. 82333 are acknowledged. We thank Farzaneh Kaveh and Márton Mestyán for helping us perform and validate the human judgment experiments and Hoda Sepehri Rad for useful discussions and technical remarks on implementation of the ranking algorithm. Comments from an anonymous PLoS ONE reviewer led to significant improvements in the presentation and are gratefully acknowledged.

References

- 1. http://www.gnu.org/gnu.
- 2. Gowers T, Nielsen M (2009) Massively collaborative mathematics. Nature 461: 879.
- 3. http://www.wikipedia.org.
- 4. http://en.wikipedia.org/wiki/Wikipedia:Policies_and_guidelines.
- 5. Giles J (2005) Internet encyclopaedias go head to head. Nature 438: 900.
- Voss J (2005) Measuring wikipedia. International Conference of the International Society for Scientometrics and Informetrics : 10th, Stockholm (Sweden), 24-28 July 2005.
- Ortega F, Gonzalez Barahona JM (2007) Quantitative analysis of the wikipedia community of users. In: Proceedings of the 2007 international symposium on Wikis. New York, NY, USA: ACM, WikiSym '07, pp. 75–86.
- Halavais A, Lackaff D (2008) An analysis of topical coverage of wikipedia. Journal of Computer-Mediated Communication 13: 429–440.
- Kittur A, Chi EH, Suh B (2009) What's in wikipedia?: mapping topics and conflict using socially annotated category structure. In: Proceedings of the 27th international conference on Human factors in computing systems. New York, NY, USA: ACM, CHI '09, pp. 1509–1512.
- Buriol L, Castillo C, Donato D, Leonardi S, Millozzi S (2006) Temporal analysis of the wikigraph.
 In: Web Intelligence, 2006. WI 2006. IEEE/WIC/ACM International Conference on. pp. 45 -51.

- 11. Capocci A, Servedio VDP, Colaiori F, Buriol LS, Donato D, et al. (2006) Preferential attachment in the growth of social networks: The internet encyclopedia wikipedia. Phys Rev E 74: 036116.
- Zlatić V, Božičević M, Štefančić H, Domazet M (2006) Wikipedias: Collaborative web-based encyclopedias as complex networks. Phys Rev E 74: 016115.
- Zlatić V, Štefančić H (2011) Model of wikipedia growth based on information exchange via reciprocal arcs. EPL 93: 58005.
- Ratkiewicz J, Flammini A, Menczer F (2010) Traffic in social media i: Paths through information networks. In: Social Computing (SocialCom), 2010 IEEE Second International Conference on. pp. 452 -458.
- Strube M, Ponzetto SP (2006) Wikirelate! computing semantic relatedness using wikipedia. In: proceedings of the 21st national conference on Artificial intelligence. AAAI Press, volume 2, pp. 1419–1424.
- Ponzetto SP, Strube M (2007) Knowledge derived from wikipedia for computing semantic relatedness. J Artif Int Res 30: 181–212.
- Medelyan O, Milne D, Legg C, Witten IH (2009) Mining meaning from wikipedia. International Journal of Human-Computer Studies 67: 716 - 754.
- Tyers F, Pienaar J (2008) Extracting bilingual word pairs from wikipedia. In: Proceedings of the SALTMIL Workshop at Language Resources and Evaluation Conference. LREC08.
- Sharoff SKS, Hartley A (2008) Seeking needles in the web haystack: Finding texts suitable for language learners. In: 8th Teaching and Language Corpora Conference. TaLC-8.
- Yasseri T, Kornai A, Kertész J (2012) A practical approach to language complexity: a wikipedia case study. submitted .
- Javanmardi S, Lopes C, Baldi P (2010) Modeling user reputation in wikis. Statistical Analysis and Data Mining 3: 126–139.
- Javanmardi S, Lopes C (2010) Statistical measure of quality in wikipedia. In: Proceedings of the First Workshop on Social Media Analytics. New York, NY, USA: ACM, SOMA '10, pp. 132–138.

- 23. Kimmons R (2011) Understanding collaboration in wikipedia. First Monday 16.
- 24. Potthast M, Stein B, Gerling R (2008) Automatic vandalism detection in wikipedia. In: Proceedings of the IR research, 30th European conference on Advances in information retrieval. Berlin, Heidelberg: Springer-Verlag, ECIR'08, pp. 663–668.
- 25. Smets K, Goethals B, Verdonk B (2008) Automatic vandalism detection in wikipedia: towards a machine learning approach. In: AAAI Workshop Wikipedia and Artificial Intelligence: an Evolving Synergy. Association for the Advancement of Artificial Intelligence, WikiAI08, pp. 43–48.
- 26. Adler B, de Alfaro L, Mola-Velasco S, Rosso P, West A (2011) Wikipedia vandalism detection: Combining natural language, metadata, and reputation features. In: Gelbukh A, editor, Computational Linguistics and Intelligent Text Processing, Springer Berlin / Heidelberg, volume 6609 of Lecture Notes in Computer Science. pp. 277-288.
- 27. Hu M, Lim EP, Sun A, Lauw HW, Vuong BQ (2007) Measuring article quality in wikipedia: models and evaluation. In: Proceedings of the sixteenth ACM conference on Conference on information and knowledge management. New York, NY, USA: ACM, CIKM '07, pp. 243–252.
- Leskovec J, Huttenlocher D, Kleinberg J (2010) Governance in social media: A case study of the wikipedia promotion process. In: Proceedings of the International Conference on Weblogs and Social Media. ICWSM'10.
- McDonald DW, Javanmardi S, Zachry M (2011) Finding patterns in behavioral observations by automatically labeling forms of wikiwork in barnstars. In: Proceedings of the 7th International Symposium on Wikis and Open Collaboration. New York, NY, USA: ACM, WikiSym '11, pp. 15–24.
- 30. Laniado D, Tasso R, Volkovich Y, Kaltenbrunner A (2011) When the wikipedians talk: Network and tree structure of wikipedia discussion pages. In: 5th International AAAI Conference on Weblogs and Social Media. ICWSM 2011, pp. 177–184.
- 31. Massa P (2011) Social networks of wikipedia. In: Proceedings of the 22nd ACM conference on Hypertext and hypermedia. New York, NY, USA: ACM, HT '11, pp. 221–230.

- 32. Laniado D, Tasso R (2011) Co-authorship 2.0: patterns of collaboration in wikipedia. In: Proceedings of the 22nd ACM conference on Hypertext and hypermedia. New York, NY, USA: ACM, HT '11, pp. 201–210.
- Wilkinson DM, Huberman BA (2007) Assessing the value of cooperation in wikipedia. First Monday 12.
- 34. Schneider J, Passant A, Breslin J (2010) A qualitative and quantitative analysis of how wikipedia talk pages are used. In: Proceedings of the WebSci10: Extending the Frontiers of Society, April 26-27th, 2010, Raleigh, NC: US. pp. 1-7.
- 35. Ratkiewicz J, Fortunato S, Flammini A, Menczer F, Vespignani A (2010) Characterizing and modeling the dynamics of online popularity. Phys Rev Lett 105: 158701.
- 36. Samson K, Nowak A (2010) Linguistic signs of destructive and constructive processes in conflict. IACM 23rd Annual Conference Paper .
- 37. Suh B, Chi E, Pendleton B, Kittur A (2007) Us vs. them: Understanding social dynamics in wikipedia with revert graph visualizations. In: Visual Analytics Science and Technology, 2007. VAST 2007. IEEE Symposium on. pp. 163 -170.
- 38. Kittur A, Suh B, Pendleton BA, Chi EH (2007) He says, she says: conflict and coordination in wikipedia. In: Proceedings of the SIGCHI conference on Human factors in computing systems. New York, NY, USA: ACM, CHI '07, pp. 453–462.
- 39. Vuong BQ, Lim EP, Sun A, Le MT, Lauw HW (2008) On ranking controversies in wikipedia: models and evaluation. In: Proceedings of the international conference on Web search and web data mining. New York, NY, USA: ACM, WSDM '08, pp. 171–182.
- 40. Zha H (2002) Generic summarization and keyphrase extraction using mutual reinforcement principle and sentence clustering. In: Proceedings of the 25th annual international ACM SIGIR conference on Research and development in information retrieval. New York, NY, USA: ACM, SIGIR '02, pp. 113–120.
- Brandes U, Lerner J (2008) Visual analysis of controversy in user-generated encyclopedias. Information Visualization 7: 34-48.

- 42. Brandes U, Kenis P, Lerner J, van Raaij D (2009) Network analysis of collaboration structure in wikipedia. In: Proceedings of the 18th international conference on World wide web. New York, NY, USA: ACM, WWW '09, pp. 731–740.
- 43. Sumi R, Yasseri T, Rung A, Kornai A, Kertész J (2011) Characterization and prediction of wikipedia edit wars. In: Proceedings of the ACM WebSci'11, Koblenz, Germany. pp. 1-3.
- 44. Sumi R, Yasseri T, Rung A, Kornai A, Kertész J (2011) Edit wars in wikipedia. In: Privacy, Security, Risk and Trust (PASSAT), 2011 IEEE Third International Conference on and 2011 IEEE Third International Conference on Social Computing (SocialCom). pp. 724-727.
- 45. http://dumps.wikimedia.org.
- 46. Rivest RL (1992) The md5 message-digest algorithm. Internet Request for Comments : RFC 1321.
- Yasseri T, et al (2012) Most controversial topics in wikipedia: a multilingual analysis. In preparation.
- 48. West AG, Kannan S, Lee I Detecting wikipedia vandalism via spatio-temporal analysis of revision metadata. In: Proceedings of the Third European Workshop on System Security. pp. 22-28.
- 49. Goh KI, Barabási AL (2008) Burstiness and memory in complex systems. EPL 81: 48002.
- 50. Barabási AL (2005) The origin of bursts and heavy tails in human dynamics. Nature 435: 207–211.
- 51. http://en.WP.org/wiki/List_of_controversial_articles.
- 52. http://www.gnuplot.info.
- 53. Wikipedia (2012). Levenbergmarquardt algorithm wikipedia, the free encyclopedia. URL http://en.wikipedia.org/w/index.php?title=Levenberg%E2%80%93Marquardt_ algorithm&oldid=486636602. [Online; accessed 23-April-2012].
- 54. Vázquez A, Oliveira JaG, Dezsö Z, Goh KI, Kondor I, et al. (2006) Modeling bursts and heavy tails in human dynamics. Phys Rev E 73: 036127.
- 55. Vajna S, Toth B, J Kertész J (2012) To be published .

- Karsai M, Kaski K, Barabási AL, Kertész J (2011). Universal features of correlated bursty behaviour, scientific reports (accepted). arXiv:1111.7235.
- 57. Ratkiewicz J, Menczer F, Fortunato S, Flammini A, Vespignani A (2010) Traffic in social media ii: Modeling bursty popularity. In: Social Computing (SocialCom), 2010 IEEE Second International Conference on. pp. 393 -400.
- Yasseri T, Sumi R, Kertész J (2012) Circadian patterns of wikipedia editorial activity: A demographic analysis. PLoS ONE 7: e30091.
- 59. Laird AK (1964) Dynamics of tumor growth. Br J Cancer 18: 490-502.
- 60. http://en.wikipedia.org/wiki/Help:Using_talk_pages.
- Champernowne DG (1973) The distribution of income between persons. Cambridge: Cambridge University Press.
- Viegas FB, Wattenberg M, Kriss J, van Ham F (2007) Talk before you type: Coordination in wikipedia. In: System Sciences, 2007. HICSS 2007. 40th Annual Hawaii International Conference on. p. 78.

Figures

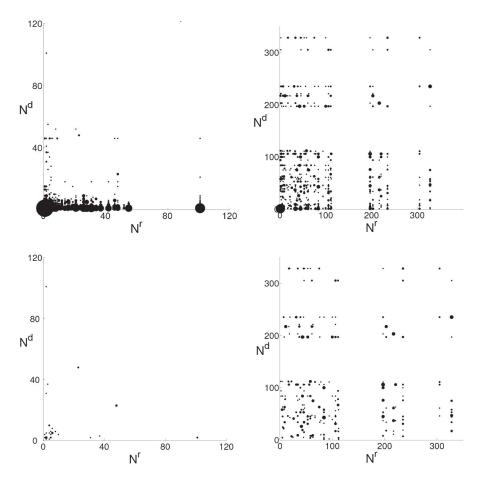


Figure 1. Revert and mutual revert maps of Benjamin Franklin (left) and Israel and the apartheid analogy (right). Diagrams in upper row show the map of all reverts, whereas only mutual reverts are depicted on the diagrams in the lower row. $N^{\rm r}$ and $N^{\rm d}$ are the number of edits made by the reverting and reverted editors respectively. Size of the dots is proportional to the number of reverts by the same reverting and reverted pair of editors.

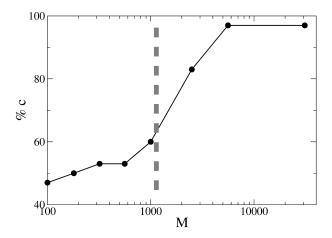


Figure 2. The percentage of true positives in detection of controversial articles compared to human judgment at different values of M. A threshold of $M \approx 1000$ for controversiality is selected according to this diagram.

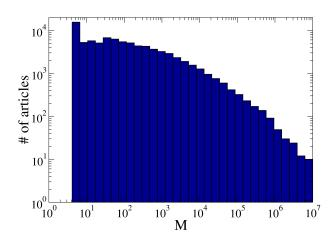


Figure 3. Histogram of articles according to their controversiality measure M. There are some 84 k articles with $M > 10^0$, 12 k controversial articles with $M > 10^3$, and less than 100 super-controversial articles with $M > 10^6$



Figure 4. Temporal edit patterns of Lady Gaga and Homosexuality during a one month period (12/2009). The horizontal axis is time, each vertical line represents a single edit. Despite the large differences in average time intervals between successive edits, the bursty editing pattern is common to both cases.

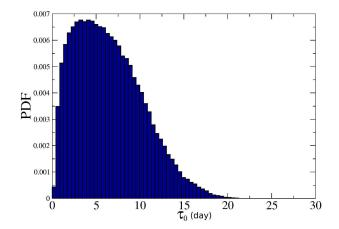


Figure 5. PDF of the average time τ_0 between two successive edits of articles measured in days. In any two week period most of the articles are edited twice or more.

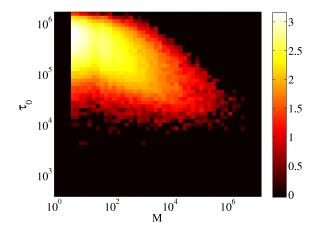


Figure 6. Scatter plot of the average time interval between successive edits and the controversy measure. Color coding is according to logarithm of the density of points. The correlation coefficient C = -0.03.

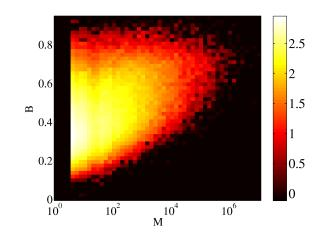


Figure 7. Scatter plot of burstiness and the controversy measure. Color coding according to logarithm of the density of points. The correlation coefficient C = 0.05.

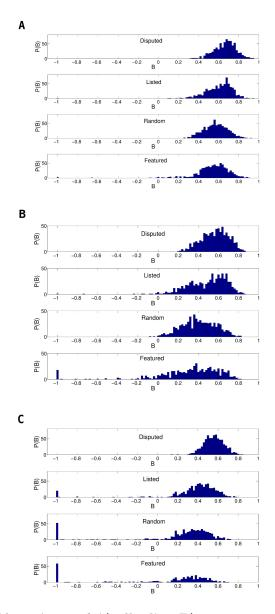


Figure 8. Histogram of burstiness of A) all edits, B) reverts, and C) mutual reverts for four classes of articles. High controversy (M > 1000, topmost panels),listed as controversial (2nd panels), randomly selected (3rd panels), and featured articles (bottom panels).

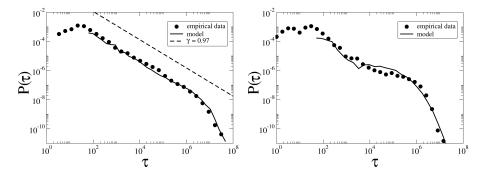


Figure 9. PDF of intervals between two successive edits on an article (in seconds) for two samples of highly/weakly disputed articles (left/right panel). Each sample contains 20 articles and the average τ for all articles is about 10 hours. Circles are empirical data and solid lines are model fit, with values L = 20, P = 0.9 and L = 500, P = 0.5 respectively for disputed and non-disputed samples. The dashed line in the left panel is the power law with exponent $\gamma = 0.97$.

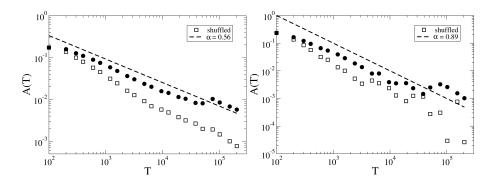


Figure 10. Autocorrelation function of edits sequences for two samples of highly/weakly disputed articles (left/right panel). Circles are for the original sequences, empty squares correspond to the shuffled sequences. Dashed lines are power-law fits.

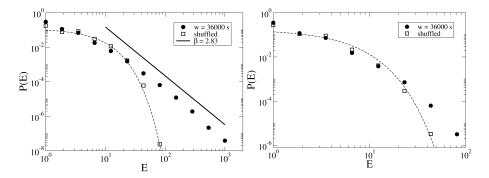


Figure 11. Distribution of E for two samples of highly/weakly disputed articles (left/right panel). Circles are for the original sequences, whereas empty squares correspond to the shuffled sequences. Dashed lines are exponential fits to the P(E) for shuffled data and solid line in the left panel is a power-law with $\beta = 2.83$.

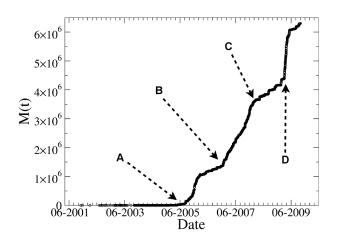


Figure 12. Time evolution of the controversy measure of Michael Jackson. A: Jackson is acquitted on all counts after five month trial. B: Jackson makes his first public appearance since the trial to accept eight records from the Guinness World Records in London, including *Most Successful Entertainer of All Time.* C: Jackson issues *Thriller 25.* D: Jackson dies in Los Angeles.

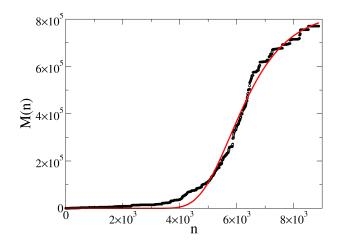


Figure 13. Evolution of controversy measure with number of edits of Jyllands-Posten Muhammad cartoons controversy, with Gompertz fit shown in red. The initial rapid growth in M tends to saturate, corresponding to the reaching to consensus.

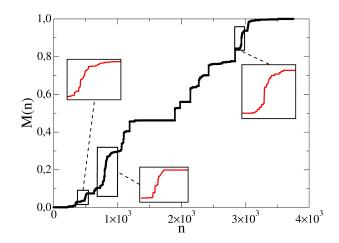


Figure 14. Evolution of controversy measure with number of edits of of Iran – the insets depict focuses of some of the local war periods. M(n) is normalized to the final value M_{∞} . Cycles of peace and war appear consequently, activated by internal and external causes.

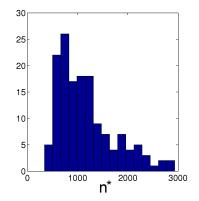


Figure 15. Length of peacful periods. Histogram of number of edits between two successive war periods for a selected sample of 44 articles which are not driven by external events. The average value of n^* is 1300 edits.

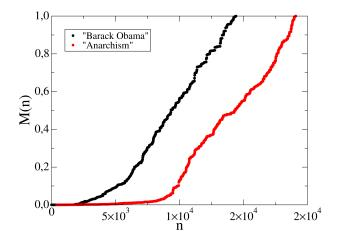


Figure 16. Evolution of controversy measure with number of edits of Anarchism and Barack Obama. M(n) is normalized to the final value M_{∞} . There is no consensus even for a short period and editorial wars continue nonstop.

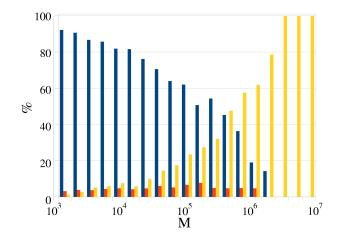


Figure 17. Relative share of each category at different M. Blue: category (a), consensus. Red: category (b), multi-consensus. Yellow: Category (c), never-ending war. For the precise definition of each category see the main text.

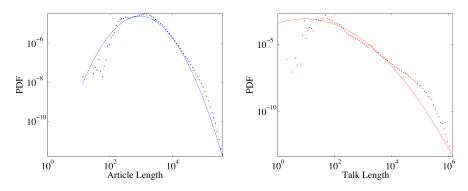


Figure 18. Length distribution of articles and talk pages with log-normals fits. The distribution of articles length is better described by a log-normal distribution compared to the talk length distribution, which tends to be more like a power-law.

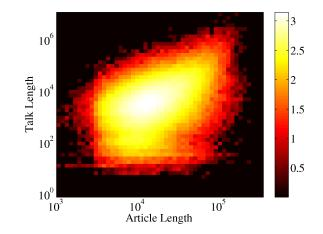


Figure 19. Scatter plot of talk page vs. article length. Color coding is according to logarithm of the density of points. The correlation between the length of the article and the corresponding talk page is weak, C = 0.26.

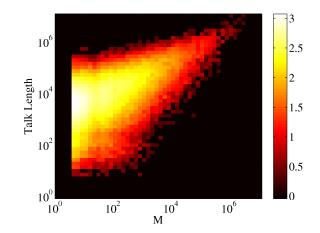


Figure 20. Scatter plot of talk page length vs. M. Color coding is according to logarithm of the density of points. There is a rather clear correlation, C = 0.54 between the length of the talk page and the controversality of the article.

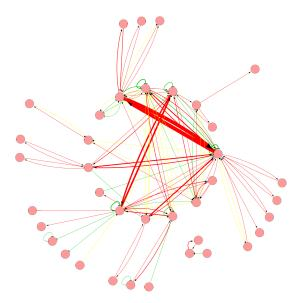


Figure 21. Network representation of editors' interactions in the discussion page of Safavid dynasty. Each circle is an editor, red arrows represent comments opposing the target editor, T-end green lines represent positive comments (agreeing with the other editor), and yellow lines with round end represent neutral comments. Line thickness is proportional to the number of times that the same interaction occurs. Data based entirely on subjective assessments (manual review).

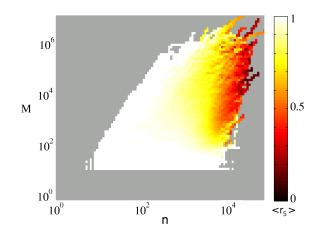


Figure 22. Average $r_5 = M_5(n)/M(n)$, color coded for different *M*'s and *n*'s. For a wide range of articles and in a long time of their lives r_5 , the relative contribution of the top 5 most reverting pair of editors, is very close to 1, making clear the important role of the top 5 pairs of fighting editors.

Tables

Table 1. Scaling exponents for the two samples of controversial and peaceful articles, and users.

	α	β	γ
Low M articles	0.89 ± 0.02	-	-
High M articles	0.56 ± 0.01	2.83 ± 0.06	0.97 ± 0.01
Users	0.46 ± 0.01	3.05 ± 0.03	1.44 ± 0.01

Edit patterns of controversial articles and activity patterns of users show all the expected features of bursty correlated processes.

Supporting Information

Text S1: Details of classification experiments

During our work we frequently solicited human judgment on how peaceful or controversial certain pages appear to the observer. Rather than relying on the everyday meaning of *peaceful* versus *controversial*, we have instructed the judges to use several confluent criteria that we list here in no particular order.

- **Rant:** truly hysterical behaviour without much content, usually against someone or a group of editors
- Help: asking for outside help or the help of other editors
- Vote: voting, merging, moving or talking about these
- Prot: talking about protecting the page
- Ban: talking about banning somebody
- Warn: warning about some bad consequences if somebody does something
- Command: ordering, rather than asking, somebody to do, and especially to not do, something
- **Rev:** talking about reverts
- **Irony:** ironizing over the others. This could be very rude when it is observed jointly with other symptoms like accusation but could be quite sophisticated used by senior editors who are generally

very neutral (not accusing, warning etc.). Same tag used for any form of malicious joking at the expense of others

- Acc: accusing somebody in the talk of POV, not reading comments, not understanding them, repeating the same arguments etc.
- **Rep:** talk about repeating the same problems or arguments over and over again
- Comp: complaining about anything, generally about the others' behavior
- Emo: using emotion related words in argumentation: e.g. *I strongly disagree, are you kidding?* etc.
- Formal: using formal naming style: e.g. referring to other user as *User Tabib* or *Mr. Tabib* rather than the usual *Tabib*
- UTCite: citing user talk pages
- SelfSupp: writing something than adding some new comments immediately
- Stepwise: answering former comment line by line

Needless to say, judging many of these criteria is also a highly subjective matter: who is to say whether a certain passage is ironic, whether it truly constitutes a warning, or whether it is a rant? Nevertheless, human judges showed quite significant correlation with one another (and with the machine-generated M score, as seen e.g. in Fig 2). In the body of the paper we reported on experiments that took the high-conflict sample from the range 10,000 < M < 70,000 and the low-conflict control from the range 100 < M < 150, i.e. on the average a factor of 280 between the two groups.

To test how well humans do, we constructed a less sharply separated sample of 30 pages with $M \approx 50$ for low conflict and 30 pages with $M \approx 2,500$ for high conflict, i.e. on the average a factor of 50 between the two groups. We had four human judges, instructed in the above criteria, who had to check all 60 pages given to them in random order. The most peace-leaning judge found 33 instances of controversality, the most war-leaning judge found 39 (in accordance with our design of the measure M, which aimed at generating fewer false positives than false negatives). Remarkably, the correlation between the most lenient and the most strict judge is still r = 0.92, with a κ coefficient of 0.79, at the high end of what is generally considered 'substantial' agreement. (This is the worst case: the correlation between the most war-leaning judge and the other two judges is 0.935 and 0.987, Cohen's κ is 0.82 and 0.96, usually considered 'almost perfect' agreement.)

Not only are the opinions of the judges correlated, they show evident graduality: if the most peaceleaning judge declares a page controversial, the other three will declare it controversial with probability 1,0.9, and 1 respectively, and if the most war-leaning judge declares it peaceful the others will also do so with probability 1, 1, and 0.9. The result is a manifestly bimodal distribution, where if we assign one point for each vote of controversality, 49 pages receive 0 or 4 points, another 10 receive 1 or 3 points, and only 1 page in the entire sample of 60 receives 2 points, truly splitting the judges. Were the judgments uncorrelated, we would expect to see the exact opposite picture, with most pages (22.5 out of 60) receiving a score of 2, 15-15 receiving 1 and 3, and less than 8 receiving some extreme score.

Based on this level of interobserver agreement there cannot be any doubt that manual classification of WP pages as peaceful vs. controversial can be done quite reliably. This is not to say that the process is completely repeatable, but even a lot simpler classification tasks, such as deciding weather a character is an l or a 1, or whether a word in some context is a noun or a verb, tend to fall shy of r or $\kappa > 0.95$. However, we relied on human judgment only to the extent it was necessary to create, calibrate, and validate our controversy measure M, all subsequent results use M directly and are therefore fully replicable.

It is perhaps worth pointing out that our primary interest is not with the human concept of controversality, but rather with the wars themselves. Accordingly, we have not made an all out effort to minimize the misclassification rate of M, and there is no doubt that by including more factors (ranging from talk page length to the number of times banning somebody is discussed) a much more sensitive measure could be developed. However, as M correlates nearly as well with human judgment as the least correlated humans correlate with one another, r = 0.80 vs. r = 0.85, there is no reason to believe that a more sensitive measure would substantially alter the picture presented here.

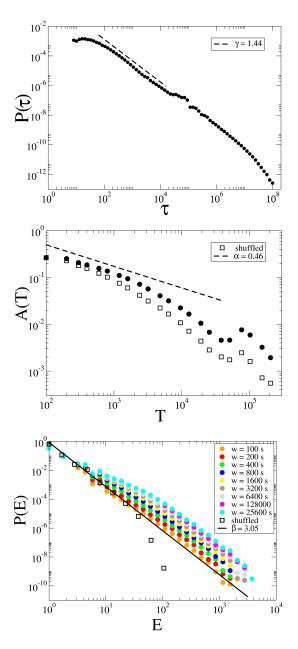


Figure S1. Burst statistics for users' editorial activity. Upper panel: distribution of time interval between two successive edits made by a certain user on any article τ . Middle panel: E, the number of events in the bursty periods separated by a silence window of w. Lower panel: autocorrelation function A(T) for the editing time train of individual users.