Search for 1st-Generation Leptoquarks Using the ATLAS Detector

John Stupak III^a on behalf of the ATLAS Collaboration SUNY Stony Brook, Stony Brook, NY

Abstract. A search for the pair-production of scalar leptoquarks in 1 fb⁻¹ of 7 TeV ATLAS data recorded at the LHC is presented. Leptoquarks are hypothetical color-triplet bosons which carry both quark and lepton flavor, and thus decay to a quark and a lepton, unlike any of the Standard Model particles. Leptoquarks arise from many beyond the Standard Model theories. The channels examined in this analysis require at least one leptoquark decay to an electron, which includes the final states eejj and evjj. No excess of events is observed, thus limits on allowed leptoquark masses are determined. We exclude at 95% confidence level the production of first-generation scalar leptoquarks with mass $m_{LQ} < 660 (607)$ GeV when assuming a branching fraction of leptoquark decay to an electron of 1.0 (0.5).

1 Introduction

Similarities between the generations of leptons and quarks in the Standard Model (SM) suggest that they might be part of some symmetry at energy scales larger than the electroweak symmetry breaking scale. Numerous beyond the Standard Model theories include color-triplet gauge bosons known as leptoquarks (LQ), which would mediate the interaction between leptons and quarks [1]. Leptoquarks carry both lepton and baryon number, as well as fractional electric charge. The leptoquark Yukawa coupling $\lambda_{LQ-\ell-q}$, spin (0 or 1), and branching ratio to charged leptons β are model dependent. Assuming $\lambda_{LQ-\ell-q}$ is of the order of the electroweak coupling strength, leptoquarks are predominantly produced in pairs via gluon fusion and quark-antiquark annihilation. The cross section for pair-production of scalar leptoquarks depends only on the unknown LQ mass and has been calculated up to next-to-leading order [2]. To accommodate experimental constraints on flavor changing neutral currents and lepton and baryon number violation, it is assumed that leptoquarks couple only to quarks and leptons of a single generation. Thus, they are classified as first-, second-, or third-generation by the generation of leptons to which they couple. Lower mass bounds for firstgeneration scalar leptoquarks already exist from searches for leptoquarks produced in pairs at the LHC [3] [4], Tevatron [5], and LEP [6]. Limits on single LQ production come from HERA [7] and other experiments [8].

Here we summarize a search for pair-produced, first-generation scalar leptoquarks in pp collisions at \sqrt{s} =7TeV, with the ATLAS detector [9]. The search uses a dataset corresponding to an integrated luminosity of $1.030\pm0.035~{\rm fb}^{-1}$. Two final states are investigated. One in which both leptoquarks decay to an electron and a quark giving a final state with two electrons and two jets, and another in which only one leptoquark decays to an electron and a quark and the other decays to an electron-neutrino and a quark, giving a final state with one electron, two jets, and missing transverse energy, denoted E_T^{miss} .

2 Simulated Samples

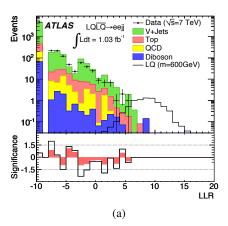
Monte Carlo samples are used to devise selection criteria, as well as determine background predictions for all backgrounds (excluding the QCD multi-jet background). These samples are processed through the full GEANT4 [10] based ATLAS detector simulation [11], followed by the same reconstruction algorithms as used for collision data. Corrections are made to the simulated samples to ensure a good description of the energy scale and resolution, as well as the trigger reconstruction efficiencies. The smaller backgrounds are scaled to their cross sections, whereas the normalizations of the major backgrounds are derived from data. Details of this procedure are discussed in Section 4.

3 Object Identification and Event Selection

Electrons are required to have a transverse energy $E_T > 30$ GeV and fall within a well instrumented region of the detector. To reduce the contribution from hadrons, electrons are required to have $E_T^{0.2}/E_T < 0.1$, where $E_T^{0.2}$ is the transverse energy in a cone of radius $\Delta R = \sqrt{(\Delta \eta^2) + (\Delta \phi^2)} = 0.2$ centered on the electron track, excluding the electron contribution. Jets are reconstructed from energy deposits in the calorimeter using the anti- k_T algorithm [12] with a distance parameter of 0.4. Jets are further required to satisfy $E_T > 30$ GeV and $|\eta| < 2.8$, and be well separated from all electrons $\Delta R > 0.4$. The presence of neutrinos is inferred from the E_T^{miss} in the event.

For both final states, event selection requirements are defined with high signal efficiency, yet dominated by SM backgrounds. In both channels, an electron trigger is required, which was ~100% efficient over the course of data taking. Also, at least 3 tracks must be associated to the primary vertex and the event must contain at least two jets. In the eejj channel, exactly two electrons are required and the invariant mass of the pair m_{ee} must be at least 40 GeV. In the evjj channel, exactly one electron is required and a muon veto is applied. The E_T^{miss} is required to exceed 30 GeV, and must be well separated from the two leading

a e-mail: john.stupak@cern.ch



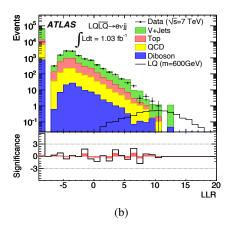


Fig. 1. LLR distributions (a) for the eejj and (b) for the evjj channels. The data are indicated with the points and the filled histograms show the SM background. The QCD background is estimated from data, while the other background contributions are obtained from simulated samples as described in Section 4. The LQ signal corresponding to a LQ mass of 600 GeV is indicated by a solid line, and is normalized assuming $\beta = 1.0$ (0.5) in the eejj (evjj) channel. The lowest bin corresponds to background events in regions of the phase space for which no signal events are expected. The solid line (band) in the lower plot shows the Gaussian statistical (statistical + systematic) significance between data and the prediction.

jets $\Delta\phi(E_T^{miss},j_i) > 4.5\left(1-\frac{E_T^{miss}}{45\text{GeV}}\right)$. Finally, the transverse mass $m_T(e,E_T^{miss}) = \sqrt{2\cdot p_T^e\cdot E_T^{miss}\cdot [1-\cos\Delta\phi(e,E_T^{miss})]}$ must be greater than 40 GeV. These requirements yield a signal acceptance of ~70% in both channels for an LQ signal assuming $m_{LQ}=600$ GeV.

4 Background Modeling

A total of five control regions (CR) are defined with negligible signal contamination and enhanced concentrations of the major backgrounds, either V+Jets (V=W,Z) or tt. They are defined by exploiting differences between signal and background kinematics. In the eejj channel, the jet multiplicity, electron pair invariant mass m_{ee} , and $S_T = p_T^{j_1} + p_T^{j_2} + p_T^{e_1} + p_T^{e_2}$ are used, while in the evjj channel the jet multiplicity, transverse mass $m_T(e, E_T^{miss})$, and $S_T = p_T^{jet_1} + p_T^{jet_2} + p_T^{electron} + E_T^{miss}$ are used.

The QCD contribution is estimated by fully data-driven methods. A shape template is derived from a QCD enhanced sample. Depending on the CR, either the E_T^{miss} or m_{ee} distribution is used to perform a log-likelihood fit. The relative fraction of QCD compared to all other backgrounds is allowed to float, while the sum is constrained to equal that of the data. The amount of QCD which minimizes the log-likelihood is taken as the QCD normalization. This is done separately in each channel, independently for all CRs. Only the QCD normalization is affected by the outcome of the fitting procedure, not those of the other backgrounds.

The CRs are also used to determine the normalizations of the V+jets and $t\bar{t}$ backgrounds. For each of the major backgrounds, an overall scale factor is determined by minimizing the χ^2 between the predicted and observed yields in each of the CRs. Correlations amongst the various CRs are taken into account, where necessary. CR background predictions and data yields are found to agree within systematic uncertainties.

The selected event yield predictied by the SM and observed in data agree within systematic uncertainties as well. In the eejj (evjj) channel we expect 5600 ± 1000 (74000 ± 11000) events from SM processes and 7.5 ± 0.5 (4.5 ± 0.2) from a LQ signal assuming $m_{LQ} = 600$ GeV, and we observe 5615 (76855) events in data.

5 Log-Likelihood Ratio Discriminant

A log-likelihood ratio (LLR) method is used to separate signal and background. A set of discriminating variables are chosen which differ considerably for signal and background. In the eejj channel, m_{ee} , S_T , and the average LQ mass resulting from the best (electron,jet) combination in each event are used. In the evjj channel, $m_T(e, E_T^{miss})$, S_T , and the invariant and transverse LQ masses resulting from the best (electron,jet) and $(E_T^{miss}$,jet) combination in each event are used. The best combination is the pairing which minimizes the mass difference between the two leptoquarks.

Probability distribution functions (PDF) are formed for each of these discriminating variables, separately for signal and background. From these PDFs, joint likelihoods $L_S = \prod_i P_S^i(x_j)$ and $L_B = \prod_i P_B^i(x_j)$ are formed, where

 $P_s^i(x_j)$ and $P_B^i(x_j)$ are the probabilities of the i-th input variables having a value of x_j in signal and background events, respectively. L_S distributions are formed for each LQ mass hypothesis tested, allowing a mass-dependent optimization. From these joint likelihoods, the log-likelihood ratio $LLR = \log(L_S/L_B)$ is formed, which is shown in Figure 1 for both channels.

6 Systematics

Systematic uncertainties affect both the background normalizations and the shapes of the distributions which serve as inputs to the LLR. We consider systematic uncertainties from a variety of sources. Energy scale and resolution

Table 1. The predicted and observed yields in a signal enhanced region defined by requiring LLR > 0 for both channels. Background predictions are scaled as described in Section 4. The eejj (evjj) channel signal yields are computed assuming $\beta = 1.0$ (0.5). Statistical and systematic uncertainties added in quadrature are shown.

Source	eejj Channel		evjj Channel	
	400 GeV	600 GeV	400 GeV	600 GeV
W+jets	_	_	1500 ± 670	670 ± 210
Z+jets	98 ± 53	26 ± 14	45 ± 41	18 ± 19
tī	15 ± 9	4.6 ± 2.2	430 ± 180	150 ± 38
Single t	1.4 ± 0.9	0.7 ± 0.4	53 ± 19	23 ± 4
Dibosons	1.5 ± 0.8	0.7 ± 0.3	25 ± 11	11 ± 2
QCD	9.2 ± 4.5	2.3 ± 1.5	170 ± 35	75 ± 15
Total	120 ± 55	34 ± 14	2200 ± 690	950 ± 220
Data	82	22	2207	900
LQ	120 ± 8	7.5 ± 0.5	69 ± 4	4.5 ± 0.2

uncertainties are evaluated for electrons and jets. Electron trigger, reconstruction, and identification efficiency uncertainties are included as well. The V+jets and tt̄ production model uncertainties are evaluated using alternative MC generators and by varying generator parameters. The systematic uncertainty on the QCD background is estimated by using alternative distributions for the fitting procedure described in Section 4. A systematic uncertainty is applied to those samples whose normalization is not taken from data, in order to account for integrated luminosity uncertainty. Systematic uncertainties are also included to account for the modeling of initial and final state radiation, and the choices of hadronization/factorization scale and parton distribution function in signal MC.

7 Results

In neither channel do we observe an excess of events at high LLR where the signal is expected, indicating no evidence of scalar LQ pair-production. The observed and predicted event yields requiring LLR > 0 are shown in Table 1. In the absence of a signal, 95% CL upper limits on the LQ pair-production cross section are set using a modified frequentist CL_S method based on a Poisson log-likelihood ratio statistical test [13] [14]. Statistical and systematic uncertainties are treated as nuisance parameters with a Gaussian probability density function, and the full LLR distribution is considered. The cross section upper bounds are reinterpreted in the β versus m_{LQ} plane, yielding the exclusion limits shown in Figure 2.

8 Conclusions

We report on a search for pair-production of first-generation scalar leptoquarks at ATLAS using a data sample corresponding to an integrated luminosity of 1.03 fb⁻¹. No excess over SM background expectations is observed in the data in the signal enhanced region, and 95% CL upper bounds on the production cross section are determined. These are translated into lower observed (expected) limits on leptoquark masses of $m_{LQ} > 660$ (650) GeV and $m_{LQ} >$

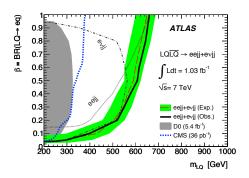


Fig. 2. 95% CL exclusion region resulting from the combination of the two channels shown in the β versus leptoquark mass plane. The shaded area indicates the D0 exclusion limit, while the thick dotted line indicates the CMS exclusion. The dotted and dotted-dashed lines indicate the individual limits for the eejj and the evjj channels, respectively. The combined expected limit is indicated by the dashed line, together with the systematics band resulting from the $\pm 1\sigma$ variation. The combined observed limit is indicated by the solid black line.

607 (587) GeV when assuming its branching fraction to an electron is equal to 1.0 and 0.5, respectively. These are the most stringent limits to date arising from direct searches for leptoquarks.

References

- 1. B. Schrempp and F. Schrempp, Phys. Lett. **B153** (1985) 101; H. Georgi and S. Glashow, Phys. Rev. Lett. **32** (1974) 438; J. Pati and A. Salam, Phys. Rev. **D10** (1974) 275; G. Senjanovic and A.Sokorac, Z. Phys. **C20** (1983) 255; P. Frampton and B.-H. Lee, Phys. Rev. Lett. **64** (1990) 619; P. Frampton and T. Kephart, Phys. Rev. **D42** (1990) 3892; E. Witten, Nucl. Phys. **B258** (1985) 75; K. Lane, Lectures given at Theoretical Advanced Study Institute (TAS193) in Elem. Part. Physics, 1233 1993. Nucl. Phys. (1993), arXiv:9401324.
- M. Kramer, T. Plehn, M. Spira and P. M. Zerwas, Phys. Rev. **D71**, 057503 (2005).
- 3. CMS Collaboration, Phys. Lett. **B703**, 246-266 (2011).
- 4. ATLAS Collaboration, Phys. Rev. **D83**, 112006 (2011).
- 5. D0 Collaboration, Phys. Rev. **D84** RC, 071104 (2011).
- OPAL Collaboration, Eur. Phys. J. C31 281-305, (2003).
- 7. H1 Collaboration, Submitted to Phys. Lett. **B**, arXiv:1107.3716.
- 8. K. Nakamura et al. (Particle Data Group), J. Phys. **G37**, 075021 (2010).
- ATLAS Collaboration, Accepted by Phys. Lett. B, arXiv:1112.4828.
- 10. S. Agostinelli et al. Nucl. Instrum. Meth. **A506** 250 (2003).
- 11. ATLAS Collaboration, Eur. Phys. J. C70 (2010) 823.
- M. Cacciari, G. P. Salam and G. Soyez, JHEP 0804, 063 (2008); M. Cacciari and G. P. Salam, Phys. Lett. B641 (2006) 57.
- 13. W. Fisher, FERMILAB-TM-2386-E.
- 14. T. Junk, Nucl. Instrum. Meth. A434, 435-443, (1999).