Search for the Standard Model Higgs boson decaying to a b-quark pair with ATLAS

Alberto Palma^{1,2,a}, on behalf of the ATLAS Collaboration

- ¹ FCUL Faculdade de Ciências da Universidade de Lisboa
- ² LIP Laboratório de Instrumentação e Física Experimental de Partículas de Lisboa

Abstract. Summary of first ATLAS results is given for the Standard Model Higgs boson in the mass range $110 < m_H < 130$ GeV, when produced in association with a W/Z boson and decaying to a pair of b-quarks. No evidence for the Higgs boson production is observed in a dataset of proton-proton collisions at a center of mass energy of 7 TeV and corresponding to $1.04 \, {\rm fb^{-1}}$ of integrated luminosity, recorded by the ATLAS experiment at the LHC in 2011. Upper limits on Higgs boson production cross sections for the channels considered are presented.

1 Introduction

The search for the Standard Model (SM) Higgs boson is one of the primary objective of the ATLAS experiment [1] at the Large Hadron Collider (LHC). If $m_H < 2 \times m_W$, the $H \to b\bar{b}$ decay is predominant [2]. In this mass region, the dominant production process is gluon fusion $(gg \to H)$, but this channel is challenging to observe due to the enormous QCD multijet background. As opposed to that, the associated production of the Higgs boson with a W/Z boson, despite of its smaller cross section might be observable due to the clear signatures from the leptonic decays of the vector bosons. The study reported here employs a simple and robust cut-based analysis to search for the Higgs boson in the $WH \to lvb\bar{b}$ and $ZH \to llb\bar{b}$ channels, where the lepton l is an electron e or a muon μ [3]. These channels are characterized by the presence of one or two isolated leptons with high transverse momenta (p_T) and two b-jets in the final state. In the case of the WH, there is also a large amount of missing transverse energy (E_T^{miss}) , due to the escaping neutrino v. The most important backgrounds are due to W/Z + jets, QCD multijet, top quark $(t\bar{t})$ or single top) and diboson production (WW, WZ, ZZ). Although the cross section of the ZH channel is about half of the WH, it is less affected by the top background, and therefore both channels can reach a similar sensitivity.

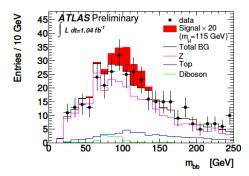
The data sample used was recorded by the ATLAS experiment during the 2011 LHC run at a centre of mass energy of $\sqrt{s} = 7$ TeV and represents an integrated luminosity of $\mathcal{L} = 1.04$ fb⁻¹.

2 Event selection

Events were selected using a single lepton trigger with a p_T threshold of 18 GeV for muons and 20 GeV for electrons. To increase efficiency in the electron channel for the ZH analysis, the single lepton trigger is complemented with a $p_T > 12$ GeV di-electron trigger. Only events with a primary vertex with at least three tracks are selected for further analysis.

Electron candidates are reconstructed from electromagnetic calorimeter clusters matched to tracks reconstructed in the inner tracking detector (ID). Muon candidates are reconstructed by matching tracks found in the ID with either tracks or hit segments in the muon spectrometer (MS). In order to

a e-mail: apalma@lip.pt



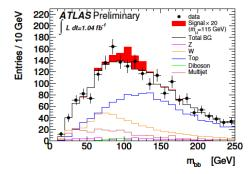


Fig. 1. The di-b-jet invariant mass for $ZH \to llb\bar{b}$ (left) and $WH \to lvb\bar{b}$ (right) for $m_H = 115$ GeV. The signal distribution is enhanced by a factor of 20 for visibility [3].

suppress leptons produced in jets, the sum of track transverse momenta in an $\eta - \phi$ cone of radius 0.2 around the lepton track must be smaller than 10% of the lepton p_T . To further reduce semileptonic decays in the W channel, the transverse (longitudinal) distance of the lepton track to the event vertex must be less than 0.1 (10) mm and muons are required to have an $\eta - \phi$ distance greater than 0.4 to any jet with $p_T > 25$ GeV.

Jets are reconstructed from topological energy clusters in the calorimeter using an anti- k_T algorithm, with a radius parameter R=0.4, and are calibrated to the hadronic energy scale. In order to reduce the sensitivity to pile-up from additional pp interactions occurring in the same or out-of-time bunch crossings, only jets associated to the main interaction vertex are used. ATLAS b-tagging algorithms are used to identify jets containing decays of b-hadrons. In this analysis a combination of the three dimensional impact parameter information and the output of a secondary vertex finding algorithm is used. The b-tagging cut is chosen so that an efficiency of 70% for b-jets in Monte Carlo (MC) simulated $t\bar{t}$ events is obtained, while providing a light jet rejection factor of around 50.

The E_T^{miss} is measured from the vector sum over all topological clusters in the calorimeters with $|\eta| < 4.5$, together with terms accounting explicitly for selected muons in the event.

To continue the selection in the $ZH \to llb\bar{b}$ search channel it is required that there must be exactly two leptons in the event that form a Z boson candidate, with invariant mass $76 < m_{ll} < 106$ GeV and $E_T^{miss} < 50$ GeV. At least two jets with $p_T > 25$ GeV are required, where the two highest- p_T jets are both required to pass the b-tagging selection.

 $WH \rightarrow vlb\bar{b}$ events are required to have exactly one lepton. The E_T^{miss} in the event is required to be greater than 25 GeV and the transverse mass¹ should be greater than 40 GeV. The number of jets with $p_T > 25$ GeV is required to be exactly two, to reduce background from top production that is significantly higher in this channel. In addition the two jets must pass the b-tagging selection.

The $m_{b\bar{b}}$ distribution for events surviving the $WH \to lvb\bar{b}$ and $ZH \to llb\bar{b}$ selections is shown in Figure 1 for real and MC events. Where possible, control regions are used to determine or verify the normalization and shape of different backgrounds in the data.

3 Systematic uncertainties

The main detector-related contributions to the systematic uncertainties are from the lepton identification efficiency, their energy or momentum scale and resolution, as well as from the jet energy scale and resolution, b-tagging efficiency and mis-tagging rates and the trigger efficiencies. The uncertainty on the Higgs boson production cross section was estimated to be 5% for both WH and ZH production processes. The uncertainty on the normalization of the Z + jets background for both analyses is 9% determined by the statistical uncertainty in the control data sample for this background in the ZH analysis. Similarly, a normalization uncertainty of 14% is assigned to the W + jets background based on

¹ The transverse mass is defined as $m_T = \sqrt{2p_T^l p_T^{\nu} (1 - \cos(\phi^l - \phi^{\nu}))}$.

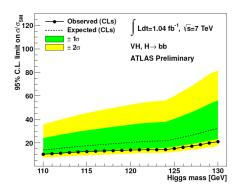


Fig. 2. Expected (dashed) and observed (solid line) exclusion limits for the $ZH \to llb\bar{b}$ and $WH \to lvb\bar{b}$ channels combined, expressed as the ratio to the SM cross section, using the profile-likelihood method with CL_s [3]. The green and yellow areas represent the 1s and 2s ranges of the expectation in the absence of a signal.

the statistical precision of the normalization measurement in the corresponding control data region. In both cases, additional terms to account for the uncertainty on the shape of the W/Z + jets distributions are computed. The normalization uncertainty for the QCD multijet background is taken to be 100% for ZH and 50% for WH. The normalization error for the top background is 9% for the ZH and 6% for the WH analysis, based on the measurements in the corresponding control regions.

The uncertainty in the integrated luminosity has been estimated to be 3.7%. This uncertainty is only applied to MC samples for which the normalization error is not taken directly from a comparison between data and MC.

The most important source of systematic uncertainty is the b-tagging efficiency, which affects the signal yields of both channels by 17%.

4 Results

The $ZH \to llb\bar{b}$ and $WH \to vlb\bar{b}$ analyses are performed for five Higgs boson masses in the range $110 < m_H < 130$ GeV. The Higgs boson signal is searched in the $m_{b\bar{b}}$ distribution (Figure 1). For each Higgs boson mass, a one-sided upper-limit is set on the cross section ratio $\mu = \sigma/\sigma_{SM}$ at a 95% confidence level (C.L.), where σ_{SM} is the cross section predicted by the Standard Model. The exclusion limits are derived from the CL_s [4] treatment of the p-values computed with the profile likelihood ratio, using the binned $m_{b\bar{b}}$ distribution for the evaluation of the test statistics. The systematic uncertainties are treated as nuisance parameters and shape uncertainties are treated via morphing. The combined exclusion limit for both channels, shown in Figure 2, ranges between 10 and 20 times the standard model cross section, depending on the m_H .

5 Conclusions

The ATLAS collaboration presents first results of the direct search for the SM Higgs boson decaying to $b\bar{b}$. No evidence of the Higgs boson was found in a pp collision data sample of $\mathcal{L}=1.04~{\rm fb}^{-1}$ at $\sqrt{s}=7$ TeV. Instead, upper limits on the Higgs boson production cross section of between 10 and 20 times the SM value were determined, in a mass range $110 < m_H < 130~{\rm GeV}$.

References

- 1. ATLAS Collaboration, JINST 3 (2008) S08003.
- 2. LHC Higgs Cross Section Working Group, CERN-2011-002, CERN, 2011.
- 3. ATLAS Collaboration, ATLAS-CONF-2011-103, CERN, 2011.
- 4. A.L. Read, J. Phys. G 28 (2002) 2693-2704.