# Modeling the flyby anomalies with dark matter scattering: update with additional data and further predictions

Stephen L. Adler\*

Institute for Advanced Study, Einstein Drive, Princeton, NJ 08540, USA.

We continue our exploration of whether the flyby anomalies can be explained by scattering of spacecraft nucleons from dark matter gravitationally bound to the earth, with the addition of data from five new flybys to that from the original six. We continue to use our model in which inelastic and elastic scatterers populate shells generated by the precession of circular orbits with normals tilted with respect to the earth's axis. With 11 data points and 8 parameters in the model, a statistically meaningful fit is obtained with a chi-squared of 2.7. We give plots of the anomalous acceleration along the spacecraft trajectory, and the cumulative velocity change, for the five flybys which exhibit a significant nonzero anomaly. We also discuss implications of the fit for dark matter-nucleon cross sections, give the prediction of our fit for the anomaly to be expected from the future Juno flyby, and give predictions of our fit for flyby orbit orientation changes. In addition we give formulas for estimating the flyby temperature increase caused by dark matter inelastic scattering, and for the fraction of flyby nucleons undergoing such scatters. Finally, for circular satellite orbits, we give a table of predicted secular changes in orbit radius. These are much too large to be reasonable comparing with data for COBE and GP-B supplied to us by Edward Wright (after the first version of this paper was posted), we find that our model predicts changes in orbit radius that are too large by many orders of magnitude. So the model studied here is ruled out. We conclude that further modeling of the flyby anomalies must simultaneously attempt to fit constraints coming from satellite orbits.

### I. INTRODUCTION

In this paper we follow up our earlier investigations [1], [2] of the anomalous geocentric frame orbital energy changes that are observed during earth flybys of various spacecraft, as reported by Anderson et al. [5]. Some flybys show energy decreases, and others energy increases, with the largest anomalous velocity changes of order 1 part in  $10^6$ . While the possibility that these anomalies are artifacts of the orbital fitting method used in [5] is still being actively explored, there is also a chance that they may represent new physics.

<sup>\*</sup>Electronic address: adler@ias.edu

In [1] we explored the possibility that the flyby anomalies result from scattering of spacecraft nucleons from dark matter particles in orbit around the earth, with the observed velocity decreases arising from elastic scattering, and the observed velocity increases arising from exothermic inelastic scattering, which can impart an energy impulse to a spacecraft nucleon. Many constraints on this hypothesis were analyzed in [1], with the conclusion that the dark matter scenario is not currently ruled out, but requires dark matter to be non-self-annihilating, with the dark matter scattering cross section on nucleons much larger, and the dark matter mass much lighter, than usually assumed. These constraints on the dark matter scattering cross section and mass will be revisited, and somewhat weakened, in the present paper.

In [2] we constructed a model for the spatial and velocity distribution functions for dark matter particles in earth orbit, based on assuming two populations of dark matter particles, one of which scatters on nucleons elastically, and the other of which scatters inelastically, with each population taken to fill a shell-like distribution of orbits generated by the precession of a tilted circular orbit around the earth's rotation axis. Fit of this model to the data were presented, but since the model has 8 parameters, and there were only 6 data points in the original flyby set, the statistical significance of the fits was doubtful. After [2] was written, Anderson and Campbell [6] furnished us with data for 5 additional flybys, all of which show no velocity anomaly. In the present paper, we add these 5 flybys to the original 6 and fit the model of [2] to all of the data points. We find that with 11 data points and 8 parameters, we get a statistically meaningful fit with a chi-squared of 2.7. In this fit, the dark matter shells lie much closer to earth than they did in the fits exhibited in [2].

The formulas defining the model were given in Sec. II of [2] (with further detail in the Appendices of the arXiv version), and will not be repeated here. So reading the earlier paper is a necessary prerequisite for fully understanding the model analyzed in this paper. Our focus here is on presenting the orbital parameters of the new flybys and the results of the fit to the full 11 flyby set. In addition to giving the fits to the total velocity anomaly, we give the contributions of the shells of elastic and inelastic scatterers to this total. We also plot the anomalous acceleration along the spacecraft trajectory and the cumulative velocity change, for the five flybys which show significant nonzero velocity anomalies, give constraints on dark matter-nucleon cross sections implied by our fit, and give formulas for estimating the flyby temperature change and the fraction of nucleons that undergo exothermic dark matter scatters. For the future Juno flyby, our 11 flyby fit predicts an anomaly of 11.6 mm/s.

We conclude by giving predictions of our model for flyby orbit orientation anomalies, and for

secular changes in orbit radius of satellites in circular orbits. The latter, obtained from a program that can treat non-circular orbits as well, shows that the predicted orbit radius changes for COBE and GP-B are orders of magnitude larger than observational data supplied to us by Edward Wright after the first version of this paper was posted to arXiv: see the Added note to Section VII. Hence the model studied here is ruled out, and any further fitting of more general forms of the dark matter model, or of other types of models, to the flyby anomalies, must simultaneously attempt to fit constraints coming from closed satellite orbits. This greatly complicates the analysis, and we shall pursue this further only if the future Juno flyby, which has orbital parameters similar to GLL-I, confirms the presence of a kinetic energy anomaly.

#### **II. FLYBY ORBITAL PLANE PARAMETERS**

As in [2], it will be convenient for to carry out all flyby orbit calculations in the flyby orbital plane. Let  $x_o, y_o, z_o$  be a Cartesian axis system, with  $z_o$  normal to the flyby orbital plane. The flyby orbit can then be written in parametric form as

$$\begin{aligned} x_{o}(t) &= r(t) \cos \theta_{o}(t) , \quad y_{o}(t) = r(t) \sin \theta_{o}(t) \quad , \\ r(t) &= \frac{p}{1 + e \cos \theta_{o}(t)}, \qquad R_{f} = \frac{p}{1 + e} \quad , \\ dx_{o}(t)/dt &= \frac{-V_{f} \sin \theta_{o}(t)}{1 + e} = \frac{-y_{o}(t)}{1 + e \cos \theta_{o}(t)} d\theta_{o}(t)/dt \quad , \\ dy_{o}(t)/dt &= \frac{V_{f}(e + \cos \theta_{o}(t))}{1 + e} = \frac{e r(t) + x_{o}(t)}{1 + e \cos \theta_{o}(t)} d\theta_{o}(t)/dt \quad , \\ d\theta_{o}(t)/dt &= \frac{R_{f} V_{f}}{r(t)^{2}} = \frac{(GM_{\oplus}p)^{1/2}}{r(t)^{2}} \quad . \end{aligned}$$

The scale parameter p, the eccentricity e, the velocity at closest approach to earth  $V_f$ , the radius at closest approach  $R_f$ , and the velocity at infinity  $V_{\infty}$  are given in Table I for the six original flybys, and in Table II for the five new ones and the future Juno flyby, together with the polar angle I and azimuthal angle  $\alpha$  of the earth's north pole with respect to the  $x_o, y_o, z_o$  coordinate system. Formulas for obtaining  $R_f$ , p, e, and  $\alpha$  from the data presented in [5] and [6] are given in [2].

	GLL-I	GLL-II	NEAR	Cassini	Rosetta	Messenger
$V_f \ (\rm km/s)$	13.740	14.080	12.739	19.026	10.517	10.389
$R_f~(\mathrm{km})$	7,334	$6,\!674$	6,911	7,544	8,332	8,715
$V_{\infty} \ (\rm km/s)$	8.949	8.877	6.851	16.010	3.863	4.056
e	2.474	2.320	1.814	5.851	1.312	1.360
$p \ (\mathrm{km})$	$25,\!480$	$22,\!160$	$19,\!450$	$51,\!690$	19,260	$20,\!570$
$I \ (deg)$	142.9	138.7	108.0	25.4	144.9	133.1
$\alpha ~({\rm deg})$	-45.1	-147.4	-55.1	-158.4	-53.1	0.0

TABLE I: Orbital parameters for the original six flybys

#### III. MODEL PARAMETERS AND FIT TO 11 FLYBYS

The model of [2] postulates two shells of dark matter gravitationally bound to earth. An inelastic scatterer shell is the locus obtained by starting with a circular orbit with normal tilted at angle  $\psi_i$ with respect to the earth's rotation axis, and smearing this orbit into a uniform shell by rotation around the earth's rotation axis to represent the effect of quadrupole moment-induced precession. The radial density in the shell is assumed to have a Gaussian profile proportional to  $e^{-(r-R_i)^2/D_i^2}$ , and the effective shell density times scattering cross section on flyby nucleons is denoted by  $\rho_i$ . This gives four parameters for the inelastic shell, the tilt angle  $\psi_i$ , the central shell radius  $R_i$ , the shell width  $D_i$ , and the effective density  $\rho_i$ . For the elastic scatterer shell (which could arise as daughter products from interactions of the inelastic scatterers with nucleons) we assume an analogous structure, introducing four more parameters, again a tilt angle  $\psi_e$ , a central radius  $R_e$ , a shell width  $D_e$ , and an effective density  $\rho_e$ . A more detailed description of these parameters is given in Section 2.6 of [2] (Section IIF of the arXiv version).

	Rosetta II	Rosetta III	EPOXI I	EPOXI II	EPOXI III	Juno
$V_f \ (\rm km/s)$	12.49	13.34	6.94	5.29	5.73	15.024
$R_f$ (km)	$11,\!656.6$	8,860.62	$21,\!985.02$	49,786.17	36,775.84	6871.48
$V_{\infty} \ (\rm km/s)$	9.36	9.38	3.45	3.46	3.34	10.474
e	3.562	2.956	1.656	2.495	2.029	2.891
$p \ (\mathrm{km})$	$53,\!177.89$	$35,\!051.16$	$58,\!402.95$	$174,\!016.7$	$111,\!402.94$	26738.31
$I \ (deg)$	115.08	155.63	19.83	92.81	103.07	48.23
$\alpha~({\rm deg})$	175.35	110.04	158.28	139.34	-142.29	140.01

TABLE II: Orbital parameters for the five new flybys, and the future Juno flyby

We note that the closest approach to earth of the flybys in our fit (flyby GLL-II) is  $R_f = 6,674$  km, corresponding to an altitude H = 303 km, and thus the fits would be unaltered if the shell radial profile were changed to a cut-off Gaussian  $e^{-(r-R_i)^2/D_i^2}\theta(r-6,674\text{km})$ , with  $\theta(r)$  the usual step function. Hence the model cannot be used to make predictions for orbits that lie below an altitude of 303 km, which includes the majority of low earth orbit satellites. Predictions of the model for earth orbiting satellites in circular orbits lying above the cut-off will be given below.

As in [2], fitting this model to the data was carried out by minimizing a least squares likelihood function  $\chi^2$ , defined as

$$\chi^2 = \sum_{k=1}^{11} (\delta v_{k;\text{th}} - \delta v_{k;\text{A}})^2 / \sigma_{k;\text{A}}^2 \quad , \tag{2}$$

where k indexes the six original flybys discussed in [5] and the five new flybys reported in [6], where the  $\delta v_{k;th}$  are the theoretical values of the velocity anomalies computed from our model, the  $\delta v_{k;A}$  are the observed values for these anomalies reported in [5] and [6], and the  $\sigma_{k;A}$  are the corresponding estimated errors in these anomalies. Since the quoted  $\sigma_{k;A}$  values contain both systematic and statistical components, a least squares likelihood function is not a true statistical chi square function, but having a quadratic form is very convenient for the following reason. Because the theoretical values  $\delta v_{k;th}$  are linear in the dark matter density times cross section parameters  $\rho_{i,e}$ ,

$$\delta v_{k;\text{th}} = \rho_i \delta v_{k;i} + \rho_e \delta v_{k,e} \quad , \tag{3}$$

with  $\delta v_{k;i,e}$  the respective contributions from the inelastic and elastic scatterers computed with  $\rho_{i,e} = 1$ , the likelihood function is a positive semi-definite quadratic form in these two parameters. Hence for fixed values of the other six parameters  $\psi_{i,e}$ ,  $R_{i,e}$ ,  $D_{i,e}$ , the minimization of  $\chi^2$  with respect to the parameters  $\rho_{i,e}$  can be accomplished algebraically by solving a pair of linear equations in the two variables  $\rho_{i,e}$ , as described in Section 3 of [2] (Section III of the arXiv version).

As a consequence, it is only necessary to search numerically a six parameter space. We performed the fit by doing a survey of the six parameter space on a coarse mesh to find a good starting point for the minimization program Minuit, then doing a finer mesh survey centered on the minimum found by Minuit, giving an improved starting point for another application of Minuit, and so forth, until this process converged. The results are given in Tables III through VII. Tables III and IV give the input experimental values of the velocity anomalies and their estimated errors, together with the fits obtained by our search program (using an adaptive integration method). The chi-squared value at the minimum was 2.7, and the values of the eight parameters at the chi-squared minimum are

	GLL-I	GLL-II	NEAR	Cassini	Rosetta	Messenger
$\delta_{v;A} \ (\mathrm{mm/s})$	4.48	-4.60	13.46	-1.02	1.80	0.02
$\sigma_A$	0.3	1.0	0.01	1.0	0.03	0.01
$\delta_{v;th} \ ({\rm mm/s})$	4.09	-4.66	13.5	-0.807	1.80	0.01

TABLE III: Experimental values and 11 flyby fit

TABLE IV: Experimental values and 11 flyby fit - continued, and prediction for the future Juno flyby

	Rosetta II	Rosetta III	EPOXI I	EPOXI II	EPOXI III	Juno
$\delta_{v;A} \ (\mathrm{mm/s})$	0.0	0.0	0.0	0.0	0.0	
$\sigma_A$	0.1	0.1	0.1	0.1	0.1	
$\delta_{v;th} \ ({\rm mm/s})$	0.0	0.006	0.0	0.0	0.0	11.6

given in Table V. Using these parameters, we also recalculated the theoretical velocity anomalies using a 200,001 point trapezoidal integration, as well as printing out the separate contributions of the elastic and inelastic shells to the total theoretical value, as given in Tables VI and VII. We see that the total theoretical anomaly is approximately independent of the integration method, and that the elastic and inelastic shells both make important contributions in our model.

In about two years time, the Juno flyby should give an additional data point; the prediction of our fit for this flyby is a large anomaly of 11.6 mm/s, as also shown in Table IV.

TABLE V: Parameter values for 11 flyby fit

$10^7 \times \rho_i \ (\mathrm{km})$	$10^2 \times \rho_e \ (\mathrm{km})$	$\psi_i \text{ (rad)}$	$\psi_e \ (\mathrm{rad})$	$R_i$ (km)	$D_i$ (km)	$R_e \ (\mathrm{km})$	$D_e$ (km)
0.398	0.272	2.79	0.0603	7561	2038	12526	1668

	GLL-I	GLL-II	NEAR	Cassini	Rosetta	Messenger
$\delta_{v;th\ tot}\ ({\rm mm/s})$	3.97	-4.65	13.4	-0.755	1.76	0.010
$\delta_{v;th\ i}\ (\mathrm{mm/s})$	8.11	7.63	13.5	14.3	8.98	0.010
$\delta_{v;th\ e}\ ({\rm mm/s})$	-4.14	-12.3	-0.03	-15.1	-7.22	0.00

TABLE VI: 11 flyby fit (tot) and contributions from inelastic (i) and elastic (e) shells

# IV. PLOTS OF THE INELASTIC AND ELASTIC SHELL ACCELERATION ALONG THE TRAJECTORY, AND OF THE CUMULATIVE VELOCITY ANOMALY

In this section we describe sample plots, given at the end of the paper, of the spacecraft downtrack acceleration from the inelastic and elastic dark matter shells (i.e., the inelastic and elastic shell accelerations projected along the spacecraft trajectory) and the cumulative asymptotic velocity anomaly  $\delta V_{\infty}$  (obtained by integrating the total downtrack acceleration with respect to time, dividing by the velocity at infinity, and multiplying by 10<sup>6</sup> to get an answer in mm/s rather than in km/s).<sup>1</sup> Plots are given for the five flybys GLL-I, GLL-II, NEAR, Cassini, and Rosetta which had significant nonzero velocity anomalies. For NEAR, we also plot the downtrack, crosstrack, and normal total accelerations, defined respectively as the inner product of the total acceleration with  $(dx_o/dt, dy_o/dt, 0)/v, (-dy_o/dt, dx_o/dt, 0)/v$ , and (0, 0, 1), with  $v = ((dx_o/dt)^2 + (dy_o/dt)^2)^{1/2}$ the downtrack velocity. We also give plots of the cumulative asymptotic velocity anomaly and the downtrack acceleration from the inelastic and elastic shells for the future Juno flyby, for which a large anomaly is expected based on our fit. Because of the integrable singularities in the accelerations arising from the Jacobian that is discussed in detail in [2], we have plotted the accelerations on a semi-log rather than a linear plot; on a linear plot, only a spike at the Jacobian peaks appears in any detail. These plots may facilitate comparison of the dark matter model with other anomalous

TABLE VII: 11 flyby fit (tot) and contributions from inelastic (i) and elastic (e) shells – continued

	Rosetta II	Rosetta III	EPOXI I	EPOXI II	EPOXI III
$\delta_{v;th\ tot}\ ({\rm mm/s})$	0.0	0.008	0.0	0.0	0.0
$\delta_{v;th\ i}\ (\mathrm{mm/s})$	0.0	5.14	0.0	0.0	0.0
$\delta_{v;th\ e}\ ({\rm mm/s})$	0.0	-5.13	0.0	0.0	0.0

<sup>&</sup>lt;sup>1</sup> Note that the cumulative asymptotic velocity anomalies exhibited are inferred from the corresponding *kinetic* energy anomalies in the asymptotic region where the potential energy is negligible; these graphs do not give the changes in the along-orbit velocity in sub-asymptotic regions where the potential energy must be taken into account. See Appendix A for a detailed discussion.

force models devised to explain the flyby anomalies; on request by email to adler@ias.edu, we can also furnish the numerical tables from which these plots were made.

### V. PREDICTIONS FOR FLYBY ORIENTATION ANOMALIES

Using the formulas given in Appendix A, we can calculate the anomalies in the angular momentum vector per unit mass  $\vec{L}$ , and the Laplace–Runge–Lenz vector per unit mass squared  $\vec{A}$ , produced by passage of a flyby through the dark matter shells. Together with the change in the energy, or equivalently the change in the along-trajectory asymptotic velocity, on which we have based the fit to our model, these additional anomalies completely characterize the final asymptotic state of the flyby. The results of this calculation are given in Table VIII.

TABLE VIII: Anomalies in  $\delta \vec{L}(\infty)$  in km<sup>2</sup>/s, and in  $\delta \vec{A}(\infty)$  in km<sup>3</sup>/s<sup>2</sup>, with components given on the x,y, and normal z axes of the flyby plane.

flyby	$\delta L_x$	$\delta L_y$	$\delta L_z$	$\delta A_x$	$\delta A_y$	$\delta A_z$
GLL-I	0.13E-01	-0.23E-01	0.12E-01	0.47E + 00	-0.17E+00	-0.12E+00
GLL-II	-0.32E-01	-0.27E-01	-0.47E-01	-0.77E+00	$0.65E{+}00$	$0.31E{+}00$
NEAR	0.19E-01	-0.31E-01	0.52E-01	$0.13E{+}01$	$0.20E{+}00$	-0.16E+00
Cassini	-0.29E-01	-0.22E-01	0.26E-01	$0.29E{+}00$	-0.42E+00	0.47E + 00
Rosetta	0.96E-02	-0.25E-01	0.20E-02	$0.13E{+}00$	-0.16E+00	-0.57E-01
Messenger	0.00E + 00	$0.00E{+}00$	0.00E + 00	$0.00E{+}00$	$0.00E{+}00$	$0.00E{+}00$
Rosetta II	0.00E + 00	$0.00E{+}00$	0.00E + 00	$0.00E{+}00$	$0.00E{+}00$	$0.00E{+}00$
Rosetta III	-0.14E-02	0.14E-01	-0.31E-02	-0.25E-01	-0.12E+00	0.14E-01
EPOXI I	-0.40E-26	0.56E-24	0.12E-22	0.16E-21	-0.16E-23	0.17E-25
EPOXI II	0.00E + 00	0.00E + 00	0.00E + 00	$0.00E{+}00$	$0.00E{+}00$	$0.00E{+}00$
EPOXI III	0.00E + 00	0.00E + 00	0.00E + 00	$0.00E{+}00$	$0.00E{+}00$	$0.00E{+}00$
Juno	-0.14E-01	0.19E-01	0.64E-01	0.18E + 01	$0.36E{+}00$	0.16E + 00

### VI. FORMULAS FOR THE FLYBY TEMPERATURE CHANGE, AND THE FRACTION OF SCATTERED NUCLEONS

In addition to flyby velocity changes arising from the average over the scattering cross section of the collision-induced velocity change, there will be spacecraft temperature increases arising from the mean squared fluctuation of the collision-induced velocity change. These are estimated in Appendix B (which simplifies an earlier account given in [4]), giving for inelastic scattering the formula

$$T_f - T_i \sim \frac{0.13^{\circ} \mathrm{K}}{|\langle \cos \theta \rangle|} \frac{\sqrt{\Delta m m_2' c^2}}{\mathrm{MeV}} \quad , \tag{4}$$

with  $m'_2$  the dark matter secondary mass, with  $\Delta m = m_2 - m'_2$  the dark matter exothermic energy release, and with  $\theta$  the nucleon scattering angle. Additionally, taking the ratio of the flyby velocity change  $\sim 1 \text{ cm/s} \sim 0.3 \times 10^{-10} c$  to Eq. (B14) of Appendix B for the nucleon velocity change in a single inelastic scatter, we see that the fraction F of flyby nucleons undergoing inelastic scatters is of order

$$F \sim \frac{0.2 \times 10^{-10}}{|\langle \cos \theta \rangle|} \frac{m_1}{\sqrt{\Delta m m_2'}} \quad , \tag{5}$$

with  $m_1$  the nucleon mass. These formulas can be used to place constraints on the model, when upper bounds on flyby temperature changes, and on possible radiation damage to flyby electronic components, are available.

### VII. PREDICTIONS FOR ORBIT RADIUS CHANGES OF EARTH-ORBITING SATELLITES

The formulas of Eq. (1) also describe closed elliptical orbits when e < 1, with the semi-major axis a given by  $a = p/(1-e^2)$ . So the same program used to evaluate the flyby anomalies can also be used to evaluate the secular change  $\delta a/a$  for satellites in closed orbits, induced by scattering on the dark matter shells. To get the secular change over a single orbit, we take the limits of the  $\theta_o$ integration for the energy change  $\delta E$  as  $-\pi < \theta_o \leq \pi$ , and use the formula

$$\frac{\delta a}{a} = \frac{2a\delta E}{GM_{\oplus}} \quad . \tag{6}$$

Sample results of this calculation, for circular orbits (e=0) and with the result re-scaled to give the secular change over a year, are given in Table IX. We see that the secular changes depend strongly on the orbit, and can range from very small to large. For polar orbits, they are relatively small,

and for orbits beyond a radius of 20,000 km they are negligible. This table shows that it will be important to impose closed orbit constraints on the model. The data needed for this (for satellites beyond an altitude of 303 km) are the orbit semi-major axis a, the ellipticity e, and the earth axis polar angle I and azimuthal angle  $\alpha$  on the satellite orbit plane, together with the observed value of, or bound on, the annual anomalous increment  $\delta a/a$ .

Added note: The above paragraph is what appeared in the first version of this paper. As a result of our posting this to arXiv, Edward Wright sent us several emails with detailed data for COBE, GP-B and other satellites. The secular changes in orbit radius for these satellites are orders of magnitude smaller than predicted by Table IX. For example, for COBE, which is in a near-polar orbit with an inclination of 99 degrees, and a=7278 km, the observed  $d\ln(a)/dt = -0.00009/\text{yr}$ , compared with a prediction of order 0.02/yr from Table IX. And for GP-B, which is in an almost exactly polar orbit with inclination of 90.007 degrees, and a=7027.4 km, quoting from Wright's email, "from 2004.7 to 2004.8 GP-B was in a "drag-free" mode, where the spacecraft tracked the motion of one (of) the rotors that was shielded from atmospheric drag and radiation pressure. I have attached a plot of the orbital rate of GP-B vs date. The drag-free epoch is quite obvious....during the drag-free epoch  $|d\ln(a)/dt|$  is clearly less than 0.000005/yr, while your model predicts about 0.028/yr." We agree with Wright that this data rules out the model analyzed in this paper. Any further modeling of the flyby anomalies must, as an essential component, include closed orbit satellite constraints in the fitting procedure. Our perspective is that this should wait until after the Juno flyby, which has an orbit similar enough to that of GLL-I (compare Figs. 1-3 for GLL-I with Figs. 19-21 for Juno) to have the potential, independent of modeling, to confirm or rule out the presence of a kinetic energy anomaly. If the Juno flyby can be tracked through earth approach, and shows an anomaly, analysis of the tracking data using the methods of Appendix A would give important information about the radius range where the anomaly arises.

### VIII. DISCUSSION

In [2] we gave an estimate for the total mass  $M_e$  and  $M_i$  in the elastic and inelastic dark matter shells,

$$M_{e} \simeq 4\pi^{5/2} \rho_{e} D_{e} m_{1} / \sigma_{el} \quad ,$$
  
$$M_{i} \simeq 4\pi^{5/2} \rho_{i} D_{i} m_{1} / (B_{inel} \sqrt{2\Delta m / m_{2}'}) \quad ,$$
  
(7)

where in  $M_i$  we have allowed for the possibility that  $\Delta m$  is much smaller than  $m'_2$  (rather than  $\Delta m \sim m'_2$ , as assumed in [2]). Here  $\sigma_{\rm el}$  is the threshold cross section for the scattering of the elastic dark matter population on nucleons,  $B_{\rm inel}$  is the coefficient of the  $\cos \theta$  term in the near threshold cross section for exothermic scattering of the inelastic dark matter population on nucleons (see Eq. (7) of [2]), and  $m_1$ ,  $m'_2$ , and  $\Delta m$  are as defined in Section VI and Appendix B. Using these estimates, and the upper bound [3] of  $4 \times 10^{-9} M_{\oplus} \sim 1.4 \times 10^{43} \text{GeV}/c^2$  on the mass of dark matter in orbit around the earth between the 12,300 km radius of the LAGEOS satellite orbit and the moon's orbit, one can get lower bounds on  $\sigma_{\rm el}$  and  $B_{\rm inel}$ . For example, referring to Table V, from  $\rho_e D_e = 4.537 \,\mathrm{km}^2$  we get

$$\sigma_{\rm el} \ge 2.2 \times 10^{-31} {\rm cm}^2$$
 , (8)

while from  $\rho_i D_i = 0.0000811 \, \mathrm{km}^2$ , taking into account the fact that only a fraction

$$\frac{1}{\sqrt{\pi}} \int_{L}^{\infty} dz \exp(-z^2) \simeq 0.50 \times 10^{-3}$$
(9)

(with L = (12, 300 - 7561)/2038 = 2.325) of the inelastic dark matter shell lies above the LAGEOS orbit, we correspondingly get

$$B_{\rm inel} \sqrt{\Delta m / m_2'} \ge 1.4 \times 10^{-39} {\rm cm}^2$$
 . (10)

These bounds are consistent with the cross section range arrived at from various constraints in [1]. In comparing these bounds with cross section limits derived from dark matter direct detection experiments, two points should be kept in mind. The first is that if the dark matter mass is much lower than a GeV, the recoils from elastic scattering on nucleons of galactic halo dark matter will be below the threshold for detection in direct searches, and so no useful constraints on the elastic dark matter nucleon scattering cross section are obtained. The second is that with two species of dark matter, as in our model, the fraction  $f_i$  of the galactic halo consisting of inelastically scattering dark matter can be much smaller than unity. In this case a direct detection cross section bound  $\sigma_{MAX}$ , obtained assuming a single species of dark matter in the galactic halo, implies a significantly larger bound  $\sigma_{MAX}/f_i$  for the dark matter-nucleon scattering cross section scattering cross section of the inelastic component.

As opposed to the fits given in [2], the current fit to 11 flybys places the elastic and inelastic dark matter shells much closer to earth, well within the orbits of geostationary and Global Positioning System satellites. So the effect on these satellites should be minimal, but it now becomes important to examine the implications of our model for satellites that are in low or medium earth orbit, as initiated in Section VII and Table IX. (See in this regard the Added note in Section VII.) It will also be important to evaluate implications of a low earth orbit exothermic scattering dark matter shell for earth's heat balance. We pose these as significant questions to be addressed in future investigations.

### IX. ACKNOWLEDGMENTS

I wish to thank James K. Campbell for email correspondence furnishing me with the parameters for the five new flybys Rosetta II, Rosetta III, EPOXI I, EPOXI II, and EPOXI III, for suggesting that I calculate the plots shown in the figures to facilitate comparison with other models, and for comments on the draft of this paper. I also wish to thank John D. Anderson for his assistance in supplying the parameters needed for my calculation, and to thank Edward Wright for sending data on the secular radius changes of COBE, GP-B, and other satellites, after the first version of this paper was posted to arXiv. I wish to thank Institute for Advanced Study Members Kfir Blum, David Spiegel, and Tiberiu Tesileanu for helpful advice on plotting the figures, and Freeman Dyson for asking about the dark matter mass. My work has been partially supported by the Department of Energy under grant no DE-FG02-90ER40542.

## Appendix A: Calculation of energy, angular momentum, and Laplace–Runge–Lenz vector anomalies, and their relation to local velocity and position anomalies

When a perturbation of force per unit mass  $\delta \vec{F}$  is applied to a flyby spacecraft, the total change in energy per unit mass at time t is given by the work integral

$$\delta E(t) = \int_{-\infty}^{t} du \frac{dE(u)}{du} = \int_{-\infty}^{t} du \, \vec{v}_o(u) \cdot \delta \vec{F}(u) = \int_{-\infty}^{t} du \, \frac{d\vec{x}_o(u)}{du} \cdot \delta \vec{F}(u) \quad , \tag{A1}$$

which when divided by the velocity at infinity and multiplied by  $10^6$  is the quantity plotted as the "cumulative asymptotic velocity anomaly  $\delta V_{\infty}$ " in the figures. Taking a first variation of the energy per unit mass (where we write  $r_o(t) = |\vec{x}_o(t)|$  and  $\mu = GM_{\oplus}$ ),

$$E = \frac{1}{2}\vec{v}_o(t)^2 - \frac{\mu}{r_o(t)}$$
(A2)

we get

$$\begin{split} \delta E(t) &= \int_{-\infty}^t du \, \frac{d\vec{x}_o(u)}{du} \cdot \delta \vec{F}(u) \\ &= &\delta \vec{v}_o(t) \cdot \vec{v}_o(t) + \frac{\mu \delta \vec{x}_o(t) \cdot \vec{x}_o(t)}{r_o(t)^3} \quad . \end{split}$$

(A3)

This formula gives the relation between the cumulative energy anomaly at time t, and the position and velocity anomalies of the orbit  $\delta \vec{x}_o(t)$  and  $\delta \vec{v}_o(t)$  at time t. At time  $t = \infty$ , the potential energy contribution vanishes, giving a formula relating the work integral taken from  $t = -\infty$  to  $t = \infty$ to the asymptotic along-track velocity anomaly  $\delta V_{\infty}$ , which as this derivation makes clear is an asymptotic flyby energy anomaly.

In addition to the energy, a Kepler orbit has conserved angular momentum vector per unit mass  $\vec{L}$ ,

$$\vec{L} = \vec{x}_o(t) \times \vec{v}_o(t) \quad , \tag{A4}$$

and conserved Laplace–Runge–Lenz vector per unit mass squared  $\vec{A}$ ,

$$\vec{A} = \vec{v}_o(t) \times \vec{L} - \frac{\mu \vec{x}_o(t)}{r_o(t)} \quad . \tag{A5}$$

Taking the time derivatives of these quantities, substituting the perturbed equation of motion

$$\frac{d\vec{v}_o(t)}{dt} = -\frac{\mu\vec{x}_o(t)}{r_o(t)^3} + \delta\vec{F}(t) \quad , \tag{A6}$$

and then integrating with respect to time, and equating these to first variations of the conserved quantities, we get formulas

$$\delta \vec{L}(t) = \int_{-\infty}^{t} du \, \vec{x}_o(u) \times \delta \vec{F}(u)$$
$$= \delta \vec{x}_o(t) \times \vec{v}_o(t) + \vec{x}_o(t) \times \delta \vec{v}_o(t) \quad , \tag{A7}$$

and

$$\begin{split} \delta \vec{A}(t) &= \int_{-\infty}^{t} du [2\delta \vec{F}(u) \cdot \vec{v}_{o}(u) \vec{x}_{o}(u) - \delta \vec{F}(u) \cdot \vec{x}_{o}(u) \vec{v}_{o}(u) - \vec{x}_{o}(u) \cdot \vec{v}_{o}(u) \delta \vec{F}(u)] \\ &= 2\vec{v}_{o}(t) \cdot \delta \vec{v}_{o}(t) \vec{x}_{o}(t) + \vec{v}_{o}(t)^{2} \delta \vec{x}_{o}(t) - \delta \vec{v}_{o}(t) \cdot \vec{x}_{o}(t) \vec{v}_{o}(t) - \vec{v}_{o}(t) \cdot \delta \vec{x}_{o}(t) \vec{v}_{o}(t) \\ &- \vec{v}_{o}(t) \cdot \vec{x}_{o}(t) \delta \vec{v}_{o}(t) - \frac{\mu \delta \vec{x}_{o}(t)}{r_{o}(t)} + \frac{\mu \vec{x}_{o}(t) \vec{x}_{o}(t) \cdot \delta \vec{x}_{o}(t)}{r_{o}(t)^{3}} \end{split}$$
(A8)

Setting  $t = \infty$  in these formulas gives, in terms of integrals over the unperturbed orbit of the force perturbation  $\delta \vec{F}$ , an expression for the asymptotic orbit orientation perturbations  $\delta \vec{L}(\infty)$  and  $\delta \vec{A}(\infty)$ . These in turn can be calculated using the above formulas from the observed asymptotic perturbations  $\delta \vec{x}_o(\infty)$  and  $\delta \vec{v}_o(\infty)$  obtained from tracking the flyby position and velocity,

$$\delta \vec{L}(\infty) = \delta \vec{x}_o(\infty) \times \vec{v}_o(\infty) + \vec{x}_o(t\infty) \times \delta \vec{v}_o(\infty) \quad , \tag{A9}$$

and

$$\delta \vec{A}(\infty) = 2\vec{v}_o(\infty) \cdot \delta \vec{v}_o(\infty) \vec{x}_o(\infty) + \vec{v}_o(\infty)^2 \delta \vec{x}_o(\infty) - \delta \vec{v}_o(\infty) \cdot \vec{x}_o(\infty) \vec{v}_o(\infty) - \vec{v}_o(\infty) \cdot \delta \vec{x}_o(\infty) \vec{v}_o(\infty) - \vec{v}_o(\infty) \cdot \vec{x}_o(\infty) \delta \vec{v}_o(\infty)$$
(A10)

As a point of consistency, we note that the same values of  $\delta \vec{L}(\infty)$  and  $\delta \vec{A}(\infty)$  are obtained irrespective of where on the asymptotic outgoing trajectory these formulas are evaluated. If after a first evaluation, they are then evaluated at a time T later on, the quantities  $\vec{x}_o(\infty)$  and  $\delta \vec{x}_o(\infty)$  are augmented respectively by  $\vec{v}_o(\infty)T$  and  $\delta \vec{v}_o(\infty)T$ . One can then check that the additions proportional to T cancel out of the equations for  $\delta \vec{L}(\infty)$  and  $\delta \vec{A}(\infty)$ .

#### Appendix B: Temperature change arising from velocity fluctuations

In [1] we considered the velocity change when a spacecraft nucleon of mass  $m_1 \simeq 1$ GeV and initial velocity  $\vec{u}_1$  scatters from a dark matter particle of mass  $m_2$  and initial velocity  $\vec{u}_2$ , into an outgoing nucleon of mass  $m_1$  and velocity  $\vec{v}_1$ , and an outgoing secondary dark matter particle of mass  $m'_2 = m_2 - \Delta m$  and velocity  $\vec{v}_2$ . (In the elastic scattering case, one has  $m'_2 = m_2$  and  $\Delta m = 0$ .) Under the assumption that both initial particles are nonrelativistic, so that  $|\vec{u}_1| \ll$  $c, |\vec{u}_2| \ll c$ , a straightforward calculation shows that the outgoing nucleon velocity is given by

$$\vec{v}_1 = \frac{m_1 \vec{u}_1 + m_2 \vec{u}_2}{m_1 + m'_2} + w \hat{v}_{\text{out}} \quad . \tag{B1}$$

Here w > 0 is given<sup>2</sup> by taking the square root of

$$w^{2} = \frac{m_{2}m_{2}'}{(m_{1} + m_{2})(m_{1} + m_{2}')}(\vec{u}_{1} - \vec{u}_{2})^{2} + \frac{\Delta m \ m_{2}'}{m_{1}(m_{1} + m_{2}')} \Big[2c^{2} - \frac{(m_{1}\vec{u}_{1} + m_{2}\vec{u}_{2})^{2}}{(m_{1} + m_{2})(m_{1} + m_{2}')}\Big] \quad , \quad (B2)$$

and  $\hat{v}_{out}$  is a kinematically free unit vector. Denoting by  $\theta$  the angle between  $\hat{v}_{out}$  and the entrance channel center of mass nucleon velocity  $\vec{u}_1 - (m_1\vec{u}_1 + m_2\vec{u}_2)/(m_1 + m_2) = m_2(\vec{u}_1 - \vec{u}_2)/(m_1 + m_2)$ , and assuming that the center of mass scattering amplitude is a function  $f(\theta)$  only of this polar angle, the average over scattering angles of the outgoing nucleon velocity is given by

$$\langle \vec{v}_1 \rangle = \frac{m_1 \vec{u}_1 + m_2 \vec{u}_2}{m_1 + m_2'} + w \langle \cos \theta \rangle \frac{\vec{u}_1 - \vec{u}_2}{|\vec{u}_1 - \vec{u}_2|} \quad , \tag{B3}$$

<sup>&</sup>lt;sup>2</sup> The notation t was used in [1] for what we here term w; the change in notation avoids confusion with use of t for time.

with  $\langle \cos \theta \rangle$  given by

$$\langle \cos \theta \rangle = \frac{\int_0^{\pi} d\theta \sin \theta \cos \theta |f(\theta)|^2}{\int_0^{\pi} d\theta \sin \theta |f(\theta)|^2} \quad . \tag{B4}$$

Subtracting  $\vec{u}_1$  from Eq. (B3) gives the formula for the average velocity change used in [1] and [2] to calculate the flyby velocity change,

$$\langle \delta \vec{v}_1 \rangle = \frac{m_2 \vec{u}_2 - m'_2 \vec{u}_1}{m_1 + m'_2} + w \langle \cos \theta \rangle \frac{\vec{u}_1 - \vec{u}_2}{|\vec{u}_1 - \vec{u}_2|} \quad . \tag{B5}$$

However, in addition to contributing to an average change in the outgoing nucleon velocity, dark matter scattering will give rise to fluctuations in this velocity, which have a mean square magnitude given by

$$\langle (\vec{v}_1 - \langle \vec{v}_1 \rangle)^2 \rangle = w^2 \langle \left( \hat{v}_{\text{out}} - \langle \cos \theta \rangle \frac{\vec{u}_1 - \vec{u}_2}{|\vec{u}_1 - \vec{u}_2|} \right)^2 \rangle = w^2 (1 - \langle \cos \theta \rangle^2) \quad . \tag{B6}$$

This fluctuating velocity leads to an average temperature increase of the nucleon, per single scattering, of order

$$\langle \delta T \rangle \sim \frac{2}{3} \frac{m_1}{2k_B} \langle (\vec{v}_1 - \langle \vec{v}_1 \rangle)^2 \rangle = \frac{m_1}{3k_B} w^2 (1 - \langle \cos \theta \rangle^2) \quad , \tag{B7}$$

with  $k_B$  the Boltzmann constant. In analogy with the treatment of the velocity change  $\delta \vec{v}_1$  in [1], to calculate dT/dt, the time rate of change of temperature of the spacecraft resulting from dark matter scatters, one multiplies the temperature change in a single scatter  $\langle \delta T \rangle$  by the number of scatters per unit time. This latter is given by the flux  $|\vec{u}_1 - \vec{u}_2|$ , times the scattering cross section  $\sigma$ , times the dark matter spatial and velocity distribution  $\rho(\vec{x}, \vec{u}_2)$ . Integrating out the dark matter velocity, one thus gets for dT/dt at the point  $\vec{x}(t)$  on the spacecraft trajectory with velocity  $\vec{u}_1 = d\vec{x}(t)/dt$ ,

$$dT/dt = \int d^3 u_2 \langle \delta T \rangle |\vec{u}_1 - \vec{u}_2| \sigma \rho \left(\vec{x}, \vec{u}_2\right) \quad . \tag{B8}$$

Integrating from  $t_i$  to  $t_f$  we get for the temperature change resulting from dark matter collisions over the corresponding interval of the spacecraft trajectory,

$$T_f - T_i = \int_{t_i}^{t_f} dt \int d^3 u_2 \langle \delta T \rangle |\vec{u}_1 - \vec{u}_2| \sigma \rho(\vec{x}, \vec{u}_2) \quad .$$
(B9)

In the elastic scattering case, with  $\Delta m = 0$ ,  $m'_2 = m_2$ , the formula of Eq. (B2) simplifies to

$$w^{2} = \left(\frac{m_{2}}{m_{1} + m_{2}}\right)^{2} (\vec{u}_{1} - \vec{u}_{2})^{2} \quad . \tag{B10}$$

In the inelastic case, as long as  $\Delta m/m_2 >> |\vec{u}_1 - \vec{u}_2|^2/c^2$ , Eq. (B2) is well approximated by

$$w^2 \simeq \left(\frac{2\Delta m \ m'_2}{m_1(m_1 + m'_2)}\right) c^2$$
 (B11)

Since  $\vec{u}_1$  and  $\vec{u}_2$  are typically of order 10 km s<sup>-1</sup>, the temperature change in the inelastic case, per unit scattering cross section times angular factors, is larger than that in the elastic case by a factor  $\sim c^2/|\vec{u}_1|^2 \sim 10^9$ , and the restriction on  $\Delta m$  is the weak condition  $\Delta m/m_2 >> 10^{-9}$ .

We proceed now to estimate Eq. (B9) by using Eqs. (B7), (B10), and (B11), and making the approximations that the dark matter mass  $m_2$  is much smaller than the nucleon mass  $m_1$ , and that  $\langle \cos \theta \rangle^2$  in Eq. (B7) can be neglected relative to 1. In the elastic case, Eq. (4) of [1] tells us that the magnitude of the velocity change in a single collision is of order

$$|\langle \delta \vec{v}_1 \rangle| \sim \frac{m_2}{m_1} |\vec{u}_1 - \vec{u}_2|$$
 (B12)

Taking the ratio of the single collision temperature change to the single collision velocity change, and multiplying by the flyby total velocity change  $\sim 10^{-6} |\vec{u}_1|$ , we get as an estimate of the total temperature change

$$T_f - T_i \sim \frac{\delta T}{|\langle \delta \vec{v}_1 \rangle|} 10^{-6} |\vec{u}_1| \sim 10^{-6} \frac{m_2}{2k_B} |\vec{u}_1| |\vec{u}_1 - \vec{u}_2| \sim 0.6 \times 10^{-5} \,\text{eK}\left(\frac{m_2 c^2}{\text{MeV}}\right) \quad , \tag{B13}$$

in agreement with [1].

In the inelastic case, we must take into account the kinematic structure of an exothermic inelastic differential cross section. In the inelastic case, Eq. (5) of [1] tells us that the magnitude of the velocity change in a single collision is of order

$$|\langle \delta \vec{v}_1 \rangle| \sim \frac{\sqrt{2\Delta m \, m_2'}}{m_1} c |\langle \cos \theta \rangle| \quad . \tag{B14}$$

Writing the inelastic differential cross section near threshold in the form

$$\frac{d\sigma}{d\Omega} = \frac{A_{\text{inel}}}{4\pi} k^{-1} + B_{\text{inel}} \frac{3}{4\pi} \cos\theta + \dots, \tag{B15}$$

we have

$$\sigma \simeq A_{\text{inel}} k^{-1}$$
 ,  
 $\langle \cos \theta \rangle \simeq B_{\text{inel}} / (A_{\text{inel}} k^{-1})$  , (B16)

with k the entrance channel momentum

$$k = \frac{m_1 m_2}{m_1 + m_2} |\vec{u}_1 - \vec{u}_2| \simeq m_2 |\vec{u}_1 - \vec{u}_2| \quad . \tag{B17}$$

Again taking the ratio of the single collision temperature change to the single collision velocity change, and multiplying by the flyby total velocity change  $\sim 10^{-6} |\vec{u}_1|$ , with  $|\vec{u}_1| \sim 10$  km/s, we get as an estimate of the total temperature change in the inelastic case

$$T_f - T_i \sim \frac{\delta T}{|\langle \delta \vec{v}_1 \rangle|} 10^{-6} |\vec{u}_1| \sim \frac{10^{-6}}{3k_B} \frac{1}{|\langle \cos \theta \rangle|} \frac{|\vec{u}_1|}{c} \sqrt{\Delta m m_2'} c^2 \sim \frac{0.13^{\circ} \text{K}}{|\langle \cos \theta \rangle|} \frac{\sqrt{\Delta m m_2'} c^2}{\text{MeV}} \quad .$$
(B18)

So we see that the exothermic inelastic scattering temperature rise is substantially bigger than that from elastic scattering, as already anticipated in the remarks following Eq. (B11) above. In particular, for the temperature change to be bounded, say, by 10°K, Eq. (B18) implies that

$$\sqrt{\Delta m m_2'} c^2 < 77 |\langle \cos \theta \rangle | \text{MeV} \quad ,$$
 (B19)

which is compatible with  $\sqrt{\Delta m m'_2}$  in the MeV range. We note however, that if  $\Delta m/m_2$  were much smaller than unity, then the dark matter mass  $m_2$  could be much larger than an MeV.

- [1] S. L. Adler, Phys. Rev. D **79**, 023505 (2009).
- [2] S. L. Adler, "Modeling the flyby anomalies with dark matter scattering", in H. Fritzsch and K. K. Phua, eds., Proceedings of the Conference in Honour of Murray Gell-Mann's 80th Birthday, World Scientific (2011), and in a more expanded version, arXiv:0908.2412.
- [3] S. L. Adler, J. Phys. A:Math Theor. 41 (2008) 412002.
- [4] S. L. Adler, "Spacecraft calorimetry as a test of the dark matter scattering model for flyby anomalies", arXiv:0910.1564. Version 1 of this posting was submitted as a white paper to the NAS decadal review on biological and physical sciences in space.
- [5] J. D. Anderson, J. K. Campbell, J. E. Ekelund, J. Ellis, and J. F. Jordan, Phys. Rev. Lett. 100, 091102 (2008).
- [6] J. D. Anderson and J. K. Campbell, private email communications (2011).

TABLE IX: Change  $\delta a/a$  for a circular orbit in a year, versus orbit radius and earth orbit polar angle. The first column is the orbit radius in km, with the remaining columns giving the annual  $\delta a/a$  as a function of the earth polar axis angle I listed at the top of the table. For I = 0, the orbits circulate in the same direction as the earth's rotation, and for I = 180 the orbits circulate in the opposite sense as the earth's rotation. For circular orbits, the results are independent of the earth axis azimuthal angle  $\alpha$ .

radius	0.0	22.5	45.0	67.5	90.0	112.5	135.0	157.5	180.0
6878.	0.16E + 00	0.21E + 00	0.73E-01	0.44E-01	0.29E-01	0.20E-01	0.12E-01	0.70E-02	0.51 E- 02
7378.	0.15E + 00	0.20E + 00	0.71E-01	0.42E-01	0.28E-01	0.19E-01	0.12E-01	0.67 E-02	0.47 E-02
7878.	$0.13E{+}00$	0.18E + 00	0.61E-01	0.37 E-01	0.24E-01	0.16E-01	0.10E-01	0.56E-02	0.31E-02
8378.	0.10E + 00	0.14E + 00	0.47E-01	0.28E-01	0.19E-01	0.12E-01	0.77 E-02	0.38E-02	-0.13E-02
8878.	0.70E-01	0.93E-01	0.32E-01	0.19E-01	0.13E-01	0.81E-02	0.44E-02	0.67 E- 03	-0.14E-01
9378.	0.43E-01	0.57 E-01	0.20E-01	0.11E-01	0.69E-02	0.36E-02	0.20E-03	-0.52E-02	-0.46E-01
9878.	0.24E-01	0.31E-01	0.10E-01	0.52E-02	0.18E-02	-0.15E-02	-0.61E-02	-0.17E-01	-0.12E+00
10378.	0.12E-01	0.15E-01	0.41E-02	0.42E-03	-0.32E-02	-0.79E-02	-0.16E-01	-0.37E-01	-0.25E+00
10878.	0.50E-02	0.61 E- 02	0.23E-03	-0.35E-02	-0.85E-02	-0.16E-01	-0.29E-01	-0.65E-01	-0.44E+00
11378.	0.19E-02	0.18E-02	-0.22E-02	-0.67E-02	-0.14E-01	-0.24E-01	-0.43E-01	-0.97E-01	-0.65E+00
11878.	0.65 E- 03	-0.71E-04	-0.35E-02	-0.88E-02	-0.17E-01	-0.30E-01	-0.54E-01	-0.12E+00	-0.80E+00
12378.	0.18E-03	-0.73E-03	-0.39E-02	-0.93E-02	-0.18E-01	-0.31E-01	-0.56E-01	-0.12E+00	-0.84E+00
12878.	0.36E-04	-0.80E-03	-0.35E-02	-0.81E-02	-0.16E-01	-0.27E-01	-0.49E-01	-0.11E+00	-0.73E+00
13378.	-0.10E-05	-0.62E-03	-0.25E-02	-0.60E-02	-0.11E-01	-0.20E-01	-0.36E-01	-0.80E-01	-0.53E+00
13878.	-0.61E-05	-0.39E-03	-0.16E-02	-0.37E-02	-0.70E-02	-0.12E-01	-0.22E-01	-0.49E-01	-0.33E+00
14378.	-0.41E-05	-0.20E-03	-0.80E-03	-0.19E-02	-0.36E-02	-0.63E-02	-0.11E-01	-0.25E-01	-0.17E+00
14878.	-0.19E-05	-0.87E-04	-0.35E-03	-0.81E-03	-0.16E-02	-0.27E-02	-0.49E-02	-0.11E-01	-0.73E-01
15378.	-0.71E-06	-0.31E-04	-0.13E-03	-0.29E-03	-0.56E-03	-0.98E-03	-0.18E-02	-0.39E-02	-0.26E-01
15878.	-0.22E-06	-0.95E-05	-0.38E-04	-0.89E-04	-0.17E-03	-0.30E-03	-0.53E-03	-0.12E-02	-0.80E-02
16378.	-0.55E-07	-0.24E-05	-0.96E-05	-0.22E-04	-0.43E-04	-0.75E-04	-0.13E-03	-0.30E-03	-0.20E-02
16878.	-0.12E-07	-0.51E-06	-0.20E-05	-0.48E-05	-0.91E-05	-0.16E-04	-0.29E-04	-0.64E-04	-0.43E-03
17378.	-0.21E-08	-0.91E-07	-0.36E-06	-0.85E-06	-0.16E-05	-0.28E-05	-0.51E-05	-0.11E-04	-0.76E-04
17878.	-0.31E-09	-0.14E-07	-0.54E-07	-0.13E-06	-0.24E-06	-0.42E-06	-0.75E-06	-0.17E-05	-0.11E-04
18378.	-0.39E-10	-0.17E-08	-0.67E-08	-0.16E-07	-0.30E-07	-0.52E-07	-0.94E-07	-0.21E-06	-0.14E-05
18878.	-0.40E-11	-0.18E-09	-0.70E-09	-0.16E-08	-0.31E-08	-0.55E-08	-0.98E-08	-0.22E-07	-0.15E-06
19378.	-0.35E-12	-0.15E-10	-0.61E-10	-0.14E-09	-0.27E-09	-0.48E-09	-0.85E-09	-0.19E-08	-0.13E-07
19878.	-0.26E-13	-0.11E-11	-0.44E-11	-0.10E-10	-0.20E-10	-0.35E-10	-0.62E-10	-0.14E-09	-0.93E-09
20378.	-0.16E-14	-0.68E-13	-0.27E-12	-0.63E-12	-0.12E-11	-0.21E-11	-0.38E-11	-0.85E-11	-0.57E-10

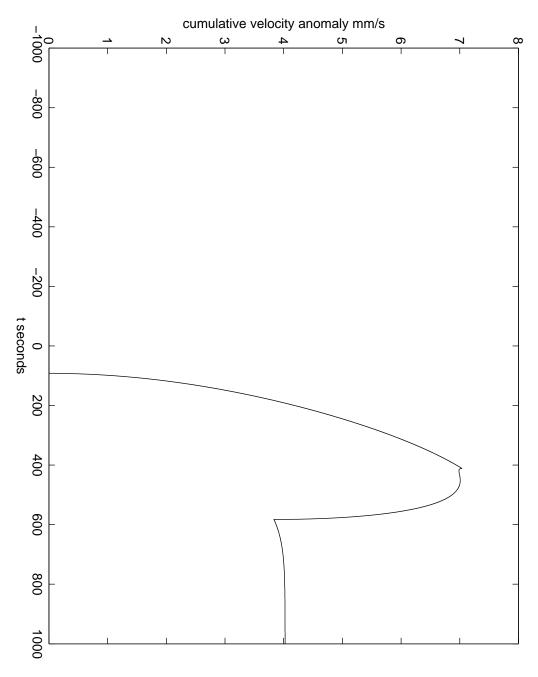


FIG. 1: GLL-I cumulative asymptotic velocity anomaly  $\delta V_\infty$  in  ${\rm mm}/s$ 

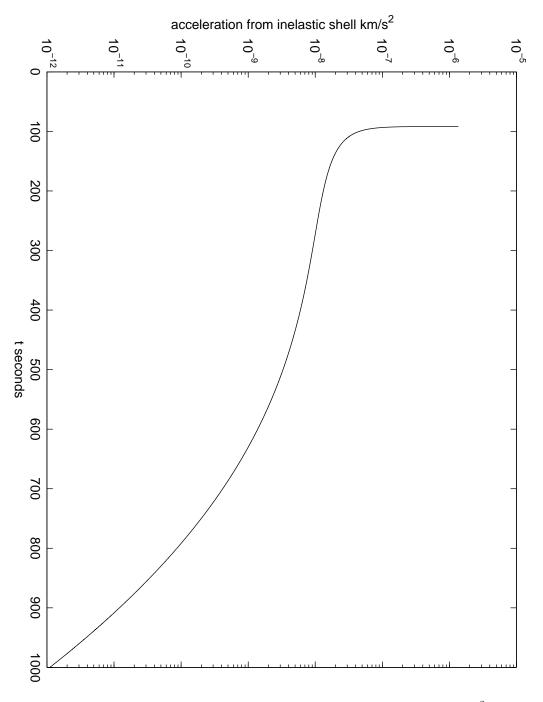


FIG. 2: GLL-I downtrack acceleration from inelastic shell  $\rm km/s^2$ 

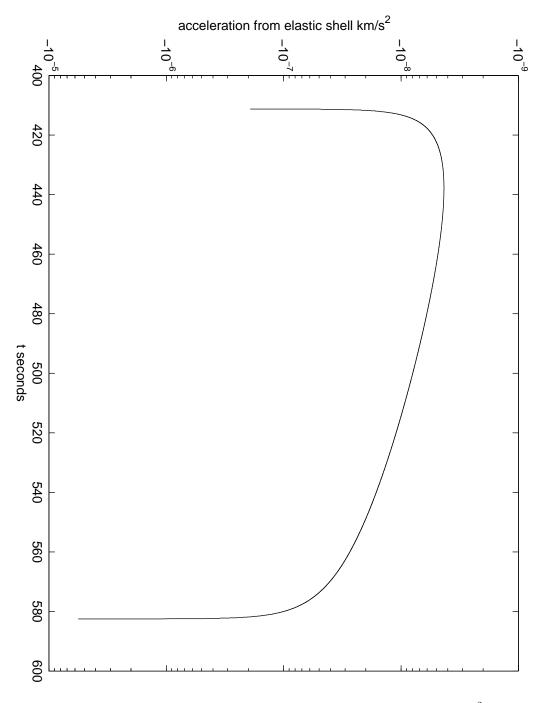


FIG. 3: GLL-I downtrack acceleration from elastic shell  $km/s^2$ 

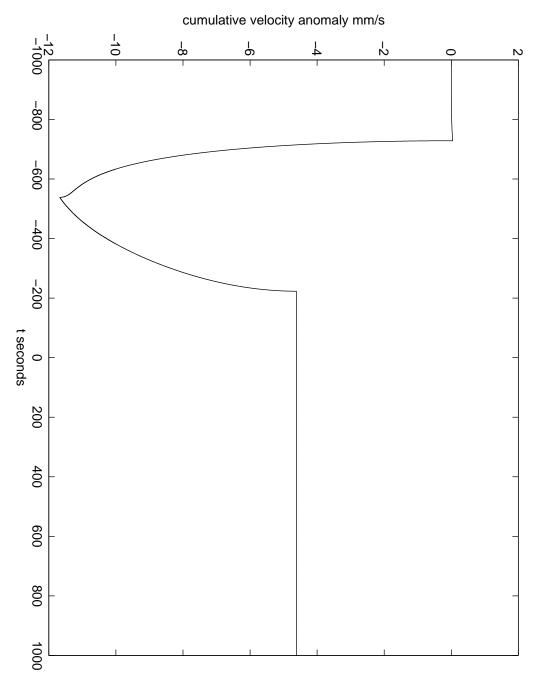


FIG. 4: GLL-II cumulative asymptotic velocity anomaly  $\delta V_\infty$  in mm/s

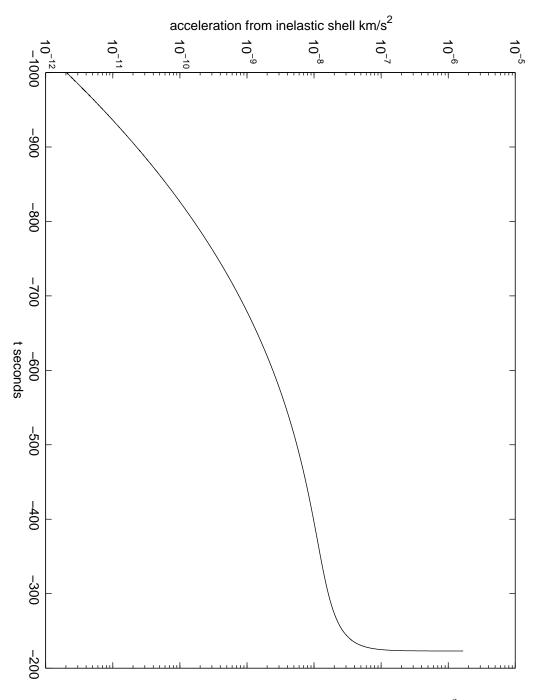


FIG. 5: GLL-II downtrack acceleration from inelastic shell  $\rm km/s^2$ 

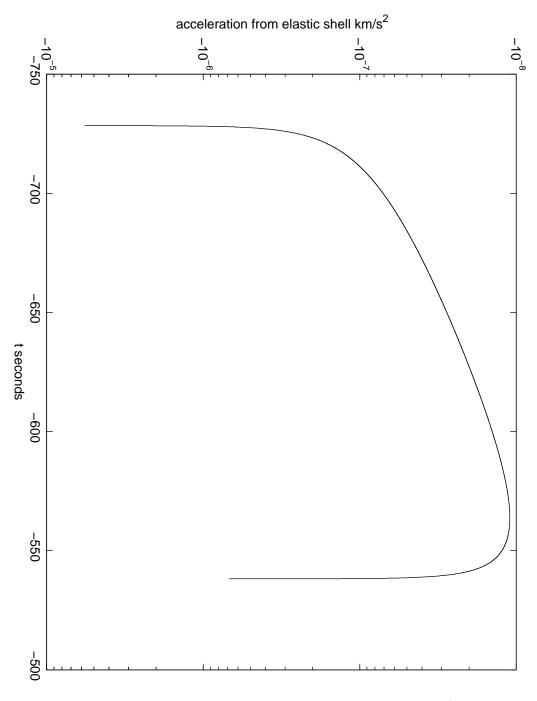


FIG. 6: GLL-II downtrack acceleration from elastic shell  $\rm km/s^2$ 

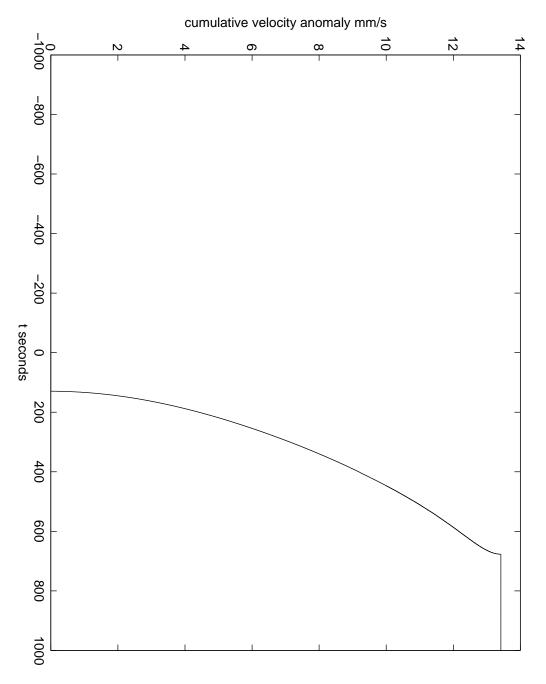


FIG. 7: NEAR cumulative asymptotic velocity anomaly  $\delta V_\infty$  in mm/s

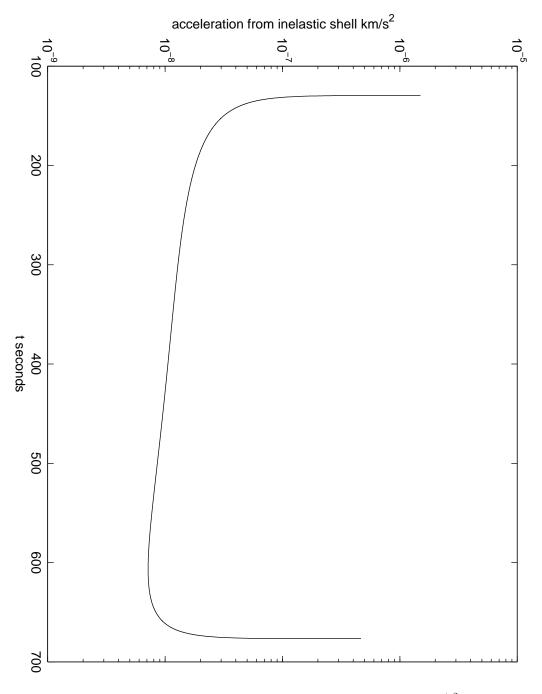


FIG. 8: NEAR downtrack acceleration from inelastic shell  $\rm km/s^2$ 

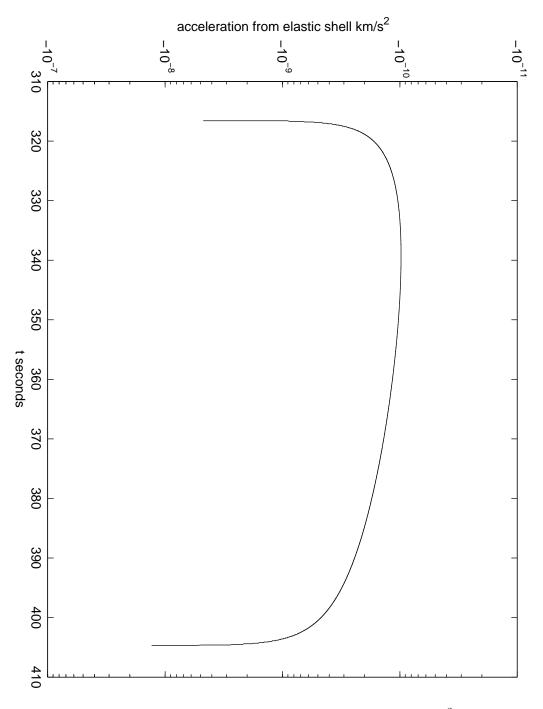
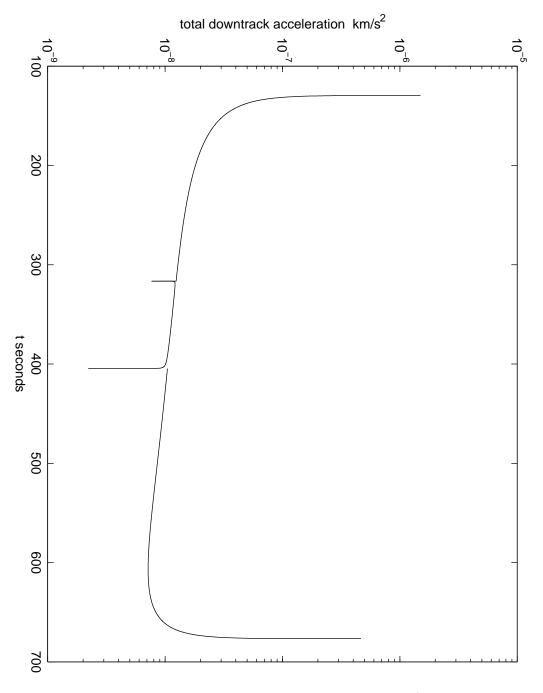
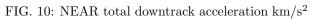


FIG. 9: NEAR downtrack acceleration from elastic shell  $\rm km/s^2$ 





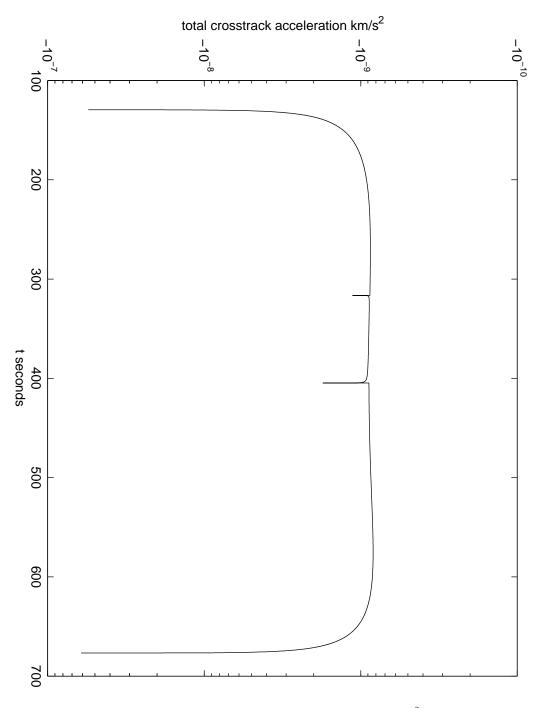
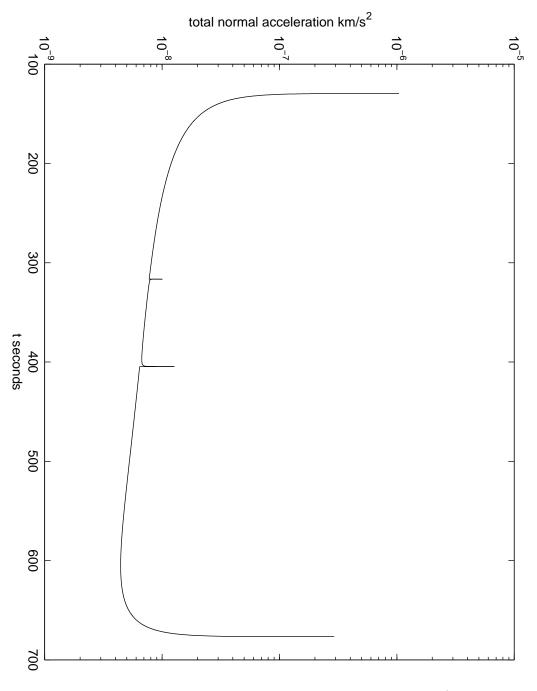
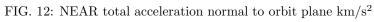


FIG. 11: NEAR total crosstrack acceleration  $\rm km/s^2$ 





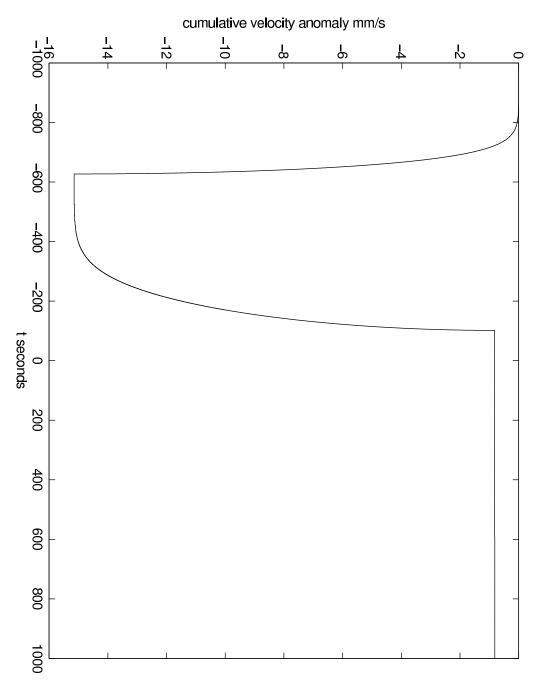


FIG. 13: Cassini cumulative asymptotic velocity anomaly  $\delta V_\infty$  in mm/s

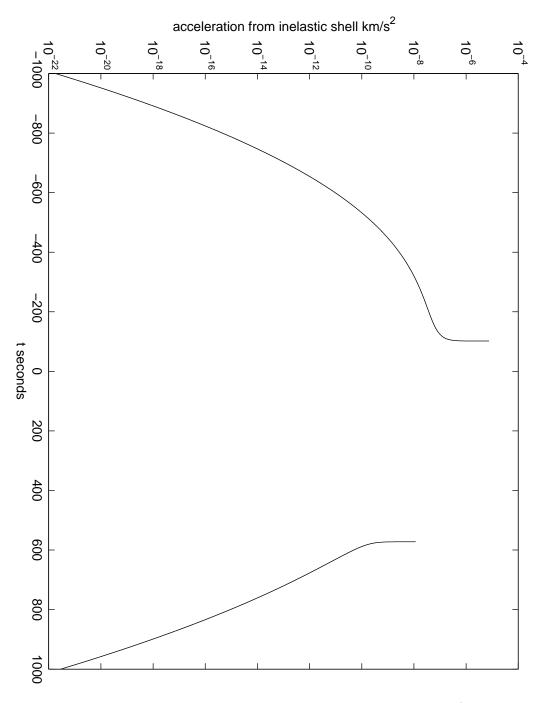


FIG. 14: Cassini downtrack acceleration from inelastic shell  $\rm km/s^2$ 

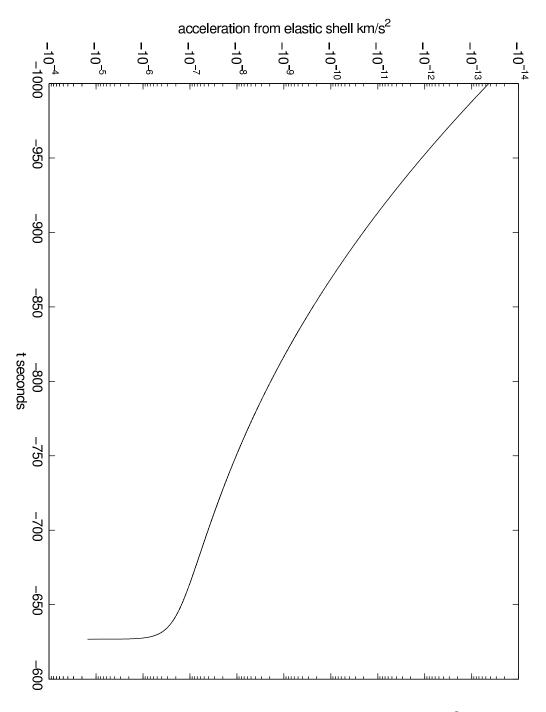


FIG. 15: Cassini downtrack acceleration from elastic shell  $\rm km/s^2$ 

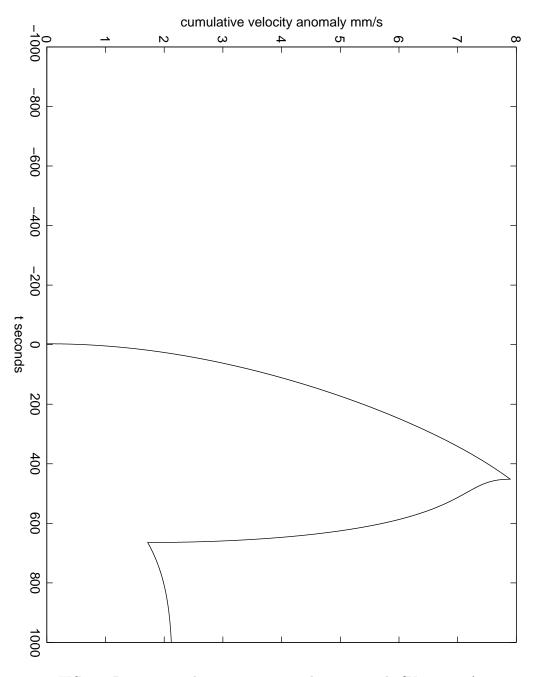


FIG. 16: Rosetta cumulative asymptotic velocity anomaly  $\delta V_\infty$  in mm/s

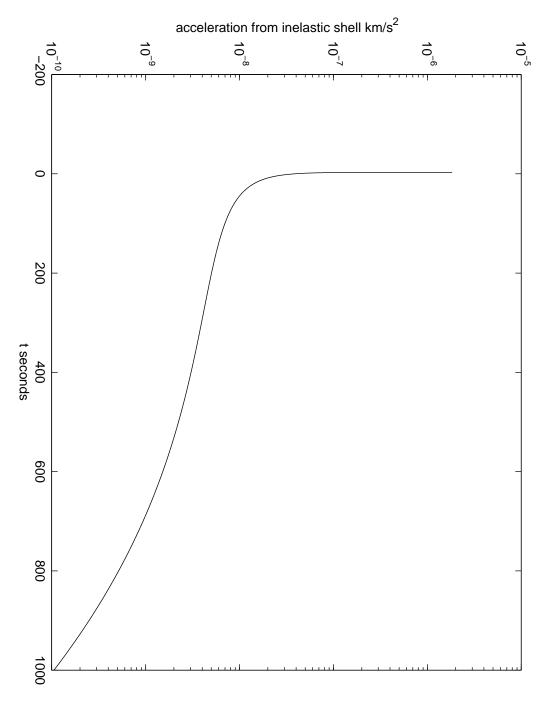


FIG. 17: Rosetta downtrack acceleration from inelastic shell  $\rm km/s^2$ 

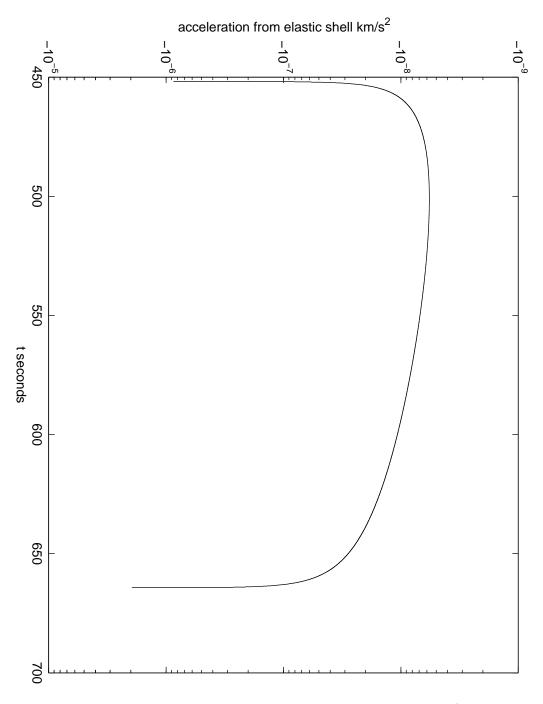


FIG. 18: Rosetta downtrack acceleration from elastic shell  $\rm km/s^2$ 

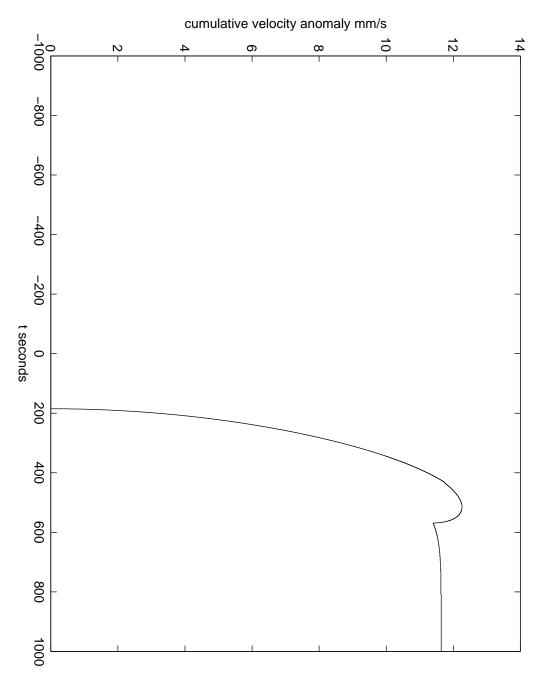


FIG. 19: Juno cumulative asymptotic velocity anomaly  $\delta V_\infty$  in mm/s

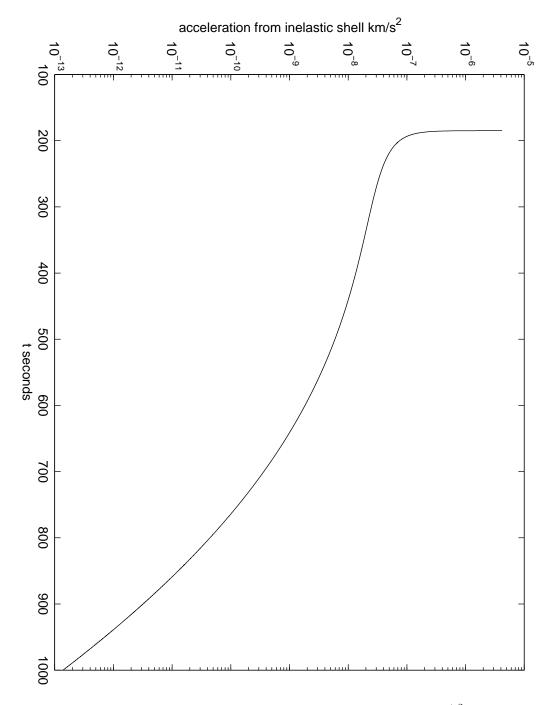


FIG. 20: Juno downtrack acceleration from inelastic shell  $\rm km/s^2$ 

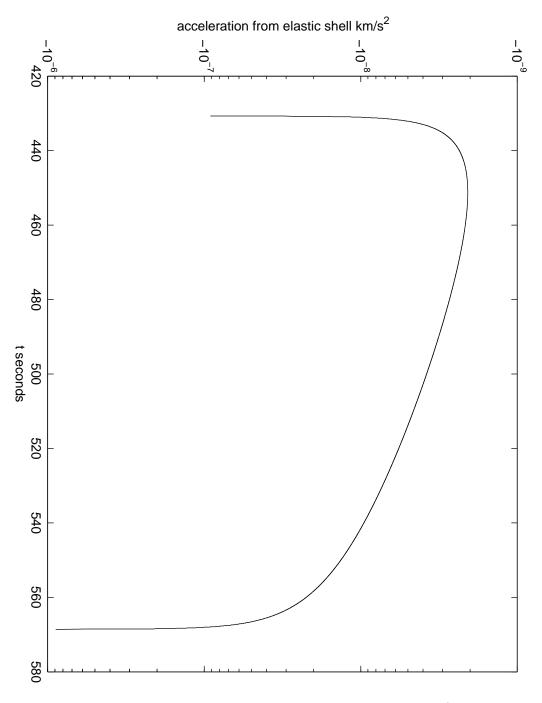


FIG. 21: Juno downtrack acceleration from elastic shell  $\rm km/s^2$