Production of ²⁶Al in stellar hydrogen-burning environments: spectroscopic properties of states in ²⁷Si

A. Parikh^{1,2,3,4*}, K. Wimmer^{3,4,5,†}, T. Faestermann^{3,4}, R. Hertenberger^{4,6}, H.-F. Wirth^{4,6}, A. A. Chen^{7,8}, J. A. Clark⁹, C. M. Deibel^{9,10,‡}, C. Herlitzius^{3,4}, R. Krücken^{3,4,§}, D. Seiler^{3,4}, K. Setoodehnia⁷, K. Straub^{3,4,¶}, C. Wrede^{11,†}

- ¹ Departament de Física i Enginyeria Nuclear, Universitat Politècnica de Catalunya, E-08036 Barcelona, Spain
- ² Institut d'Estudis Espacials de Catalunya, E-08034 Barcelona, Spain
- ³ Physik Department E12, Technische Universität München, D-85748 Garching, Germany
- ⁴ Maier-Leibnitz-Laboratorium der Münchner Universitäten (MLL), D-85748 Garching, Germany
- ⁵ National Superconducting Cyclotron Laboratory, Michigan State University, East Lansing, MI 48824, USA
- ⁶ Fakultät für Physik, Ludwig-Maximilians-Universität München, D-85748 Garching, Germany
- ⁷ Department of Physics and Astronomy, McMaster University, Hamilton, ON L8S 4M1, Canada
- 8 Excellence Cluster Universe, Technische Universität München, D-85748 Garching, Germany
- ⁹ Physics Division, Argonne National Laboratory, Argonne, IL 60439, USA

_

^{*} email: anuj.r.parikh@upc.edu

 $[\]dagger$ Present address: National Superconducting Cyclotron Laboratory, Michigan State University, East Lansing, MI 48824, USA

[‡] Present address: Department of Physics and Astronomy, Louisiana State University, Baton Rouge, LA 70803, USA

[§] Present address: TRIUMF, Vancouver, BC, V6T 2A3, Canada

[¶] Present address: Istituto Nazionale di Fisica Nucleare, I-56127 Pisa, Italy

2

¹⁰ Joint Institute for Nuclear Astrophysics, Michigan State University, East Lansing, MI

48824, USA

¹¹ Department of Physics, University of Washington, Seattle, WA 98195, USA

Version: 8 December 2011

ABSTRACT

Model predictions of the amount of the radioisotope ²⁶Al produced in hydrogen-burning

environments require reliable estimates of the thermonuclear rates for the ^{26g}Al(p,γ)²⁷Si and

 $^{26\text{m}}$ Al $(p,\gamma)^{27}$ Si reactions. These rates depend upon the spectroscopic properties of states in

 27 Si within about 1 MeV of the 26g Al+p threshold ($S_p = 7463$ keV). We have studied the

²⁸Si(³He,α)²⁷Si reaction at 25 MeV using a high-resolution quadrupole-dipole-dipole

magnetic spectrograph. For the first time with a transfer reaction, we have constrained J^{π}

values for states in 27 Si over $E_x = 7.0 - 8.1$ MeV through angular distribution measurements.

Aside from a few important cases, we generally confirm the energies and spin-parity

assignments reported in a recent y-ray spectroscopy study. The magnitudes of neutron

spectroscopic factors determined from shell-model calculations are in reasonable agreement

with our experimental values extracted using this reaction.

PACS: 21.10.Hw, 26.20.Cd, 25.55.Hp, 27.30.+t

I. INTRODUCTION

Radioactive nuclei produced in various astrophysical phenomena may β -decay to daughter

nuclei in excited states, which subsequently de-excite through the emission of characteristic

y-rays. The high penetrating power of y-rays permits direct translation of these observables

into abundances of the mother nuclei, which can then be used to constrain and test

nucleosynthesis predictions from stellar models. Obtaining absolute abundances using measurements from elsewhere in the electromagnetic spectrum generally requires additional, possibly speculative assumptions regarding the environments (e.g., stellar atmospheres) under consideration; moreover, such observations generally only provide elemental (as opposed to isotopic) abundances. Since the 1.809 MeV β-delayed y-ray line from the decay of the ground-state of ²⁶Al ($t_{1/2} = 7.2 \times 10^5 \text{ y}$, $J^{\pi} = 5^+$) is the most thoroughly examined case [1-7], its intensity and distribution within the Galaxy provides one of the most robust constraints on nucleosynthesis predictions from theoretical models. Reproducing the inferred abundance of 26 Al in the Galaxy (2.7 ± 0.7 M $_{\odot}$ [7]) with a single model (or several models accounting for different nucleosynthesis sites) could have far-reaching consequences. For example, ²⁶Al is inferred to have been present in the early solar system to the level of ²⁶Al/²⁷Al $\sim 5 \times 10^{-5}$ (from meteoritic inclusions, see e.g., [8]) and the energy released by its decay was partially responsible for the melting and differentiation of planetesimals (see e.g., [9,10]), the first large bodies to form in the solar system. Planetesimals may in turn have been the source of much of Earth's water [11, 12], so the habitability of our planet could be directly linked to the stellar nucleosynthesis of ²⁶Al.

Radioisotopes such as 26 Al and 60 Fe are long-lived relative to the recurrence timescales of events which create these isotopes. Complications in the interpretation of the γ -ray observations therefore arise because the detected intensities likely consist of the superposition of the emission from nuclei produced in different events, distributed in both time and space. For example, the 3D spatial distribution of the sources must be determined to explain the observed flux. Complications in the relevant nuclear physics behind the net production of 26 Al arise from the presence of an isomeric state in 26 Al at E_x = 228 keV ($t_{1/2}$ = 6.3 s, J^{π} = 0+). (Hereafter, the ground state of 26 Al will be denoted as 269 Al, the isomeric state as 26m Al, and the general nucleus as simply 26 Al.) 269 Al β -decays to the E_x = 1.809 and 2.938 MeV states in 26 Mg, leading to a 1.809 MeV γ -ray in 99.7% of all decays. The isomer, on the other hand, decays directly (100%) to the ground-state of 26 Mg without the emission of any γ -ray in 99.7% of all decays.

ray. Hence, one must distinguish between production and destruction of both 26g Al and 26m Al in astrophysical phenomena, particularly at temperatures T < 0.4 GK where thermal equilibrium between the ground and isomeric states is not assured [13 – 16].

Stellar winds from Asymptotic Giant Branch (AGB) and Wolf-Rayet (WR) stars, and ejection through core-collapse supernova and classical nova explosions have been suggested as mechanisms through which ²⁶Al may be distributed throughout the interstellar medium [4, 6, 16 – 22]. Each of these scenarios involves different characteristic temperatures over which ²⁶Al is most likely to be produced or destroyed. As a result, nuclear structure information for different nuclei, and over various excitation energies in these nuclei, is required to characterize all of the relevant thermonuclear reaction rates.

In hydrogen-burning environments, the 26 Al(p, γ) 27 Si reaction is the key pathway for the destruction of 26 Al. The winds of AGB and WR stars are thought to eject 26 Al produced through hydrogen-burning at temperatures between roughly 30-100 MK. In classical novae, 26 Al is produced only in explosions that involve an oxygen-neon white dwarf and achieve the highest temperatures, e.g., $T_{peak} \approx 0.2-0.4$ GK. These considerations imply the need to understand the nuclear structure of 27 Si in the energy range between the 26g Al+p threshold ($S_p = 7462.96(16)$ keV [23]) and roughly 1 MeV above this threshold to reliably evaluate the 26g Al(p, γ) 27 Si and 26m Al(p, γ) 27 Si rates in all of these environments. In particular, one requires the resonance energies E_R and (p, γ) resonance strengths for states in this energy range. Unknown resonance strengths may be estimated using indirect techniques, for example, using proton-transfer spectroscopic factors, proton and γ -decay branching ratios and J^{π} values – see e.g., Iliadis (2007) [24] for more details.

The 26 Al(p, γ) 27 Si reaction has been studied both directly and indirectly. Buchmann et al. (1984) [25] measured an excitation function using protons bombarding a 26g Al target, and found 7 resonances within $E_R = 270$ - 900 keV ($E_x = 7.74 - 8.36$ MeV). They also used the

thick-target method to find the strengths of these resonances. Schmalbrock et al. (1986) [26] used the ${}^{28}\text{Si}({}^{3}\text{He},\alpha){}^{27}\text{Si}$ reaction to determine the energies of 58 states from $E_x = 4.14 - 8.37$ MeV; 18 of these states had excitation energies greater than 7.46 MeV. These measurements were largely confirmed by Wang et al. (1989) [27], who studied both the ²⁷Al(³He,t)²⁷Si and ²⁸Si(³He,α)²⁷Si reactions. Both Schmalbrock et al. [26] and Wang et al. [27] attempted unsuccessfully to determine J^π values for proton-threshold states in ²⁷Si through the measurement of angular distributions for the ²⁸Si(³He,α)²⁷Si reaction. Contaminant alpha groups from (${}^{3}\text{He},\alpha$) reactions on carbon and oxygen were an issue in both studies; Wang et al. [27] nonetheless extracted angular distributions, but did not attempt to fit them. Vogelaar et al. (1996) [28] measured the ^{26g}Al(³He,d)²⁷Si reaction to constrain strengths for states at E_x = 7.59, 7.65, and 7.74 MeV through estimates of the respective proton-transfer spectroscopic factors. Ruiz et al. (2006) [29], through a direct study in inverse kinematics with a highintensity beam of ^{26g}Al, measured both the energy and strength of the key resonance for ^{26g}Al destruction in classical nova explosions ($E_R = 184 \text{ keV}$, $E_x = 7.65 \text{ MeV}$). Both the resonance energy and strength, however, were in minor disagreement with the previous unpublished direct study of Vogelaar (1989) [30] (but see section IV), and with the results from the transfer reaction studies of [26] and [27]. Deibel et al. (2009) [31] observed 53 states between $E_x = 8.14$ and 9.86 MeV through studies of the ²⁷Al(³He,t)²⁷Si and ²⁸Si(³He, α)²⁷Si reactions. They also observed proton decays from excited states in ^{27}Si between $E_x = 8.14$ – 8.98 MeV to the ground-, isomeric and second-excited states of ²⁶Al, and so were able to constrain the corresponding proton-branching ratios.

Outstanding nuclear physics issues for 26 Al destruction in AGB and WR stars and classical nova explosions included (a) 26g Al(p, γ) resonance strengths (or spectroscopic information) for states $E_x(^{27}$ Si) < 7.65 MeV; (b) the possible existence of the state at $E_x(^{27}$ Si) = 7.56 MeV (identified only in the studies of Wang et al. (1989) [27]); (c) the energy of the resonance at $E_x(^{27}$ Si) = 7.65 MeV, given the \approx 4 keV disagreement between the Ruiz et al. [29] study and the other studies [26, 27, 30]. Points (a) and (b) are of particular relevance for 26 Al

production in AGB and WR stars as they gave rise to uncertainties of ≈4 orders of magnitude in the 26g Al(p,y) 27 Si destruction rate over the temperatures involved [32], which, in turn, could affect ²⁶Al production in e.g., AGB stars by factors of ≈100 [33, 34]. Point (c) is of importance to precisely quantify ²⁶Al production in classical novae (expected to contribute less than 20% of the overall Galactic ²⁶Al abundance [22, 35]). The contribution to a thermonuclear rate of a narrow, isolated resonance depends linearly on the strength of the resonance and exponentially on the resonance energy E_R through a factor $\exp(-E_R/kT)$, where T is the temperature of interest and k is the Boltzmann constant. An uncertainty of 4 keV in E_R leads to an uncertainty of $\approx 20\%$ in the contribution of this resonance to the overall 26 gAl(p, γ) 27 Si rate at typical nova peak temperatures (over which this resonance dominates the reaction rate). This uncertainty is comparable to the uncertainties in measurements of the strength of this resonance [29, 30]. Moreover, a reduction in the 26g Al(p,y) 27 Si rate by ≈20% led to an increase in the overall yield of ²⁶Al by ≈20% in the nova model discussed in [29]. Finally, in addition to the above, a reliable 26m Al(p,y) 27 Si rate would require resonance strengths (or complete spectroscopic information) for states between $E_x = 7.69$ MeV (i.e., the 26 mAl+p energy threshold in 27 Si) and at least E_x = 8.14 MeV (above which proton branching ratios to the ground and isomeric states have been measured [31]).

Lotay et al. [36] addressed some of these issues through a detailed γ -ray spectroscopy study of 27 Si using the fusion-evaporation reaction 12 C(16 O,n). J^{π} values were assigned for levels between the ground state and $E_x = 8.38$ MeV. No state at 7.56 MeV was observed, and the excitation energy of the 7.65 MeV state was found to be in disagreement with the value from [29]. With this new information, a 26g Al(p, γ) 27 Si rate was recently determined with uncertainties of less than a factor 10 below 0.1 GK, and less than \approx 20% above 0.1 GK [37]. A reliable 26m Al(p, γ) 27 Si rate still cannot be calculated, however, due to insufficient experimental information [16].

The structure of 27 Si within about 1 MeV of the 26g Al+p threshold is of clear importance in constraining the 26g Al(p, γ) and 26m Al(p, γ) rates in hydrogen-burning environments such as AGB and WR stars and classical nova explosions. Given this, we have performed a high-resolution study of the 28 Si(3 He, α) 27 Si reaction to independently determine the energies and J $^{\pi}$ values for relevant states in 27 Si. We also desired to test the assertion of Wang et al. (1989) [27] that reliable J $^{\pi}$ values could not be extracted from angular distributions of the 28 Si(3 He, α) 27 Si reaction at E \approx 22 MeV, for states above the 26g Al+p energy threshold in 27 Si.

II. EXPERIMENT

The ²⁸Si(³He,α)²⁷Si reaction was measured at the Maier-Leibnitz-Laboratorium (MLL) in Garching, Germany over a total period of three days. A 25 MeV beam of ³He²⁺ ions (I ≈ 550 nA) was produced with an electron-cyclotron-resonance-like ion source [38] and an MP tandem accelerator. This beam was transported to the target position of a quadrupoledipole-dipole (Q3D) magnetic spectrograph with superior intrinsic energy resolution $\Delta E/E \approx 2 \times 10^{-4}$ [39]. Targets were prepared at the Technische Universität München, and included: enriched silicon (20 µg/cm², enriched to 99.84% ²⁸Si) deposited upon a foil of enriched carbon (7 μg/cm², enriched to 99.99% ¹²C); natural silicon dioxide (self-supporting, 25 μg/cm²); enriched carbon (10 μg/cm² foil, enriched to 99.99% ¹²C); and enriched magnesium (20 μg/cm², enriched to 99.92 % ²⁴Mg) deposited upon a foil of enriched carbon (7 μg/cm², enriched to 99.99 % ¹²C). The carbon and silicon dioxide targets were used primarily to characterize background due to reactions on the carbon and oxygen present in the enriched silicon target, and the magnesium target was used to help calibrate the focalplane of the spectrograph. Light reaction products entered the Q3D spectrograph through a rectangular aperture (encompassing 7.0 msr), were dispersed according to their momenta, and finally, were focused onto a multi-wire gas-filled proportional counter backed by a plastic scintillator [40]. Alpha particles were clearly identified through energy loss and residual energy information from the focal-plane detection system, and alpha spectra of focal-plane

position were then produced. Measurements were made at spectrograph angles of 10, 15, 20, 25, 30, 35, 40, 45, 55, and 65°; the beam current was integrated using a Faraday cup placed at 0° in the target chamber.

III. DATA AND ANALYSIS

Fig. 1 shows alpha spectra measured with the enriched silicon target at spectrograph angles of 15° and 20° . Contaminant groups due to (${}^{3}\text{He}$, α) reactions on ${}^{12}\text{C}$ and ${}^{16}\text{O}$ present in the target (the former primarily from the target backing) were evident, and these were unambiguously identified and characterized through both kinematic analysis at the measured angles and measurements with the enriched carbon and silicon dioxide targets. For example, contaminant groups due to ${}^{16}\text{O}({}^{3}\text{He},\alpha)$ reactions populating the 8743(6), 8922(2) and 8982.1(17) keV states in ${}^{15}\text{O}$ [41] are seen among the 7380, 7534, 7592 and 7652 keV states of ${}^{27}\text{Si}$ in Fig. 1a and among the 7534, 7652, 7694, 7704 and 7740 keV states of ${}^{27}\text{Si}$ in Fig. 1b. These spectra were analyzed using least-squares fits of multiple Gaussian or exponentially-modified Gaussian functions. Consistent excitation energies were determined using each of these prescriptions. Peak widths were fixed to \approx 12 keV FWHM based on fits of isolated peaks in these spectra.

At each measurement angle the focal-plane was calibrated using well-resolved, known states in 23 Mg (7.6 < $E_x(^{23}$ Mg) < 8.7 MeV and $\Delta E_x = 1-6$ keV [42, 43]) populated via the 24 Mg(3 He, α) reaction with the enriched magnesium target. With this information, second-degree polynomial fits of alpha radius of curvature ρ to focal-plane position yielded excitation energies for states in 27 Si. Excitation energies from the present work are listed in Table I, along with uncertainties due to counting statistics, reproducibility among angles, and uncertainties in the calibration states; the slightly larger uncertainties for states with $E_x > 7.9$ MeV arise due to the increasing reliance on calibration states with larger uncertainties. The energies from the present work are all weighted averages calculated with energies determined

for at least four different angles – the exact number depended upon the precise magnetic field setting used at a particular angle (i.e., for states near the edges of the focal-plane), the presence of large contaminant peaks obscuring different states at different angles, and the requirement that a 27 Si state lie within a region spanned entirely by calibration peaks. As well, we note a systematic uncertainty of \pm 2 keV due to uncertainty in the thicknesses of the enriched silicon and enriched magnesium targets (each target thickness is known to roughly 10%) and uncertainty in the relative Q-value of the 28 Si(3 He, α) 27 Si and 24 Mg(3 He, α) 23 Mg reactions (this last aspect is dominated by the 0.8 keV uncertainty in the mass of 23 Mg [23, 44]).

Angular distributions measured using the ²⁸Si(³He,α)²⁷Si reaction are plotted in Fig. 2, along with direct reaction calculations using the code FRESCO [45]. Only well-resolved singlet states clearly observed over at least five angles are included in Fig. 2. Optical model parameters for the calculations were obtained using global scaling formulas [46] for the incoming ²⁸Si + ³He channel. For the outgoing channel, parameters were taken from a study of the elastic scattering of alpha particles on the isobar ²⁷Al at the same incident energy [47]. The shapes of the corresponding angular distribution calculations were found to be insensitive to modest variations of these optical model parameters. A further improvement was made through the consideration of inelastic excitations to the 2₁+ state in ²⁸Si. This improves the agreement between the calculations and the experimental data at large angles and generally reduces the amplitudes of the oscillations in the differential cross sections, but does not influence the extracted angular momentum transfers L. As in all one-particle transfer reactions, the shape of the angular distribution is insensitive to the spin J of the final state, and so only the angular momentum transfer L can be determined. This allows one to determine the parity of states populated in the reaction, making our results completely complementary to those from the γ -ray spectroscopy measurement of [36]. In that measurement, y-ray branching ratios and angular distributions were used to determine the ΔI of γ-ray transitions, which were then used to assign spins to excited states of ²⁷Si; the

corresponding parities of the states were inferred largely (but not exclusively) through comparisons with states in the mirror nucleus ²⁷Al.

IV. DISCUSSION

In Table I we compare results from the present study to previous studies of the structure of 27 Si between $E_x = 7.0 - 8.1$ MeV. We include in Table I energies for peaks observed in the present work that may coincide with previously-identified doublets. For example, the peak at 7.074 MeV in the present work was observed with a somewhat larger width than other, isolated states, and, falls between the 7.059 and 7.080 MeV states determined in the study of [26]. Similar considerations apply for the 7.334, 7.434 and 7.699 MeV peaks observed in the present work; note, however that the 7.074 and 7.434 MeV peaks coincide with single states observed in [36]. Attempts to analyze these peaks as unresolved doublets did not produce significant improvements over single-level fits. As well, no appreciable changes in the shapes of these peaks as a function of angle were observed.

Energies determined in the present study generally agree well with values from previous measurements. The observation of states at 7.25 MeV [36] and 7.26 MeV (present work and [26]) indicate the existence of a previously-unidentified doublet. We do not observe a state at 7.49 MeV nor at 7.56 MeV (tentatively identified in the studies of [36] and [27], respectively). For the state at 7.65 MeV, our energy is in agreement with the values from the previous transfer-reaction and γ -ray spectroscopy measurements [26, 27, 36]. The discrepancy between this energy and that from the radiative proton-capture measurement of [29] could possibly be explained by the excitation of different members of a closely-spaced doublet in 27 Si by the different experiments. Support for this hypothesis comes from the different γ -decay schemes reported for this state by [36] and in the unpublished proton-capture measurement of Vogelaar [30] – see [48] for more details. As well, the resonance energy determined in [30] (E_p = 195.6(11) keV, E_x = 7651.3(11) keV) may need to be reduced by a few

keV due to an adjustment in the energy of a calibration state; this would improve the accord between the energies determined from the two proton-capture studies [29, 30].

Measurements are in progress to explore this issue further [49]. A previously-unresolved doublet of states at 7.832 and 7.838 MeV was observed for the first time by [36]; we could not resolve these two states, but we do note that our energy for this doublet (7.831 MeV) indicates the weak relative population of the higher-energy member at all angles. Finally, the presence of a previously-unknown doublet seems required by the observation of a state at 7.890(2)

MeV (in the present study) and a state at 7.8990(8) MeV (in the study of [36]).

In Table I we have listed spin-parity constraints from the present work that arise directly from our measured angular distributions – we have not appealed to any tentative mirror assignments (e.g., those suggested by [36]). Except for the assignments to the states at 7.00, 7.13, 7.91, 8.03 and 8.07 MeV, all of our constraints are compatible with the J^{π} values assigned in [36]. Calculated angular distributions for L values corresponding to the best-fit cases as well as those values deduced from [36] are plotted in Fig. 2 for the three states above the 26g Al+p threshold; the experimental data at low angles in particular favours our J^{π} constraints. The disagreement in assigned parity for the 7.00 and 8.07 MeV states may arise from incorrect mirror assignments in [36].

Measured angular distributions from the ${}^{28}Si({}^{3}He,\alpha){}^{27}Si$ reaction have been published previously for the 7.47, 7.53, 7.59 and 7.65 MeV states by Wang et al. [27]. Although a similar beam energy was employed in that study, the angular range was limited to θ_{cm} less than $\approx 35^{\circ}$ for these four states. The authors expressed the lack of easily discernible direct reaction characteristics for their angular distributions and thus did not extract spin and parity information. In contrast, our measured angular distributions show characteristic features mainly because the angular range has been significantly extended (up to $\theta_{cm} = 72^{\circ}$ for these states). The relative cross-sections agree quite well between the present study and that of [27], although absolute values differ by a factor of ≈ 3 for common angles. The source of this

discrepancy is not understood – the slight increase in beam energy (22.4 MeV in Wang et al. [27], versus 25 MeV in the present study) does not account for such differences. The general good agreement between our J^{π} constraints and those from the γ -ray study of [36] indicate that treating the neutron-removal 28 Si(3 He, α) process as a direct reaction at these energies is reasonable.

Assignments between analogue states in ²⁷Si and ²⁷Al have been extensively discussed in Lotay et al. [36], and were indeed exploited by necessity to extract many of their adopted parities for states in ²⁷Si. To facilitate the comparison between observed states in ²⁷Si and shell model calculations, we have determined experimental neutron-removal spectroscopic factors S for the population of the ²⁷Si states shown in Fig. 2, where S is the ratio between the experimental and calculated differential cross-section for a state. (Note that these neutronremoval spectroscopic factors from the ²⁸Si(³He,α) reaction are not of interest for calculations of the thermonuclear 26 Al $(p, y)^{27}$ Si rate. For such applications we would require protontransfer spectroscopic factors, which could be determined through measurement of e.g., the ²⁶Al(³He,d)²⁷Si reaction – see [28].) Theoretical energy levels and neutron spectroscopic factors were calculated in the shell-model using the code OXBASH [50]. Within the model space of the USDA interaction [51] only states with $J^{\pi}=\{1/2^+,\,3/2^+,\,5/2^+\}$ are expected to be populated in the one-neutron removal reaction. In Fig. 3 we compare the experimental spectroscopic factors for these low-spin states to the calculated values; the experimental values are also tabulated in Table II. Over $E_x(^{27}Si) = 6.9 - 8.3$ MeV, the calculated spectroscopic factors for these levels vary between about 0.001 and 0.01, as may be expected for such high excitation energies. Given the discussion above on the disagreement between the absolute cross-sections of the present measurement and those of Wang et al. [27], one should consider a systematic uncertainty of a factor ≈3 in the experimental values of S. As well, for states without a definite spin-parity assignment, or where our J^{π} constraints disagree with the assignments of Lotay et al. [36] (see Table 1), we have adopted the calculations with the higher spins when extracting the experimental spectroscopic factors. This affects the

experimental value of S by e.g., 30% when comparing S values determined with $J^{\pi} = 3/2^+$ versus $J^{\pi} = 5/2^+$ for the state at $E_x = 7134$ keV. From Fig. 3, we see that although the general agreement between the magnitudes of the experimental and calculated spectroscopic factors is acceptable, the direct assignment of experimental states to shell-model states is not straightforward. This is due to the high density of observed states as well as the fact that fewer low-spin states are predicted in this energy region than have been observed (see Table I – only states that were well-resolved in the present set of measurements are included in Fig. 3). We note, however, that significant progress has been made in this regard by Lotay et al. [36] through concurrent γ -ray spectroscopy studies of 27 Al and 27 Si.

The structure of ²⁷Si above the ^{26g}A+p threshold (7463 keV) and the ^{26m}Al+p threshold (7691 keV) is required to calculate thermonuclear rates for proton-capture on the ground and isomeric states of ²⁶Al. We do not observe a state at 7.56 MeV, and the energy we determine for a state at 7.65 MeV is consistent with the measurements of [26, 27, 36] (and inconsistent with the energy from the study of [29]). Comparison between the constraints of the present study and [36] indicate that the 7.47 MeV state has $J^{\pi} = 5/2^{+}$. Given these considerations, as well as our agreement with the J^{π} values of [36] for the 7.53 and 7.59 MeV states, we propose no changes to the thermonuclear 26g Al $(p,\gamma){}^{27}$ Si rate determined in the recent evaluation of [37] over temperatures relevant to hydrogen-burning in AGB and WR stars and classical nova explosions. It is still not possible to calculate a reliable experimental 26m Al(p,y) 27 Si rate [16] because of the lack of resonance strength (or proton spectroscopic factor) measurements for states immediately above the ^{26m}Al+p threshold. The spin-parities of these states as determined in the present work and that of [36] therefore represent critical information needed both for rate estimates and to guide future experimental investigations dedicated to improving the 26m Al(p, γ) rate. Indeed, Lotay et al. [36] express the importance of the 8.07 MeV state given their J^{π} assignment of 3/2- (corresponding to an l = 1 proton-capture resonance). Our data, however, is consistent with a different assignment for both the 8.07 MeV state (i.e., corresponding to an l = 2 resonance) and the 7.91 MeV state (i.e.,

corresponding to an l=1 resonance). This would shift the importance of the l=1 resonance down to lower temperatures, where it could dominate the reaction rate [36]. Without more nuclear structure information however, it is impossible at the moment to precisely quantify the contributions of individual resonances to the 26m Al(p, γ) rate at temperatures involved in AGB and WR stars and classical nova explosions. The existence of additional states beyond those in Table I should also be investigated.

V. CONCLUSIONS

We have measured energies and angular distributions for states in 27 Si over $E_x = 7.0 - 8.1$ MeV through a study of the 28 Si(3 He, α) reaction. Constraints on J^{π} values for sixteen states above the 26g Al+p threshold have been determined for the first time using a transfer reaction; these constraints (and all energies) are generally in good agreement with the results from a recent γ -ray spectroscopy study [36]. A direct reaction mechanism adequately describes our experimental angular distributions, in contrast with indications from a previous measurement using the same reaction and similar beam energy [27].

In the absence of measured resonance strengths for states immediately above the 26g Al+p and 26m Al+p energy thresholds, the J^{π} values of these states represent critical nuclear structure information needed to estimate the corresponding thermonuclear proton-capture reaction rates. The present work confirms the assumptions made in the calculation of [37] for the 26g Al(p, γ) 27 Si rate. To further reduce the uncertainties in this rate, especially over temperatures encountered in AGB and WR stars and classical nova explosions, the 26 Al(3 He,d) 27 Si reaction should be studied to extract proton spectroscopic factors for the 7.53 and 7.59 MeV states. A vital improvement over the previous study of this reaction [28] would involve the minimization of any 27 Al contamination in the target [52]. Measurements to better constrain the 26m Al(p, γ) 27 Si rate could involve a study similar to that of [31], optimized to allow the detection of protons from the decay of states $E_x(^{27}$ Si) < 8.1 MeV. The reaction

could also be measured directly in inverse kinematics [53]; prior identification of l=0 and l=1 resonances would help to guide this challenging study. For this reason, the J^{π} values of states above the 26m Al+p threshold, particularly those at 7.91 and 8.07 MeV, should be confirmed.

Acknowledgments

It is a pleasure to thank the crew of the MLL tandem accelerator. We also appreciate comments from D. A. Hutcheon, J. José, A. Karakas, R. Longland, M. Lugaro and C. Ruiz. Thanks to G. Lotay and collaborators for an advance copy of their recent article. This work was supported by the DFG cluster of excellence "Origin and Structure of the Universe" (www.universe-cluster.de). AP was partially supported by the Spanish MICINN grants AYA2010-15685 and EUI2009-04167, by the E.U. FEDER funds, and by the ESF EUROCORES Program EuroGENESIS. AAC was supported, in part, by a grant from NSERC Canada. JAC and CMD acknowledge support from the U.S. Department of Energy, Office of Nuclear Physics, under Contract No. DE-AC02-06CH11357. CMD was also partially supported by JINA grant No. PHY0822648. CW acknowledges support from the U.S. Department of Energy under Contract No. DE-FG02-97ER41020.

REFERENCES

- [1] W. A. Mahoney, J. C. Ling, A. S. Jacobson and R. E. Lingenfelter, Astrophys. J. 262, 742 (1982).
- [2] U. Oberlack et al., Astron. Astrophys. Suppl. 120, 311 (1996).
- [3] S. Plüschke et al. in Exploring the Gamma-Ray Universe: Proceedings of the Fourth INTEGRAL Workshop, 4-8 September 2000, Alicante, Spain, ed. B. Battrick (Noordwijk: ESA SP-459, 2001) 55.

- [4] J. E. Naya, S. D. Barthelmy, L. M. Bartlett, N. Gehrels, M. Leventhal, A. Parsons, B. J. Teegarden and J. Tueller, Nature 384, 44 (1996).
- [5] D. M. Smith, Astrophys. J. 589, L55 (2003).
- [6] R. Diehl et al., Nature 439, 45 (2006).
- [7] W. Wang et al., Astron. Astrophys. 496, 713 (2009).
- [8] G. J. MacPherson, E. S. Bullock, P. E. Janney, A. M. Davis, M. Wadhwa and A. N. Krot, Lun. Plan. Sci. Conf. XXXVIII 1378 (2007).
- [9] G. Srinivasan, J. N. Goswami and N. Bhandari, Science 284, 1348 (1999).
- [10] A. Das and G. Srinivasan, Lun. Plan. Sci. Conf. XXXVIII 2370 (2007).
- [11] H. C. Urey, Geochim. et Cosmochim. Acta 1, 209 (1951).
- [12] A. Morbidelli, J. Chambers, J. I. Lunine, J. M. Petit, F. Robert, G. B. Valsecchi and K. E. Cyr, Met. Plan. Sci. 35, 1309 (2000).
- [13] R. A. Ward and W. A. Fowler, Astrophys. J. 238, 266 (1980).
- [14] A. Coc, M.-G. Porquet and F. Nowacki, Phys. Rev. C 61, 015801 (2000).
- [15] R. C. Runkle, A. E. Champagne and J. Engel, Astrophys. J. 556, 970 (2001).
- [16] C. Iliadis, A. E. Champagne, A. Chieffi and M. Limongi, Astrophys. J. Suppl. Series 193, 16 (2011).
- [17] M. Arnould, H. Norgaard, F.-K. Thielemann and W. Hillebrandt, Astrophys. J. 237, 931 (1980).
- [18] N. Mowlavi and G. Meynet, Astron. Astrophys. 361, 959 (2000).
- [19] L. Siess and M. Arnould, Astron. Astrophys. 489, 395 (2008).
- [20] A. Palacios, G. Meynet, C. Vuissoz, J. Knödlseder, D. Schaerer, M. Cerviño and N. Mowlavi, Astron. Astrophys. 429, 613 (2005).
- [21] M. Limongi and A. Chieffi, Astrophys. J. 647, 483 (2006).
- [22] J. José and M. Hernanz, J. Phys. G: Nucl. Part. Phys. 34, R431 (2007).
- [23] G. Audi, A. H. Wapstra, and C. Thibault, Nucl. Phys. A729, 337 (2003).
- [24] C. Iliadis, Nuclear Physics of Stars (Wiley-VCH, Weinheim, 2007).
- [25] L. Buchmann, M. Hilgemeier, A. Krauss, A. Redder, C. Rolfs, H. P. Trautvetter, T. R.

- Donoghue, Nucl. Phys. A415, 93 (1984).
- [26] P. Schmalbrock, T. R. Donoghue, M. Wiescher, V. Wijekumar, C. P. Browne, A. A. Rollefson, C. Rolfs and A. Vlieks, Nucl. Phys. A457, 182 (1986).
- [27] T. F. Wang, A. E. Champagne, J. D. Hadden, P. V. Magnus, M. S. Smith, A. J. Howard and P. D. Parker, Nucl. Phys. A499, 546 (1989).
- [28] R. B. Vogelaar, L. W. Mitchell, R. W. Kavanagh, A. E. Champagne, P. V. Magnus, M. S. Smith, A. J. Howard, P. D. Parker and H. A. O'Brien, Phys. Rev. C 53, 1945 (1996).
- [29] C. Ruiz et al., Phys. Rev. Lett. 96, 252501 (2006).
- [30] R. B. Vogelaar, PhD Thesis, California Institute of Technology (1989).
- [31] C. M. Deibel, J. A. Clark, R. Lewis, A. Parikh, P. D. Parker and C. Wrede, Phys. Rev. C 80, 035806 (2009).
- [32] C. Iliadis, J. M. D'Auria, S. Starrfield, W. J. Thompson and M. Wiescher, Astrophys. J. Suppl. 134, 151 (2001).
- [33] M. A. van Raai, M. Lugaro, A. I. Karakas and C. Iliadis, Astron. Astrophys. 478, 521 (2008).
- [34] R. G. Izzard, M. Lugaro, A. I. Karakas, C. Iliadis and M. van Raai, Astron. Astrophys. 466, 641 (2007).
- [35] A. Weiss and J. W. Truran, Astron. Astrophys. 238, 178 (1990).
- [36] G. Lotay, P. J. Woods, D. Seweryniak, M. P. Carpenter, R. V. F. Janssens and S. Zhu, Phys. Rev. Lett. 102, 162502 (2009); Phys. Rev. C 80, 055802 (2009); G. Lotay, P. J. Woods, D. Seweryniak, M. P. Carpenter, H. M. David, R. V. F. Janssens and S. Zhu, Phys. Rev. C 84, 035802 (2011).
- [37] C. Iliadis, R. Longland, A. E. Champagne, A. Coc and R. Fitzgerald, Nucl. Phys. A841, 31 (2010).
- [38] R. Hertenberger, A. Metz, Y. Eisermann, K. El Abiary, A. Ludewig, C. Pertl, S. Treib, H.-F.Wirth, P. Schiemenz and G. Graw, Nucl. Instr. Meth. Phys. Res. A 536, 266 (2005).
- [39] M. Löffler, H. J. Scheerer and H. Vonach, Nucl. Instr. Meth. 111, 1 (1973).
- [40] H.-F. Wirth, H. Angerer, T. von Egidy, Y. Eisermann, G. Graw and R. Hertenberger,

Maier-Leibnitz-Laboratorium Annual Report 2000, 71 (2000).

- [41] F. Ajzenberg-Selove, Nucl. Phys. A523, 1 (1991).
- [42] P. M. Endt, Nucl. Phys. A521, 1 (1990); A633, 1 (1998).
- [43] A. Sallaska et al., Phys. Rev. Lett. 105, 152501 (2010); Phys. Rev. C 83, 034611 (2011).
- [44] A. Saastamoinen et al., Phys. Rev. C 80, 044330 (2009).
- [45] I. J. Thompson, Comp. Phys. Rep. 7, 167 (1988); http://www.fresco.org.uk
- [46] C. M. Perey and F. G. Perey, At. Data Nucl. Data Tables 17, 1 (1976).
- [47] K. W. Kemper, A. W. Obst and R. L. White, Phys. Rev. C 6, 2090 (1972).
- [48] D.A.Hutcheon, Technical Report, (2010) (unpublished);

http://dragon.triumf.ca/docs/branch2.pdf

- [49] D. A. Hutcheon, C. Ruiz, A. Parikh et al., in preparation.
- [50] B. A. Brown et al., MSU-NSCL Report 1289 (2004) (unpublished).
- [51] B. A. Brown and W. A. Richter, Phys. Rev. C 74, 034315 (2006).
- [52] A. Parikh et al., TRIUMF EEC proposal S1171 (unpublished).
- [53] G. Lotay, C. Ruiz et al., TRIUMF EEC proposal S989 (unpublished)

TABLE I: Level structure of ${}^{27}Si$ for $E_x = 7.0 - 8.1$ MeV. Excitation energies are given in keV. Resonance energies from the studies of [25] and [29] have been converted to excitation energies using the ${}^{26g}Al + p$ energy-threshold of $S_p = 7462.96(16)$ keV [23] in ${}^{27}Si$. One should consider a systematic uncertainty of ± 2 keV in addition to the uncertainties listed for the present work (see text).

²⁶ Al(p,γ)	²⁸ Si(³ He,α) [26]	²⁷ Al(³ He,t)	p(26Al,γ) [29]	¹² C(¹⁶ O,n)	²⁸ Si(³ He,α)
[25]		[27]		[36]	Present
	7005(8)			7000.7(22) 9/2 ⁺	7004(1)
	7059(5)			7070.2(4)	(9/2, 11/2) ⁻ 7074(1)
	7080(3)			9/2-	
	7134(5)			7129.0(2) 13/2+	7134(2) (3/2, 5/2)+
	7223(4)			7222.4(2) 13/2 ⁺	7225(2) (11/2, 13/2)+
	7239(4)			7245.4(5) 11/2+	
	7260(4)			7252.5(2) 7/2+	7262(2) (5/2, 7/2)-
	7276(3)				
	7324(4)			7325.4(18) 3/2 ⁺	7334(2)
	7341(4)			7346.6(9) 7/2-	
	7388(5)	7379(4)		7380.4(15) 5/2+	7380(2) (3/2, 5/2)+
	7436(4)	7428(4)		7433.3(6) 9/2+	7434(2)
		7436(4)			
	7465(5)	7470(4)		7468.8(8) (1/2, 5/2)+	7472(2) (3/2, 5/2)+
				(7493.1(40)) (3/2 ⁺)	
	7530(5)	7533(3)		7531.3(7) 5/2+	7534(2) (3/2, 5/2)+
		(7557(3))			
	7596(4)	7589(3)		7590.1(9) 9/2+	7592(2) (7/2, 9/2)+
	7654(5)	7651(3)	7647(1)	7651.9(6) 11/2+	7652(2) (11/2, 13/2)+
		(7690(3))		7693.8(9) 5/2+	7699(2)
	7703(3)	7702(3)		7704.3(2) 7/2-	
7738.9(3) (7/2 -11/2)+	7742(3)	7741(3)		7739.3(4) 9/2+	7740(2) (7/2, 9/2)+
	7796(4)	7789(3)		7794.8(19) 7/2+	7789(1) (7/2, 9/2)+
7825(3) (7/2 -11/2)+		7832(3)		7831.5(5) 9/2 ⁻	7831(1)
	7837(4)			7837.6(2)	

		5/2+	
	7893(4)	7899.0(8) 5/2+	7890(2) (3/2, 5/2)+
7909(4)	7913(3)	7909.1(7) 3/2+	$7910(3)$ $(1/2, 3/2)^{-}$
7974(5)	7971(3)	7966.3(8) 5/2+	7967(3) (3/2, 5/2)+
8034(5)	8037(3)	8031.5(11) 5/2+	8033(3) (7/2, 9/2)+
8077(5)	8073(3)	8069.6(30) 3/2 ⁻	8069(3) (3/2, 5/2)+

TABLE II: Neutron spectroscopic factors S extracted from the $^{28}Si(^{3}He,\alpha)^{27}Si$ reaction, assuming the transferred angular momentum values L from the best-fit curves of Fig. 2.

E _x (27Si) (keV)	L	S
7004	5	0.042
7134	2	0.013
7225	6	0.16
7262	3	0.028
7380	2	0.013
7472	2	0.012
7534	2	0.0079
7592	4	0.0074
7652	6	0.064
7740	4	0.0049
7789	4	0.0095
7890	2	0.012
7910	1	0.0089
7967	2	0.0020
8033	4	0.023
8069	2	0.0098

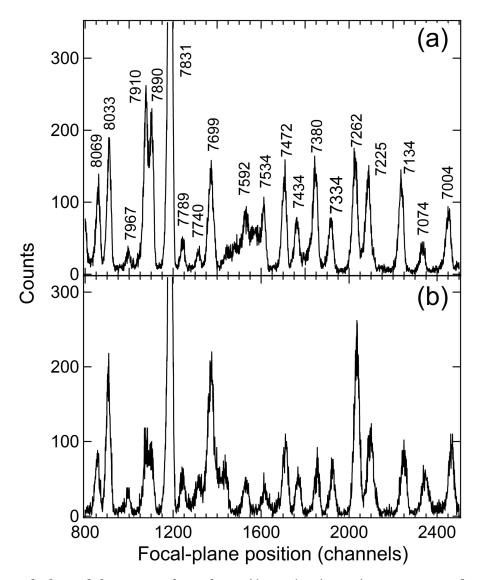


FIG. 1: Focal-plane alpha spectra from the $^{28}Si(^{3}He,\alpha)^{27}Si$ reaction at 25 MeV, $d\Omega$ = 7.0 msr and (a) θ_{lab} = 15°, (b) θ_{lab} = 20°. Excitation energies are labeled in keV.

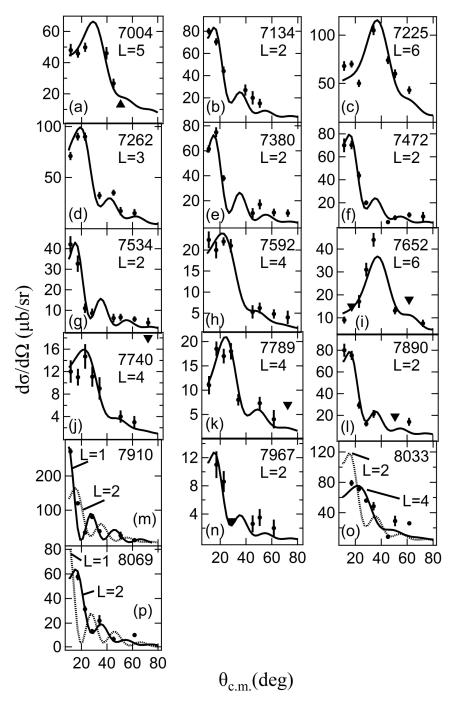


FIG 2: Alpha angular distributions measured with the 28 Si(3 He, α) 27 Si reaction at 25 MeV. Curves calculated with the finite-range, coupled-reaction channels code FRESCO [45] have been fit to the data. Each panel (a - p) is labeled with the excitation energy (in keV) of the relevant state in 27 Si and the transferred angular momentum L from the calculation that best fits the data. Panels (m), (o) and (p) also include calculations using alternative L values deduced from the spin-parity constraints of [36].

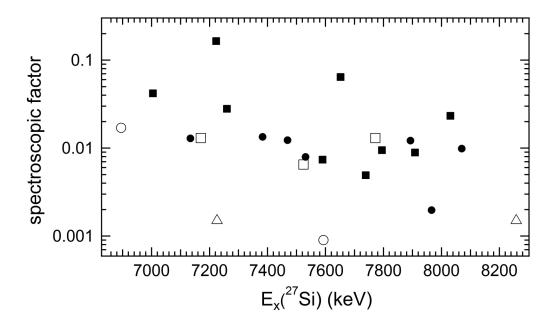


FIG. 3: Neutron spectroscopic factors for states in ${}^{27}Si$ populated through the ${}^{28}Si({}^{3}He,\alpha){}^{27}Si$ reaction. Experimental values for low-spin states ($J^{\pi} = \{1/2^{+}, 3/2^{+}, 5/2^{+}\}$, filled circles) and higher spin states (filled squares) are plotted with shell-model calculations for low-spin states ($J^{\pi} = 1/2^{+}$, open triangles; $J^{\pi} = 3/2^{+}$, open squares; $J^{\pi} = 5/2^{+}$, open circles).