Oscillatory pairing amplitude and magnetic compressible-incompressible transitions in imbalanced fermionic superfluids in optical lattices of elongated tubes

Kuei Sun and C. J. Bolech

Department of Physics, University of Cincinnati, Cincinnati, Ohio 45221-0011, USA

(Dated: May 30, 2012)

We study two-species fermion gases with attractive interaction in two-dimensional optical lattices producing an array of elongated tube confinements. Focusing on the interplay of Cooper pairing, spin imbalance (or magnetization) and intertube tunneling, we find the pairing gap can exhibit oscillatory behavior both along and across the tubes, reminiscent of a Fulde-Ferrell-Larkin-Ovchinnikov (FFLO) phase. We obtain a Bose-Hubbard-like phase diagram that shows that the magnetization of the system undergoes an incompressible-compressible transition as a function of magnetic field and intertube tunneling strength. We find the parity of tube-filling imbalance in incompressible states is protected by that of the oscillatory pairing gap. Finally, we discuss signatures of this transition and thus (indirectly) of the FFLO pairing in cold atom experiments.

PACS numbers: 37.10.Jk, 67.85.Lm, 71.10.Pm

Experimentally trapping and cooling atoms have led to possibilities of studies of condensed quantum manybody systems [1]. Tunable interactions via a Feshbach resonance [2] have provided realizations of paired superfluid states in ultra cold fermionic gases [3]. Systems of attractive majority and minority spin species (\uparrow and \downarrow , respectively) exhibit various phases distinguishable by the Cooper pairing gap, total density, and spin imbalance [4, 5]. One particularly interesting superfluid phase is the Fulde-Ferrell-Larkin-Ovchinnikov (FFLO) state [6, 7] in which the up spins partially pair with the down spins, with a spatially oscillatory pairing amplitude. However, in three dimensions (3D) the FFLO state has remained elusive, while in lower dimensions it can hardly be sustained due to the lack of superfluid longrange order. Recent attention has turned to an array of one-dimensional (1D) systems [8–13], which is expected to have both a wider parameter range for the FFLO (as compared with the 3D case) and stabilized long-range order through the coupling between these systems. In cold atom experiments, such arrays have been realized as two-dimensional (2D) optical lattices of elongated tube confinements in a global trap [14, 15] [as illustrated in Fig. 1 (a)], with a rich phase diagram observed [15, 16].

On the other hand, bosons in optical lattices have been extensively studied both theoretically and experimentally [1]. A well-known model for lattice bosons is the Bose-Hubbard (BH) model [17], which involves tightbinding physics in the presence of interactions and yields a superfluid-Mott-insulator transition driven by the competition between localization and itineracy. In this paper, we report our findings of a phase diagram of imbalanced fermions in lattice tubes that displays a high resemblance to the BH phase diagram. Figure 1 (b) shows a contour plot of average tube-filling imbalance (number difference between the two species in a tube), M, as a function of the chemical potential difference (or the magnetic field), h, and the intertube tunneling, t. With the decrease in t

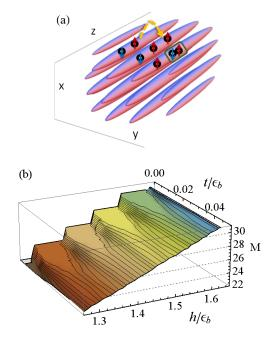


FIG. 1: (Color online) (a) Illustration of a 2D array of tubes in a global 3D trapping potential, filled with \uparrow and \downarrow fermions. The dashed arrow indicates particle tunneling between tubes, while the enclosed pair represents the Cooper pairing. (b) Filling imbalance per tube, M, in a radially uniform system as a function of chemical potential difference (or magnetic field), h, and intertube tunneling, t (obtained from the corresponding Bogoliubov-de Gennes (BdG) calculations). The lobe-like plateaux represent magnetic incompressible states with corresponding integer fillings, while the outside region has finite compressibility, $\partial M/\partial h$.

across a critical value, the system undergoes a magnetic compressible-incompressible (C-IC) transition, with the compressibility, $\partial M/\partial h$, going from a finite value to zero, accompanied by M changing from fractional to integer occupations. In the BH model it is the site-filling number that undergoes a transition between C (superfluid)

 $\mathbf{2}$

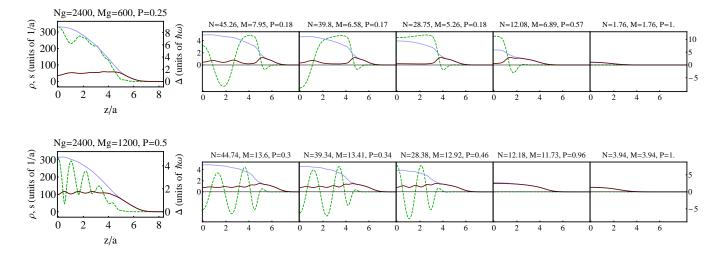


FIG. 2: (Color online) Left: axial profiles of total density ρ , spin imbalance *s* (solid light blue and dark red curves, respectively, axis on the left of graph), and average magnitude of pairing gap $|\Delta|$ (dashed green curve, axis on the right of graph). Right: corresponding profiles of single tubes located in the diagonal from the center (left figure) to the edge (right figure) of the square array (represented as in the left, except that the sign of Δ is revealed). The first and second rows correspond to systems of 25% and 50% global polarization, respectively. Top labels show the number, the imbalance and the polarization of the corresponding density profiles. All profiles presented are even functions of *z*. The data obtained were for systems of 2400 particles in a 10 × 10 tube array with global trapping frequency $\omega = 0.0625\epsilon_b/\hbar$ (which defines the oscillator length, *a*), tunneling $t = 0.014\epsilon_b$, and temperature $T = 0.1\epsilon_b$.

and IC (Mott insulator) states. This similarity implies bosonic behavior of the lattice tube fermions, which we explain below with a picture of the interplay of the intratube oscillatory pairing and the intertube coupling.

The trapped tube lattices filled with spin up or down fermions, $\hat{\psi}_{\sigma=\uparrow/\downarrow,\mathbf{r}}(z)$, are described by a microscopic Hamiltonian

$$H = \int_{z} \sum_{\mathbf{r}} \left(\sum_{\sigma} \hat{\psi}^{\dagger}_{\sigma\mathbf{r}} H^{0}_{\sigma} \hat{\psi}_{\sigma\mathbf{r}} + g \hat{\psi}^{\dagger}_{\uparrow\mathbf{r}} \hat{\psi}^{\dagger}_{\downarrow\mathbf{r}} \hat{\psi}_{\downarrow\mathbf{r}} \hat{\psi}_{\uparrow\mathbf{r}} \right) - t \int_{z} \sum_{\langle \mathbf{rr}' \rangle, \sigma} \hat{\psi}^{\dagger}_{\sigma\mathbf{r}} \hat{\psi}_{\sigma\mathbf{r}'}, \qquad (1)$$

with the \hat{z} direction along the tube axis and $\mathbf{r} = (x, y)$ denoting different tubes (as illustrated in Fig. 1a). The one-particle Hamiltonian, $H_{\sigma}^0 = -(\hbar^2/2m)\partial_z^2 + m(\omega_r^2 r^2 + \omega z^2)/2 - \mu_{\sigma}$, includes the kinetic energy in the \hat{z} direction, the global trapping potential and the chemical potential for each spin. The on-tube coupling constant is given as $g = 2\hbar^2 a_{\rm s}/[m\ell^2(1-1.033a_{\rm s}/\ell)]$ in the highly elongated tube limit, with a_s being the two-body s-wave scattering length and ℓ being the oscillator length of the transverse confinement in a tube [18]. The intertube tunneling, given by $t = \frac{4}{\sqrt{\pi}} E_R (V_0/E_R)^{3/4} \exp[-2\sqrt{V_0/E_R}]$ with V_0 being the optical-lattice depth and E_R being the recoil energy [19], allows particles to move between nearest-neighbor tubes, $\langle \mathbf{rr}' \rangle$.

To analyze the system in the attractive interaction regime (g < 0), we apply a Bogoliubov-de Gennes (BdG) scheme [20] (that has been successfully used in the past to describe a variety of tube-confinement problems [9, 21–25] and is considered more reliable in the presence of intertube tunneling), with self-consistent treatment of the Hartree potential, $U_{\sigma} = g\rho_{-\sigma}$ where ρ_{σ} is the number density, and the BCS pairing field, $\Delta = g\langle \psi_{\downarrow}\psi_{\uparrow}\rangle$. The BdG mean-field Hamiltonian is thus written as

$$H_{\rm M} = \int_{z} \sum_{\mathbf{r}} \left[\sum_{\sigma} \hat{\psi}^{\dagger}_{\sigma \mathbf{r}} (H^{0}_{\sigma} + U_{\sigma}) \hat{\psi}_{\sigma \mathbf{r}} + (\Delta \hat{\psi}^{\dagger}_{\uparrow \mathbf{r}} \hat{\psi}^{\dagger}_{\downarrow \mathbf{r}} + \text{H.c.}) \right] \\ -t \int_{z} \sum_{\langle \mathbf{r} \mathbf{r}' \rangle, \sigma} \hat{\psi}^{\dagger}_{\sigma \mathbf{r}} \hat{\psi}_{\sigma \mathbf{r}'}.$$
(2)

We perform a Bogoliubov transformation, $\hat{\psi}_{\sigma \mathbf{r}}(z) = \sum_{n} [u_{n\sigma \mathbf{r}}(z)\hat{\gamma}_{n\sigma} - \sigma v_{n\sigma \mathbf{r}}^*(z)\hat{\gamma}_{n,-\sigma}^{\dagger}]$, to rotate $H_{\rm M}$ to the quasiparticle eigenbasis. We numerically solve the BdG equation for self-consistent solutions of the quasiparticle wave functions, u and v, as well as their energy spectrum and hence obtain the spatial profiles for total density, $\rho = \rho_{\uparrow} + \rho_{\downarrow}$, spin imbalance (or magnetization), $s = \rho_{\uparrow} - \rho_{\downarrow}$, and pairing gap, Δ . The following results were obtained for an interaction strength set by choosing the binding energy $\epsilon_b \equiv mg^2/4\hbar^2 = 16\hbar\omega$. This setup can describe a realizable ⁶Li system of $\omega = 2\pi \times 200$ Hz, $T_c \sim 100$ nK, and 10–100 particles per tube [15].

We first look at the spin imbalance distribution and the appearance of oscillatory pairing in an isotropic trap $(\omega_r = \omega)$. In Fig. 2, we plot the axial profiles of ρ , *s* and the average of $|\Delta|$ (left side of the figure) of the system after tracing out the **r** degree of freedom; as well as the corresponding profiles in single tubes aligned in diagonal from the center to the edge of the array (right side). The first and second rows correspond to a lower global polarization (LP) of 25% and a higher one (HP) of 50%, respectively. Here the polarization P is the ratio of the global imbalance, M_q , to the global number, N_q . We find that the imbalanced regions of tubes always accommodate oscillatory pairing (FFLO), with the concurrence of imbalance local maxima and gap nodes, except for the gap decaying to zero in entering a fully polarized region ($\rho = s$). In the LP case, single-tube profiles in the \hat{z} direction can exhibit an FFLO-pairing center, a BCS-like fully paired off-center region ($s \sim 0$ and no gap nodes), a small re-entrance to FFLO, and fully polarized tails. A similar trend is seen in the $\hat{\mathbf{r}}$ direction: center tubes with a larger FFLO region, off-center tubes with a larger BCS-like region, and fully polarized edge tubes. The oscillatory pairing behavior is also revealed by the sign changes at fixed z across the tubes. In the HP case, the structure of an FFLO center and fully polarized tails remains, except the BCS-like regions disappear.

The axial profiles of both the spin imbalance and the pairing gap in the HP case exhibit a clearer oscillation than those in the LP case. This indicates an alignment of the gap nodes (occupied by unpaired majority spins) across the tubes and hence implies a significant role of the intertube coupling (via the particle tunneling in our model). To investigate the interplay between these parameters, we compute the total imbalance per tube, M (which also represents the occupation number of unpaired majority) of a radially homogeneous system $(\omega_r = 0)$ at zero temperature. Figure 1 (b) shows a diagram of M as a function of intertube tunneling, t, and chemical potential difference, h. It exhibits a remarkable similarity to the phase diagram of the BH model [17], which describes a lattice system of interacting bosons. A salient feature of the BH model is the existence of a quantum phase transition between a incompressible Mott insulator with integer fillings and a compressible Bose-Einstein condensate with factional site occupations, driven by an energetic competition between tunneling and interaction. Our tube system, in analogy, possesses a magnetic C-IC transition, with the two phases identified by the filling of imbalance and the compressibility, $\partial M/\partial h$. At small tunneling, an increase of the magnetic field, h, moves the system from an IC state [one of the lobe-like plateaux in Fig. 1 (b)] to another one with different filling integer, across a narrow C region. If we begin with a fixed filling integer, with an increase in tunneling the corresponding plateau shrinks until a critical tunneling (the tip of the lobe), beyond which the system enters the C regime; with still the same integer filling.

Figure 3 shows the M-h curves at several tunneling strengths [the corresponding section profiles of Fig. 1 (b)] in a wide range of h. We see that in the low-h regime the whole system is a BCS superfluid (M = 0) and the FFLO sets in at a critical h beyond which M becomes finite. In

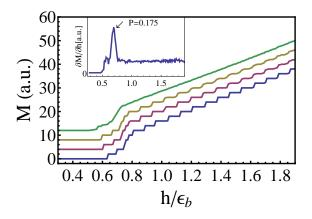


FIG. 3: (Color online) Imbalance per tube, M, vs magnetic field, h at various tunneling strengths. Curves from bottom to top correspond to $t/\epsilon_b = 0.003$, 0.014, 0.02 and 0.05 (or lattice depth $V_0/E_R = 12$, 7, 6 and 3.8, respectively), with the top three curves shifted up. Inset: $\partial M/\partial h$ vs. h at t = $0.05\epsilon_b$. A λ -like transition appears around P = 17.5%. At small t the curves display the same trend but with staggered substructures. The data obtained were for systems of 2560 particles in an 8×8 array of tubes at zero temperature.

the relatively low polarization regime (P = 10%-20%, around $h = 0.7\hbar\omega$), the compressibility displays a λ -like transition with a peak corresponding to P = 17.5% (see inset), which agrees with the critical polarization for the disappearance of BCS-like outer regions in the experiment [15]. Our data show that this critical polarization is insensitive to the strength of intertube tunneling.

Let us discuss a difference between our system and the BH model: the filling integer between two neighboring plateaux jumps by two in our system whereas it jumps by one in the BH model. Since the trapping potential as an even function of z conserves the parity symmetry of the gap profile [24], there are even (odd) nodal solutions capable of accommodating an even (odd) number of unpaired majority spins per tube in an incompressible state. Although the results presented in this paper are for the even solutions, we find also the odd ones exhibiting the same BH-like diagram. In either case, the integer filling jumps by two.

Moreover, we find the system prefers all the tubes of the same parity, otherwise an energy cost will arise due to the formation of domain walls between tubes of opposite parities. Such energy cost not only prohibits the system from globally "flipping" between opposite parities but also suppresses the single-particle tunneling of the unpaired majority spins. Therefore, the leading behavior remaining is a two-body tunneling that conserves the tube parity. This bosonic nature allows us to write down an effective BH Hamiltonian for the system,

$$H_{\text{eff}} = -\tilde{t} \sum_{\langle \mathbf{rr}' \rangle} \hat{b}_{\mathbf{r}}^{\dagger} \hat{b}_{\mathbf{r}'} + \sum_{\mathbf{r}} \tilde{E}(\hat{M}_{\mathbf{r}}) - h\hat{M}_{\mathbf{r}}, \qquad (3)$$

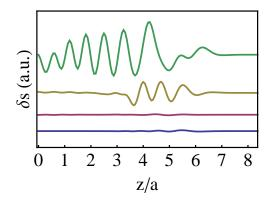


FIG. 4: (Color online) Response of imbalance (magnetization) axial profile to tunneling modulation around $\omega_m = \omega$. Curves from bottom to top correspond to $t/\epsilon_b = 0.003$, 0.014, 0.02 and 0.05, with each of the top three curves shifted up (as illustrated in Fig. 3). A large (small) response indicates a C (IC) state.

where \hat{b}^{\dagger} creates two unpaired majority spins while preserving parity and $\hat{M} = \hat{b}^{\dagger}\hat{b}$ is the imbalance operator of a fixed parity. The effective tunneling, \tilde{t} , is estimated as the ratio of t^2 to the domain wall energy. The on-tube energy \tilde{E} can be determined through the BdG calculations or be estimated as the trapping energy plus the Hartree interaction (the pairing energy is negligible). Using Thomas-Fermi density profiles, we obtain the leading dependence of \tilde{E} on M as $[\hbar\omega/4 + (q/a)N^{-1/2}(-0.065 +$ $(0.025 \ln P) M^2 + \mathcal{O}(M^4)$. Negative g leads to repulsion between unpaired majority spins. Fitting the numerical data in Fig. 1 (b) with the mean-field solution of the BH model in the small tunneling regime [26], we find $\tilde{E} = 0.08\epsilon_b M^2$ and $\tilde{t} \sim 0.024t$. For a uniform tube, analytic limits of the energy take the form of non linear functions in \hat{M} [27], so we expect the C-IC transition in such a tube array too. Because the interaction plays a key role in the phase transition in the BH model, this magnetic C-IC transition is different from the commensurate-incommensurate transition identified in Ref. [9] that is interpreted as band filling of unpaired majority spins. These two different scenarios for the gapped states, analogous to the difference between the band insulator (cf. Ref. [9]) and the Mott insulator (here), could come from differences in the two setups considered. For example, a setup of homogeneous tubes and periodic boundaries in Ref. [9] may favor a pairing function in the plane wave basis (FF type), while a trap confinement in our setup naturally conserves the parity symmetry of the pairing in real space (LO type). In addition, the parameter regimes considered in these two studies are also different.

We now turn to the issue of probing such transitions in experiments. A salient characteristic of an IC state is that the energy spectrum exhibits a gap between the ground-state energy and the low excitations, which is not present in a C state. A realizable technique for exploring the excitation spectrum is to detect the response of the lattice system to a time periodic modulation of the lattice depth. This probe has been successfully applied to distinguish an IC state from a C one in cold-atom experiments of quasi-1D lattice bosons [28] and 3D lattice fermions [29].

For our lattice of tubes, we calculate the linear response of the imbalance in the "hidden" dimension of the 2D array — the axial profile, $\delta s(z)$ — to a modulation in tunneling strength, which can be induced by modulating the lattice depth. We obtain $\delta s(z, \omega_m)$ in the frequency domain as

$$\sum_{n<0,n'>0} A_{nn'}\delta(\epsilon_{n'}-\epsilon_n-\hbar\omega_m)\sum_{\mathbf{r}} \left(v_{n\downarrow}^*v_{n'\downarrow}+u_{n\uparrow}^*u_{n'\uparrow}\right)$$

where ϵ_n are quasiparticle eigenenergies and ω_m is the modulation frequency. The amplitude $A_{nn'} \propto \int_z \sum_{<\mathbf{rr'}>} (v_{n'\downarrow\mathbf{r'}}^* v_{n\downarrow\mathbf{r}} - u_{n'\uparrow\mathbf{r'}}^* u_{n\uparrow\mathbf{r}})$, combined with the orthogonality between quasiparticle wave functions, guarantees that $\delta s(z)$ has even parity in z and conserves the total imbalance $(\int_z \delta s = 0)$.

To reflect the natural inhomogeneity in experiments, we present our results for a trapped setup, as in Fig. 2, of 50% polarization and at a low temperature ($T = 0.01\epsilon_b$). Figure 4 shows δs at four different tunneling strengths, those illustrated for a radially homogeneous case in Fig. 3. It can be seen that in the IC regime where the *M*-*h* curves display a staggered structure, the imbalance profile has little response ($\delta s \sim 0$), while in the C regime δs shows larger features signaling a strong response. Notice that our results are robust against fluctuations in total numbers coming from the Josephson coupling between tubes, due to the nature of the BdG Hamiltonian that conserves the total spin imbalance.

In conclusion, we identified an interesting transition in a lattice array of tubes with a strong analogy to the extensively studied compressible-incompressible transition in the BH model. In our fermionic system, the underlying reason for the effective bosonic behavior is crucially linked to the oscillatory nature of the pairing amplitude. The observation of this transition would thus constitute additional evidence of the FFLO state hinted at by recent experiments. Our prediction of easily accessible experimental signatures is quite encouraging and this transition deserves further theoretical and experimental investigation.

We are grateful to L. O. Baksmaty, R. Hulet, and S. Vishveshwara for interesting discussions. This work was supported by the DARPA-ARO Award No. W911NF-07-1-0464.

- I. Bloch, J. Dalibard, and W. Zwerger, Rev. Mod. Phys. 80, 885 (2008).
- [2] C. Chin, R. Grimm, P. Julienne, and E. Tiesinga, Rev. Mod. Phys. 82, 1225 (2010).
- [3] W. Ketterle and M. W. Zwierlein in Proceedings of the International School of Physics "Enrico Fermi" in Ultracold Fermi Gases, Course CLXIV, Varenna, edited by M. Inguscio, W. Ketterle, and C. Salomon (IOS Press, Amsterdam, 2008); see also arXiv:0801.2500.
- [4] S. Giorgini, L. P. Pitaevskii, and S. Stringari, Rev. Mod. Phys. 80, 1215 (2008).
- [5] L. Radzihovsky and D. E. Sheehy, Rep. Prog. Phys. 73, 076501 (2010).
- [6] P. Fulde and R. A. Ferrell, Phys. Rev. 135, A550 (1964).
- [7] A. I. Larkin and Yu. N. Ovchinnikov, Zh. Eksp. Teor.
 Fiz. 47, 1136 (1964) [Sov. Phys. JETP 20, 762 (1965)].
- [8] K. Yang, Phys. Rev. B 63, 140511(R) (2001).
- [9] M. M. Parish, S. K. Baur, E. J. Mueller, and D. A. Huse, Phys. Rev. Lett. 99, 250403 (2007).
- [10] E. Zhao and W. V. Liu, Phys. Rev. A 78, 063605 (2008).
- [11] A. E. Feiguin and F. Heidrich-Meisner, Phys. Rev. Lett. 102, 076403 (2009).
- [12] J. P. A. Devreese, S. N. Klimin and J. Tempere, Phys. Rev. A 83, 013606 (2011).
- [13] R. M. Lutchyn, M. Dzero, and V. M. Yakovenko, Phys. Rev. A 84, 033609 (2011).
- [14] H. Moritz, T. Stöferle, K. Günter, M. Köhl, and T. Esslinger, Phys. Rev. Lett. 94, 210401 (2005).

- [15] Y. Liao, A. S. C. Rittner, T. Paprotta, W. Li, G. B. Partrige, R. G. Hulet, S. K. Baur, and E. J. Mueller, Nature (London) 467, 567 (2010).
- [16] P. Kakashvili and C. J. Bolech, Phys. Rev. A 79, 041603(R) (2009).
- [17] M. P. A. Fisher, P. B. Weichman, G. Grinstein, and D. S. Fisher, Phys. Rev. B 40, 546 (1989).
- [18] M. Olshanii, Phys. Rev. Lett. 81, 938 (1998).
- [19] H. P. Büchler, G. Blatter, and W. Zwerger, Phys. Rev. Lett. 90, 130401 (2003).
- [20] P. G. De Gennes, Superconductivity of Metals and Alloys (Addison-Wesley, Reading, MA, 1989).
- [21] T. Mizushima, K. Machida, and M. Ichioka, Phys. Rev. Lett. 94, 060404 (2005).
- [22] X.-Ji Liu, H. Hu, and P. D. Drummond, Phys. Rev. A 76, 043605 (2007); Physical Review A 78, 023601 (2008).
- [23] L. O. Baksmaty, H. Lu, C. J. Bolech, and H. Pu, Phys. Rev. A 83, 023604 (2011); New J. Phys. 13, 055014 (2011).
- [24] K. Sun, J. S. Meyer, D. E. Sheehy, and S. Vishveshwara, Phys. Rev. A 83, 033608 (2011).
- [25] L. Jiang, L. O. Baksmaty, H. Hu, Y. Chen, and H. Pu, Phys. Rev. A 83, 061604(R) (2011).
- [26] K. Sun, C. Lannert, and S. Vishveshwara, Phys. Rev. A 79, 043422 (2009).
- [27] G. Orso, Phys. Rev. Lett. 98, 070402 (2007).
- [28] T. Stöferle, H. Moritz, C. Schori, M. Köhl, and T. Esslinger, Phys. Rev. Lett. 92, 130403 (2004).
- [29] R. Jördens, N. Strohmaier, K. Günter, H. Moritz, and T. Esslinger, Nature (London) 455, 204 (2008).