Runaway massive stars from R136: VFTS 682 is very likely a "slow runaway"

Sambaran Banerjee, Pavel Kroupa and Seungkyung Oh

Argelander-Institut für Astronomie, Auf dem Hügel 71, D-53121, Bonn, Germany

sambaran@astro.uni-bonn.de, pavel@astro.uni-bonn.de, skoh@astro.uni-bonn.de

ABSTRACT

We conduct a theoretical study on the ejection of runaway massive stars from R136 — the central massive, star-burst cluster in the 30 Doradus complex of the Large Magellanic Cloud. Specifically, we investigate the possibility of the very massive star (VMS) VFTS 682 being a runaway member of R136. Recent observations of the above VMS, by virtue of its isolated location and its moderate peculiar motion, have raised the fundamental question whether isolated massive star formation is indeed possible. We perform the first realistic N-body computations of fully mass-segregated R136-type star clusters in which all the massive stars are in primordial binary systems. These calculations confirm that the dynamical ejection of a VMS from a R136-like cluster, with kinematic properties similar to those of VFTS 682, is common. Hence the conjecture of isolated massive star formation is unnecessary to account for this VMS. Our results are also quite consistent with the ejection of 30 Dor 016, another suspected runaway VMS from R136. We further note that during the clusters' evolution, mergers of massive binaries produce a few single stars per cluster with masses significantly exceeding the canonical upper-limit of $150 M_{\odot}$. The observations of such single super-canonical stars in R136, therefore, do not imply an IMF with an upper limit greatly exceeding the accepted canonical $150 M_{\odot}$ limit, as has been suggested recently, and they are consistent with the canonical upper limit.

Subject headings: stellar dynamics — methods: N-body simulations — stars: individual (VFTS 682, 30 Dor 016) — galaxies: star clusters — open clusters and associations: individual (R136)

1. Introduction

Fast-moving massive field stars in our Galaxy and in external galaxies, that apparently are not associated with any nearby stellar assemblies, have been a focal topic for the past two decades. Such runaway OB stars are widely thought to be members of star clusters that are ejected following dynamical encounters in their parent clusters. If the proper motions of these massive stars can be reliably estimated, the vast majority of them can then be traced back to their parent clusters. Using this kinematic method, Schilbach & Röser (2008) have demonstrated that most of the Galactic OB runaway stars indeed originated from star clusters. Another way to determine the parents of runaway massive stars is to image their bow shocks, if present, which has been possible with modern infrared telescopes (Gvaramadze et al. 2010, 2011). A detectable bow shock is generated if a star moves supersonically (typically $\gtrsim 10 \text{ km s}^{-1}$) through a dense enough medium. The geometry of a bow shock allows one to determine the direction of motion of the shock-generating star and hence its possible parent cluster (Gvaramadze et al. 2010). Bow shocks are particularly useful when the proper motions of the runaway OB stars are unavailable or are poorly known which is often the case for distant stars. However, even if every OB field star has been ejected from a young cluster, 1-4% of the OB stars cannot be traced back to their parent clusters because of the two-step ejection process (Pflamm-Altenburg & Kroupa 2010): a massive binary is first ejected from its cluster and when the primary explodes as a supernova, the secondary OB star continues on a diverted trajectory.

High-velocity single and binary stars are launched from a star cluster due to super-elastic singlestar—binary and binary-binary dynamical encounters (Heggie 1975) that occur predominantly in the cluster's dense core. Therefore, the spectrum of the ejected bodies is governed by the properties of the primordial binaries in the cluster (Leonard & Duncan 1988; Clarke & Pringle 1992) and its stellar initial mass function (IMF) and hence serves as a useful tracer of these fundamentally important cluster properties. As the stars and the binaries are mostly ejected from the cluster's core, where the most massive members remain segregated (mass stratification; see Spitzer 1987), the runaway population contains a large fraction of OB single stars/binaries. The ejection of the massive members also alters the stellar mass function (MF) of the bound cluster as it evolves.

A particular runaway very massive star (VMS) that has recently drawn significant attention is VLT-FLAMES Tarantula Survey (VFTS) 682. This VMS, visible in the Tarantula Nebula (30) Doradus) of the Large Magellanic Cloud (LMC), has an inferred present-day mass of $\approx 150 M_{\odot}$ and is located at a projected distance of ≈ 30 pc in the North-East from the central massive star cluster R136 of the 30 Doradus complex (Bestenlehner et al. 2011). From radial velocity measurements and its projected separation from R136. Bestenlehner et al. (2011) inferred that the true velocity of VFTS 682 should be ≈ 40 km s⁻¹ if it is indeed a runaway from R136. On the other hand, the apparent isolation of VFTS 682 from any star cluster, its moderate peculiar motion and the nondetection of a bow shock (but see Gvaramadze et al. 2010) might also indicate that this VMS has formed isolated and is unrelated to R136, as Bestenlehner et al. (2011) argue. The origin of VFTS 682 is therefore currently unclear, *i.e.*, whether it is a "slow runaway" from R136 or has formed alone, outside any clusters. This, in turn, freshens up the open question whether massive stars form only in dense environments (Bonnell et al. 2004) or whether isolated massive star formation is possible through pure circumstellar disk-accretion (Kuiper et al. 2010). Notably, the stellar content of R136 itself presents a challenge to the current understanding of star-formation phenomenology as it contains several single-star members with inferred initial masses up to $\approx 320 M_{\odot}$, *i.e.*, well above the widely accepted $150M_{\odot}$ canonical upper-limit of the stellar IMF (Crowther et al. 2010). As coined by Kroupa et al. (2011), the stellar population of R136 is therefore "super-saturated" by containing super-canonical stars.

Because of the important implications in massive star formation theory, it is essential to determine the likeliness of a VFTS 682-like runaway from R136. To that end, we compute the evolution of model star clusters with properties resembling R136 using the direct N-body integration method and focus on the kinematics of the massive stars ejected from them. We find that the ejection of VMSs, within a few Myr, with kinematic properties similar to VFTS 682 is quite plausible: the latter star is then quite possibly a runaway from R136 and the substantially controversial assumption of isolated massive star formation is unnecessary to explain its existence. These computations also demonstrate that super-canonical stars appear naturally from merged binaries.

In Sec. 2, we describe our model clusters (Sec. 2.1) and the method of our computations (Sec. 2.2). In Sec. 3 we present our results focussing on VMS runaway members that resemble VFTS 682 (Sec. 3.1) and also on 30 Dor 016-like runaways (Sec. 3.2). We also discuss how the ejected fraction of stars depends on the stellar mass (Sec. 3.3). We conclude this paper in Sec. 4 with a discussion and highlighting possible future improvements.

2. Computations

2.1. Initial conditions

As our primary objective is to study the runaway massive stars from a R136-like cluster, we begin our N-body computations with star clusters modelled as Plummer spheres (Kroupa 2008) having properties conforming with the observed parameters of R136. The present-day parameters of R136 still remain ambiguous. We take the total initial mass of each of our model Plummer spheres to be $M_{cl}(0) \approx 10^5 M_{\odot}$ which is an upper limit of the mass of R136 (Crowther et al. 2010). As for its size, a variety of half-mass radii/core radii has so far been assigned to this cluster by different authors (Hunter et al. 1995; Portegies Zwart et al. 2002; Mackey & Gilmore 2003; Andersen et al. 2009; Portegies Zwart et al. 2010). We take the initial half-mass radii of our models to be $r_h(0) \approx 0.8$ pc. The core radii of our models then turn out to be $r_c \leq 0.3$ pc throughout their evolutions, 0.3 pc being an observed upper limit (Mackey & Gilmore 2003). The core density is $\geq 1.3 \times 10^4$ stars pc⁻³.

The initial masses m_s of the clusters' member stars are drawn from the canonical IMF (Kroupa 2001) in the range $0.08M_{\odot} < m_s < 150M_{\odot}$. This IMF is a two-part power-law with indices $\alpha_1 = 1.3$ for $0.08M_{\odot} < m_s < 0.5M_{\odot}$ and $\alpha_2 = 2.3$ for more massive stars. Throughout this paper, we denote the (instantaneous) mass of a stellar member by m_s in general and M is exclusively reserved to denote the mass of a runaway (see Sec. 3) member. The metallicity of the stars are taken to be low: $Z = 0.5Z_{\odot}$ which is appropriate for R136.

Most stars form in binaries or higher-order multiple systems. Furthermore, close binary-binary encounters play an important role in the dynamical ejection of stars from a cluster (Leonard & Duncan 1988, 1990). However, at the current state-of-the-art, binaries are computationally the most timeconsuming members in a direct N-body calculation of a star cluster because of the particular numerical algorithms involved (see Sec. 2.2). Thus, in order to achieve a reasonable calculationspeed, we initially arrange all the stars more massive than $5M_{\odot}$ in binaries and all the less massive members are kept single. As our primary aim is to probe the massive runaway stars, which can be efficiently ejected only via close encounters with massive, hard binaries (see Sec. 3.1), only massive binaries are important in this study.

To create the initial binary population, we first sort the $m_s > 5M_{\odot}$ stars with decreasing mass and then pair them in order, so that the resulting binaries have their mass-ratios close to unity. It is already understood that a mass-ratio distribution biased towards unity is required in order to get a significant ejection rate of massive stars (Clarke & Pringle 1992). Furthermore, observations indicate that O-stars favor OB stars as their companions (Sana & Evans 2011). The orbital periods, P, of the binaries with primary masses $> 20M_{\odot}$ are chosen from a uniform distribution between $0.5 < \log_{10} P < 4$ (Öpik's law; P in days) since the O-type stars are preferentially found in shortperiod systems. This range of P is similar to that obtained by Sana & Evans (2011).

For $5M_{\odot} < m_s < 20M_{\odot}$, equation (8) of Kroupa (1995b) is chosen as the period distribution, which is given by

$$f_{P,\text{birth}} = \eta \frac{(\log_{10} P - \log_{10} P_{\min})}{\delta + (\log_{10} P - \log_{10} P_{\min})^2},$$

with $\eta = 2.5$, $\delta = 45$ and which covers a much wider range of period between $1.0 < \log_{10} P < 8.43$ (Kroupa 1995a,b; Marks et al. 2011). Here, $f_{P,\text{birth}}$ is the "birth period distribution" of binaries as obtained by Kroupa (1995a) through "inverse dynamical population synthesis". It is the primordial binary period distribution unmodified by the dynamical destructions of these binaries (*i.e.*, without a depletion function; Kroupa 1995a) or by the mutual interactions between the binary members in their pre-main-sequence stage (*i.e.*, without an "eigenevolution"; Kroupa 1995b). The modification of a primordial binary's orbital period, mass-ratio and eccentricity following its eigenevolution is known only for low mass stars (Kroupa & Petr-Gotzens 2011; Marks et al. 2011). We choose the orbital eccentricities *e* following a thermal distribution, *i.e.*, f(e) = 2e (Spitzer 1987; Kroupa 2008). Fig. 1 shows the resulting distribution of binary binding energies as a function of the primary mass. The two distinct energy distributions across $m_s = 20M_{\odot}$ are clearly visible; the binaries with $m_s > 20M_{\odot}$ primaries are harder than those with $m_s < 20M_{\odot}$ primaries.

The initial systems are completely mass-segregated (Spitzer 1987) using a method by Baumgardt et al. (2008) so that the heaviest stars are initially concentrated within the clusters' cores. Such an initial condition mimics primordial mass segregation that is inferred to be true for several Galactic globular clusters (Baumgardt et al. 2008; Marks & Kroupa 2010; Zonoozi et al. 2011; Hasan & Hasan 2011) and young star clusters (Littlefair et al. 2003; Chen et al. 2007). Notably, the initial setup

employed here (all massive stars in binaries, fully mass-segregated cluster) are the very first ones ever computed under such extreme conditions.

2.2. N-body integration, stellar evolution and stellar hydrodynamics

The initial models, constructed as above, are dynamically evolved using the state-of-the-art direct N-body integrator "NBODY6" (Aarseth 2003) which takes advantage of the remarkable hardware accelerated computing capacity of a Graphical Processing Unit (GPU) while integrating the centers of masses. Algorithmically, the most important feature of NBODY6 is that it applies regularization techniques (Aarseth 2003) to resolve close encounters, making them highly accurate and therefore uniquely suitable for this work. However, when there are a significant number of primordial binaries, their regularized orbits can currently be integrated only on the much slower host workstation processors, which bottlenecks the GPU's hardware acceleration significantly. No external tidal field is applied during the N-body integration as the gravitational field structure of LMC is currently unclear.

In addition to integrating the point-mass motion, NBODY6 also employs analytical but welltested stellar evolution recipes (Hurley et al. 2000) to evolve the individual stars. These prescriptions are based on model stellar evolution tracks computed by Pols et al. (1998). The wind mass loss of all massive stars are taken into account using the empirical formula of Nieuwenhuizen & de Jager (1990), while they are on the main sequence. The mass loss rates are, of course, appropriately modified on the giant branches and other evolved phases for stars of all masses (see Sec. 7 of Hurley et al. 2000). The code incorporates the physics of stellar binary evolution as well (Hurley et al. 2002). It also includes detailed models for tidal interactions between stars and recipes for the outcomes of mergers between different types of stars and stellar remnants (see Table 2 of Hurley et al. 2002 for a summary).

Since mergers among main-sequence (hereafter MS) stars have substantial consequences in our results (Sec. 3), we summarize here the treatment of a merger between two MS stars in NBODY6 (which follows Hurley et al. 2002 schemes; see also Hurley et al. 2005). When two MS stars collide (a collision between two single MS stars or between two MS components in a binary due to eccentricity induced by close encounters and/or due to encounter hardening), it is assumed that (a) the merged product is a MS star with the stellar material completely mixed and (b) no mass is lost from the system during the merger process. The no mass-loss assumption is based on the results of SPH simulations of MS-MS mergers (*e.g.*, Sills et al. 2001) but such calculations yield only a limited amount of mixing. The rejuvenated age of the merged MS star is determined depending on the amount of unburnt hydrogen fuel gained by the hydrogen-burning core as a result of the mixing. In case of a mass transfer across a MS-MS binary, distinction is made between the cases when the original accretor MS star has a radiative or a convective core. For a convective core, the core grows with the gain of mass and mixes with the unburnt hydrogen fuel so that the accreting MS star appears younger. For the case of a radiative core, the fraction of the hydrogen burnt in

the hydrogen-burning core remains nearly unaffected by the gain of mass so that the effective age of the MS star decreases. The effective age is determined so as to keep the elapsed fraction of its MS lifetime unchanged.

The initial cluster mass of $M_{cl}(0) \approx 10^5 M_{\odot}$ in our models corresponds to N(0) = 170667 stars. To our knowledge, direct N-body computations with such a large number of stars, where the clusters are fully mass-segregated and all the massive stars are in binaries, are being reported for the first time. We evolve 4 initial models with the above N(0), generated using different random number seeds, until ≈ 3 Myr. We take this age as an upper limit of the age of R136 (Crowther et al. 2010; Portegies Zwart et al. 2010). We do all the computations on "NVIDIA 480 GTX" GPU platforms.

3. Results

From the above computations, we trace the bodies that are ejected from the clusters during their evolution (within ≈ 3 Myr). We consider a single-star/binary/multiplet to be a runaway member from its host cluster if it is found moving away from the cluster beyond R > 10 pc distance from the cluster's center of density. Although our primary focus is on the runaway VMSs, we consider the whole mass spectrum of ejected stars as well.

Fig. 2 shows the projected snapshots of the runaways with masses $M > 3M_{\odot}$, combined from the 4 computations, at t = 1 Myr and 3 Myr evolutionary times. It can be seen that by t = 3Myr there are a significant number of fast runaway VMSs with total (3-dimensional) velocities upto $\approx 300 \text{ km s}^{-1}$ and a few fast VMSs are already present at t = 1 Myr. All these runaways are on their MSs and hence are OB stars. We note that the vast majority of the massive ejected members are single stars — only 2 of the massive ejecta from our computations are found in hard binaries. We shall discuss the multiplicity properties of the ejected stellar population in detail in a future paper.

It is worthwhile to note that although our adapted canonical IMF has a $150M_{\odot}$ upper limit, our models yield single-star runaways with masses upto $\approx 250M_{\odot}$ within t < 3 Myr, considerably exceeding the widely accepted $150M_{\odot}$ limit. A few of such members are also found bound to each of our model clusters within the same evolutionary period. These VMSs form when massive binary components merge as a result of encounter hardening (Heggie 1975; Banerjee & Ghosh 2006) of these binaries and/or eccentricities induced to them by close encounters. It is the adapted relatively small and narrow orbital period distribution of the massive binaries ($m_s > 20M_{\odot}$), conforming with the observed properties of O-type stellar binaries (see Sec. 2.1), that makes such mergers probable, leading to the formation of single stars with $m_s > 150M_{\odot}$. On the other hand, it is these hard, massive binaries that can efficiently drive the VMS runaways (see Sec. 3.1). In other words, the possibility of the presence of runaway VMSs naturally leads to the formation of VMSs (bound or ejected), in the course of the evolution of the cluster, with masses significantly exceeding the canonical upper limit, even though the cluster's IMF is intrinsically canonical. Therefore, the observed super-canonical VMSs in R136, with inferred individual initial masses up to $\approx 320 M_{\odot}$, do not necessarily imply an IMF with an upper-limit greatly exceeding the canonical limit as argued by Crowther et al. (2010): the $m_s > 150 M_{\odot}$ single-star members can as well be accounted for as recent massive binary merger products.

Each of our computed models yields a few of such super-canonical single-star members. Because of their substantial gravitational focussing (Spitzer 1987), they are involved in very frequent close encounters with other massive binaries, thereby being vulnerable to being ejected from the cluster. Three of our 4 computed clusters have produced super-canonical single-star runaways with $M > 150 M_{\odot}$ and the most massive merger product has been ejected from 2 of the models.

3.1. VFTS 682: a very likely runaway from R136

To have an understanding of the spectrum of velocities with which the stars run away, we plot their 3-dimensional velocities V as a function of their instantaneous masses M at t = 1 Myr and 3 Myr as shown in Fig. 3. The data points from all the computations have been compiled in this figure, which are distinguished by the different symbols. We note two trends in this plot, *viz.*, (a) there is a lower boundary of the scatter in V that increases moderately with M and (b) the upper boundary of this scatter is independent of M. These trends are vividly apparent from the plot at t = 3 Myr (Fig. 3, lower panel) where there is a significantly larger number of runaways. No well-defined boundaries can, of course, be drawn in this plot and the above mentioned boundaries are meant to indicate net trends.

To understand these trends, we first note that an ejected single star of mass M and velocity V can appear in two main ways, viz., (i) it is ejected due to a kinetic energy (K.E.) boost in a close, super-elastic encounter (Heggie 1975) with a hard binary where no exchange of members has occurred (a flyby encounter) and (ii) it is ejected from a hard binary being replaced by a more massive star (an exchange encounter). In both cases, the K.E. of ejection is of the order of the binary's binding energy, on average. The trend of the lower boundary can be understood by noting that a single star is likely to experience a flyby in a strong encounter with a hard binary (most of them have nearly equal mass components in our model) only if the binary components are more massive than the intruder, since otherwise the latter is likely to get trapped in the binary by exchanging with one of its (lighter) members. In other words, to recoil a mass M in a flyby encounter, one needs a binary with components of mass $m_s \gtrsim M$. Similarly, a star of mass M can preferentially be ejected from a binary only by being replaced by an intruder of mass $m_s \gtrsim M$. Since the ejected star, in both cases, will typically have a K.E. of the order of the binary's binding energy (Heggie 1975; Heggie et al. 1996), we have $MV^2 \sim m_s^2/a$, where a is the binary's semi-major-axis. Hence the condition $m_s \gtrsim M$ implies $V^2 \gtrsim M/a$; the smallest possible ejection velocity increases with M, for a given a. Hence, the widest (hard) binaries in our model give rise to the lower boundary of the scatter in Fig. 3 (lower panel). Indeed, the eye-estimated lower limit of the data for the lower mass ejecta can be well represented by a curve $V \propto M^{1/2}$ shown by the pink line segment in Fig. 3 (lower panel). This is also true for the massive end; their lower boundary can be represented by another curve (the green line segment) but with the same proportionality. The discontinuity is expected due to that in the binary period distribution (*c.f.* Sec. 2.1; Fig. 1).

On the other hand, the upper boundary of the plot is formed by the ejecta generated by binaries having the highest binding energies. Fig. 1 shows that the hardest binaries are also the most massive ones, as a result of our chosen primordial binary distribution (see Sec. 2.1). They can therefore eject stars over the entire mass range with K.E. of the order of their binding energy forming the upper boundary that is independent of M. Note that as an order of magnitude estimate, the highest binding energies are $\sim 10^6 - 10^7 M_{\odot} \text{ pc}^2 \text{ Myr}^{-2}$ which yield $V \sim 10^{2.5} - 10^3 \text{ km s}^{-2}$. This indeed agrees with the highest Vs in Fig. 3 in terms of order of magnitude.

In Fig. 3 (lower panel) it can be seen that the median of the ejection velocities (thick black line) tend to $V \approx 50$ km s⁻¹ for the most massive runaways and the corresponding quartiles (thin black lines) span between about 40 – 60 km s⁻¹. Taking into account the outliers with V smaller than the first quartile in the massive end of the M - V plot, these ejection velocities are similar to the inferred true velocity of VFTS 682 (Bestenlehner et al. 2011). This result, therefore, already strongly indicates that VFTS 682 is a typical runaway VMS from R136. The highest V reached in our computations, however, exceeds 300 km s⁻¹ as can be read from Fig. 3.

We further inspect that all of our computations eject VMSs with kinematic properties agreeing fairly with those of VFTS 682, *viz.*, $V \approx 40$ km s⁻¹, $R \approx 30$ pc and $M \approx 150 M_{\odot}$. Such instances are shown in Table 1. These results dictate that the VFTS 682 is an expected, very likely runaway VMS from R136.

As additional information to the reader and for convenience of comparison with observations, we provide the data corresponding to Fig. 3 in the form of an online table (Table 2). In addition to the 3-dimensional velocities and the (instantaneous) masses of all the runaways from all of our computations, we also provide the corresponding line-of-sight and tangential velocities and projected positions. For the aid of the reader in doing further analyses, we also provide the corresponding components of the positions and the velocities in an additional online table (Table 3).

3.2. Another runaway: 30 Dor 016

Another notable VMS in the 30 Doradus is 30 Dor 016 which is also thought to be a runaway from the central R136 cluster (Evans et al. 2010). This star, located at ≈ 120 pc projected distance from R136, has a radial velocity of ≈ 85 km s⁻¹ and its mass is inferred to be $\approx 90M_{\odot}$ (see Evans et al. 2010 and references therein). The possibility of #016 having a close companion being quite unlikely as these authors conclude based on VFTS multi-epoch spectroscopy, it is very likely a runaway from R136. Given that this VMS is about 1 Myr old (Evans et al. 2010), its projected distance implies a minimum of ≈ 120 km s⁻¹ tangential velocity. Combining this with its radial velocity, #016 has at least ≈ 150 km s⁻¹ 3-dimensional velocity. Two of our computations are indeed found to eject runaways with similar properties which are shown in Table 4.

3.3. Mass-dependence of runaway stars

It is very interesting to study the mass (or spectral class) dependence of the runaway members as it directly points to the pure dynamical nature of the ejection process. Although the number of stars bound to the cluster decreases strongly with increasing stellar mass, more massive stars and binaries are more centrally concentrated due to mass segregation and hence interact with each other more efficiently and frequently. This causes the runaway fraction of stars (defined as the ratio of the number of stars, within a bin around mass M, moving away from the cluster at R > 10pc to the total number of stars in the whole system, *i.e.*, including all the bound and the ejected members, within the same mass bin) to increase with the stellar mass as shown in Fig. 4, where the outcomes of all the computations are overplotted at t = 1 Myr and 3 Myr. In Fig. 4, the ejected fraction g(M) increases considerably with M for $M \gtrsim 5M_{\odot}$ but remains nearly flat and small for lower M. This is probably an artifact of our initial binary population where only the stars with $m_s > 5M_{\odot}$ are in binaries and therefore are efficient in ejecting only those members which are more massive than $5M_{\odot}$. Current technology does not allow us to perform direct N-body integrations of R136-type clusters in which all stars are initially in binaries. Such computations are available only for moderate mass clusters (Kroupa 1998; Kroupa et al. 2001).

4. Discussions and outlook

In the present work, we have computed the dynamical evolution of model clusters whose structure conform with the observed global properties of R136 — the central massive cluster in the 30 Dor complex of the LMC, using the direct N-body integration method. The evolution of the individual stars, chosen initially from the canonical IMF with the standard $150M_{\odot}$ upper cutoff (Weidner & Kroupa 2004), has also been incorporated and as well the evolution of the individual binaries. We focus on the ejection of massive stars from our model clusters which is a process that depends crucially on the properties of the primordial binaries in the cluster. For computational simplicity, we have taken only the stars with initial masses $m_s > 5M_{\odot}$ to be in binaries (see Sec. 2.1) which are the only ones that are efficient in ejecting the massive stars. Hence, the properties of the massive runaways are not expected to be affected significantly by the absence of lower mass binaries.

Recent observations of the R136 and the 30 Dor region have raised fundamental questions regarding massive star formation mechanisms. In particular, the apparently isolated and relatively slow-moving single VMS VFTS 682 has raised suspicion that it might be an instance of isolated massive star formation (Bestenlehner et al. 2011; see Sec. 1). Additionally, the presence of single VMSs in R136 with inferred initial masses upto $\approx 320M_{\odot}$ has questioned the canonical $150M_{\odot}$ upper limit of the IMF (Crowther et al. 2010).

The most important outcome of our computations is the confirmation that a "slow runaway", with a 3-dimensional velocity similar to that of VFTS 682, is in fact the most probable type of ejected VMS from a R136-like cluster (*c.f.* Fig. 3; Sec. 3.1). In fact, all of our computed models yield one or more runaways with kinematic properties agreeing fairly with those of VFTS 682 (*c.f.* Table 1). Given such a likeliness of a VFTS 682-type runaway from R136, this apparently isolated star clearly does *not* imply isolated massive star formation and it is very likely a former member of R136.

Furthermore, as explained in Sec. 3, massive, close binaries are necessary to dynamically eject VMSs from star clusters, which, in turn, are susceptible to merge due to their hardening and/or eccentricity-pumping, by the frequent close encounters that they receive. As our computations show (see Sec. 3), such massive binary mergers can easily produce single stars, within a few Myr, with masses well exceeding the $150M_{\odot}$ upper limit, even if the cluster begins with the canonical upper limit. Our 4 computations have produced upto $\approx 250M_{\odot}$ members and merger products upto $\approx 300M_{\odot}$ are possible if the most massive binaries merge. Therefore, it doesn't seem to be a surprise that R136 has upto $\approx 320M_{\odot}$ single-star members, given the large uncertainties in the stellar evolution models used to infer the masses (see Crowther et al. 2010 and references therein) and the presence of these super-canonical VMSs (or the presence of a super-saturated mass function) is *not* an indication that R136 was born with an IMF having an upper limit that substantially exceeds the widely accepted $150M_{\odot}$ limit. These VMSs can as well be massive binary mergers.

It is, of course, important to note that there are aspects in our assumptions and initial conditions that favor ejection of VMSs and formation of massive merger products. First, the assumption of no mass-loss during MS-MS mergers (see Sec. 2.2) is an idealization. Although SPH computations indicate that no mass is lost during a MS-MS collision (Sills et al. 2001), the studied collisions are typically between low mass stars and such mass conservation is not necessarily true for massive MS-MS mergers. Furthermore, the merged MS star can spin rapidly, even beyond break-up, in which case the net mass gain would be much smaller or nil. Second, the assumption of a complete mixing (see Sec. 2.2) is also an idealization; it is possible that the denser helium-rich core(s) preferably sink to the center of the merger product resulting only a partial mixing of unburnt hydrogen with the helium core. This would lead to a partial refuelling or rejuvenation of the merged MS stars's core and hence a smaller lifetime. In other words, the treatment of complete mixing maximizes the lifetime of the merged star and hence its probability of getting dynamically ejected and/or being observationally detected. Although idealized, these conditions are those which can currently be adapted at best in a direct N-body calculation; other widely-used direct N-body codes such as the "NBODY6++" (Spurzem 1999) and the "STARLAB" (Portegies Zwart et al. 2001) also utilize similar synthetic stellar evolution and merger recipes.

Third, the VMS ejection and the massive merger formation are also facilitated by our adapted

initial or primordial mass segregation (see Sec. 2.1). While the motivation for choosing this condition is indeed to maximize these effects, primordial mass segregation is inferred to be true for several Galactic globular clusters (Baumgardt et al. 2008; Marks & Kroupa 2010; Strader et al. 2011) and open clusters (*e.g.*, Bonnell & Davies 1998; Littlefair et al. 2003; Chen et al. 2007). An important outlook would be to study the effects of a varying degree of initial mass segregation.

Another ingredient that causes ejection of runaway VMSs and the presence of $m_s > 150 M_{\odot}$ VMSs in our computations likely, is the presence of relatively close primordial binaries beyond $m_s > 20 M_{\odot}$ (see Sec. 2.1). However, such a binary distribution is in accordance to the observational fact that O-stars are generally found in close binaries. Notably, the range of the O-star binaries' initial orbital periods in our models is taken to be similar to the observed one (Sana & Evans 2011). In this context, recall that we adapt a P-distribution that follows a single Opik's law and also take the binary mass-ratios (q) close to unity (see Sec. 2.1). However, the P-distribution of O-stars in O-rich clusters is observed to follow a bi-uniform distribution in $\log_{10} P$ with the break at $P \approx 10$ days; there is a significant overabundance of binaries (comprising 50%-60% of the O-star binary population) for $P \leq 10$ days (see Eqn. 5.2 of Sana & Evans 2011). Furthermore, their massratios are found to be uniformly distributed between $0.2 \le q \le 1.0$ (Sana & Evans 2011). A very important development would be to incorporate such more realistic distributions of O-star binaries orbital periods and mass-ratios. In fact, the Sana & Evans (2011) P-distribution would even more strongly favor the ejection of VMSs and the formation of super-saturated stars than the presently adapted distribution due to the overabundance of $P \lesssim 10$ days binaries in the former distribution. This would, of course, be at least partially counter-balanced by the q-distribution; the smallest qgives a binary with a binding energy smaller by a factor of a few for the same primary-mass and semi-major-axis. It is, therefore, an essential outlook to study the net outcome of such effects. However, note that the gross conclusions, as obtained from the present models, are unlikely to get affected by these details since the range of P and hence the range of binary binding energies are indeed taken to be similar.

Finally, note that the chosen masses of the initial Plummer clusters are the upper mass limit of that of R136 ($\approx 10^5 M_{\odot}$; Crowther et al. 2010). A lower mass limit of R136 is $\approx 5 \times 10^4 M_{\odot}$ (Weidner & Kroupa 2004). This being only by a factor of two smaller than the upper limit, we do not expect that the results presented here would be affected significantly had we chosen the lower mass limit as the total initial cluster mass.

A corollary of our above two results is that runaway VMSs and super-canonical VMSs (with masses exceeding the canonical upper-limit) would coexist, in general. Of course, as explained in Sec. 3, the latter type of VMSs can easily be ejected from their host clusters and may be found only as runaways. It would be worthwhile to search for other massive (and young enough) star clusters, in addition to R136, where such super-canonical VMSs exist and the clusters can be related to VMS runaways at the same time. Incidentally, the VMS ζ Pup ($\approx 70M_{\odot}$), whose kinematics indicate that it is a runaway from the Vela R2 association, has recently been inferred to be a merger product of at least two massive stars (Vanbeveren 2011). The main drawback of this study is the incompleteness of the primordial binary population. As already stressed earlier, the absence of initial binaries for $m_s < 5M_{\odot}$ is anyway unlikely to significantly influence the ejected stellar population for $M \gtrsim 5M_{\odot}$ which justifies such a truncation for our purposes. The truncated primordial binary population, of course, has effects on less massive ejecta which are pointed out in Sec. 3. The purpose of eliminating the lower mass binaries is, of course, computational ease. The presence of binaries substantially diminishes the speed of direct N-body computations (even on GPU platforms; see Sec. 2.2) and such computations with a full spectrum of primordial binaries (*i.e.*, 100% primordial binary fraction) of models of the mass that we use in this study (*i.e.*, $N \approx 170000$; see Sec. 2.2) are currently prohibitive even with the fastest available GPUs and workstation processors. Nevertheless, we wish to emphasize again that our computations in this study are the largest sized direct N-body computations of initially fully mass-segregated clusters in which all massive stars are in binaries reported so far, thanks to the remarkable boost of computing speed provided by the recent GPUs (see NVIDIA GEFORCE Homepage) and to the efficient numerical algorithms of NBODY6 (Aarseth 2003). These calculations represent the first-time attempt to directly evolve a real-sized massive star cluster.

An immediate improvement over our work is, of course, to explore a full primordial binary spectrum and the effect of their varied distribution functions which, we expect, will become plausible in the near future given the continuing remarkable algorithmic improvements of NBODY6 and the availability of increasingly faster GPUs. A more accurate structural modelling of R136 is also pending once its dimensions are more clearly settled (see Sec. 2.1).

In conclusion, our calculations imply that the observed VMSs outside R136 and also its bound VMS members are fully consistent with the standard paradigm of massive star formation exclusively in dense environments and following the canonical IMF. Hence, the observations discussed here cannot be considered as instances violating these regimes.

We are thankful to Sverre Aarseth of the Institute of Astronomy, Cambridge, U.K., for his effort in the continuing remarkable improvements of NBODY6 and his gracious help during our computations. We are also thankful to Keigo Nitadori of RIKEN, Japan, for his developments that resulted in the exemplary hardware-acceleration of NBODY6. We thank the anonymous referee whose suggestions have improved the quality of the manuscript substantially.

REFERENCES

NVIDIA GEFORCE Homepage: http://www.nvidia.com/object/geforce_family.html Aarseth, S.J., 2003, "Gravitational N-Body Simulations", Cambridge University Press. Andersen, M. et al. 2009, ApJ, 707, 1347. Banerjee, S. & Ghosh, P. 2006, MNRAS, 373, 1188.

- Baumgardt, H., De Marchi, G. & Kroupa, P. 2008, ApJ, 685, 247.
- Bestenlehner et al. 2011, A&A, 530, L14.
- Bonnell, I.A. & Davies, M.B. 1998, MNRAS, 295, 691.
- Bonnell, I.A., Vine, S.G. & Bate, M.R. 2004, MNRAS, 349, 735.
- Chen, L., de Grijs, R. & Zhao, J.L. 2007, AJ, 134, 1368.
- Clarke, C.J. & Pringle, J.E. 1992, MNRAS, 255, 423.
- Crowther, P.A., Schnurr, O., Hirschi, R., et al. 2010, MNRAS, 408, 731.
- Evans, C.J. et al. 2010, ApJ, 715, L74.
- Gvaramadze, V.V., Kroupa, P. & Pflamm-Altenburg, J. 2010, A&A, 519, A33.
- Gvaramadze, V.V., Pflamm-Altenburg, J. & Kroupa, P. 2011, A&A, 525, A17.
- Hasan, P. & Hasan, S.N. 2011, MNRAS, 413, 2345.
- Heggie, D.C. 1975, MNRAS, 173, 729.
- Heggie, D.C., Hut, P. & McMillan S.L.W. 1996, ApJ, 467, 539.
- Hunter D.A., Shaya E.J., Holtzman J.A., Light R.M., O'Neil E.J. Jr. & Lynds, R. 1995, ApJ, 448, 179.
- Hurley, J.R., Pols, O.R. & Tout, C.A. 2000, MNRAS, 315, 543.
- Hurley, J.R., Tout, C.A. & Pols, O.R. 2002, MNRAS, 329, 897.
- Hurley, J.R., Pols, O.R., Aarseth, S.J. & Tout, C.A. 2005, MNRAS, 363, 293.
- Kroupa, P. 1995a, MNRAS, 277, 1491.
- Kroupa, P. 1995b, MNRAS, 277, 1507.
- Kroupa, P. 1998, MNRAS, 298, 231.
- Kroupa, P. 2001, MNRAS, 332, 231.
- Kroupa, P., Aarseth, S. & Hurley, J. 2001, MNRAS, 321, 699.
- Kroupa, P. 2008, in Aarseth, S.J., Tout, C.A. & Mardling, R.A., eds, Lecture Notes in Physics Vol. 760, Initial Conditions for Star Clusters. Springer-Verlag, Berlin, p. 181.
- Kroupa, P. & Petr-Gotzens, M.G. 2011, A&A, 529, A92.

- Kroupa, P., Weidner, C., Pflamm-Altenburg, J., Thies, I., Dabringhausen, J., Marks, M. & Maschberger, T. 2011, to appear in G. Gilmore (ed.) "Planets, Stars & Stellar Systems", Springer.
- Kuiper, R., Klahr, H., Beuther, H. & Henning, T. 2010, ApJ, 722, 1556.
- Leonard, P.J.T. & Duncan, M.J. 1988, AJ, 96, 222.
- Leonard, P.J.T. & Duncan, M.J. 1990, AJ, 99, 608.
- Littlefair, S.P., Naylor, T., Jeffries, R.D., Devey, C.R. & Vine, S. 2003, MNRAS, 345, 1205.
- Mackey, A.D. & Gilmore, G.F. 2003, MNRAS, 338, 85.
- Marks, M. & Kroupa, P. 2010, MNRAS, 406, 2000.
- Marks, M., Kroupa, P. & Oh, S. 2011, MNRAS, arXiv:1106.5050 (preprint).
- Nieuwenhuizen H. & de Jager C. 1990, A&A, 231, 134.
- Pflamm-Altenburg, J. & Kroupa, P. 2010, MNRAS, 404, 1564.
- Pols O.R., Schröder K.P., Hurley J.R., Tout C.A. & Eggleton P.P. 1998, MNRAS, 298, 525.
- Portegies Zwart, S.F., McMillan, S.L.W., Hut, P. & Makino, J. 2001, MNRAS, 321, 199.
- Portegies Zwart, S.F., Pooley, D. & Lewin W.H.G. 2002, ApJ, 574, 762.
- Portegies Zwart, S.F., McMillan, S.L.W. & Gieles, M. 2010, ARA&A, 48, 431.
- Sana, H. & Evans, C.J. 2011, IAUS, 272, 474.
- Schilbach, E., & Röser, S. 2008, A&A, 489, 105.
- Sills, A., Faber, J.A., Lombardi, J.C., Rasio, F.A. & Warren, A.R. 2001, ApJ, 548, 323.
- Spitzer, L.Jr. 1987, "Dynamical Evolution of Globular Clusters", Princeton University Press.
- Spurzem, R. 1999, J. Comp. App. Math., 109, 407.
- Strader, J., Cladwell, N. & Seth, A.C. 2011, AJ, 142, 8.
- Vanbeveren, D. 2011, in "Four decades of research on massive stars", arXiv:1109:6497 (preprint).
- Weidner, C. & Kroupa, P. 2004, MNRAS, 348, 187.
- Zonoozi, Akram Hasani, Küpper, A.H.W., Baumgardt, H., Haghi, H., Kroupa, P. & Hilker, M. 2011, MNRAS, 411, 1989.

This preprint was prepared with the AAS LATEX macros v5.2.

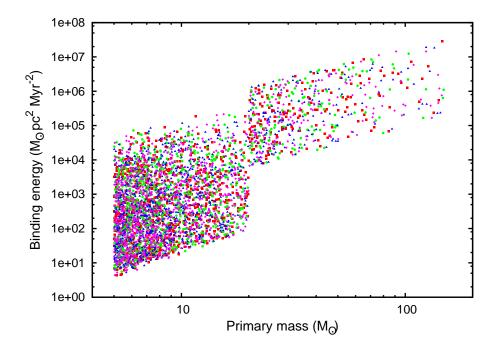


Fig. 1.— The binding energies of the initial binaries in our computed models as a function of their primary masses, where the two groups of binaries are clearly distinguishable across $20M_{\odot}$. The binaries from the 4 initial models (see Sec. 2.2) are superimposed which are distinguished by the different symbols. Binaries with primary masses > $20M_{\odot}$ are assigned significantly smaller and narrowly distributed orbital periods than the other group (see Sec. 2.1) making the former ones significantly harder. The range of binding energies compares well with that of observed O-star binaries (Sana & Evans 2011).

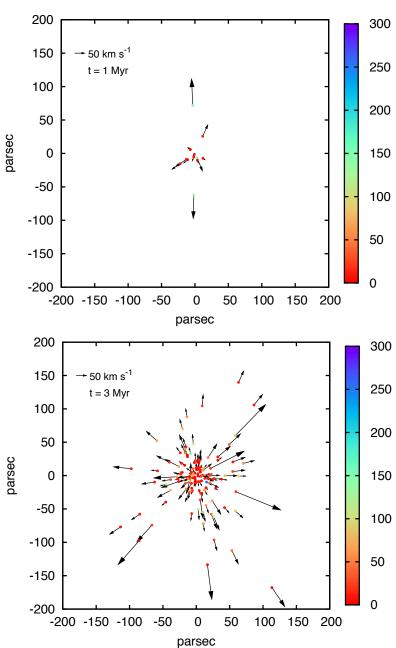


Fig. 2.— Snapshots of runaway stars (a single filled circle) with $M > 3M_{\odot}$ at t = 1 Myr (top) and 3 Myr (bottom) evolutionary times as obtained from our computations. The snapshots from the 4 computations are superimposed in each panel. The stars are colour-coded according to their masses at age t, the values in the colour code (colour-bar on the right hand side) being in M_{\odot} . The direction of the arrow that originates from each star gives its direction of motion in the plane of the snapshot while its length is proportional to the 3-dimensional velocity of the star, the scale being shown at the upper-left corner of each panel. It can be seen that there are a significant number of fast runaway VMSs by t = 3 Myr with 3-dimensional velocities reaching upto ≈ 300 km s⁻¹ and a few fast VMSs are already present at t = 1 Myr (also, see Fig. 3). See text for details.

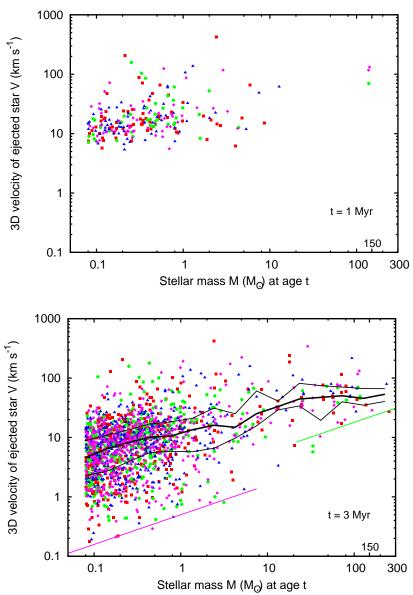


Fig. 3.— The 3-dimensional velocity V vs. the mass M of all the runaway single stars (filled symbols) at t = 1 Myr (top) and 3 Myr (bottom) as obtained from our calculations. Different symbols represent the outcomes from different computations. The thick black line in the bottom panel is the median of the scatter along the V axis and the thin black lines are the corresponding first and the third quartiles. In computing these percentiles, the data-points are divided into 15 equal bins in the logarithmic scale over the range $0.05M_{\odot} < M < 300M_{\odot}$. At the massive end, the scatter lies within the quartile range of about 40 - 60 km s⁻¹ (bottom panel) in striking similarity with the inferred true velocity of VFTS 682. The lower boundary to the majority of the data-points can be well represented by the power-law $V \propto M^{1/2}$, which are the slim pink and the green line segments (bottom panel). The percentiles and the lower boundaries are constructed only for the bottom panel (t = 3 Myr) as the data in the top panel (t = 1 Myr) is much sparser. See text for further details.

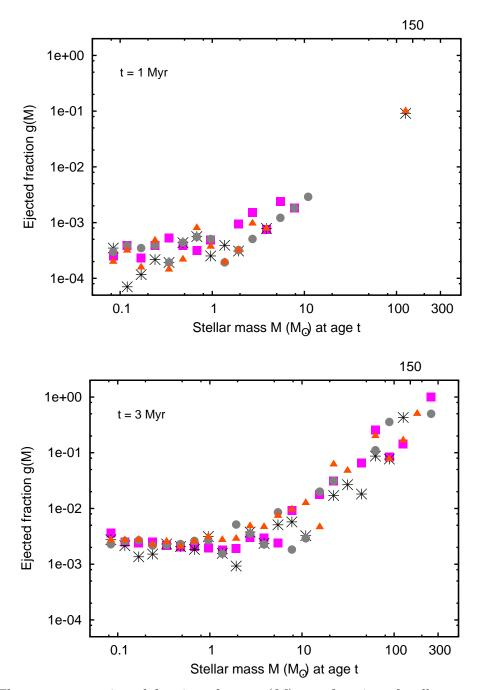


Fig. 4.— The runaway or ejected fraction of stars g(M) as a function of stellar mass M at t = 1Myr (top) and 3 Myr (bottom). The masses are divided into 25 equal bins in the logarithmic scale over the range $0.05M_{\odot} < M < 300M_{\odot}$. The outcomes from all the computations, which are distinguished by the different symbols, are overplotted in each panel. For $M \gtrsim 5M_{\odot}$, g(M)increases considerably and becomes nearly unity for the most massive bin. This indicates that the dynamical ejection process becomes increasingly important with increasing stellar mass such that the most massive members are nearly all ejected. The flatness of g(M) for $M \lesssim 5M_{\odot}$ may be an artifact of the primordial binary population adapted in the computations. See text for details.

Table 1. A list of runaway single stars with properties fairly close to those of VFTS 682, as obtained from our computations. The columns are as follows: Col. (1): model number, Col. (2): evolutionary time t at which the runaway is detected, Col. (3): mass M of the runaway at t,

Col. (4): its distance R from the cluster's center of density and Col. (5): its 3-dimensional velocity V. M, R and V of these runaway stars agree fairly with those estimated observationally for VFTS 682 (last line; Bestenlehner et al. 2011).

model number	time t (Myr)	mass $M~(M_{\odot})$	distance R (pc)	velocity $V \ (\mathrm{km \ s^{-1}})$
1	2.8	256.4	31.9	27.5
	3.2	135.9	26.6	34.8
2	2.6	126.4	27.7	45.7
	2.6	125.9	29.9	49.4
3	2.6	106.9	45.7	27.3
4	1.9	169.1	29.3	29.0
	1.9	116.9	35.2	32.8
VFTS 682	< 3.0	≈ 150.0	≈ 30.0	≈ 40.0

Table 2. Data for all the runaway stars as obtained from all of our computations at 1 Myr and 3 Myr. The columns are as follows: Col. (1): mass M of the runaway at 1 Myr/3 Myr, Col. (2): its tangential velocity v_t (all velocities are relative to the cluster's center of mass)^a, Col. (3): line-of-sight or radial velocity v_{rad}^{b} , Col. (4): 3-dimensional velocity V, Col. (5): its projected distance r from the cluster's center of density, Col. (6): $1 \Rightarrow$ single, $2 \Rightarrow$ binary and Col. (7): identity of the star I.

$M~(M_{\odot})$	$v_t \; (\mathrm{km \; s^{-1}})$	$v_{\rm rad}~({\rm km~s^{-1}})$	$V \ (\mathrm{km} \ \mathrm{s}^{-1})$	r (pc)	single/binary	Ι
5.9	60.0	-25.9	65.3	15.3	1	1626
8.6	10.4	10.7	15.0	9.1	1	960
0.2	8.4	8.8	12.2	7.9	1	4491
0.4	15.8	44.8	47.5	5.8	1	6332
0.3	6.8	3.3	7.6	9.6	1	8042
40.5	6.5	-8.2	10.4	19.5	2	170968
94.0	50.3	209.9	215.8	83.7	1	10
236.3	31.3	-72.8	79.2	9.4	1	5

^aThe reference frame is chosen fixed and originated at the cluster's center of mass. Its axes are taken to be oriented arbitrarily as there is no preferred directionality due to the absence of an external field. All the projections are taken on the x - y plane.

^bThe velocity component normal to the plane of projection or the z velocity component is simply taken to be the radial velocity due to the arbitrariness in the choice of the coordinate axes. The corrections due to the spatial extent is negligible for the distance of R136.

Note. — The full Table 2 can be accessed online in the electronic edition of the journal (see http://tinyurl.com/3kdy64g for a text version). Examples of its data are shown here to indicate its format.

Table 3. Data for all the runaway stars as obtained from all of our computations at 1 Myr and 3 Myr. The columns are as follows: Col. (1): mass M of the runaway at 1 Myr/3 Myr, Col. (2): its

identity I, Col. (3-5): components of its position relative to the cluster's center of density^c,

Col. (6-8): components of its velocity relative to the cluster's center of mass, Col. (9) $1 \Rightarrow$ single, $2 \Rightarrow$ binary.

$M~(M_{\odot})$	Ι	$x \ (pc)$	$y~({ m pc})$	$z~({ m pc})$	$v_x \ (\mathrm{km} \ \mathrm{s}^{-1})$	$v_y \ (\mathrm{km} \ \mathrm{s}^{-1})$	$v_z \ (\rm km \ s^{-1})$	single/binary
5.9	1626	-12.6	-8.7	-6.5	-49.7	-33.6	-25.9	1
8.6	960	-6.9	5.9	9.0	-8.0	6.7	10.7	1
0.2	4491	4.4	6.6	8.8	3.4	7.6	8.8	1
0.4	6332	-2.2	5.3	16.4	-6.5	14.5	44.8	1
0.3	8042	-6.8	-6.7	4.5	-4.7	-4.9	3.3	1
40.5	170968	-16.1	-11.1	-25.2	-5.4	-3.5	-8.2	2
107.2	170726	10.7	-55.2	47.6	6.3	-32.7	28.2	2
236.3	5	-8.8	-3.4	-94.9	-7.8	-30.3	-72.8	1

^cThe reference frame is chosen fixed and originated at the cluster's center of mass. Its axes are taken to be oriented arbitrarily as there is no preferred directionality due to the absence of an external field.

Note. — The full Table 3 can be accessed online in the electronic edition of the journal (see the URL http://tinyurl.com/6fepz6b for a text version). Examples of its data are shown here to indicate its format.

Table 4. A list of runaway single stars with M, R and V similar to those of 30 Dor 016 (last line; Evans et al. 2010 and references therein), as obtained from our computations. The meanings of the columns are the same as in Table 1.

model number	time t (Myr)	mass $M~(M_{\odot})$	distance R (pc)	velocity $V \ (\mathrm{km \ s^{-1}})$
3	3.1	90.9	103.3	144.9
4	1.3	138.6	122.0	131.8
30 Dor 016	≈ 1.0	≈ 90	≈ 120	≈ 150