Covalency, double-counting and the metal-insulator phase diagram in transition metal oxides

Xin Wang,¹ M. J. Han,^{2,*} Luca de' Medici,³ Hyowon Park,⁴ C. A. Marianetti,⁵ and Andrew J. Millis²

¹Condensed Matter Theory Center, Department of Physics,

University of Maryland, College Park, MD 20742, USA

²Department of Physics, Columbia University, 538 West 120th Street, New York, NY 10027, USA

³Laboratoire de Physique des Solides, Université Paris-Sud,

CNRS, UMR 8502, F-91405 Orsay Cedex, France

⁴Department of Applied Physics and Applied Mathematics and Department of Physics,

Columbia University, New York, New York 10027, USA

⁵Department of Applied Physics and Applied Mathematics,

Columbia University, New York, New York 10027, USA

(Dated: November 27, 2021)

Dynamical mean field theory calculations are used to show that for late transition-metal-oxides a critical variable for the Mott/charge-transfer transition is the number of *d*-electrons, which is determined by charge transfer from oxygen ions. Insulating behavior is found only for a narrow range of d-occupancy, irrespective of the size of the intra-d Coulomb repulsion. The result is useful in interpreting 'density functional +U' and 'density functional plus dynamical mean field' methods in which additional correlations are applied to a specific set of orbitals and an important role is played by the 'double counting correction' which dictates the occupancy of these correlated orbitals. General considerations are presented and are illustrated by calculations for two representative transition metal oxide systems: layered perovskite Cu-based "high- T_c materials, an orbitally nondegenerate electronically quasi-two dimensional systems, and pseudocubic rare earch nickelates, an orbitally degenerate electronically three dimensional system. Density functional calculations yield d-occupancies very far from the Mott metal-insulator phase boundary in the nickelate materials, but closer to it in the cuprates, indicating the sensitivity of theoretical models of the cuprates to the choice of double counting correction and corroborating the critical role of lattice distortions in attaining the experimentally observed insulating phase in the nickelates.

PACS numbers:

I. INTRODUCTION

The strong electronic correlations characteristic of transition metal oxides pose a problem of long-standing interest^{1,2} and great current importance³⁻⁷. In transition metal oxides the important low energy electronic states are derived from the transition metal d-orbitals. In a simple ionic picture the ground state corresponds to a d^n configuration for each transition metal ion, with d-electron number n depending on material. The correlation energy cost involved in changing the d-occupancy is conventionally denoted by U, is defined as $U = E[d^{n+1}] + E[d^{n-1}] - 2E[d^n]$ and is typically large. In a ground-breaking paper Mott¹ argued that if U were large enough relative to the bandwidth then electron repulsion would prohibit conduction, at least at integer valence.

Mott's concept was refined in an important way by Zaanen, Sawatzky and Allen⁸ who noted that correlated electron materials of interest typically contain ligands (for example the O atoms in transition metal oxides) which are close enough in energy to the chemical potential that one must also consider the transfer of an electron from a ligand to a transition metal site. Ref. 8 defined the charge transfer energy $E_{CT} = E[d^{n+1}] - E[d^n] - \varepsilon_p$ with $-\varepsilon_p$ the energy needed to create a hole in a ligand orbital and demonstrated that if U were large but $E_{CT} < U$ then the physics would be controlled by E_{CT} with U play-

ing a relatively minor role. Implicit in this argument is a neglect of correlations on the oxygen sites; the justification is that the number of ligands is large enough and the hole density on the ligands small enough that configurations involving doubly occupied ligand sites may be neglected. The resulting 'charge transfer insulator' paradigm is central to the conventional understanding² of the physics of transition metal oxides.

While density functional band theory (DFT) is the work-horse of materials science⁹, it does not capture the physics of the Mott/charge-transfer insulator transition: theoretical study of charge transfer insulators and other correlated electron materials requires methods which include additional correlations. Such "beyond DFT" methodologies require the identification of a set of orbitals whose correlations are to be treated more accurately, an ansatz for the extra interactions operating among these orbitals, a method of solution of the correlation problem and a prescription for embedding the correlated orbitals into the full electronic structure. In the beyond DFT studies of transition metal oxide materials published to date, the correlated orbitals are taken to be all or a subset of the transition metal d-states, the extra interactions are matrix elements of the Coulomb interaction, projected onto the relevant part of the d-manifold and screened by the other degrees of freedom in the solid, and the method of solution is either a Hartree approximation, which gives the widely used "DFT+U"¹⁰ approach or dynamical mean field theory (DMFT), which gives the "DFT+DMFT"^{3,4} approach. The crucial feature of the embedding is the 'double counting correction'¹⁰⁻¹², which removes correlation contributions from the DFT singleparticle energies. The double-counting correction plays a particularly significant role in charge transfer insulators because it affects the value of the p-d energy difference which is crucial to the physics. However, the double counting correction is not well understood theoretically: several different choices are commonly used¹⁰⁻¹² but no exact prescription is known.

In this paper we argue that the double counting problem should be recast as a problem of determining the occupancy, N_d of the correlated orbitals. Expressing the problem in this way reveals a dramatically simplified picture of the metal-insulator transition in which the only important variables are the correlation strength and N_d . The complicated real-materials effects of ligand dispersion and ligand-transition metal hybridization and the various theoretical issues related to double counting and other embedding aspects are seen to affect the phase boundary and spectra only via their effects on N_d , as long as well localized orbitals are chosen. Expressing the problem in this way also highlights an important but perhaps under-appreciated aspect of the DFT+DMFT procedure^{3,4}: the physics predicted by this method is to a large degree controlled by the choice made for the doublecounting correction. The rest of this paper is organized as follows. Section II outlines our theoretical approach, section III presents results obtained using beyond DFT methods for rare earth nickelates and cuprates, and section IV gives a discussion and conclusion.

II. THEORETICAL APPROACH

A. Formalism

DFT+DMFT In $_{\mathrm{this}}$ paper we use the methodology 3,4,11,13 . In this procedure we define in each unit cell j (central position R_i) a set of "correlated orbitals" $\phi_j^a(r-R_j)$ (we discuss the mechanics of defining the ϕ^a below). Then, following the formal procedure outlined in Ref. 4 one constructs a functional $\Gamma[\rho, \hat{G}_{loc}]$ of the charge density $\rho(r)$ and an auxiliary local Green function \hat{G}_{loc} . Γ may be formally defined in terms of the standard Kohn-Sham density functional and the Luttinger-Ward functional of G_{loc} . Extremizing the functional leads to the Kohn-Sham-Dyson equation relating the self energy Σ and Green function \hat{G} , which are matrices in the full single-particle Hilbert space:

$$\hat{G}(\omega) = \left(\omega \mathbf{1} - \hat{H}_{ks} - \hat{\Sigma}(\omega)\right)^{-1} \tag{1}$$

The self energy is obtained as the functional derivative of the Luttinger-Ward functional with respect to \hat{G}_{loc} and

the equations are closed by a self-consistency equation relating \hat{G}_{loc} to the components $\langle \phi^a | \hat{G} | \phi^b \rangle$ of \hat{G} . For details see for example Ref. 4.

We construct and solve the Kohn-Sham Hamiltonian using the generalized gradient approximation (GGA) (typically via the Vienna Ab-initio Simulation Package $(VASP)^{14-17}$ but in selected cases using the WIEN2K package¹⁸).

To obtain the self energy we use the single-site dynamical mean approximation¹⁹. This is generally accepted as containing the essence of the Mott and charge-transfer metal-insulator transition physics and is widely used in DFT+DMFT studies. Multi-site ("cluster") methods are too computationally expensive to be practical for DFT+DMFT calculations (particularly for orbitally degenerate situations where Hunds interactions are important). In model systems, cluster methods have been shown to provide a more refined picture but confirm that the single-site approximation captures the important high energy physics of the metal-insulator transition 20 . In particular a reasonable working definition of whether or not a material is "strongly correlated" is whether the stoichiometric compound is on the metallic or insulating side of the single-site DMFT phase boundary 21,22 . and is widely used in DFT+DMFT studies of real materials.

In the single-site dynamical mean field approximation we write

$$\hat{\Sigma} \to \hat{\Sigma}^{DMFT} - \hat{E}^{dc} \tag{2}$$

with

$$\hat{\Sigma}^{DMFT} = \sum_{jab} \left| \phi_j^a \right\rangle \Sigma^{ab}(\omega) \left\langle \phi_j^b \right| \tag{3}$$

and \hat{E}^{DC} the frequency-independent double counting correction which plays a crucial role in our subsequent considerations. The need to include this term may be seen from the argument that the underlying band theory includes some aspects of the many-body physics within a static approximation; the additional interactions that go into the computation of $\hat{\Sigma}$ in effect count these terms twice so a correction is needed. In practical terms, the importance of the double-counting term is that any many-body computation of $\hat{\Sigma}$ will lead to a static Hartree-Fock contribution to $\hat{\Sigma}$ which will substantially shift the single particle levels. The double counting correction acts to compensate for this shift. How to specify the double counting term \hat{E}^{DC} is an important open problem in materials theory. Different prescriptions have been proposed^{10–12}, but no clear consensus has emerged. We therefore explore a range of double countings.

The self energy matrix components Σ^{ab} are obtained from the solution of a quantum impurity model which is specified by the additional beyond band theory interactions discussed in more detail below and by a hybridization function Δ^{ab} obtained the self-consistency condition, which in the single-site approximation relates $G^{ab}(j, j, \omega)$, the a-b components of the unit-cell local G, to the same components of the Green function G_{loc} of the quantum impurity model. Explicitly (the inversion is in the orbital (a-b) space)

$$\Delta^{ab}(\omega)(j,j,\omega) = \omega \mathbf{1} - \Sigma^{ab}(\omega) - \left[G^{ab}(j,j\omega)\right]^{-1} \quad (4)$$

For orientation we remark that the matrix of d-level energies determined e.g. from the Wannier fit to the band structure is equivalently given as the infinite frequency limit of Δ .

We solved the quantum impurity model using the hybridization expansion method^{23–25}; some results were cross-checked via the exact diagonalization solver^{26,27}.

Finally we note that to complete the formal solution one must compute the charge density from $\rho(r) = \int d\omega/\pi f(\omega) ImG(r, r, \omega)$ and ensure that this charge density is used to obtain the Kohn-Sham Hamiltonian. We discuss issues of 'full charge self-consistency' below.

B. Choice of correlated orbitals and interaction

In this paper we focus on transition metal oxides. Following common practice in the literature, we assume that the important beyond band theory correlations involve atomic-like transition metal d-orbitals. These are not uniquely defined. The ambiguity has a physical origin: in a solid the overlap of tails of wavefunctions defined around different atoms, along with the need to introduce additional states to describe the interstitial regions means that there is no unique definition of an atomic orbital. One must seek a practical definition which corresponds reasonably closely to the physical/chemical intuition of an atomic orbital. In most of our calculations we construct the d-orbitals using the maximally localized Wannier function procedure of 2^{28-30} with a wide energy window (typically -10 to 3 eV with the zero of energy chosen as the Fermi level) which spans the entire p-d manifold of states. Use of the wide energy window is essential to obtain reasonably atomic-like d-orbitals. In selected cases we used the projector method 11,31 with a correspondingly wide energy window.

For the interactions among the d-orbitals we assumed

$$H_d^{int} = \frac{U}{2} \hat{N}_d^i \left(\hat{N}_d^i - 1 \right) + H_J \tag{5}$$

Here, $\hat{N}_d^i = \sum_{a\sigma} d_{ia\sigma}^{\dagger} d_{ia\sigma}$ is the number operator for d electrons on site i and H_J representing the additional 'Hunds-rule' interactions which give the multiplet structure at fixed N_d (for explicit forms see e.g. Ref. 2). The "charging energy" U couples to the total on-site charge, which is strongly electrostatically coupled to the surrounding ions so is renormalized significantly by screening. The appropriate values for different materials are not well determined theoretically although interesting results have appeared³². We therefore consider a range

of U values spanning the range estimated from experiment. The configurations coupled by H_J interact with the rest of the solid only via the electric quadrupole field for which screening is negligible, so these terms are well approximated by their gas-phase values, in agreement with calculation³².

C. Relation to Phenomenological Models

In the literature^{2,8} the late transition metal oxides are often described by a phenomenological 'p-d' model, tightbinding formulation in which the Hamiltonian includes correlated ("d") orbitals with appropriate on-site interactions, ligand (oxygen) orbitals (assumed uncorrelated because the hole density is small) and the relevant hybridizations. It may be written as

$$H_{pd} = \sum_{ia\sigma} \varepsilon_{d,ia\sigma} d^{\dagger}_{ia\sigma} d_{ia\sigma} + H_{int} + H_{hyb} + H_{ligand} \quad (6)$$

The maximally localized Wannier representation of the band structure in the energy window -10 to 3eV can be thought of as a derivation, from a first-principles band structure, of the hybridization parameters H_{ligand} and H_{hub} describing the embedding of the correlated orbitals into the broader electronic structure. The actual band structure gives a relatively involved form for these terms (see, e.g.²² for cuprates) whereas many literature papers have considered simpler models where for example oxygen-oxygen hopping is neglected or treated in a simplified manner. However, the important qualitative and quantitative aspects of the many-body physics have been shown to be insensitive to the details of H_{ligand} and H_{hub}^{33} , at least within the single-site DMFT approximation. The reason, in essence, is that the band structure enters the many-body physics only via the hybridization function Δ (Eq. 4), in which most of the details are averaged over.

As shown first by Zaanen et. al, the crucial parameter is the difference $E_{CT} = \varepsilon_d - \varepsilon_p$ between an average ligand on-site energy ε_p and the orbitally averaged *d* level energy $\varepsilon_d = \sum_a \varepsilon_d^a / n_{orb}$. If E_{CT} is small or negative the d-level lies inside the p-band and the hybridization ensures that model is metallic even at large *U*, whereas if E_{CT} is large and positive the d-bands are well separated from the pbands and an insulating state may occur if *U* is large enough.

While the qualitative dependence of the physics on E_{CT} is clear, four ambiguities arise in practice. First, if oxygen-oxygen hopping is important (as is the case in known transition metal oxides) the p-states are spread over a wide energy range even before hybridization to the d is considered, but only some portion of these states are hybridized to the d-levels. Thus the 'average ligand on-site energy' referred to above is not clearly defined in realistic cases. Second, the double counting correction enters H_{pd} as a shift of the d-level and therefore enters

 E_{CT} directly. Thus the value of the double counting correction directly affects the physics and indeed uncertainties in this parameter are a significant source of uncertainty in the theoretical results. Third, the many-body interactions H_{int} will shift the physical d-level (as can be easily seen on the Hartree level); thus the physical value of E_{CT} also depends on U. Finally, the self-consistent nature of the DFT+DMFT procedure means that the band parameters (in particular the ε_d) are themselves affected by the solution to the many-body problem.

One important goal of the present paper is to show that these ambiguities to a large extent disappear if the theory is parametrized not by E_{CT} but by the d-occupany N_d .

D. d-occupancy N_d

In the rest of this paper an important role is played by the d-occupancy N_d . This is a theoretically constructed quantity, defined in terms of a representation $\phi_d^a(r)$ (here we define the origin of coordinates to be centered on a transition metal ion and consider only one unit cell) obtained by one of the methods described above. The definition is

$$N_{d} = \sum_{a,\sigma} \int \frac{d\omega}{\pi} f(\omega) \int d^{3}r d^{3}r'$$

$$\times Im \left[(\phi_{d}^{a}(r))^{*} G_{\sigma}(r,r',\omega)\phi_{d}^{a}(r') \right]$$
(7)

Note that in using Eq. 8 it is important to work with properly normalized d-orbitals ϕ_d . The maximially localized Wannier method automatically provides these, but when using projector methods one must typically normalize the resulting d-orbitals.

In the tight-binding p-d model of Eq. 6 Eq. 8 becomes

$$N_d = \sum_{a\sigma} \langle d^{\dagger}_{ia\sigma} d_{ia\sigma} \rangle \tag{8}$$

where the wave functions are implicitly included via their effect on the hybridization parameters.

We shall see in the analysis to follow that for interactions U in the physically reasonable range for late transition metal oxides, and for well localized ϕ_d , all of the details of ligand band structure, of choice of double counting, of full charge self consistency and of DFT+DMFT vs p-d model and of the precise definition (Wannier vs projector) of the ϕ_d important only insofar as they affect N_d . Models with the same N_d give, to a very good approximation, the same metal-insulator physics.

At this point one remark is important. The d-orbital is 5-fold degenerate. In many cases of physical interest only a few of the orbitals are relevant (for example, the $d_{x^2-y^2}$ orbital in high- T_c cuprates); ligand field effects mean that others are fully filled or empty. The *d*-occupancy which is important is that of the relevant partially filled orbitals. The other "filled" orbitals are of course hybridized to

the ligands and in any band theory will have occupancies which deviate slightly from integer values. The precise occupancies of these orbitals are not important, but the presence or absence of these orbitals in the definition of N_d may shift phase boundaries.

As noted above, N_d is a theoretical quantity whose definition involves a choice of an orbital. The quasi-universal dependence of physics on N_d which we will demonstrate below however suggests that it is interesting to attempt to relate the calculated N_d to experiment and to other calculations. Such a relation is of necessity not precise, but may be informative.

Density functional band theory (without any additional correlations) provides an estimate of N_d via one of the constructions outlined above. In principle, if the exact density functional were known, DFT would produce the exact charge density $\rho(r) =$ $\int \frac{d\omega}{\pi} f(\omega) \int d^3 r Im G_{\sigma}(r, r, \omega)$, and existing approximate implementations are believed⁹ to provide very accurate representations of $\rho(r)$. This does not guarantee that the DFT estimate of N_d (which as seen from Eq. 8 depends on G at two different spatial points) is exact even given the exact density functional, but the small spatial extent of the d-orbitals and the general success of DFT describing basic charge properties suggests that it is reasonable to expect that the physical N_d are not too far from the DFT estimates.

Experimental estimation of the d valence is possible via analysis of transferred hyperfine couplings³⁴ or magnetic form factors³⁵. These experiments have indicated very strong covalency effects in cuprates. Resonant X-ray scattering^{7,36} can detect the density of holes on oxygen. Further, spectroscopic measurements can in some cases identify the $\varepsilon_{p,d}$ energies, permitting more quantitative comparison to theory. These issues will be discussed further below.

III. RESULTS

A. Formulation

Our specific calculations are performed for La_2CuO_4 and $LaNiO_3$. We consider only the idealized crystal structures; simple cubic ABO_3 perovskite for $LaNiO_3$ (lattice constant 3.8366\AA ; simple tetragonal (T) structure for La_2CuO_4 (lattice constants 3.83421Å in plane and 13.1831\AA c-direction with the z position of apical oxygens 0.186/0.814 % of the c-axis lattice parameter. (The lattice constants and the atomic positions were determined using GGA relaxation calculations and differ slightly from those used by other groups; the differences are not important for present purposes). For most of our calculations on La_2CuO_4 we treat one correlated d orbital per Cu site $(d_{x^2-y^2})$ with DMFT; the other d orbitals are treated approximately, using Hartree-Fock or density functional theory. For a few parameter values we checked the one-dynamically correlated orbital approximation by solving the full five-orbital problem with DMFT (retaining only the density-density terms in the interaction). We found no significant difference in the results of the metal-insulator transition. For $LaNiO_3$ we chose two correlated orbitals per Ni site, representing the $x^2 - y^2$ and $3z^2 - r^2$ states. Recently Deng and collaborators used a full five orbital model (also retaining only the density-density terms) to study the nickelates³⁷; their results (apart from some details of excitation from the t_{2g} bands) are again essentially the same as those obtained from the two-correlated orbital model.

To define the correlated orbitals and determine the hybridization function we typically used GGA calculations with VASP to define the band structure and maximally localized Wannier functions defined over an energy range of $-9\sim3 \text{eV}$ for La_2CuO_4 and $-8\sim4 \text{eV}$ for $LaNiO_3$ to fix the bare hybridization function and the choice of d-orbital. We also cross-checked the La_2CuO_4 results with the Wien2K/Projector method^{18,31} using the same energy window of $-9 \sim 3 eV$ for the consistency. In our calculations for both materials we followed the literature by using an orbital-independent double-counting correction, so \hat{E}^{DC} is the unit matrix in the space of dynamically correlated d orbitals. We considered a range of E^{DC} which we parametrized by the resulting N_d . In most of our calculations we kept the Wannier fits (i.e. the bare hybridization function) constant as we varied E^{DC} . To test this approximation for La_2CuO_4 we also performed fully charge self-consistent DFT+DMFT calculations using the Wien2K/projector scheme.

For beyond band theory interactions we choose the Slater-Kanamori/Hubbard type Hamiltonian² parametrized by the on-site Coulomb interaction and exchange term. In the literature and the different beyond theory methods different definitions are used. In the VASP/Wannier+DFT calculations Coulomb interaction u and the Hund's coupling j are defined in terms of Slater parameters: F^0 , F^2 , F^4 as

$$u = F^{0} + (4/49) \cdot (F^{2} + F^{4}) \tag{9}$$

$$j = (5/98) \cdot (F^2 + F^4) \tag{10}$$

The Wien2k/Projector scheme always treats an entire five d orbital interation and the full interaction tensor is also given in terms of the Slater integrals, F^0 , F^2 , and F^4 . For sufficiently symmetric situations such as those considered in this paper the interaction can be parametrized in terms of interactions U and J defined as

$$U = F^0 \tag{11}$$

$$J = (1/14) \cdot (F^2 + F^4) \tag{12}$$

Therefore, u and j defined in VASP/Wannier are related to U and J in Wien2k/Projector: u = U + (8/7)J, j = (5/7)J. In this paper, we show the results of only Uand J parameters. In most of our calculations we used J = 0.7eV for both materials and varied U to map out the metal-insulator phase diagram. For La_2CuO_4 , we also present some results for J = 0.

We solved the impurity model using the fully rotationally invariant hybridization expansion^{24,25} except that for the five-orbital La_2CuO_4 calculations we used the 'segment method'^{23–25} which means we omit the exchange and pair-hopping interactions. This approximation is commonly used in the literature (see, e.g.³⁷) Our cuprate calculations were performed at temperature T = 0.02eVand our nickelate calculations mainly at T = 0.1eV but in selected cases cross-checked at temperatures T = 0.05eV. While these temperatures are high compared to room temperature they are very low compared to the energy scales relevant here. For the one-orbital La_2CuO_4 calculations we cross checked some of the results using the exact diagonalization method^{26,27}

Previous work on $La_2CuO_4^{22,33}$ had used a published²² tight binding parametrization of a band structure which led to an $N_d \approx 1.65$. Our calculations, in agreement with unpublished work of Haule et al, lead to a band theory estimate $N_d \approx 1.45$ rather than the ≈ 1.63 presented previously. The difference in band structure leads to small differences from previous work.

B. Metal-Insulator Phase Diagram

Fig. 1 plots the metal insulator phase diagrams calculated for the two materials, in the plane of charging

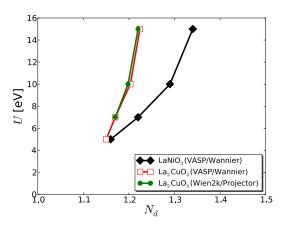


FIG. 1: (Color online) Metal-insulator phase diagram in plane of charging energy U and d-occupancy N_d (measured relative to the d^8 (cuprates) or d^6 (nickelates) core) indicating limit of stability of insulating phase $N_{d,c1}$ for La_2CuO_4 (calculated from the one-correlated orbital model with VASP/Wannier (red empty square) and five-correlated model with Wien2K/projector (green filled circle) methods) and $LaNiO_3$ (calculated from the two correlated orbital model with VASP/Wannier (black filled diamond)). J=0.7eVis used for all calculations. The $U = 0 N_d$ values of La_2CuO_4 are 1.45 (Wien2K/projector) and 1.47 (VASP/Wannier). The $U = 0 N_d$ value of $LaNiO_3$ is 2.18 (VASP/Wannier).

interaction U and d occupancy N_d . Different values of N_d are obtained by varying the double counting energy E^{DC} keeping the rest of the band structure fixed. When plotted in terms of E_{CT} the results for La_2CuO_4 are consistent with results previously presented in the literature for cuprates^{33,38}.

In single-site dynamical mean field theory the metal insulator transition is first order and is characterized by two spinodal lines: one at which the insulating phase loses stability and one at which the metallic phase loses stability¹⁹. Because the limit of stability of the metallic phase has a strong temperature dependence which is computationally very expensive to capture, we present here the limit of stability of the insulating phase $U_{c1}/N_{d,c1}$.

At small U one might expect that the phase boundaries of extrapolate linearly towards U = 0, $N_d = 1$ because as $N_d \rightarrow 1$ the d bands become far removed from the p bands so both the d bandwidth and $N_d - 1 \sim 1/\Delta$ (there will be some small d-d hopping which will make U extrapolate to some small non-zero value). We have not pushed our calculations into this regime because it is unphysical for the transition metal oxides. Accessing the small-U phase boundary by tuning parameters so that N_d is moved closer to 1 corresponds to placing the dbands at such a high energy relative to the p-bands that they would be mixed with transition metal t_{2g} bands, rare earth f and d bands and oxygen 3p states, changing the physics qualitatively.

In the cuprates all of the d orbitals are filled except $d_{x^2-y^2}$ and we measure N_d with respect to the d^8 core so $0 \leq N_d \leq 2$ with the physical range being $1 \leq N_d \leq 2$. In the nickelates all d-orbitals are filled except the $d_{x^2-y^2}$ and $d_{3z^2-r^2}$ and we measure N_d with respect to the d^6 core so $0 \le N_d \le 4$ with the physical range being $1 \le N_d \le 4$. The results are seen to have a remarkably simple structure. For physically relevant U values the phase boundary is essentially vertical and occurs at $N_d \sim 1.2 - 1.25$ in the two dimensional (cuprate) case and at $N_d \sim 1.25 - 1.35$ in the three dimensional (nickelate) case. The simplicity of the $U - N_d$ phase diagram identifies N_d as a critical variable for placing transition metal oxides on the metal-insulator phase diagram. Further evidence is that the VASP/Wannier (red empty square) and WEIN2K/projector (green filled circle) calculations vield essentially the same cuprate phase diagram although the orbitals are defined differently and the band theory N_d are in fact slightly different. These results are consistent with calculations of Ref. 33 which show that the details of the oxygen bandstructure do not affect the location of the metal-insulator transition if the N_d are tuned to be the same also support this conclusion.

We note that the band theory values of N_d are ~ 2.16 (nickelates) and ~ 1.45 (cuprates). The very large difference observed in the nickelate case between the band theory N_d and the value needed to drive a Mott/charge-transfer transition raises questions about the relevance of conventional Mott/charge-transfer physics to the nicke-

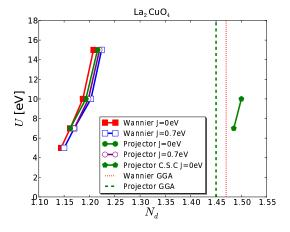


FIG. 2: (Color online) Metal-insulator phase diagram indicating limit of stability of insulating phase $N_{d,c1}$ for cuprates calculated for the one orbital model of cuprates using VASP/Wannier method (red filled square and blue empty square) and for the five orbital model using the Wien2K/projector method (green filled circle and purple empty circle) method at Hunds coupling values indicated. Also indicated as vertical lines are the Wein2K/Projector and VASP/Wannier band theory estimates for the d-occupancy and the value obtained from the fully charge self-consistent DFT+DMFT Wein2K/Projector procedure at J=0eV (green pentagon).

lates. The band theory N_d in the cuprates is closer to the phase boundary (although still outside it), suggesting a more important role for Mott physics in these materials.

We now turn to a more detailed examination of the metal-insulator transition phase diagram predicted for cuprates at different Hund's coupling values (J=0.7)and 0eV) using different calculational schemes. Fig. 2 compares the metal-insulator phase boundaries obtained using VASP/Wannier and Wein2K/projector schemes with Hunds coupling J - 0 and 0.7 eV. All the calculational schemes show very similar phase diagrams, with insulating behavior confined to a very narrow N_d region, $N_d \lesssim 1.2$. The VASP/Wannier calculation treats only the $d_{x^2-y^2}$ orbital dynamically (with DMFT), treating the other orbitals by Hartree-Fock, while the Wien2k/projector calculation treats the full five d orbitals with DMFT (in the Ising approximation). We also verified (not shown) that use of the full 5 orbitals in the VASP/Wannier scheme does not change the phase boundary appreciably. Also presented as vertical lines in Fig. 2 are the N_d values obtained from the two underlying band theory methods: these are somewhat larger than the N-d required to drive an insulating phase, although in contrast to the nickelate case the displacement of the band theory N_d from the critical N_d needed for insulating behavior is not large. The similarity between the results demonstrates again that N_d is the theoretically important parameter and that the results are robust to choice of computational method.

At small U one might expect that the phase boundaries of extrapolate linearly towards U = 0, $N_d = 1$ because as $N_d \rightarrow 1$ the d bands become far removed from the p bands so both the d bandwidth and $N_d - 1 \sim 1/\Delta$ (there will be some small d-d hopping which will make U extrapolate to some small non-zero value). We have not pushed our calculations into this regime because it is unphysical for the transition metal oxides. Accessing the small-U phase boundary by tuning parameters so that N_d is moved closer to 1 corresponds to placing the dbands at such a high energy relative to the p-bands that they would be mixed with transition metal t_{2g} bands, rare earth f and d bands and oxygen 3p states, changing the physics qualitatively.

The phase diagrams presented in Figs. 1,2 are obtained by use of a fixed band structure and a varying double counting correction. We have also performed calculations for the cuprates using the fully charge self-consistent DFT+DMFT procedure implemented in Wein2K/projector method, with the $E_{dc} = U(N_d - 0.5) - 0.5$ $0.5 \cdot J(N_d - 0.5)$ and U = 7, 10. In this procedure the Kohn-Sham band structure is made self-consistently to the density produced by the interacting Green function. The results are shown as green pentagons in Fig. 2 and correspond to N_d (1.47~1.5) slightly higher than the band theory value (1.45) and well within the metallic regime. The self-consistently determined Kohn-Sham band structure is only slightly changed from the DFT band structure at the same N_d , as will be seen from the spectral functions to be discussed below.

C. Spectra

Further insight into the role of N_d may be obtained from examination of the electron spectral function (many-body density of states) obtained by maximum entropy analytical continuation from our imaginary time QMC data using the approach in Ref. 39. Fig. [3] shows the spectral functions for the $ReNiO_3$ calculation for several different combinations of interaction strength and charge transfer energy (double counting correction), here defined in terms of the energy difference Δ between $\Gamma\text{-point}\ p_\sigma$ and $d_{x^2-y^2/3z^2-r^2}$ states. The similarity of spectra with similar N_d but different Δ and U is evident. In particular, the distance between the fermi surface (d-dominated) peaks and the non-bonding oxygen peaks (appearing as near-delta function contributions) depend only on N_d . Differences of detail are evident; in particular a U-dependence of the width of the fermi surface quasiparticle peaks (i.e. a difference in mass) is clearly evident in the left panels, and occurs also at the larger N_d calculations shown in the right-hand panels.

Fig. 4 shows the local spectral functions for La_2CuO_4 calculated using both the VASP/Wannier and Wien2k/projector calculations at the same N_d values. The top panel shows the one orbital result of VASP/Wannier in which only $d_{x^2-y^2}$ orbital is treated

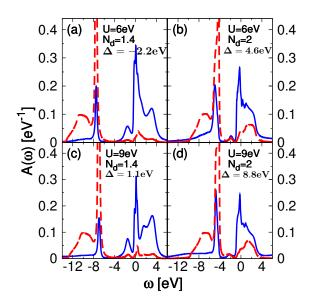


FIG. 3: (Color online) Local spectral functions computed for the nickelates at different values of charging energy and bare charge transfer energy Δ (see main text for precise definition) as indicated. Solid blue lines show the *d*-density of states and the dashed red lines show the *p*-density of states.

with DMFT while other d orbitals are treated by HF. Four d orbitals approximated by HF are fully filled and the spectra are concentrated mostly at low energies below -6eV. $d_{x^2-y^2}$ orbital treated with DMFT shows a gap with the size of nearly 1eV. The middle panel shows the VASP/Wannier result for the case in which entire five d orbitals are treated by DMFT. The four orbitals except $\mathbf{d}_{x^2-y^2}$ are still fully filled but the spectra are broadly distributed over the wide energy range below the Fermi energy. The spectral gap of $d_{x^2-y^2}$ orbital has a similar size as the top panel result. The bottom panel displays the five orbital result of Wien2k/projector and the filled four d orbitals show a broad spectral distribution similar to the five orbital VASP/Wannier result. However, the $d_{x^2-y^2}$ orbital gap is rather smaller compared to the VASP/Wannier results. This is the only difference we have found between results computed at the same N_d and is presumably due to the different definitions of correlation strength following from the different definitions of correlated orbitals.

Another illustration of the key role played by N_d is obtained from the comparison shown in Fig. 5 of the spectral functions obtained from different cuprate calculations. The lower panel shows the spectral functions obtained using the fully charge self-consistent procedure described above with the standard double counting formula, while the upper panel shows the spectral functions obtained from a DFT+DMFT calculation based on the Wein2K/projector band theory with E_{CT} adjusted so the final N_d matches the fully self-consistent one. As the $d_{x^2-y^2}$ orbital gets renormalized in the self-consistent DFT+DMFT charge density, the d orbital energy levels

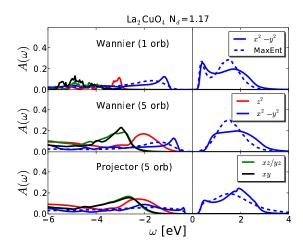


FIG. 4: (Color online) Local d spectral functions for the cuprates obtained for U=10eV and J=0eV from the VASP/Wannier one orbital (top) and five orbital (middle)calculations and from the Wien2k/projector five orbital calculation (bottom). The spectral function is computed by analytically continuing self energy data using the method given in Ref. 31. The $d_{x^2-y^2}$ spectral functions obtained by maximum entropy analytical continuation are also shown for comparison (blue dashed lines). The resulting N_d values are the same (1.17) for all panels.

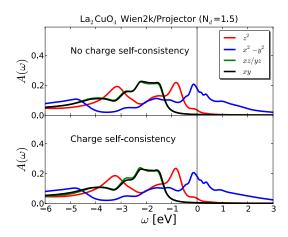


FIG. 5: (Color online) Local d spectral functions for the cuprates obtained using the Wien2k/Projector method without (top panel) and with (bottom panel) full charge selfconsistency. The charge self-consistent result was obtained using the standard double counting as described int he text; the double counting correction in the non-self-consistent calculation was adjusted to yield the same N_d .

except $d_{x^2-y^2}$ move slightly away from the Fermi energy by very small amounts of order 0.03eV. But the basic similarity of the two calculations shows again that N_d is the crucial variable and also indicates that the renormalization of the band theory by the fully charge selfconsistent procedure is small.

IV. DISCUSSION

The generally accepted Zaanen-Sawatzky-Allen theory of late transition metal oxides describes the metalinsulator-transition physics of transition metal oxides in terms of two parameters: U, a charging energy associated with the transition metal d-orbitals, and Δ , an energy difference between transition metal d and oxygen p levels. The quantity Δ is difficult to define precisely for two reasons. First, the oxygen states in typical transition metal oxides are spread out into a band, so it is not clear what energy to use for ε_p . Second, the physical d-level energy has a substantial contribution from the many-body interactions of interest, both directly and via the charge transfer energy E^{dc} . In physical terms Δ parametrizes the degree of covalence between the ligand and transition metal orbitals. The results presented in this paper indicate that it is very useful to parametrize this covalence instead by the *d*-occupancy N_d , which is a single-valued function of Δ . We show that the Zaanen-Sawatzky-Allen metal-insulator phase diagram takes a very simple, quasi-universal form when expressed in the $U - N_d$ plane, and that the main features of the calculated many-body spectra depend mainly on N_d : different combinations of U, band parameters and E^{dc} give very similar spectra if they yield the same N_d . Expressing the phase diagram in the $U - N_d$ plane reveals an interesting and apparently previously unnoticed phenomenon: the Mott-Zaanen-Sawatzky-Allen insulating state is only obtained if N_d is relatively close to an integer value (low covalence) and at larger U the phase boundary is nearly vertical. Thus within the Zaanen-Sawatzky-Allen picture local correlations cannot drive a metal insulator transition unless the physical covalence is quite small.

 N_d is a theoretical quantity, precisely defined only within a specific calculational scheme. The values obtained for N_d depend on the method which is used, so the $U - N_d$ phase diagram is in principle specific to a given calculational method. In most of the results presented in this paper we have defined the correlated orbitals using a maximally localized Wannier function construction^{11,29} with an energy window taken large enough to include all of the d-p complex of bands. The resulting Ni_d Wannier functions are highly localized. We have also investigated other prescriptions, for example the projector methods used in the VASP DFT+U and the projectorbased DFT+DMFT methods³¹. We find that if an adequate energy window is used, all of the procedures employed in current literature give very similar answers (for examples, see Figs. 1,2).

Although N_d is a model-dependent quantity, it is interesting to compare the values of N_d obtained by different methods and to use the results to place materials on the metal-insulator phase diagram. Density functional band theory methods (in combination with a definition of d orbital) yield predictions for N_d which are indicated in Figs. 1,2) for La_2CuO_4 and $LaNiO_4$. The theoretical status of these results requires some discussion. If the exact density functional were known and the Kohn-Sham equations could be solved exactly, the exact density $\rho(r) = \int d\omega Im G(r, r, \omega)/pi$ would be obtained⁹. However, the exact N_d for the transition metal centered at position R is given in terms of the defined d wavefunctions $\phi_d(r)$ via Eq. 8. This cannot be derived directly from any projection of $\rho(r)$ and as a matter of principal need not be given exactly even by exact density functional theory. However, the small size of the atomic orbitals along with the general success of DFT methods in obtaining charge densities and basic band structures⁹ suggests that the DFT estimates for N_d may be reasonable. It is important to point out that there is at present no solid-state benchmark for the quantitative reliability of the results of present state of the art functionals and some experimental results indicate that density functional methods overestimate covalency⁴⁰. Thus it might be that density functional results for N_d are substantially in error in correlated materials. A systematic evaluation of the reliability of DFT estimates of transition metal-ligand covalency is also indicated.

An important question for beyond DFT calculations is the extent to which many body effects (including the double counting correction) change N_d from the band theory value. In many cases the standard fully charge self-consistent implementations of DFT+U and DFT+DMFT change N_d only slightly from the band theory value. For example, our recent studies of $LuNiO_3^{41}$ reveal a GGA values of $N_d = 8.21/8.20$ for the two inequivalent Ni sites, whereas GGA+U with U = 5 and J = 1 gives $N_d = 8.24/8.22$. An example for cuprates is shown in Fig. 2. However, other calculations use a double counting procedure which gives a larger change. For example Ref. 22 modeled La_2CuO_4 using a double counting correction which shifted N_d from ~ 1.65 to ~ 1.1. Determination of the most correct double counting correction is an important open problem in materials theory; the results of this paper suggest that the issue may usefully be addressed by consideration of the interaction-induced shifts in N_d .

Experimental estimation of the d valence is also of interest. Indirect measurements, for example of the transferred hyperfine couplings³⁴ or the magnetic form factor in ordered states³⁵ have indicated very strong covalency effects in cuprates. The estimates given in these papers are $N_d \sim 1.6$, somewhat larger than the band theory values using well localized orbitals. A more direct approach would be to detect the density of holes on oxygen via resonant X-ray scattering techniques as in Refs. 7,36. As indicated in Fig. 3, spectroscopic measurements of the relative position of p and d features in the many-body density of states would also be revealing. One particularly informative experiment would be a measurement of changes in the density across the $ReNiO_3$ series, to reveal the change in O-hole density.

Finally, we discuss some consequences of our results. We first observe that if one chooses a double-counting which fixes N_d at the DFT value, then both La_2CuO_4 and $LaNiO_3$ would, within single-site DMFT, be predicted to be metals. The nickelate estimate $N_d \sim 2$ is so far from the value ≈ 1.3 needed to drive a Mott/chargetransfer metal insulator transition that it seems likely that standard Mott/charge transfer physics is simply not relevant to the rare earth nickelate family of materials. $LaNiO_3$ is a moderately correlated metal in experiment⁴², but replacing La by other rare earths drives a metal-insulator transition^{43,44} sometimes interpreted in the Mott/charge transfer paradigm 2,45 . We have verified that within GGA band theory (and using the Wannier prescription defined in this paper) the d-occupancy is nearly the same for strongly insulating $LuNiO_3$ in the experimental structure as it is for $LaNiO_3$. In fact, the insulating members of the rareearth nickelate series are characterized by a large amplitude lattice distortion 44,46 which plays a key role in the insulating behavior⁴¹.

Band structure calculations place high- T_c cuprates rather closer to the metal-insulator transition than are the rare-earth nickelates, but still on the metallic side of the phase boundary. It is therefore not unreasonable that the correct double-counting correction will move the materials across the phase boundary into the insulating state (as assumed e.g. in Ref.²²). Alternatively, physics beyond the simple Mott/charge-transfer picture may drive the insulating state. For example, cluster dynamical mean field and other calculations in the Hubbard model at moderate interaction strengths reveal a crucial effect of intermediate-ranged antiferromagnetic correlations^{20,47–50}.

More broadly our findings raise an important issue in current materials theory. In a beyond-DFT calculation one chooses a subset of orbitals which are subject to additional correlations. The point of view expounded by Zaanen, Sawatzky and Allen⁸, implemented in most DFT+U and DFT+DMFT codes^{3,4} and used here is that for transition metals the correlated orbitals are atomic-like transition metal d orbitals; and that the remaining states (in particular the *O*-p orbitals), are included in the calculation but with correlations treated only on the DFT level. We refer to this approach, somewhat imprecisely, as the "p-d model" approach. An alternative, also widely adopted in the literature, is that one should define the correlated orbitals by downfolding the band structure to include only the frontier orbitals (in the transition metal oxide context, the p-d antibonding bands which cross the fermi level), which are then treated as a multiorbital Hubbard model. The two approaches can lead to different physics. For example, if the total number of electrons per unit cell is an odd integer, increasing U in the multiorbital Hubbard model always leads to a metal-insulator transition, whereas in the p-d model increasing U may or may not lead to a metal-insulator transition, depending on the covalency. Different results are also found for orbital polarization in Ni-based oxide superlattices 51,52. Which approach provides the most reasonable modelling of actual materials is not completely clear, although the fact

that as presently implemented the DFT+DMFT approximation captures only local correlations suggests that one should favor approaches based on well localized orbitals⁴. Further investigations are warranted into the questions of which orbitals to correlate and of how to downfold the fully interacting model to an effective low energy model which can be studied numerically.

Acknowledgements: AJM was supported by the US Department of Energy under grant DOE-ER-046169, MJH and CAM by the U. S. Army Research Office via grant No. W911NF0910345 56032PH, X.W. in part by the Nanoscale Science and Engineering Initiative of the National Science Foundation under Award Number CHE-

- * Current address: KAIST, South Korea
- ¹ N. F. Mott, Proc. Phys. Soc. London, Sec. A **62**, 416 (1949).
- ² M. Imada, A. Fujimori, and Y. Tokura, Rev. Mod. Phys. **70**, 1039 (1998).
- ³ K. Held, I. A. Nekrasov, G. Keller, V. Eyert, N. Bluemer, A. K. McMahan, R. T. Scalettar, T. Pruschke, V. I. Anisimov, and D. Vollhardt, Phys. Status Solidi **243**, 2599 (2006).
- ⁴ G. Kotliar, S. Y. Savrasov, K. Haule, et al., Rev. Mod. Phys. **78**, 865 (2006).
- ⁵ J. Mannhart, D. A. Blank, H. Y. Hwang, A. J. Millis, and J. M. Triscone, Bulletin of the Materials Research Society **33**, 1027 (2008).
- ⁶ D. A. Muller, L. Fitting Kourkoutis, M. Murfitt, J. H. Song, H. Y. Hwang, J. Silcox, N. Dellby, and O. L. Krivanek, Science **319**, 1073 (2008).
- ⁷ L. J. P. Ament, M. van Veenendaal, T. P. Devereaux, J. P. Hill, and J. van den Brink, Reviews of Modern Physics in press (2010).
- ⁸ J. Zaanen, G. A. Sawatzky, and J. W. Allen, Phys. Rev. Lett. 55, 418 (1985).
- ⁹ R. O. Jones and O. Gunnarsson, Rev. Mod. Phys. **61**, 689 (1989).
- ¹⁰ V. I. Ánisimov, J. Zaanen, and O. K. Andersen, Phys. Rev. B 44, 943 (1991).
- ¹¹ B. Amadon, F. Lechermann, A. Georges, F. Jollet, T. O. Wehling, and A. I. Lichtenstein, Phys. Rev. B 77, 205112 (2008).
- ¹² M. Karolak, G. Ulm, T. Wehling, V. Mazurenko, A. Poteryaev, and A. Lichtenstein, Journal of Electron Spectroscopy and Related Phenomena **181**, 11 (2010).
- ¹³ A. Georges, Strongly Correlated Electron Materials: Dynamical Mean-Field Theory and Electronic Structure (AIP, 2004), vol. 715, pp. 3–74.
- ¹⁴ G. Kresse and J. Hafner, Phys. Rev. B **47**, 558 (1993).
- 15 G. Kresse and J. Hafner, Phys. Rev. B $\mathbf{49},\,14251$ (1994).
- ¹⁶ G. Kresse and J. Furthmuller, Computational Materials Science 6, 15 (1996).
- ¹⁷ G. Kresse and J. Furthmuller, Phys. Rev. B 54, 11169 (1996).
- ¹⁸ P. Blaha, K. Schwarz, G. K. H. Madsen, D. Kvasnicka, and J. Luitz, Wien2k: An Augmented Plane Wave + Local Orbitals Program for Calculating Crystal Properties (Karlheinz Schwarz, Techn. Universität Wien, Wien, Austria,

2001).

- ¹⁹ A. Georges, G. Kotliar, W. Krauth, and M. J. Rozenberg, Rev. Mod. Phys. **68**, 13 (1996).
- ²⁰ E. Gull, M. Ferrero, O. Parcollet, A. Georges, and A. J. Millis, Phys. Rev. B 82, 155101 (2010).
- ²¹ A. Comanac, L. de' Medici, M. Capone, and A. J. Millis, Nat. Phys. 4, 287 (2008).
- ²² C. Weber, K. Haule, and G. Kotliar, Phys. Rev. B 82, 125107 (2010).
- ²³ P. Werner, A. Comanac, L. de' Medici, M. Troyer, and A. J. Millis, Phys. Rev. Lett. **97**, 076405 (2006).
- ²⁴ P. Werner and A. J. Millis, Phys. Rev. B **74**, 155107 (2006).
- ²⁵ E. Gull, A. J. Millis, A. I. Lichtenstein, A. N. Rubtsov, M. Troyer, and P. Werner, Rev. Mod. Phys. 83, 349 (2011).
- ²⁶ M. Caffarel and W. Krauth, Phys. Rev. Lett. **72**, 1545 (1994).
- ²⁷ M. Capone, L. de' Medici, and A. Georges, Phys. Rev. B 76, 245116 (2007).
- ²⁸ N. Marzari and D. Vanderbilt, Phys. Rev. B 56, 12847 (1997).
- ²⁹ I. Souza, N. Marzari, and D. Vanderbilt, Phys. Rev. B 65, 035109 (2001).
- ³⁰ A. A. Mostofi, J. R. Yates, Y. S. Lee, I. Souza, D. Vanderbilt, and N. Marzari, Computer Physics Communications **178**, 685 (2008).
- ³¹ K. Haule, C.-H. Yee, and K. Kim, Phys. Rev. B 81, 195107 (2010).
- ³² F. Aryasetiawan, K. Karlsson, O. Jepsen, and U. Schönberger, Phys. Rev. B 74, 125106 (2006).
- ³³ X. Wang, L. de' Medici, and A. J. Millis, Phys. Rev. B 83, 094501 (2011).
- ³⁴ R. E. Walstedt and S.-W. Cheong, Phys. Rev. B 64, 014404 (2001).
- ³⁵ A. C. Walters, T. G. Perring, J.-S. Caux, A. T. Savici, G. D. Gu, C.-C. Lee, W. Ku, and I. A. Zaliznyak, Nature Physics 5, 867 (2009).
- ³⁶ D. C. Peets, D. G. Hawthorn, K. M. Shen, Y.-J. Kim, D. S. Ellis, H. Zhang, S. Komiya, Y. Ando, G. A. Sawatzky, R. Liang, et al., Phys. Rev. Lett. **103**, 087402 (2009).
- ³⁷ X. Deng, M. Ferrero, J. Mravlje, M. Aichhorn, and A. Georges, Phys. Rev. B 85, 125137 (2012).
- ³⁸ M. Zölfl, T. Maier, T. Pruschke, and J. Keller, Euro. Phys. J. B **13**, 47 (2000).
- ³⁹ X. Wang, E. Gull, L. de' Medici, M. Capone, and A. J. Millis, Phys. Rev. B 80, 045101 (2009).

by NSF-DMR-1006282 and in part by the Condensed Matter Theory Center of the University of Maryland; LdM was supported by Program ANR-09-RPDOC-019-01 and by RTRA Triangle de la Physique. Part of this research was conducted at the Center for Nanophase Materials Sciences, which is sponsored at Oak Ridge National Laboratory by the Division of Scientific User Facilities, U.S. Department of Energy. The CT-HYB impurity solver is based on a code developed by P. Werner, using the ALPS library⁵³.

0641523 and by the New York State Office of Science,

Technology, and Academic Research (NYSTAR) in part

- ⁴⁰ S. L. Dudarev, L.-M. Peng, S. Y. Savrasov, and J.-M. Zuo, Phys. Rev. B **61**, 2506 (2000).
- ⁴¹ H. Park, A. J. Millis, and C. A. Marianetti, Phys. Rev. Lett. **109**, 156402 (2012).
- ⁴² D. G. Ouellette, S. B. Lee, J. Son, S. Stemmer, L. Balents, A. J. Millis, and S. J. Allen, Phys. Rev. B 82, 165112 (2010).
- ⁴³ J. B. Torrance, P. Lacorre, A. I. Nazzal, E. J. Ansaldo, and C. Niedermayer, Phys. Rev. B 45, 8209 (1992).
- ⁴⁴ J. A. Alonso, J. L. Garcia-Munoz, M. T. Fernandez-Diaz, M. A. G. Aranda, M. J. Martinez-Lope, and M. T. Casais, Phys. Rev. Lett. **82**, 3871 (1999).
- ⁴⁵ M. K. Stewart, J. Liu, M. Kareev, J. Chakhalian, and D. N. Basov, Phys. Rev. Lett. **107**, 176401 (2011).
- ⁴⁶ M. Medarde, C. Dallera, M. Grioni, B. Delley, F. Vernay, J. Mesot, M. Sikora, J. A. Alonso, and M. J. Martínez-

Lope, Phys. Rev. B 80, 245105 (2009).

- ⁴⁷ A. M. S. Tremblay, B. Kyung, and D. Senechal, Low Temp. Phys. **32**, 424 (2006).
- ⁴⁸ E. Gull, P. Werner, X. Wang, M. Troyer, and A. J. Millis, Europhys. Lett. **84**, 37009 (2008).
- ⁴⁹ H. Park, K. Haule, and G. Kotliar, Physical Review Letters 101, 186403 (2008).
- ⁵⁰ P. Werner, E. Gull, O. Parcollet, and A. J. Millis, Phys. Rev. B 80, 045120 (2009).
- ⁵¹ P. Hansmann, X. Yang, A. Toschi, G. Khaliullin, O. K. Andersen, and K. Held, Phys. Rev. Lett. **103**, 016401 (2009).
- ⁵² M. J. Han, X. Wang, C. A. Marianetti, and A. J. Millis, Phys. Rev. Lett. **107**, 206804 (2011).
- ⁵³ A. Albuquerque, F. Alet, P. Corboz, et al., J. Magn. Magn. Mater. **310**, 1187 (2007).