

New Young Star Candidates in the Taurus-Auriga Region as Selected from WISE

L. M. Rebull¹, X. P. Koenig², D. L. Padgett¹, S. Terebey³, P. M. McGehee⁴, L. A. Hillenbrand⁵, G. Knapp⁶, D. Leisawitz², W. Liu⁴, A. Noriega-Crespo¹, M. Ressler⁷, K. R. Stapelfeldt⁷, S. Fajardo-Acosta⁴, A. Mainzer⁷

ABSTRACT

The Taurus Molecular Cloud subtends a large solid angle on the sky, in excess of 250 square degrees. The search for legitimate Taurus members to date has been limited by sky coverage as well as the challenge of distinguishing members from field interlopers. The Wide-field Infrared Survey Explorer (WISE) has recently observed the entire sky, and we take advantage of the opportunity to search for young stellar object (YSO) candidate Taurus members from a ~ 260 square degree region designed to encompass previously-identified Taurus members. We use near- and mid-infrared colors to select objects with apparent infrared excesses and incorporate other catalogs of ancillary data to present: a list of rediscovered Taurus YSOs with infrared excesses (taken to be due to circumstellar disks), a list of rejected YSO candidates (largely galaxies), and a list of 94 surviving candidate new YSO-like Taurus members. There is likely to be contamination lingering in this candidate list, and follow-up spectra are warranted.

Subject headings: stars: formation – stars: circumstellar matter – stars: pre-main sequence – infrared: stars

1. Introduction

In recent years, there have been many infrared (IR) studies of nearby star-forming regions with the Spitzer Space Telescope (Werner et al. 2004). Since most if not all low-mass stars form with circumstellar accretion disks, they have IR excesses for as long as the dusty circumstellar material survives (e.g., Hernandez et al. 2008). Stars with large IR excesses are relatively easily distinguished from stars without such excesses, while stars with more modest excesses require more accurate knowledge of the underlying star and the intervening extinction. Surveys with Spitzer have proven very good at finding new young stars in star-forming regions, some located surprisingly far from the traditional locations of star formation based on CO

¹Spitzer Science Center/Caltech, M/S 220-6, 1200 E. California Blvd., Pasadena, CA 91125 (luisa.rebull@jpl.nasa.gov)

²Goddard Space Flight Center, Greenbelt, MD

³Cal State University, Los Angeles

⁴Infrared Processing and Analysis Center

⁵California Institute of Technology

⁶Princeton University

⁷Jet Propulsion Laboratory

gas or IRAS dust maps. However, even though Spitzer is able to survey large areas relatively quickly, it still is a pointed observatory, and cannot easily conduct a truly wide-field survey. In very close star-forming regions such as Taurus, the large solid angle subtended by the association challenges the search for new members, rendering the samples incomplete, particularly for a distributed population. See, however, Rebull et al. (2010).

We conducted a ~ 44 square degree survey of Taurus with Spitzer, using 3.6, 4.5, 5.8, 8, 24, 70, and 160 μm (Padgett et al. in prep, Padgett et al. 2008a, Güdel et al. 2007). In Rebull et al. (2010), we reported on our search for new young stellar objects (YSOs) in Taurus. We used a primarily Spitzer-driven color selection, but took advantage of considerable ancillary data amassed in the service of a multi-wavelength search for new young stars. We found that any solely near- and mid-infrared color selection was filled with contamination from galaxies and asymptotic giant branch (AGB) stars, and that use of ancillary data was crucial to establishing a list of high-quality new members of Taurus. We now use our experience with this prior data set to inform our selection using Wide-field Infrared Survey Explorer (WISE; Wright et al. 2010) data.

WISE conducted an all-sky survey in 2009-2011. These data are well-suited to studying nearby star-forming clouds such as Taurus, where members are likely to be bright because of their proximity to us as well as their youth, and well within the regime of good signal-to-noise ratio (SNR) WISE photometry. Furthermore, the all-sky nature of the survey allows us to look away from the more traditional and well-studied clustered regions and include some young stars in the direction of Taurus (not necessarily Taurus members) that were never studied with Spitzer.

WISE surveyed the entire sky, but the depth of coverage is non-uniform and generally greater at higher ecliptic latitudes (Taurus is in the ecliptic plane). The depth of coverage in the Taurus region is somewhat degraded relative to regions of comparable ecliptic latitude due to Moon avoidance maneuvers made during the mission. Most of the Taurus region is observed to a depth of about 0.08, 0.11, 0.8, and 6 mJy in the four bands (5σ , given 8 visits), and we further restrict the depth with signal-to-noise ratio (SNR) cuts; see below. Our original Taurus Spitzer Survey went to 0.06, 0.06, 0.14, and 1.1 mJy for IRAC-1 (3.6 μm), IRAC-2 (4.5 μm), IRAC-4 (8 μm), and MIPS-24 (24 μm), respectively. However, both surveys should easily detect legitimate Taurus members, since the cloud is only 140 pc away.

In this paper, we select new candidate Taurus members with infrared excesses using WISE colors using the method established in Koenig et al. (2011). We compare the list of selected objects to catalogs we have assembled from our prior work and updated. We report three lists – recovered young stars, rejected objects, and candidate new Taurus members. The observations and basic data handling are described in §2, §3 describes how we identified our YSO candidates, §4 presents some global properties of the ensemble of YSO candidates, with a special focus on estimating the degree of contamination, and finally we summarize in section 5.

2. Observations, Data Reduction, and Ancillary Data

In the context of Rebull et al. (2010), we assembled a substantial multi-wavelength database, spanning Sloan u through Spitzer/MIPS 160 μm (with some X-rays) for point sources throughout the Taurus region. We note that not every source has photometry at all bands due to variations in depth and spatial coverage among the surveys involved. We use that catalog as the core for our analysis here, updating it with confirmed Taurus members from, e.g., Kenyon et al. (2008) and Luhman et al. (2010) outside of our original Spitzer

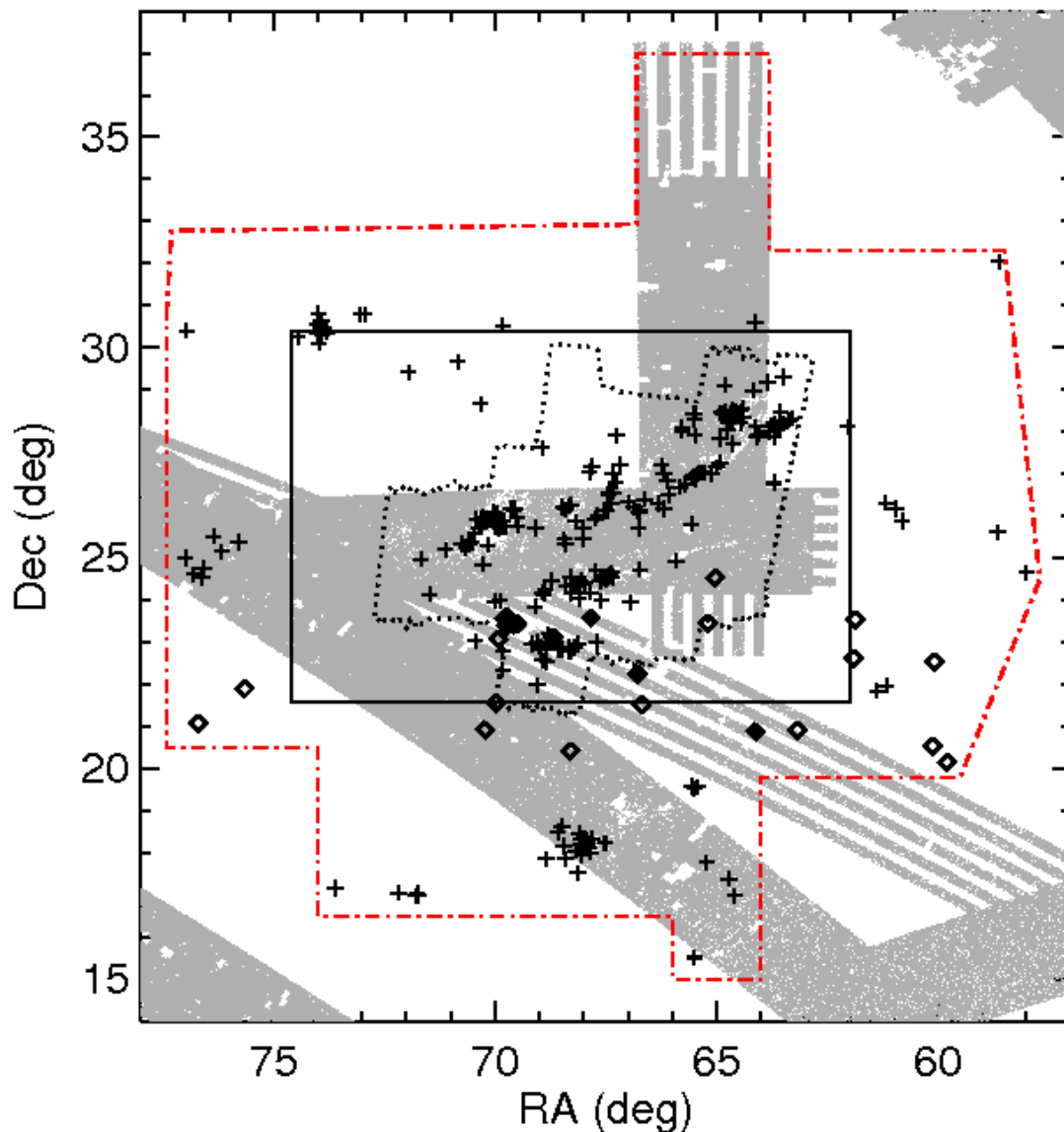


Fig. 1.— Location in the sky of the various surveys discussed here. Solid black box: boundary of Goldsmith et al. (2008) CO(1-0) survey; grey-colored regions: SDSS coverage; smaller irregular black dotted polygon: coverage of Spitzer Taurus Survey (Padgett et al. in prep, Padgett et al. 2008a, Güdel et al. 2007); red dash-dot line: boundary of polygon extracted from WISE catalog; + symbols: Taurus members from Kenyon et al. (2008); diamonds: proposed Taurus members from Slesnick et al. (2006).

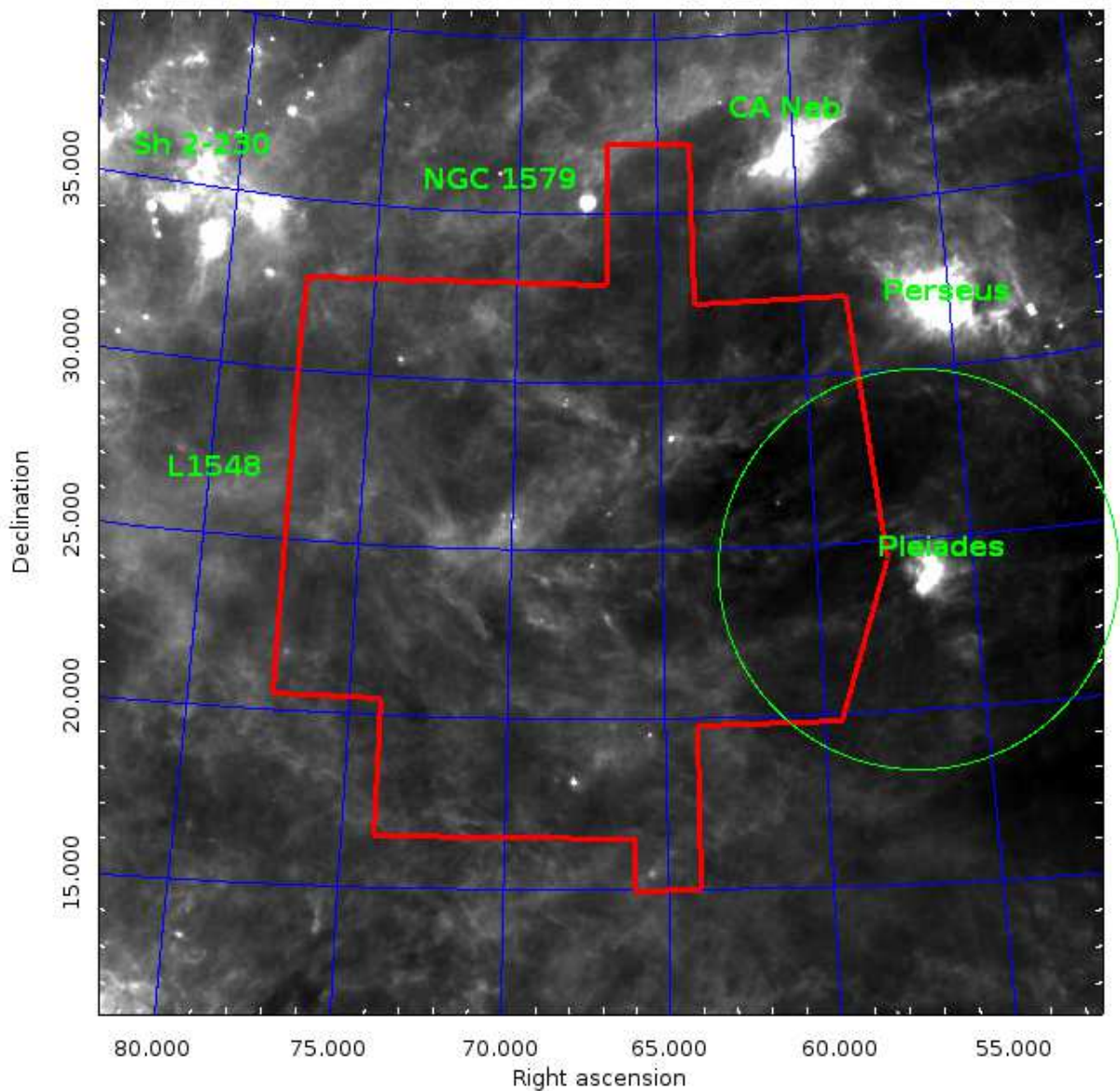


Fig. 2.— Overlaid on an IRAS 100 μm map, the location in the sky of our survey contour (red polygon), other nearby star-forming regions of interest, and the tidal radius of the Pleiades (green circle). L1548 will be discussed by Liu et al., in preparation. Some of our objects are within the tidal radius of the Pleiades and thus perhaps could be members of the Pleiades rather than Taurus. NGC 1579 is centered on the bright spot.

map. We have also searched SIMBAD (and literature references therein) for known galaxies and other contaminants such as planetary nebulae (PNe) in this vicinity and considered these identifications in our analysis of the WISE photometry.

Our Taurus Spitzer Survey spanned ~ 44 square degrees; see Figure 1. Notably, two of the surveys we assembled at other wavelengths extend well beyond the region we mapped with Spitzer – the CO(1-0) radio map (Goldsmith et al. 2008) and two Sloan Digital Sky Survey (SDSS) stripes. Goldsmith et al. (2008) mapped ~ 100 square degrees; see Figure 1. The SDSS (Finkbeiner et al. 2004; Padmanabhan et al. 2008) initially mapped the Taurus region in two perpendicular strips covering ~ 48 square degrees, overlapping in part with the Goldsmith et al. (2008) and our Spitzer maps, but extending further east-west and substantially further north. Additional SDSS strips substantially increased the area observed; see Figure 1. We note that the unfilled stripe that crosses the region diagonally is one of the photometric calibration stripes a la Padmanabhan et al. (2008). Further motivating consideration of a wider area, the XMM-Newton Extended Survey of the Taurus Molecular Cloud (XEST) program (Güdel et al. 2007 and references therein) mapped ~ 5 square degrees, most but not all of which was covered by our Spitzer maps. Finally, as seen in Figure 1, Kenyon et al. (2008) includes a list of known Taurus members, many of which are well beyond the bounds of our original Spitzer survey, and Slesnick et al. (2006) report on several more candidate Taurus members.

We define a polygon in which we searched for YSO candidates using WISE that encompasses all of the members from Kenyon et al. (2008), a few of the potential members from Slesnick et al. (2006), and all of the Sloan coverage to the north of our previous Spitzer survey. The RA/Dec vertices of this polygon are, in degrees: 77.4 31, 77.4 20.5, 74 20.5, 74 16.5, 66 16.5, 66 15, 64 15, 64 19.8, 59.5 19.8, 57.7 24.5, 58.5 32.3, 63.8 32.3, 63.8 37, 66.8 37, 66.81 32.93, 77.30 32.77. The total area we have considered is ~ 260 square degrees.

This area is so large that we need to consider other star-forming regions very nearby (in projection) to Taurus. Figure 2 shows our polygon on an IRAS 100 μm image of the region. NGC 1579 is the bright knot in the central north of the image; this is thought to be 700 pc away (Herbig et al. 2004), too far to be part of Taurus at 140 pc. Lynds 1548 and environs will be discussed in a forthcoming paper by Liu et al. Our polygon intersects with the tidal radius of the Pleiades (~ 6 degrees; Adams et al. 2001). Young objects identified within our polygon and within ~ 6 degrees of the Pleiades could belong to the Pleiades and not Taurus.

WISE data acquisition and reduction are discussed in Wright et al. (2010), Jarrett et al. (2011), and in the Explanatory Supplement to the WISE Preliminary Data Release Products. There are four WISE bands, with central wavelengths at 3.4, 4.6, 12, and 22 μm , and a spatial resolution of $6''$ ($12''$ at 22 μm). The four bands are often referred to as W1, W2, W3, & W4. We rejected any source with contamination and confusion flags (“cc_flags” in the catalog) that include any of the characters “DHOP” in its four-character string as likely contamination or confusion artifacts¹. This process resulted in a catalog containing about 2.38 million sources. The WISE catalog reports signal-to-noise ratios. We further restricted ourselves to those measurements with $\text{SNR} > 7$ in all four bands, drastically shrinking the catalog to ~ 7000 sources. Our initial attempts limited the analysis to those measurements with $\text{SNR} > 7$ in just the first three bands, but given the expected brightness of Taurus members, plus the contamination rate we expect based on our experience with Spitzer in Taurus, we opted to enforce the SNR cut in W4 as well so as to limit the contamination in our list of candidate YSOs.

¹“D” denotes diffraction spike, “H” indicates that the source is spurious as a result of, or contaminated by, the scattered light halo surrounding a nearby bright source, “O” denotes optical ghost, and “P” denotes persistence artifact.

The WISE catalog reports flux measurements in magnitudes with errors in magnitudes, and the source selection in this paper was based on these magnitudes. The zero-points we used to convert between magnitudes and flux densities in the spectral energy distribution (SED) plots included in the online-only appendix are 309.54, 171.79, 31.676, and 8.3635 Jy for the four channels, respectively, based on the zeropoints in Wright et al. (2010) and the flux correction factors for a spectrum with constant F_ν . These zeropoints are also used by Jarrett et al. (2011).

The WISE bands are merged among themselves and to the Two-Micron All-Sky Survey (2MASS; Skrutskie et al. 2006) in the data products provided by the WISE archive housed at the Infrared Science Archive (IRSA). We merged this catalog to our already-assembled catalog of ancillary data via a strictly position-based search with a $1''$ radius. As noted in Section VI.5.f of the WISE Explanatory Supplement, the WISE catalog reports positions of sources brighter than $W1 < 13.0$ mag to 0.2 arcsec (1 sigma) relative to 2MASS positions. The positions reported for fainter sources may suffer from a systematic error up to $1''$ in Declination due to a pipeline coding error.

3. Identifying the YSO Candidates

The process of identifying the YSO candidates is a multi-step process, beginning with color cuts and progressing through ancillary data, including manual checks of spectral energy distributions (SEDs) and images. We now describe the process that we used.

3.1. Initial cut

We started with our extracted WISE catalog over the ~ 260 square degree polygon specified above, and applied the color cuts discussed in Koenig et al. (2011). In summary, there are a series of cuts in multiple color spaces based on the location of previously identified YSOs and galaxies. These are intended statistically to weed out most contaminants and find most YSOs. No color cuts can perform this task flawlessly, though many have been discussed in the literature in the context of Spitzer observations (e.g., Allen et al. 2004, Padgett et al. 2008b, Rebull et al. 2007, Harvey et al. 2007, Gutermuth et al. 2008, 2009, Rebull et al. 2010, 2011). As discussed in Rebull et al. (2010), especially over very large fields like Taurus, where the molecular cloud does not block out most background sources and where the survey area is big enough that the chances of obtaining more unusual objects are greater, the contamination rate for any color selection is expected to be relatively large, and ancillary data are crucial for culling the list to high-quality candidates.

The color cuts described in Koenig et al. (2011) are inspired by Gutermuth et al. (2008, 2009) and Rebull et al. (2010) and applied using WISE+2MASS colors. For their full selection process, Koenig et al. (2011) estimate a contamination rate for ‘typical’ star forming regions of about 2.4 objects resembling Class Is, 3.8 objects resembling Class IIs and 1.8 objects resembling transition disks per square degree. At this rate, with our ~ 260 square degree map, we expect ~ 620 , ~ 990 , and ~ 470 , respectively, for a rough total of ~ 2000 contaminants per square degree. As a check, we recalculated these contamination rates for a ~ 10 square degree patch at the north and south equatorial poles, and obtained values between ~ 1500 and ~ 1600 contaminants per square degree. However, these values are sensitive to relative depths of WISE coverage (deeper at the poles than the ecliptic), any bright extended emission in the image (present here but less so in the extragalactic fields), and natural variability in the space density of stars and galaxies.

We initially applied the Koenig et al. method to the WISE catalog where the SNR is at least 7 in channels 1, 2, and 3, but not necessarily 4. We thus obtained ~ 1760 YSO candidates. Given the contamination rates expected above, we thus anticipate a high fraction of contaminants in this list. As mentioned above, given the expected brightness of Taurus members, plus the contamination rate we expect based on our experience with Spitzer in Taurus, we chose to impose a SNR cut in W4 as well so as to limit the contamination in our list of candidate YSOs. Imposing our additional requirement that the SNR is at least 7 in all four WISE channels results in a pool of 1014 potential YSOs.

3.2. Ancillary data

We know from our Spitzer search for new members of Taurus that ancillary data are very important for weeding the contaminants out from the list of potential YSO candidates. So, in addition to our catalog above, we have included the information from ancillary data in our assembly of our final YSO candidate list in an effort to limit the contamination.

We have matched our WISE catalog to the full SDSS catalog (from DR8) in this region (which includes extended source information from the images) and the 2MASS Extended Source Catalog. Objects that are extended are likely to be (though are not guaranteed to be) galaxies; see discussion in Rebull et al. (2010). There are also $\sim 11,500$ SDSS spectra in the SDSS stripes; just 27 of the sources on our list of potential YSOs find matches with SDSS spectra.

We merged to the Akari 9 and 18 μm IRC all-sky point source catalog (Ishihara et al. 2010). There are ~ 3000 sources in this region, ~ 100 of which match to the WISE-selected sources, $\sim 80\%$ of which are for previously-known Taurus members.

Based on our experience with our Taurus Spitzer Survey, we know that the YSOs are generally though not exclusively found in regions of high A_V . Thus, we expect that an estimate of A_V towards our new candidates in this larger region will also be useful in weeding out contaminants. Froebrich et al. (2007) report on a large, 127×63 square degree extinction map based on 2MASS data. We used this map to estimate A_V towards our list of candidates. This map is calculated to a $\sim 4'$ resolution, and we used a 3×3 pixel ($6' \times 6'$) median calculated about the position of each source to estimate the A_V .

3.3. Previously Identified YSOs

For the 1014 potential YSOs selected from WISE+2MASS color and magnitude cuts imposed on the 2.38 million sources with good SNR photometry, 196 of them have matches to previously-identified stars with indications of youth and/or infrared excesses, in the direction of Taurus. Table 1 lists these objects and their WISE measurements. Most of the objects in Table 1 are previously identified explicitly as Taurus members in Güdel et al. (2007) and references therein, Kenyon et al. (2008), Rebull et al. (2010), and/or Luhman et al. (2010). Eighteen of the objects in Table 1 are listed as unconfirmed candidates in Rebull et al. (2010); these are identified as such in the “notes” column of Table 1. (As discussed in Rebull et al. 2010, for these objects, we could not find unambiguous spectroscopic indications of youth – such as the $\text{H}\alpha$ emission line was low or absent – so additional data are needed to confirm or refute these objects as Taurus members. These objects should not be regarded as Taurus members with the same confidence as, e.g., DG Tau, but they are not necessarily clearly field interlopers either.) The candidates from Slesnick et al. (2006) would

have been similarly indicated, except they are largely not recovered, save for three objects commonly taken as Taurus members (SCHJ0429595+2433080=CFHT-20, SCHJ0438586+2336352=J0438586+2336352, and SCHJ0439016+2336030=J0439016+2336030). Eight of the objects in Table 1 are not traditionally identified as Taurus members, but we recover them as having IR excess, and they appear in the literature as having some indications of youth and with appropriate proper motions for Taurus members (2MASS J04360131+1726120, 2MASS J04324107+1809239, HD 285893, HBHA 3214-06, GZ Aur, BS Tau, IRAS 05020+2518, HO Aur). These are also indicated in Table 1, in the “notes” column.

Note that this table is not meant to be a complete list of Taurus members detected with WISE, but instead a list of all objects in the direction of Taurus, identified as young, detected in WISE with $\text{SNR} > 7$ in all four bands and identified using the Koenig et al. (2011) method as having an IR excess. Some bona fide members of Taurus are either too faint or do not have enough color excess to be identified in this manner.

3.4. Manual inspection

For the remaining 818 WISE-identified IR excess objects that have not been associated previously with young stars, we conducted a preliminary sorting into “likely contaminant” or “perhaps YSO” bins. The categorization was based on matches to objects in SIMBAD (and literature therein), matches to objects we identified as contaminants in Rebull et al. (2010), matches to the 2MASS Extended Source Catalog, and identification as extended in the SDSS pipeline. We then generated SEDs using all photometric data in our database for these objects, and inspected each of them. Based on our experience, we then categorized each of the objects as still possible YSO candidates, or likely extragalactic objects. This classification is easier when there are more photometric bands; objects for which there are SDSS, 2MASS, and WISE photometry are more likely appropriately classified during this process than those without optical photometry or with just WISE photometry. Therefore, this process may have dropped viable YSO candidates similar to e.g., MHO-1 or Haro 6-39, which have very flat SEDs (and moreover MHO-1 has just WISE photometry). Statistically the objects we have dropped on this basis are very likely to be extragalactic. Because this process is not perfect, the objects dropped as a result of SED shape are identified in the “notes” columns of the Tables below specifically so that follow-up optical photometry (for example) can be obtained.

After this process, there were ~ 130 objects which we could not yet reject as YSO candidates. For these objects, we inspected the images in all four WISE bands, and, if necessary, 2MASS, POSS, and if possible, SDSS. We then identified objects as likely subject to source contamination, resolved as a likely galaxy, or still apparently clean, relatively isolated point sources.

We have thus identified 686 objects that are confirmed or likely galaxies, 13 foreground or background stars, 1 planetary nebula, and 24 objects that seem to be subject to confusion in the relatively large WISE beam (and therefore any excess seen in the SED is likely to be contaminated by the confused source). There are 94 objects still surviving in the potential YSO candidates list. The rejected objects appear in Table 2, and the 94 surviving objects appear in Table 3. SEDs for the 94 potential YSO objects appear in the Appendix.

4. Overall Properties

We now attempt to assess the overall contamination as well as identify very high-likelihood YSOs out of our candidate list using the ancillary data we have amassed.

4.1. Projected Location

Figure 3 shows the location on the sky of the recovered previously-identified YSOs, the rejected objects, and the surviving candidate YSOs. The previously-identified YSOs are generally highly clustered along the filamentary distribution of gas and dust, and the new objects are less clustered. This is as expected, since many searches have focused on the regions already known to contain young stars, and our goal was to look for new YSOs outside the canonical groupings of previously-known Taurus members. However, this could also be an indication of persistent contamination in the surviving list of YSO candidates.

Figure 4 is a more quantitative view of the clustering seen in Figure 3, showing a distribution of separations. Previously identified YSOs are very close, on average, to another previously identified YSO. The contaminants have a much broader distribution and are further from the known YSOs on average. The distribution of candidate YSOs is closer to that of the contaminants than the previously-identified YSOs.

In the context of proximity of objects to other known objects, as noted above, some of our objects can be found within the tidal radius of the Pleiades (~ 6 degrees; Adams et al. 2001). Objects identified here that are within ~ 6 degrees of the Pleiades could belong to the Pleiades rather than Taurus. One recovered known YSO is within this radius (IRAS 04016+26102), 104 rejected contaminants, and 12 YSO candidates (J035323.82+271838.3, J035519.09+233501.8, J035535.05+291319.3, J040204.41+251210.3, J040612.75+264308.0, J040636.44+251019.1, J040644.43+254018.1, J040651.36+254128.3=V1195 Tau, J040716.73+240257.6, J040809.49+222434.8, J041141.34+261341.3, and J041240.69+243815.6).

4.2. Reddening

Figure 5 is another look at this same issue of contamination in the candidate list, this time through the lens of A_V . The previously known YSOs are generally found in regions of high A_V , and background galaxies are found in regions of low A_V . As discussed above, we obtained a coarse estimate of A_V based on a $\sim 6' \times 6'$ box centered on the position of the object in a map constructed from 2MASS star counts (Froeblich et al. 2007). Figure 5 shows that the distribution of A_V for the candidates is considerably closer to the distribution of A_V for the contaminants rather than the previously-known YSOs. The largest A_V found for the recovered YSOs is 10.8 mag, and the largest A_V for the candidates is only 3 mag (J042850.54+184436.1), with two others having $A_V > 2$ (J042213.75+152529.9 – $A_V=2.6$, J045141.49+305519.5 – $A_V=2.7$). These may be among the highest likelihood YSOs on our candidate list. This analysis could indicate that our list of surviving candidate YSOs is substantially contaminated, or it could reflect instead the fact that all the searches to date (including our prior Spitzer survey) have focused on regions of high A_V , and the “discovery space” is in the regions of lower A_V .

Figure 6 shows the distribution of recovered YSOs, new YSO candidates, and rejected YSO candidates on the A_V map from Froeblich et al. (2007). As inferred above, the rejected objects tend to be evenly distributed, and the recovered YSOs tend to be clustered in regions of high A_V . The new objects are not particularly clustered, but not evenly distributed either. There is an apparent clump of objects in the

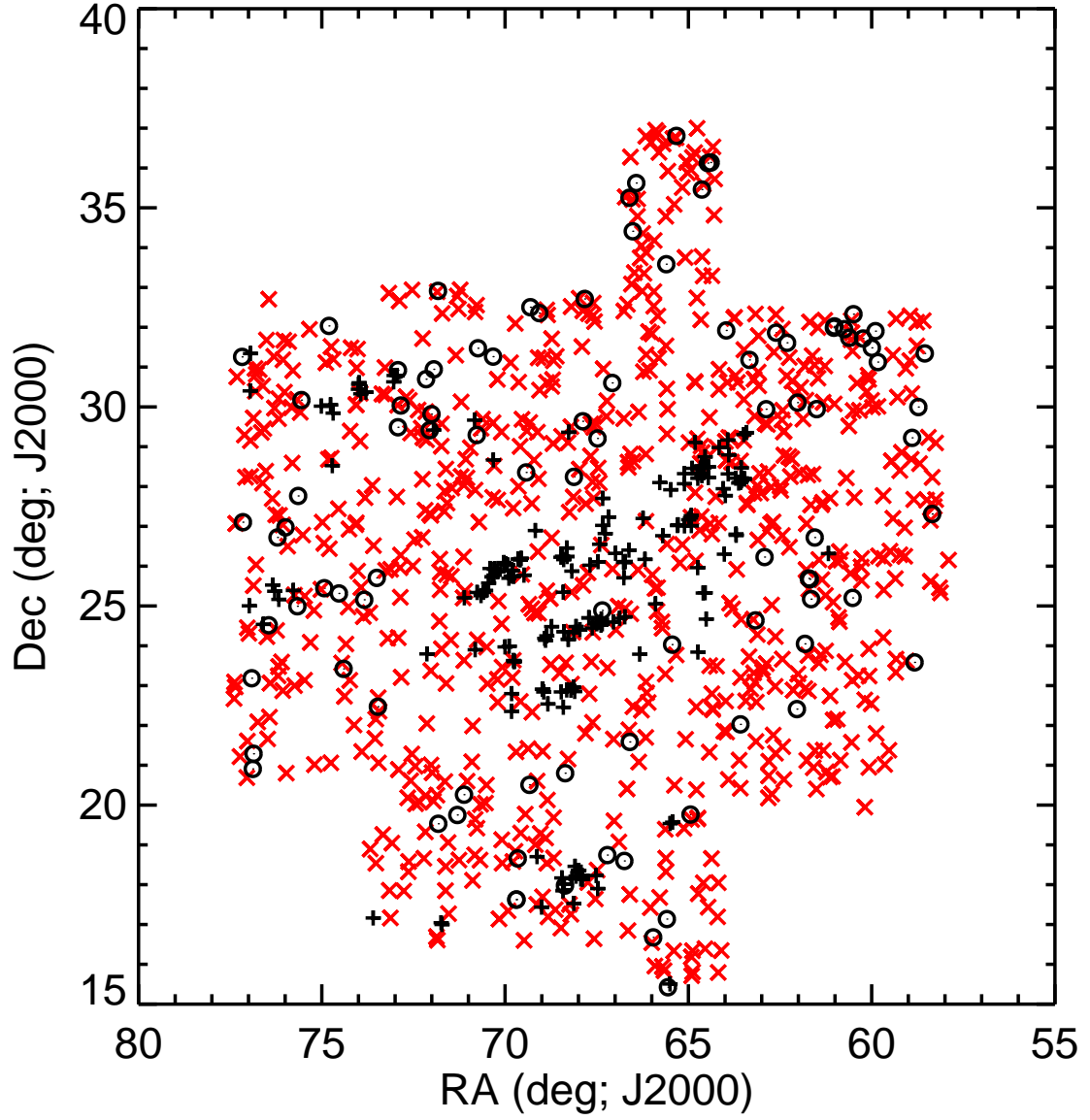


Fig. 3.— Location on the sky of the recovered previously-identified YSOs (+), the rejected objects (\times), and the best remaining candidates (circles). The previously-identified YSOs are generally highly clustered, and the newly identified candidates are less clustered.

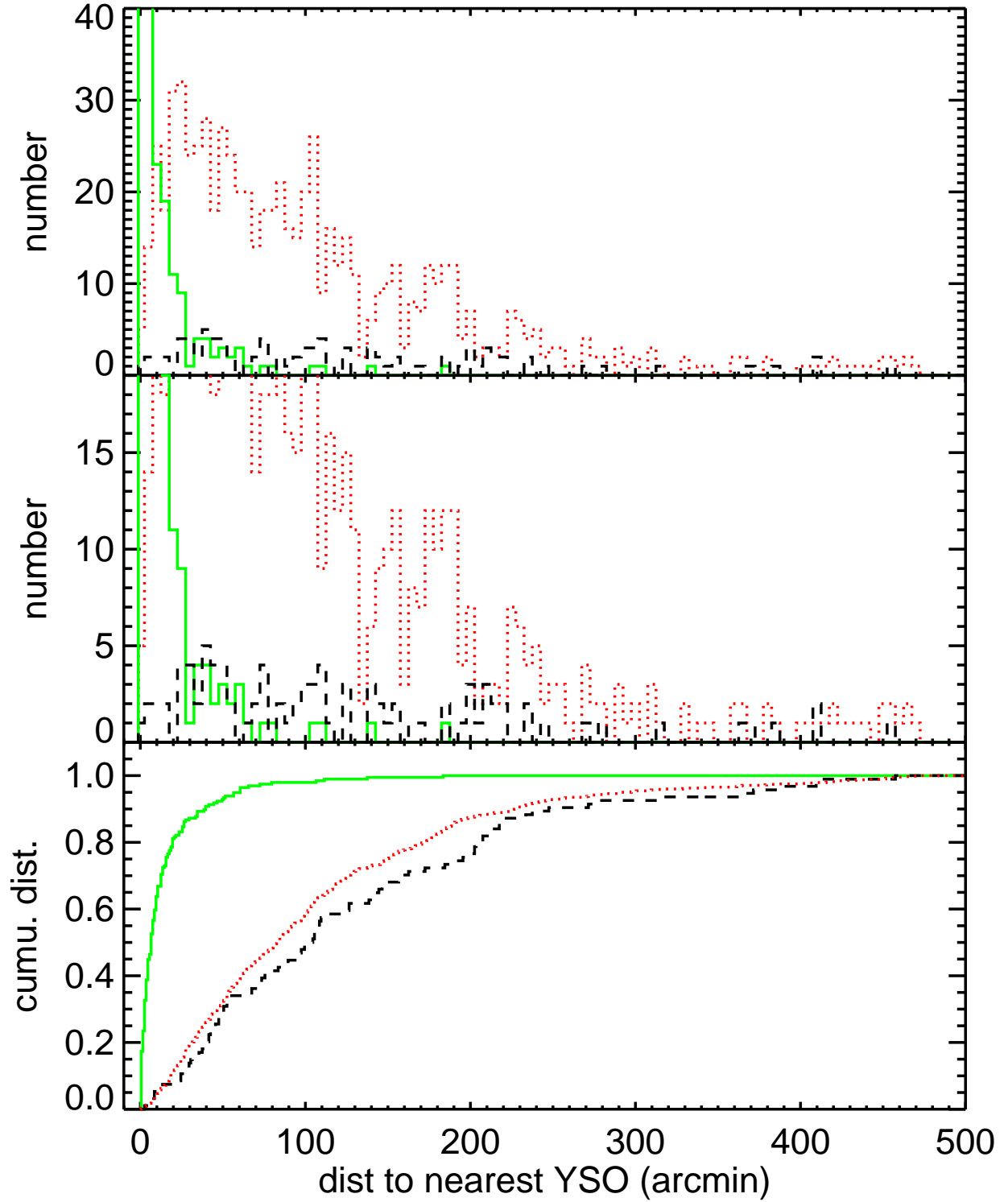


Fig. 4.— Histogram (top two; middle is zoomed-in version of the top) and cumulative distribution (bottom; fraction of sample with number of points less than the corresponding x value) of distances in arcminutes to the nearest previously identified YSO for recovered known YSOs (green, solid line; distance is to nearest other YSO), rejected contaminants (red, dotted line), and new YSO candidates (black, dashed line).

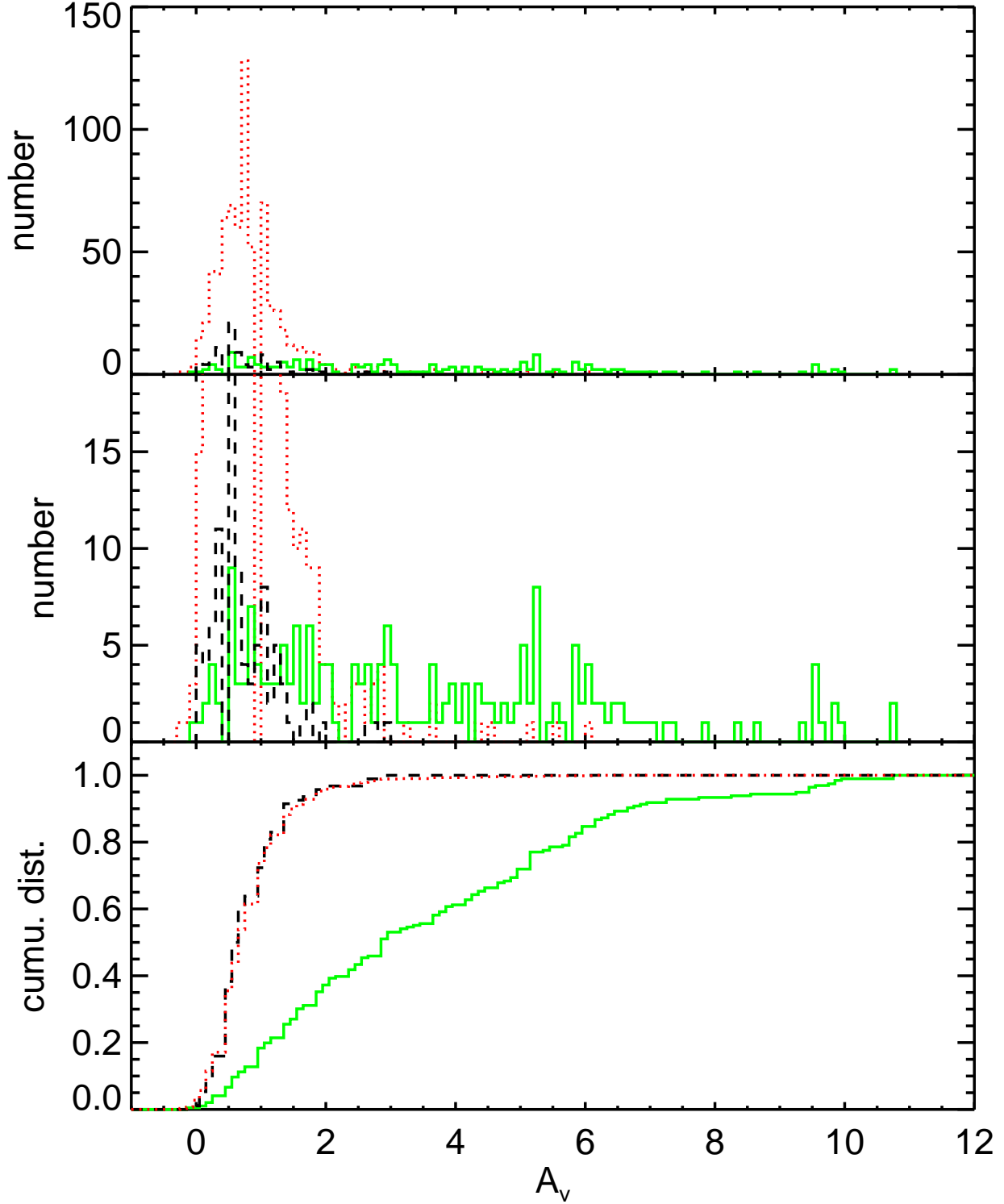


Fig. 5.— Histogram of A_V values (top two; middle is zoomed-in version of the top), and cumulative distribution of A_V values (bottom), for recovered known YSOs (green, solid line), rejected contaminants (red, dotted line), and new YSO candidates (black, dashed line). The distribution of A_V values for the candidates is much closer to the distribution of contaminants than previously known YSOs. The A_V estimates come from a median $\sim 6' \times 6'$ box centered on the position of the object.

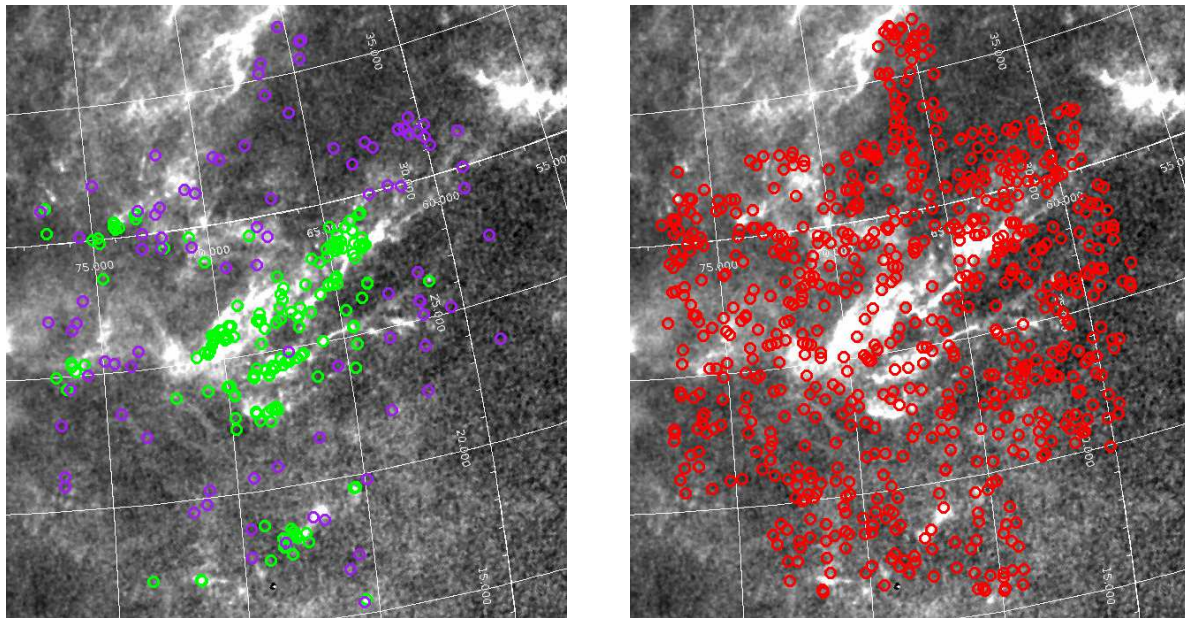


Fig. 6.— Locations of YSO candidates and recovered previously identified YSOs (left, purple and green, respectively) and rejected candidates (right) superimposed on an A_V map constructed from 2MASS by Froebrich et al. (2007) with $\sim 4'$ resolution. The structure seen in the A_V can be compared to that seen in IRAS-100 μm in Fig. 2.

northwest, towards Perseus (see also Fig. 2); most of these objects have excesses only at 22 μm , which, as discussed below, may be a result of source confusion.

4.3. W1 Brightnesses

The color cuts in Koenig et al. (2011) are performed in, among other color spaces, W1 vs. W1–W4 ([3.4] vs. [3.4]–[22]). This diagram, and its Spitzer analog ([3.6] vs. [3.6]–[24]), have proven to be very useful in identifying YSO candidates (see, e.g., Rebull et al. 2010). Figure 7 shows this diagram for the 94 YSO candidates, rejected candidates, and recovered YSOs. Photospheres (stars without disks) would have a W1–W4 color near zero, and galaxies near W1 \sim 16, W1–W4 \sim 7, but they have already been removed by the Koenig et al. (2011) process. Most of the previously-identified YSOs are bright, and most of the contaminants are faint. The new YSO candidates span the range of bright and faint.

The distribution of brightnesses at W1 (3.4 μm) can be seen explicitly in Figure 8. Figure 8 suggests a different conclusion than Figure 5; here, the new candidates are intermediate in cumulative brightness distribution between the previously known YSOs (brighter) and the contaminants (fainter). This assessment is reinforced by the formal values calculated for 2-sided 2-dimensional Komolgorov-Smirnov (KS) tests. This is consistent with broad expectations; most of the background galaxies will be faint, most of the surveys to date will have found the bright YSOs, and the “discovery space” for new YSOs is on the faint end of the distribution of expected brightnesses for YSOs in Taurus. Unextincted YSOs in Taurus above the hydrogen burning limit should be no fainter than 13th magnitude at W1. Thus, fainter YSOs should show evidence

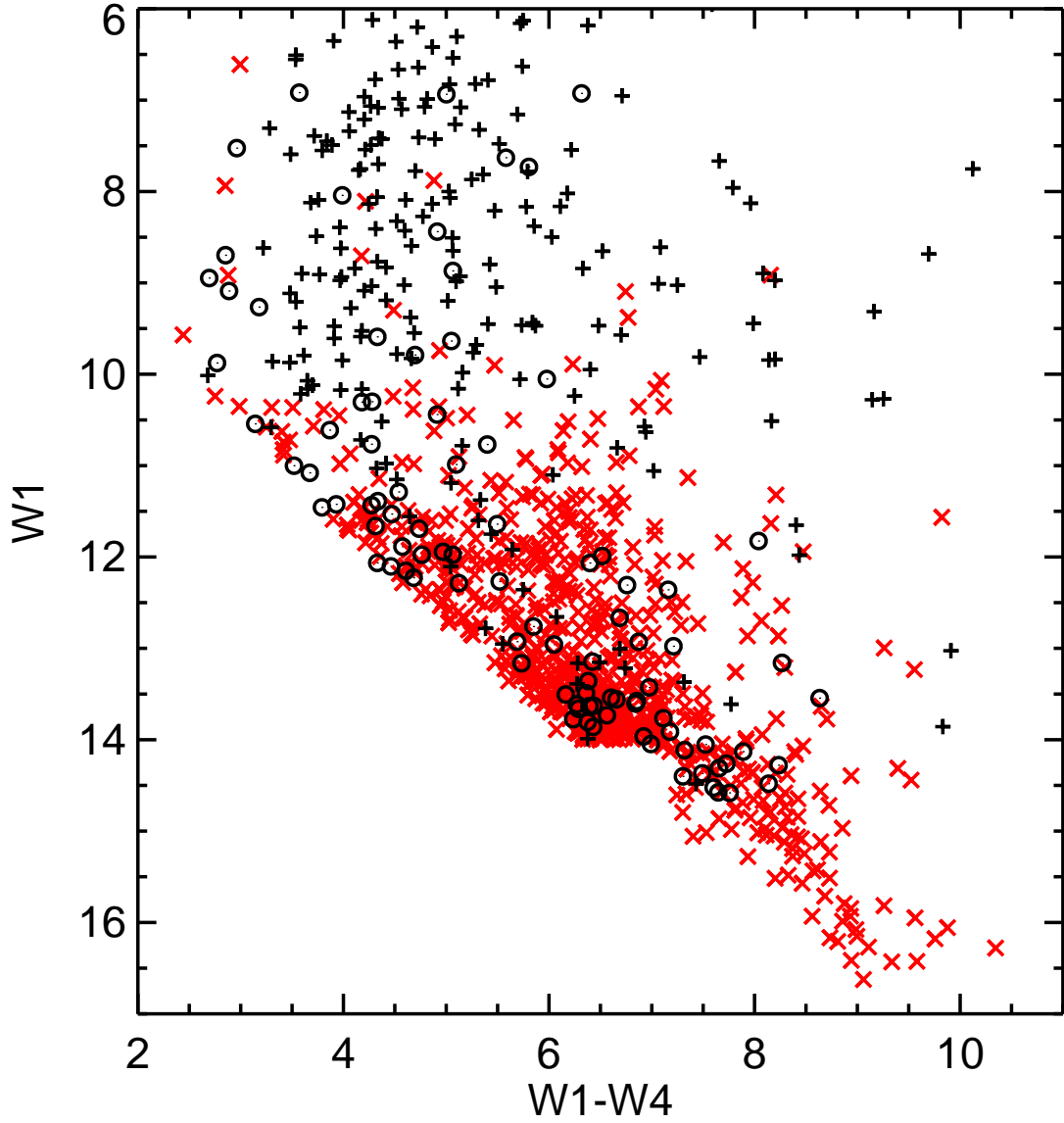


Fig. 7.— The W1 vs. W1–W4 ([3.4] vs. [3.4]–[22]) color-magnitude diagram for the recovered previously-identified YSOs (+), the rejected candidates (×), and the best remaining YSO candidates (circles).

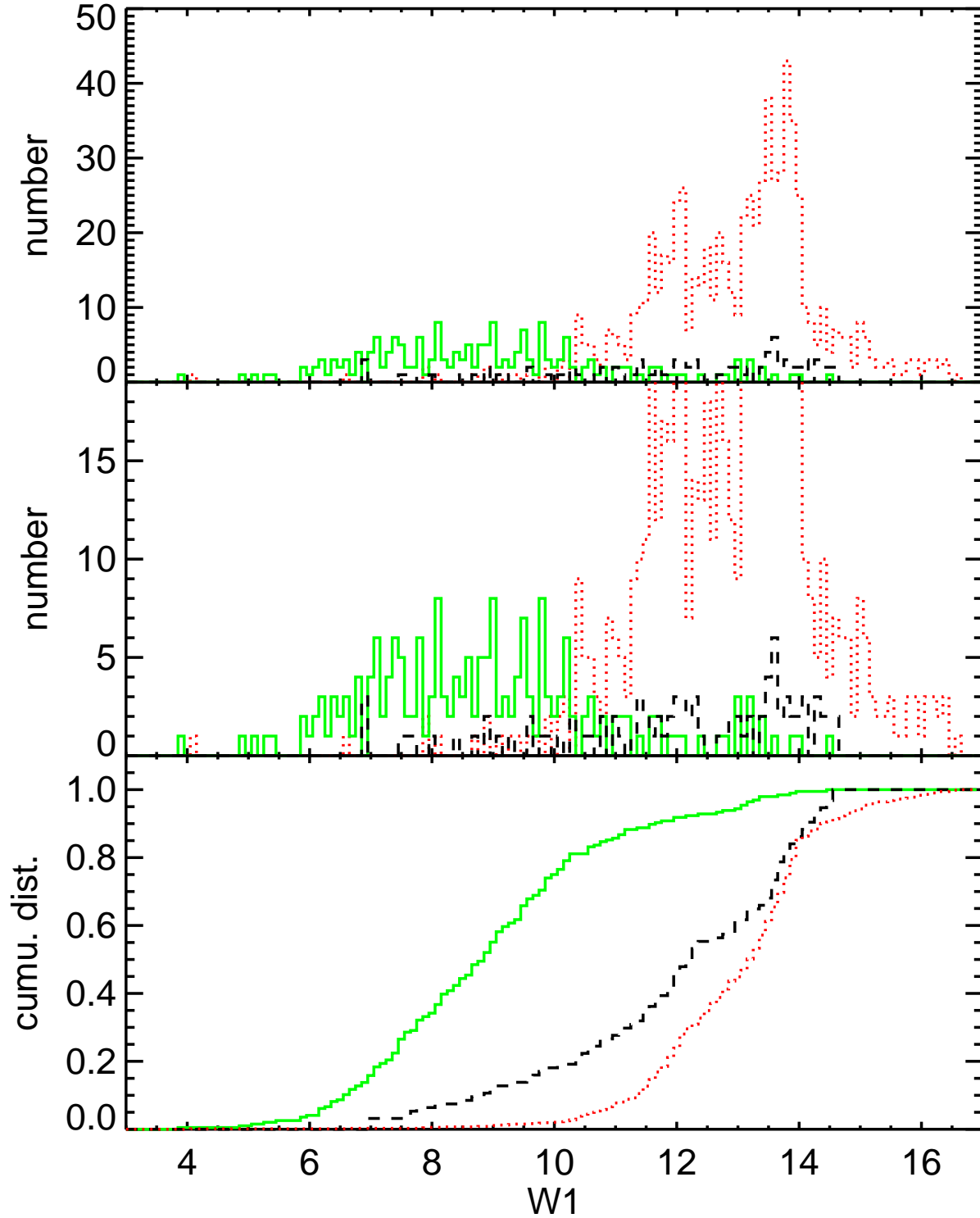


Fig. 8.— Histogram of W1 ($3.4\ \mu\text{m}$ values; top two, where middle is zoomed-in version of the top), and cumulative distribution of W1 values (bottom), for recovered known YSOs (green, solid line), rejected contaminants (red, dotted line), and new YSO candidates (black, dashed line). Unlike the A_V distributions in the previous figure, here the distribution of values for the candidates much more similar to that for the previously known YSOs than that for the contaminants.

of extinction, and much fainter ones could only be edge-on disks or more distant emission-line objects.

Figure 8 suggests that our YSO list is contaminated to a larger degree at the faint end of the distribution of $3.4\ \mu\text{m}$ magnitudes. There is a small peak in the distribution of candidate magnitudes at the same location of the highest peak of contaminant magnitudes ($W1 \sim 13.5$ mag), suggesting that the highest fraction of contaminants per bin will be found in those bins. Similar results are obtained for, e.g., a histogram of H magnitudes. However, it is worth noting that in our earlier studies of Taurus, we found a large number of bright background stars (e.g., AGBs) that appeared to have excesses, but are not members of Taurus.

4.4. Near-IR colors

Figure 9 shows the JHK_s color-color diagram for the 94 YSO candidates, rejected candidates, and recovered known YSOs. Consistent with expectations and with Figure 5 above, the distribution of the previously-identified YSOs extends from the locus of normal young and accreting stars with near-infrared excesses in the direction of the reddening vector. Encouragingly, the distribution of contaminants is broad and generally consistent with non-stellar sources. Few of the YSO candidates have large values of A_V , consistent with Figure 5. There are 11 objects with $(H - K_s) > 0.75$ and $(J - H) > 1$: J040204.41+251210.3, J040805.16+300627.6, J041419.20+220138.0, J043131.61+293819.0, J043327.90+175843.8, J044512.68+194501.1, J044719.33+325449.8, J044801.88+294902.1, J044813.48+292453.5, J045352.77+222813.7, and J045913.28+320201.3. These objects are in the right regime of the JHK_s diagram to be higher-quality YSO candidates. However, as can be seen in the Appendix, we have no ancillary photometric data for most of these, and for the two where we do have such data, the WISE measurements do not agree with those from Akari (J044813.48+292453.5) or IRAC (J043131.61+293819.0=J0431316+293818 in our Spitzer catalog). This is not generally the case – usually the WISE, Akari, and Spitzer measurements are in good agreement. One reason they might not agree would be the differing resolution of the instruments – if there is source confusion or the source is resolved (e.g., it is a likely galaxy), then the photometry would not agree. However, these objects are point sources in all of the images we examined. Another reason why the photometry might be different is that the young stars themselves may vary between epochs (see, e.g., Morales-Calderon et al. 2011, or Rebull 2010 and references therein). Additional observations are warranted.

4.5. Optical data

The SDSS data do not extend over our entire studied region, but optical data can be very helpful in ruling out YSO candidates. There are matches to SDSS spectra for only 27 objects in our entire set, 15 of which are tagged galaxies (including known YSOs CoKu Tau/1 and GV Tau; presumably the SDSS pipeline is confused by emission lines in these sources). Eleven more of the SDSS spectra are for previously identified YSOs. Thirteen of the objects that we have placed on our “reject” list have SDSS spectra, all of which are galaxies. Just one of our surviving YSO candidates has a SDSS spectrum, and it is identified as an M5. Since our placement of objects on the reject or candidate YSO list was independent of the SDSS spectra, this is encouraging, and suggests that our classification of the remaining objects without SDSS spectra may be correct on average.

There are SDSS z measurements for $\sim 26\%$ of our entire set, but only $\sim 15\%$ of our surviving YSO candidates list. Figure 10 shows the r vs. $(r - z)$ color-magnitude diagram for our objects. Most of the recovered known YSOs are in the expected location, e.g., to the red side in the diagram. Just four of our candidate YSOs

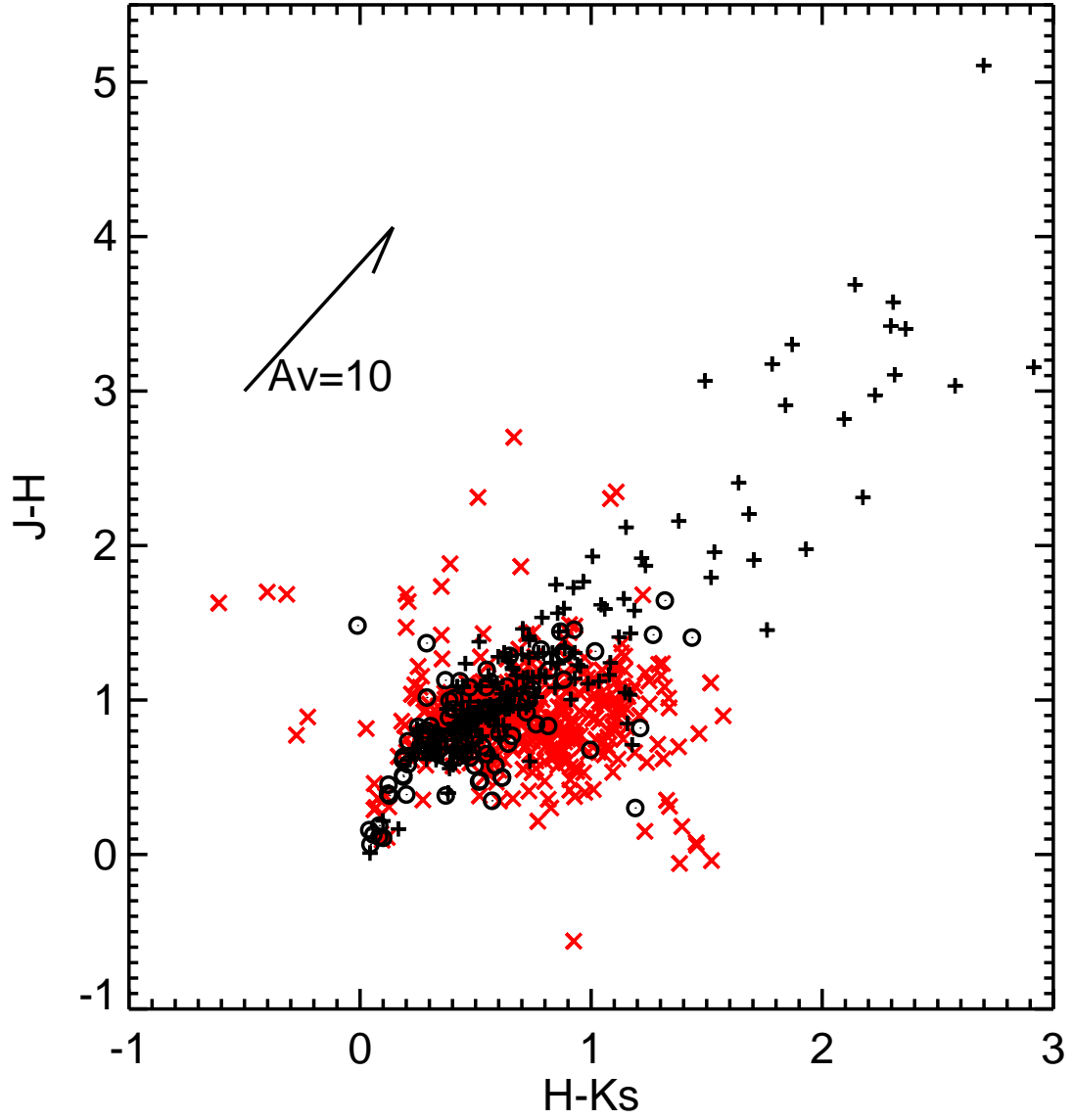


Fig. 9.— The JHK_s color-color diagram for the recovered previously-identified YSOs (+), the rejected candidates (\times), and the best remaining YSO candidates (circles).

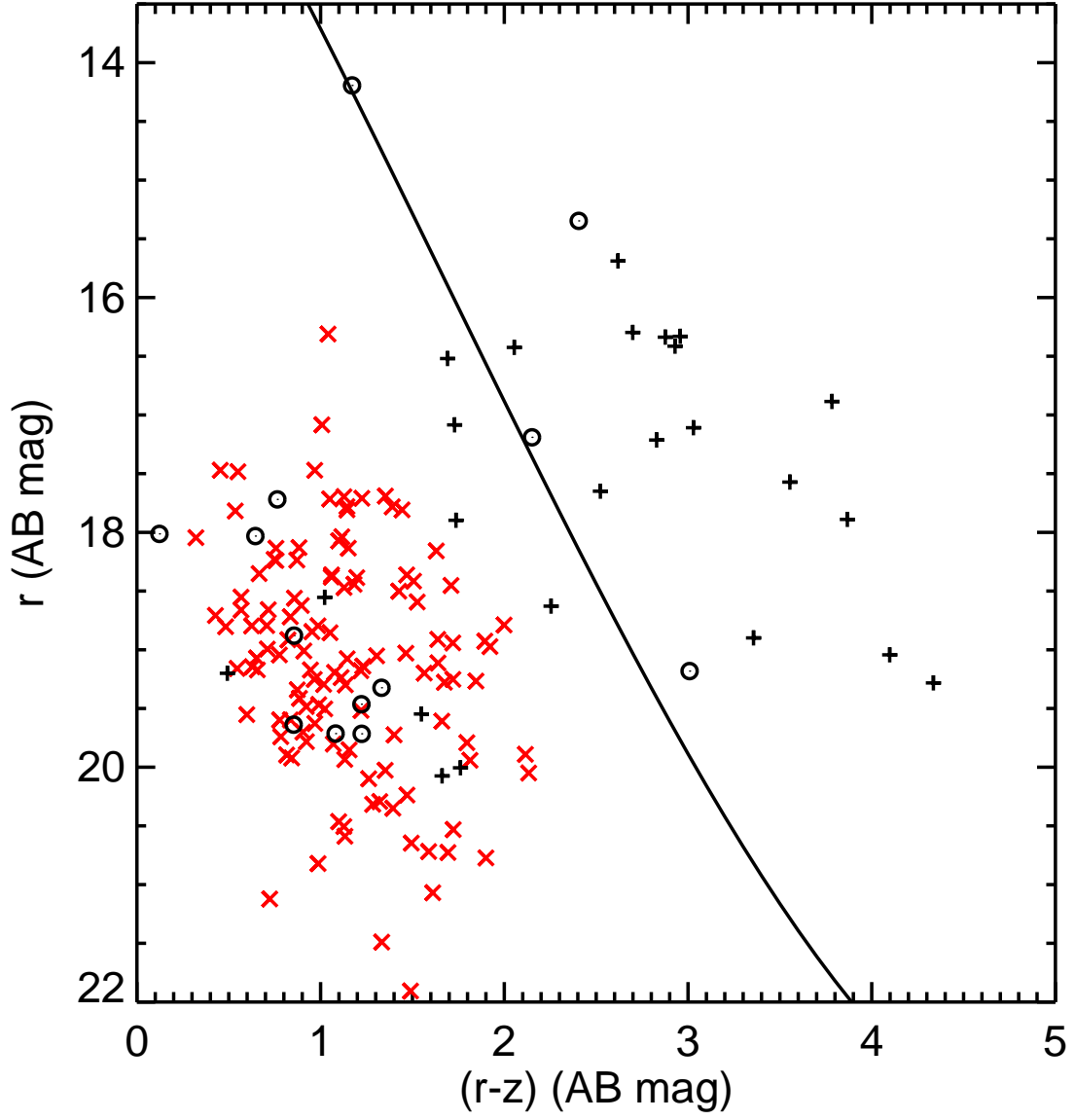


Fig. 10.— SDSS r vs. $(r-z)$ in AB magnitudes for the recovered previously-identified YSOs (+), the rejected candidates (\times), and the best remaining candidates (circles). The main sequence from Bochanski et al. (2010) is the solid line. Legitimate Taurus objects could be below the main sequence as a result of edge on disks; in those cases, we are seeing scattered light from substantial infrared excesses viewed at a high inclination angle.

are in the main portion of the distribution of known YSOs (J041240.69+243815.6, J041551.98+315514.0, J042625.87+351507.6, and J045808.02+251852.6). It is worth noting that the distribution of previously identified YSOs as well as candidates extends into the regime occupied by the contaminants on the blue side, but that all five of the previously identified YSOs in that area ($r < 1.9$ and $(r - z) < 1.9$) are actually unconfirmed YSOs from Rebull et al. (2010) (J041604.83+261800.9, J041810.60+284447.0, J041823.20+251928.0, J041858.99+255740.0, and J041940.48+270100.7), and may in the end turn out to not be Taurus members. The nine new YSO candidates in that regime may have a similar fate; they are J041141.34+261341.3, J041831.61+352732.7, J042146.44+240147.1, J042220.80+170812.0, J042659.19+183548.7, J043326.74+204758.7, J044428.98+201537.5, J045522.17+250923.2, and J045943.63+252647.2.

4.6. Size of Infrared Excess

Since the WISE spatial resolution is relatively low, especially if there is an infrared excess seen only at $22\ \mu\text{m}$, one must be suspicious of source confusion. The long wavelength excess objects may also be the most interesting astrophysically, since they could have large inner disk holes. We have investigated each of the images, and have not been able to identify source confusion. Objects that we have identified that have excesses only at $22\ \mu\text{m}$ can be selected out of Figure 11. Objects with small K_s –W3 excesses (< 2) generally also have small W1–W4 excesses, but the eleven that also have W1–W4 < 4 are the ones for which we are most suspicious of source confusion: J035958.81+312901.1, J040159.15+321941.2, J040651.36+254128.3, J041025.61+315150.7, J041752.27+360720.2, J041946.18+194539.8, J042954.77+291228.5, J045808.02+251852.6, J050357.98+265828.8, and J050450.13+264314.6.

4.7. Distribution of SED Classifications

In Rebull et al. (2010), we compared a variety of YSO selection methods, and we also had enough ancillary data that we were able to categorize most of the objects that WISE sees in this overlap region; Figure 3 shows relatively few WISE-identified new YSO candidates in the region where we had Spitzer data (compare to Figure 1). In the region of Spitzer coverage, we can compare the selection statistics for the Koenig et al. (2011) method with that from Gutermuth et al. (2008, 2009). There are IRAC-1 measurements for $\sim 25\%$ of our set. There are 210 for which we can calculate a Gutermuth et al. classification, 119 of which are recovered known YSOs. Both the Koenig et al. and Gutermuth et al. methods return SED classifications of objects. Table 4 shows a comparison of the methods. For the most part, the classifications agree – Gutermuth et al. identify relatively few of the sources as contaminants (9%), and both methods agree that 31% of the sample are Class I and 40% are Class II.

Finally, we consider, among the objects we have recovered, rejected, or retained as YSO candidates, the distribution of classifications returned by the Koenig et al. (2011) method; see Table 5. The rejected sources are predominantly categorized as Class I candidates, consistent with the observation that many have very flat SEDs suggestive of extragalactic objects (or a reflection of our selection bias against very flat SEDs). The recovered YSOs are mostly categorized as Class II, consistent with what is already known in Taurus. The set of surviving YSO candidates is also mostly categorized as Class II objects.

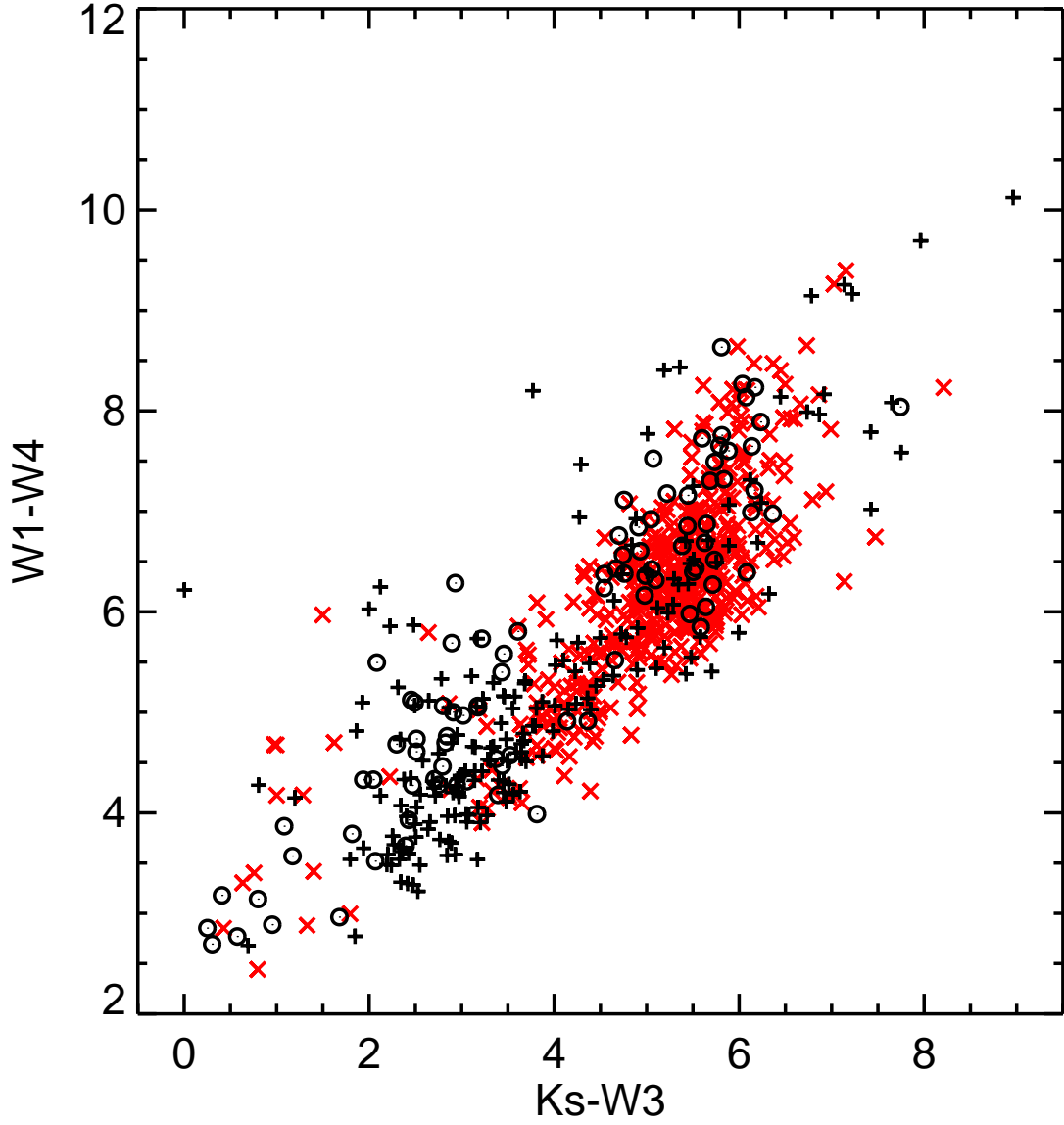


Fig. 11.— $W1-W4$ ($[3.4]-[22]$) vs. K_s-W3 ($K_s-[12]$) for the recovered previously-identified YSOs (+), the rejected candidates (\times), and the best remaining candidates (circles).

5. Conclusions

We have presented the results of our search for new candidate Taurus members using 2MASS+WISE data over ~ 260 square degrees. We used NIR+MIR colors to select a set of YSO candidates following methodology presented by Koenig et al. (2011). We compared the resultant list of YSO candidates to our own catalog from Rebull et al. (2010), updated to include Taurus members not in our original Spitzer map, the 2MASS Extended Source Catalog, several SDSS stripes (photometry plus spectroscopy), and Akari data. We recover 196 previously-identified young stars in the direction of Taurus with infrared excess, and we identify 686 objects that are confirmed or likely galaxies, 13 foreground or background stars, 1 planetary nebula, 24 objects likely subject to confusion based on inspection of the images, and 94 new YSO candidates. As was the case for our smaller Spitzer-based search for YSO candidates (Rebull et al. 2010), supporting ancillary data and manual inspection of the images and SEDs for each YSO candidate are critical. The YSO candidates are broadly distributed in (projected) space, unlike the previously-identified YSOs, which are generally clustered. Few are in regions of high A_V (again, unlike the recovered YSO sample), but they are generally fainter in $3.4\ \mu\text{m}$ than the previously-identified sample. There is likely to be contamination lingering in this list. We identify a few objects that are particularly likely to be legitimate YSOs, and a few that are particularly likely to be contaminants. Follow-up spectra to obtain spectral types and to search for emission lines and other indications of youth are warranted.

Table 1. Multiband measurements of WISE-identified YSOs with previous indications of youth in the literature towards the Taurus region.^a

line num.	catalog number	name	W1 (3.4 μ m) (mag)	W2 (4.6 μ m) (mag)	W3 (12 μ m) (mag)	W4 (22 μ m) (mag)	notes
1	J040443.06+261856.3	IRAS04016+26102	7.67 \pm 0.03	5.16 \pm 0.03	2.91 \pm 0.02	0.01 \pm 0.02	
2	J041339.46+292113.8	none	12.78 \pm 0.03	11.74 \pm 0.02	9.43 \pm 0.04	7.40 \pm 0.11	still a candidate YSO ^b
3	J041353.28+281123.1	IRAS04108+2803 A	9.44 \pm 0.02	8.28 \pm 0.02	5.47 \pm 0.02	3.60 \pm 0.02	
4	J041354.70+281132.6	IRAS04108+2803 B	9.44 \pm 0.02	7.36 \pm 0.02	4.33 \pm 0.02	1.46 \pm 0.01	
5	J041357.37+291819.1	IRAS04108+2910	8.00 \pm 0.02	6.98 \pm 0.02	4.96 \pm 0.02	2.97 \pm 0.02	
6	J041412.29+280837.1	IRAS04111+2800G	13.86 \pm 0.03	11.73 \pm 0.03	8.97 \pm 0.03	4.03 \pm 0.02	
7	J041412.91+281212.3	V773 Tau ABC	6.64 \pm 0.02	5.87 \pm 0.02	3.87 \pm 0.02	1.91 \pm 0.01	
8	J041413.58+281249.0	FM Tau	8.07 \pm 0.02	7.48 \pm 0.02	5.21 \pm 0.02	3.03 \pm 0.03	
9	J041414.59+282757.9	FN Tau	7.48 \pm 0.03	6.78 \pm 0.02	4.09 \pm 0.02	1.96 \pm 0.02	
10	J041417.61+280609.5	CIDA-1	9.05 \pm 0.02	8.17 \pm 0.02	5.49 \pm 0.02	3.56 \pm 0.03	
11	J041426.31+280601.9	MHO-1	6.16 \pm 0.04	4.81 \pm 0.03	2.79 \pm 0.02	0.44 \pm 0.01	
12	J041430.55+280514.4	MHO-3	6.95 \pm 0.03	5.70 \pm 0.03	2.58 \pm 0.02	0.24 \pm 0.02	
13	J041447.30+264626.3	FP Tau	8.39 \pm 0.02	7.95 \pm 0.02	6.47 \pm 0.02	4.43 \pm 0.03	
14	J041447.86+264810.9	CX Tau	8.51 \pm 0.02	8.04 \pm 0.02	5.65 \pm 0.02	3.45 \pm 0.02	
15	J041449.28+281230.4	FO Tau AB	7.42 \pm 0.03	6.91 \pm 0.02	5.11 \pm 0.02	3.05 \pm 0.02	
16	J041535.66+284741.3	none	13.61 \pm 0.03	12.00 \pm 0.03	9.29 \pm 0.04	5.84 \pm 0.04	still a candidate YSO ^b
17	J041539.16+281858.3	041539.1+281858	8.77 \pm 0.02	8.33 \pm 0.02	6.86 \pm 0.02	4.44 \pm 0.03	
18	J041542.77+290959.1	041542.7+290959	9.04 \pm 0.02	8.91 \pm 0.02	8.57 \pm 0.03	4.76 \pm 0.02	
19	J041558.00+274617.2	041557.9+274617	9.85 \pm 0.02	9.33 \pm 0.02	7.47 \pm 0.02	5.86 \pm 0.04	
20	J041604.83+261800.9	none	12.36 \pm 0.03	11.28 \pm 0.02	8.68 \pm 0.03	6.61 \pm 0.07	still a candidate YSO ^b
21	J041612.10+275638.3	J04161210+2756385	9.47 \pm 0.03	8.86 \pm 0.02	7.68 \pm 0.02	5.56 \pm 0.04	
22	J041639.12+285848.8	J04163911+2858491	10.58 \pm 0.02	10.07 \pm 0.02	8.86 \pm 0.03	7.29 \pm 0.12	(SDSS spectrum: STAR -M8)
23	J041749.55+281331.5	KPNO-10	11.38 \pm 0.02	10.55 \pm 0.02	8.01 \pm 0.02	6.04 \pm 0.05	(SDSS spectrum: STAR -M6)
24	J041749.65+282936.0	V410 X-ray 1	8.43 \pm 0.02	7.76 \pm 0.02	5.49 \pm 0.02	3.83 \pm 0.03	
25	J041803.37+244009.6	041803.3+244009	10.01 \pm 0.03	10.01 \pm 0.02	9.39 \pm 0.04	7.33 \pm 0.11	still a candidate YSO ^b
26	J041810.60+284447.0	none	12.66 \pm 0.03	11.59 \pm 0.02	9.11 \pm 0.04	6.58 \pm 0.07	still a candidate YSO ^b
27	J041810.78+251957.2	[GBM90]L15061	8.32 \pm 0.02	7.93 \pm 0.02	5.54 \pm 0.02	3.81 \pm 0.02	
28	J041817.10+282841.6	V410 Anon 13	10.52 \pm 0.03	9.84 \pm 0.02	7.97 \pm 0.02	6.15 \pm 0.05	
29	J041823.20+251928.0	2MASX04182321+2519281	11.92 \pm 0.03	10.90 \pm 0.02	8.43 \pm 0.03	6.28 \pm 0.05	still a candidate YSO ^b
30	J041831.12+281628.8	DD Tau AB	6.83 \pm 0.03	5.78 \pm 0.02	3.72 \pm 0.02	1.80 \pm 0.02	
31	J041831.60+281658.3	CZ Tau AB	8.65 \pm 0.02	7.49 \pm 0.02	3.85 \pm 0.02	2.13 \pm 0.02	
32	J041832.03+283115.1	IRAS04154+2823	7.78 \pm 0.02	6.52 \pm 0.02	4.28 \pm 0.02	1.99 \pm 0.02	
33	J041834.44+283030.0	V410 X-ray 2	8.65 \pm 0.02	8.01 \pm 0.02	6.72 \pm 0.02	3.58 \pm 0.02	
34	J041841.32+282724.7	LR1	9.98 \pm 0.02	8.93 \pm 0.02	7.48 \pm 0.03	4.82 \pm 0.03	
35	J041851.47+282026.2	CoKu Tau/1	10.27 \pm 0.02	8.47 \pm 0.02	3.84 \pm 0.02	1.01 \pm 0.02	(SDSS spectrum: GALAXY-STARBURST)
36	J041858.07+235030.8	none	12.95 \pm 0.03	11.78 \pm 0.02	9.28 \pm 0.04	7.41 \pm 0.12	still a candidate YSO ^b
37	J041858.13+281223.1	IRAS04158+2805	9.47 \pm 0.03	8.32 \pm 0.02	5.70 \pm 0.02	2.99 \pm 0.02	
38	J041858.99+255740.0	none	13.37 \pm 0.03	11.98 \pm 0.02	8.64 \pm 0.03	6.06 \pm 0.04	still a candidate YSO ^b
39	J041901.10+281941.8	V410 X-ray 6	8.98 \pm 0.03	8.64 \pm 0.02	7.20 \pm 0.02	3.89 \pm 0.03	
40	J041915.83+290626.6	BP Tau	7.08 \pm 0.03	6.64 \pm 0.02	4.78 \pm 0.02	2.74 \pm 0.02	
41	J041935.46+282721.4	FR Tau	9.55 \pm 0.03	8.77 \pm 0.02	6.33 \pm 0.02	4.86 \pm 0.03	
42	J041940.48+270100.7	none	13.16 \pm 0.03	11.94 \pm 0.03	9.21 \pm 0.05	6.88 \pm 0.10	still a candidate YSO ^b
43	J041941.49+271606.8	HH390 star	11.65 \pm 0.03	10.36 \pm 0.02	7.43 \pm 0.02	3.25 \pm 0.02	
44	J041946.58+271255.0	J04194657+2712552	10.81 \pm 0.03	9.36 \pm 0.02	7.05 \pm 0.02	4.14 \pm 0.03	
45	J041958.45+270957.0	IRAS04169+2702	8.90 \pm 0.02	6.96 \pm 0.02	3.93 \pm 0.02	0.81 \pm 0.02	
46	J042025.55+270035.4	J04202555+2700355	11.19 \pm 0.03	10.71 \pm 0.02	8.64 \pm 0.03	6.14 \pm 0.06	(SDSS spectrum: STAR -M7)
47	J042025.83+281923.5	J04202583+2819237	9.45 \pm 0.02	8.38 \pm 0.02	6.01 \pm 0.02	4.05 \pm 0.03	
48	J042026.06+280408.8	J04202606+2804089	9.46 \pm 0.03	9.07 \pm 0.02	6.53 \pm 0.02	3.73 \pm 0.03	
49	J042107.96+270220.3	CPHT-19	8.02 \pm 0.02	6.87 \pm 0.02	4.22 \pm 0.02	1.84 \pm 0.02	
50	J042110.39+270137.1	IRAS04181+2654B	9.57 \pm 0.02	8.12 \pm 0.02	5.66 \pm 0.02	2.87 \pm 0.02	
51	J042111.46+270109.3	IRAS04181+2654A	9.03 \pm 0.03	7.57 \pm 0.02	4.84 \pm 0.02	1.78 \pm 0.02	
52	J042143.23+193413.2	04187+1927	7.08 \pm 0.03	6.14 \pm 0.02	3.66 \pm 0.02	1.94 \pm 0.02	
53	J042155.63+275505.9	DE Tau	7.07 \pm 0.03	6.53 \pm 0.02	4.86 \pm 0.02	2.80 \pm 0.03	
54	J042159.44+193205.9	TTau	3.86 \pm 0.06	2.20 \pm 0.01	0.10 \pm 0.00	-2.13 \pm 0.02	
55	J042200.42+153021.2	2MASX04220037+1530212	10.51 \pm 0.03	8.35 \pm 0.02	5.34 \pm 0.01	2.35 \pm 0.03	
56	J042247.87+264552.7	IRAS04196+2638	8.14 \pm 0.02	7.36 \pm 0.02	5.49 \pm 0.07	3.27 \pm 0.03	
57	J042307.77+280557.1	IRAS04200+2759	8.80 \pm 0.02	7.98 \pm 0.02	5.52 \pm 0.02	3.38 \pm 0.03	(SDSS spectrum: STAR -M2)
58	J042335.39+250302.5	FUTau	8.62 \pm 0.02	7.85 \pm 0.02	6.05 \pm 0.02	4.65 \pm 0.03	(SDSS spectrum: STAR -M8)
59	J042444.58+261014.0	IRAS04216+2603	8.09 \pm 0.02	7.36 \pm 0.02	5.41 \pm 0.02	3.49 \pm 0.02	
60	J042457.08+271156.2	IP Tau	7.75 \pm 0.02	7.26 \pm 0.02	5.38 \pm 0.02	3.59 \pm 0.03	

Table 1—Continued

line num.	catalog number	name	W1 (3.4 μ m) (mag)	W2 (4.6 μ m) (mag)	W3 (12 μ m) (mag)	W4 (22 μ m) (mag)	notes
61	J042519.16+234716.7	HD27923	7.54 \pm 0.03	7.57 \pm 0.02	7.58 \pm 0.02	1.33 \pm 0.01	still a candidate YSO ^b (SDSS spectrum: STAR -M8)
62	J042629.39+262413.4	KPNO-3	11.56 \pm 0.03	10.94 \pm 0.02	8.76 \pm 0.03	6.91 \pm 0.09	
63	J042653.50+260654.1	FV Tau AB	6.78 \pm 0.03	5.58 \pm 0.02	3.21 \pm 0.01	1.37 \pm 0.01	(SDSS spectrum: STAR -M7)
64	J042656.25+244335.1	IRAS04239+2436	8.13 \pm 0.02	6.05 \pm 0.02	3.12 \pm 0.02	0.17 \pm 0.03	
65	J042657.31+260628.1	KPNO-13	8.94 \pm 0.03	8.27 \pm 0.02	6.50 \pm 0.03	4.95 \pm 0.08	
66	J042702.56+260530.4	DGTauB	8.97 \pm 0.03	6.71 \pm 0.02	3.41 \pm 0.02	0.78 \pm 0.02	
67	J042702.79+254222.2	DF Tau AB	5.89 \pm 0.05	5.03 \pm 0.03	3.80 \pm 0.02	2.31 \pm 0.02	
68	J042704.69+260615.9	DG Tau A	6.18 \pm 0.04	4.98 \pm 0.03	2.26 \pm 0.01	-0.19 \pm 0.02	still a candidate YSO ^b
69	J042730.27+244123.6	2MASX04273023+2441232	11.75 \pm 0.03	11.49 \pm 0.03	8.35 \pm 0.03	6.31 \pm 0.10	
70	J042757.31+261918.1	IRAS04248+2612 AB	9.81 \pm 0.02	8.75 \pm 0.02	5.45 \pm 0.02	2.35 \pm 0.01	still a candidate YSO ^b
71	J042810.38+243553.7	none	13.99 \pm 0.03	12.44 \pm 0.03	9.79 \pm 0.05	7.61 \pm 0.16	
72	J042842.62+271403.5	J04284263+2714039 AB	9.79 \pm 0.02	9.37 \pm 0.02	8.09 \pm 0.03	6.18 \pm 0.05	(SDSS spectrum: GALAXY-STARBURST)
73	J042904.98+264907.1	IRAS04260+2642	10.57 \pm 0.02	9.53 \pm 0.02	7.00 \pm 0.02	3.65 \pm 0.02	
74	J042920.82+274207.3	IRAS04262+2735	6.55 \pm 0.04	6.34 \pm 0.02	3.84 \pm 0.02	3.02 \pm 0.02	
75	J042921.65+270125.7	IRAS04263+2654	8.27 \pm 0.03	7.62 \pm 0.02	5.77 \pm 0.02	3.50 \pm 0.02	
76	J042923.73+243300.9	GV Tau AB	5.95 \pm 0.04	3.24 \pm 0.04	0.30 \pm 0.00	-1.63 \pm 0.01	
77	J042930.08+243954.9	IRAS04264+2433	10.28 \pm 0.02	9.05 \pm 0.02	4.35 \pm 0.02	1.13 \pm 0.01	
78	J042932.08+243059.4	none	11.06 \pm 0.03	9.20 \pm 0.02	6.29 \pm 0.02	4.04 \pm 0.04	
79	J042936.06+243555.4	J04293606+2435556	8.12 \pm 0.02	7.64 \pm 0.02	6.39 \pm 0.02	4.44 \pm 0.03	
80	J042941.55+263258.0	DH Tau AB	7.42 \pm 0.03	6.99 \pm 0.02	5.73 \pm 0.02	3.07 \pm 0.02	
81	J042951.55+260644.7	IQ Tau	7.21 \pm 0.03	6.67 \pm 0.02	4.87 \pm 0.02	3.01 \pm 0.02	
82	J042954.22+175403.8	04295422+1754041	10.12 \pm 0.02	9.47 \pm 0.02	8.13 \pm 0.03	6.42 \pm 0.06	(SDSS spectrum: STAR -M8)
83	J042959.50+243307.5	CFHT-20	9.09 \pm 0.02	8.45 \pm 0.02	6.84 \pm 0.02	4.88 \pm 0.03	
84	J043003.99+181349.4	UXTau	6.99 \pm 0.03	6.61 \pm 0.02	5.69 \pm 0.01	2.17 \pm 0.02	
85	J043029.62+242644.9	FX Tau AB	7.49 \pm 0.03	7.09 \pm 0.02	5.09 \pm 0.02	3.23 \pm 0.02	
86	J043044.25+260124.4	DK Tau AB	6.12 \pm 0.04	5.38 \pm 0.03	3.59 \pm 0.01	1.84 \pm 0.01	
87	J043051.38+244222.2	ZZ Tau AB	8.09 \pm 0.02	7.66 \pm 0.02	5.94 \pm 0.02	4.33 \pm 0.03	
88	J043051.71+244147.4	ZZ Tau IRS	9.01 \pm 0.02	7.16 \pm 0.02	4.43 \pm 0.02	1.95 \pm 0.02	
89	J043134.12+180804.9	2MASX04313407+1808048	7.75 \pm 0.02	5.55 \pm 0.02	0.86 \pm 0.01	-2.37 \pm 0.01	
90	J043136.14+181343.1	LkHa358	8.17 \pm 0.02	7.16 \pm 0.02	4.96 \pm 0.02	2.39 \pm 0.03	
91	J043138.42+181357.6	HLTau	5.42 \pm 0.05	3.34 \pm 0.03	1.52 \pm 0.01	-1.23 \pm 0.01	known YSO but not traditional Taurus member
92	J043140.09+181357.0	XZTau	5.90 \pm 0.05	4.64 \pm 0.04	2.65 \pm 0.02	0.53 \pm 0.02	
93	J043144.47+180831.4	L1551NE	9.31 \pm 0.02	6.88 \pm 0.02	4.18 \pm 0.02	0.15 \pm 0.02	
94	J043150.56+242417.6	HK Tau AB	7.81 \pm 0.03	7.35 \pm 0.02	5.49 \pm 0.02	2.46 \pm 0.02	
95	J043157.79+182136.9	V710Tau	7.55 \pm 0.02	7.14 \pm 0.02	5.54 \pm 0.02	3.76 \pm 0.03	
96	J043159.68+182130.3	J04315968+1821305	8.84 \pm 0.02	7.98 \pm 0.02	6.55 \pm 0.02	4.73 \pm 0.03	
97	J043215.41+242859.5	Haro6-13	6.63 \pm 0.03	5.80 \pm 0.03	3.60 \pm 0.02	0.89 \pm 0.01	
98	J043216.06+181246.3	MHO5	9.61 \pm 0.03	9.03 \pm 0.02	7.01 \pm 0.02	5.70 \pm 0.05	
99	J043222.11+182742.6	MHO6	10.22 \pm 0.02	9.76 \pm 0.02	8.45 \pm 0.03	6.63 \pm 0.08	
100	J043224.15+225108.2	043224.1+225108	10.17 \pm 0.02	9.62 \pm 0.02	7.60 \pm 0.02	6.20 \pm 0.05	
101	J043230.35+173140.6	GGTauAa	6.67 \pm 0.03	6.13 \pm 0.02	4.08 \pm 0.01	2.13 \pm 0.01	still a candidate YSO ^b
102	J043230.57+241957.3	FY Tau	7.31 \pm 0.03	6.78 \pm 0.03	5.58 \pm 0.02	4.03 \pm 0.02	
103	J043232.06+225726.3	IRAS04295+2251	8.61 \pm 0.02	6.84 \pm 0.02	3.90 \pm 0.02	1.53 \pm 0.02	
104	J043241.08+180923.8	2MASSJ04324107+1809239	9.86 \pm 0.03	9.36 \pm 0.02	8.00 \pm 0.02	6.55 \pm 0.08	
105	J043243.00+255230.8	UZ Tau Aab	6.36 \pm 0.04	5.72 \pm 0.02	3.66 \pm 0.02	1.85 \pm 0.02	
106	J043249.11+225302.7	JH112	7.41 \pm 0.03	6.88 \pm 0.02	4.69 \pm 0.02	2.68 \pm 0.02	still a candidate YSO ^b
107	J043304.22+292149.9	HD282276	7.87 \pm 0.02	7.71 \pm 0.02	5.76 \pm 0.02	2.62 \pm 0.02	
108	J043306.21+240933.7	GH Tau AB	7.34 \pm 0.03	6.87 \pm 0.02	5.28 \pm 0.02	3.28 \pm 0.02	still a candidate YSO ^b
109	J043306.62+240954.9	V807 Tau AB	6.51 \pm 0.04	6.14 \pm 0.02	5.16 \pm 0.02	2.97 \pm 0.02	
110	J043314.36+261423.2	IRAS04301+2608	11.98 \pm 0.02	11.13 \pm 0.02	7.14 \pm 0.02	3.55 \pm 0.02	
111	J043316.47+225320.4	IRAS04302+2247	10.24 \pm 0.02	9.34 \pm 0.02	8.83 \pm 0.03	3.99 \pm 0.02	
112	J043316.60+262724.3	none	13.39 \pm 0.03	12.33 \pm 0.03	9.64 \pm 0.05	7.12 \pm 0.10	
113	J043332.80+180043.4	none	9.38 \pm 0.03	8.93 \pm 0.02	6.46 \pm 0.02	4.72 \pm 0.03	still a candidate YSO ^b
114	J043334.06+242117.0	GI Tau	7.10 \pm 0.03	6.37 \pm 0.02	4.01 \pm 0.02	2.54 \pm 0.03	
115	J043334.55+242105.9	GK Tau	6.42 \pm 0.04	5.80 \pm 0.03	3.70 \pm 0.02	1.55 \pm 0.02	
116	J043336.80+260949.0	IS Tau AB	8.06 \pm 0.02	7.41 \pm 0.02	5.24 \pm 0.02	3.74 \pm 0.02	
117	J043339.06+222720.6	043339.0+222720	10.16 \pm 0.02	9.73 \pm 0.02	8.06 \pm 0.03	5.04 \pm 0.03	
118	J043339.07+252038.0	DL Tau	6.98 \pm 0.03	6.24 \pm 0.02	4.31 \pm 0.02	2.44 \pm 0.02	
119	J043339.36+175152.1	HNTau	7.26 \pm 0.03	6.41 \pm 0.02	4.15 \pm 0.02	2.18 \pm 0.02	
120	J043341.73+175039.9	J04334171+1750402	10.07 \pm 0.03	9.73 \pm 0.02	8.37 \pm 0.03	6.42 \pm 0.08	

Table 1—Continued

line num.	catalog number	name	W1 (3.4 μ m) (mag)	W2 (4.6 μ m) (mag)	W3 (12 μ m) (mag)	W4 (22 μ m) (mag)	notes
121	J043344.66+261500.3	J04334465+2615005	9.19 \pm 0.03	8.41 \pm 0.02	6.60 \pm 0.02	4.78 \pm 0.03	
122	J043348.73+181009.8	DMTau	9.47 \pm 0.03	9.30 \pm 0.02	7.04 \pm 0.02	3.60 \pm 0.02	
123	J043352.01+225030.0	CI Tau	6.78 \pm 0.03	6.07 \pm 0.02	4.34 \pm 0.02	2.47 \pm 0.02	
124	J043354.69+261327.0	IT Tau AB	7.45 \pm 0.03	6.89 \pm 0.02	5.22 \pm 0.02	3.61 \pm 0.02	
125	J043455.42+242852.9	AA Tau	7.43 \pm 0.03	6.76 \pm 0.02	4.62 \pm 0.02	2.54 \pm 0.02	
126	J043520.21+223214.4	HO Tau	8.97 \pm 0.02	8.50 \pm 0.02	6.88 \pm 0.02	5.01 \pm 0.03	
127	J043527.37+241458.7	DN Tau	7.78 \pm 0.02	7.29 \pm 0.02	5.12 \pm 0.02	3.08 \pm 0.02	
128	J043535.40+240819.9	IRAS04325+2402 A	9.84 \pm 0.02	8.72 \pm 0.02	6.36 \pm 0.02	1.64 \pm 0.01	
129	J043540.95+241108.4	CoKu Tau/3 AB	7.54 \pm 0.03	6.71 \pm 0.02	4.78 \pm 0.02	3.33 \pm 0.02	
130	J043547.34+225021.6	HQTau	6.82 \pm 0.03	6.11 \pm 0.02	3.45 \pm 0.02	1.54 \pm 0.01	
131	J043552.78+225423.1	HP Tau AB	6.54 \pm 0.04	5.86 \pm 0.03	3.62 \pm 0.02	1.47 \pm 0.02	
132	J043556.83+225435.8	Haro 6-28 AB	8.83 \pm 0.03	8.18 \pm 0.02	6.31 \pm 0.02	4.41 \pm 0.03	
133	J043601.32+172611.9	2MASSJ04360131+1726120	8.62 \pm 0.02	8.06 \pm 0.02	7.16 \pm 0.02	5.40 \pm 0.04	known YSO but not traditional Taurus member
134	J043630.81+184215.3	HD285893	7.16 \pm 0.03	6.55 \pm 0.02	3.73 \pm 0.02	1.46 \pm 0.01	known YSO but not traditional Taurus member
135	J043642.05+265339.8	none	13.22 \pm 0.03	11.49 \pm 0.02	9.07 \pm 0.03	6.47 \pm 0.07	still a candidate YSO ^b
136	J043756.70+254623.0	ITG 1	12.11 \pm 0.03	11.29 \pm 0.02	8.89 \pm 0.03	7.07 \pm 0.10	
137	J043814.87+261139.8	J04381486+2611399	11.10 \pm 0.02	10.06 \pm 0.02	7.87 \pm 0.02	5.06 \pm 0.03	
138	J043821.33+260913.6	GM Tau	9.52 \pm 0.02	8.83 \pm 0.02	7.07 \pm 0.02	5.34 \pm 0.04	
139	J043828.58+261049.4	DO Tau	6.31 \pm 0.04	5.42 \pm 0.03	3.43 \pm 0.02	1.20 \pm 0.01	
140	J043835.31+261038.8	HV Tau AB	7.77 \pm 0.02	7.51 \pm 0.02	6.71 \pm 0.02	3.62 \pm 0.03	
141	J043858.60+233635.0	J0438586+2336352	10.72 \pm 0.03	10.19 \pm 0.02	8.32 \pm 0.03	6.55 \pm 0.07	
142	J043901.63+233602.7	J0439016+2336030	9.87 \pm 0.02	9.46 \pm 0.02	7.95 \pm 0.02	6.39 \pm 0.06	
143	J043903.95+254426.2	CFHT-6	10.98 \pm 0.02	10.38 \pm 0.02	8.33 \pm 0.03	6.56 \pm 0.07	(SDSS spectrum: STAR -M9)
144	J043905.24+233744.9	J04390525+2337450	10.63 \pm 0.02	10.02 \pm 0.02	7.28 \pm 0.02	3.69 \pm 0.03	
145	J043913.89+255320.9	IRAS04361+2547 AB	8.68 \pm 0.02	7.08 \pm 0.02	2.76 \pm 0.02	-1.01 \pm 0.01	
146	J043917.42+224753.3	VYTau	8.49 \pm 0.02	8.03 \pm 0.02	6.19 \pm 0.02	4.76 \pm 0.03	
147	J043917.79+222103.3	LkCa 15	7.49 \pm 0.03	7.15 \pm 0.02	5.67 \pm 0.02	3.60 \pm 0.03	
148	J043920.91+254501.9	GN Tau B	7.13 \pm 0.03	6.51 \pm 0.02	4.88 \pm 0.02	3.08 \pm 0.02	
149	J043933.64+235921.2	J04393364+2359212	9.78 \pm 0.02	9.15 \pm 0.02	6.97 \pm 0.02	5.26 \pm 0.03	
150	J043935.18+254144.4	IRAS04365+2535	7.96 \pm 0.02	5.61 \pm 0.03	3.42 \pm 0.02	0.17 \pm 0.01	
151	J043944.87+260152.6	ITG 15	8.41 \pm 0.02	7.78 \pm 0.02	6.26 \pm 0.02	4.09 \pm 0.03	
152	J043947.47+260140.6	CFHT-4	9.83 \pm 0.03	8.97 \pm 0.02	6.99 \pm 0.02	5.17 \pm 0.04	(SDSS spectrum: STAR -M9)
153	J043953.96+260309.7	IRAS 04368+2557	13.03 \pm 0.05	9.75 \pm 0.03	8.74 \pm 0.04	3.12 \pm 0.02	
154	J044000.67+235820.9	J04400067+2358211	11.15 \pm 0.04	10.66 \pm 0.03	8.91 \pm 0.03	6.63 \pm 0.07	
155	J044007.99+260525.3	IRAS04370+2559	8.21 \pm 0.02	7.27 \pm 0.02	4.85 \pm 0.02	2.74 \pm 0.02	
156	J044049.50+255119.1	JH223	8.90 \pm 0.02	8.43 \pm 0.02	7.07 \pm 0.02	5.30 \pm 0.04	
157	J044108.26+255607.3	ITG 33 A	9.76 \pm 0.02	8.87 \pm 0.02	6.63 \pm 0.02	4.50 \pm 0.03	
158	J044110.78+255511.5	ITG 34	11.03 \pm 0.03	10.31 \pm 0.02	8.31 \pm 0.04	6.71 \pm 0.10	
159	J044112.68+254635.0	IRAS04381+2540	9.85 \pm 0.02	7.67 \pm 0.02	4.85 \pm 0.02	1.71 \pm 0.02	
160	J044116.81+283959.8	CoKuTau4	8.50 \pm 0.03	8.35 \pm 0.02	6.66 \pm 0.02	2.47 \pm 0.02	
161	J044124.65+254352.7	ITG 40	10.78 \pm 0.02	9.75 \pm 0.02	8.29 \pm 0.03	5.63 \pm 0.04	
162	J044125.75+254349.3	IRA04412575+2543492	14.48 \pm 0.04	12.33 \pm 0.03	9.35 \pm 0.04	7.05 \pm 0.10	still a candidate YSO ^b
163	J044138.82+255626.7	IRAS04385+2550	8.16 \pm 0.02	7.36 \pm 0.02	4.55 \pm 0.01	2.05 \pm 0.01	
164	J044148.24+253430.4	J04414825+2534304	11.60 \pm 0.03	10.78 \pm 0.02	8.53 \pm 0.03	6.29 \pm 0.06	(SDSS spectrum: STAR -M9)
165	J044207.77+252311.5	V955 Tau Ab	6.96 \pm 0.03	6.31 \pm 0.02	4.49 \pm 0.02	2.76 \pm 0.02	
166	J044221.02+252034.2	CIDA-7	9.68 \pm 0.03	9.03 \pm 0.02	6.83 \pm 0.02	4.38 \pm 0.02	
167	J044237.68+251537.2	DP Tau	7.32 \pm 0.03	6.49 \pm 0.02	4.23 \pm 0.02	2.01 \pm 0.02	
168	J044303.08+252018.6	GO Tau	9.02 \pm 0.02	8.57 \pm 0.02	6.58 \pm 0.02	4.43 \pm 0.03	
169	J044315.85+235358.2	none	13.15 \pm 0.03	11.73 \pm 0.03	9.12 \pm 0.03	6.66 \pm 0.06	still a candidate YSO ^b
170	J044320.22+294005.8	CIDA-14	9.11 \pm 0.02	8.65 \pm 0.02	6.86 \pm 0.02	5.64 \pm 0.04	
171	J044427.14+251216.2	IRAS04414+2506	10.06 \pm 0.03	9.36 \pm 0.02	6.73 \pm 0.02	4.34 \pm 0.03	
172	J044653.05+170000.1	DQTau	7.07 \pm 0.03	6.45 \pm 0.02	4.31 \pm 0.02	2.28 \pm 0.02	
173	J044659.01+170238.4	Haro6-37	6.35 \pm 0.04	5.69 \pm 0.03	4.11 \pm 0.02	2.45 \pm 0.02	
174	J044748.59+292511.0	DSTau	7.39 \pm 0.03	6.84 \pm 0.02	5.18 \pm 0.02	3.68 \pm 0.02	
175	J044832.35+234746.9	none	13.01 \pm 0.03	11.72 \pm 0.02	8.69 \pm 0.03	6.32 \pm 0.05	still a candidate YSO ^b
176	J045147.36+304713.1	UYAur	6.13 \pm 0.04	4.92 \pm 0.03	2.46 \pm 0.02	0.38 \pm 0.01	
177	J045206.67+304717.2	IRAS04489+3042	8.84 \pm 0.03	7.56 \pm 0.02	5.09 \pm 0.02	2.52 \pm 0.02	
178	J045209.70+303745.2	Haro6-39	9.95 \pm 0.02	8.88 \pm 0.02	6.18 \pm 0.02	3.55 \pm 0.02	
179	J045423.67+170953.3	St34	9.59 \pm 0.02	9.40 \pm 0.02	7.67 \pm 0.02	5.42 \pm 0.04	
180	J045510.97+302159.2	GMAur	8.38 \pm 0.02	8.23 \pm 0.02	6.06 \pm 0.02	2.52 \pm 0.02	

Table 1—Continued

line num.	catalog number	name	W1 (3.4 μm) (mag)	W2 (4.6 μm) (mag)	W3 (12 μm) (mag)	W4 (22 μm) (mag)	notes
181	J045545.34+301938.6	2MJ04554535+3019389	10.16 \pm 0.02	9.65 \pm 0.02	8.10 \pm 0.03	6.51 \pm 0.11	
182	J045556.06+303620.7	J04555605+3036209	8.93 \pm 0.02	8.43 \pm 0.02	6.04 \pm 0.02	3.79 \pm 0.03	
183	J045559.39+303401.4	SUAur	5.07 \pm 0.05	4.12 \pm 0.04	2.54 \pm 0.02	-0.09 \pm 0.01	
184	J045601.18+302634.5	J04560118+3026348	9.49 \pm 0.02	9.00 \pm 0.02	7.21 \pm 0.02	5.91 \pm 0.05	
185	J045846.27+295036.9	none	4.90 \pm 0.06	3.60 \pm 0.04	1.54 \pm 0.01	0.09 \pm 0.01	
186	J045851.41+283123.8	BSTau	8.60 \pm 0.02	8.08 \pm 0.02	6.03 \pm 0.02	3.93 \pm 0.03	known YSO but not traditional Taurus member
187	J045903.04+300300.1	HBHA3214-06	8.91 \pm 0.03	8.57 \pm 0.02	7.13 \pm 0.02	5.14 \pm 0.03	known YSO but not traditional Taurus member
188	J050003.10+300107.4	GZAur	7.70 \pm 0.02	7.00 \pm 0.02	5.14 \pm 0.02	3.36 \pm 0.02	known YSO but not traditional Taurus member
189	J050306.59+252319.5	V836Tau	8.14 \pm 0.03	7.65 \pm 0.02	5.89 \pm 0.02	3.89 \pm 0.02	
190	J050441.39+250954.4	CIDA-8	9.28 \pm 0.02	8.84 \pm 0.02	7.25 \pm 0.02	5.20 \pm 0.03	
191	J050509.00+252208.0	IRAS05020+2518	5.29 \pm 0.06	5.11 \pm 0.03	3.65 \pm 0.02	2.52 \pm 0.02	known YSO but not traditional Taurus member
192	J050522.82+253130.8	CIDA-9	9.20 \pm 0.03	8.31 \pm 0.02	6.01 \pm 0.02	4.18 \pm 0.03	
193	J050623.33+243219.8	CIDA-11	9.21 \pm 0.02	8.81 \pm 0.02	7.13 \pm 0.02	5.67 \pm 0.04	
194	J050746.97+312018.4	HOAur	7.59 \pm 0.02	7.22 \pm 0.02	5.99 \pm 0.02	4.11 \pm 0.02	known YSO but not traditional Taurus member
195	J050749.55+302404.9	RWAur	6.20 \pm 0.04	5.21 \pm 0.03	3.35 \pm 0.02	1.48 \pm 0.02	
196	J050754.96+250015.4	CIDA-12	10.16 \pm 0.02	9.79 \pm 0.02	7.85 \pm 0.02	5.98 \pm 0.05	

^aSee full table description in Section 3.3.

^bObject identified in Rebull et al. (2010) as a candidate Taurus member, but discussed there as needing additional data to confirm/refute it as a Taurus member.

Table 2. Multiband measurements of WISE-identified rejected YSO candidates in Taurus region

line num.	catalog number	name	W1 (3.4 μ m) (mag)	W2 (4.6 μ m) (mag)	W3 (12 μ m) (mag)	W4 (22 μ m) (mag)	notes
1	J035135.81+260914.3	2MASX03513585+2609139	13.82 \pm 0.03	12.94 \pm 0.03	9.67 \pm 0.05	7.47 \pm 0.13	galaxy: extended in 2MASS, SED shape
2	J035228.38+252002.4	none	12.14 \pm 0.03	10.94 \pm 0.02	8.36 \pm 0.03	6.34 \pm 0.06	galaxy: SED shape
3	J035234.58+252729.5	none	13.37 \pm 0.03	12.28 \pm 0.02	9.19 \pm 0.04	6.54 \pm 0.07	galaxy: SED shape
4	J035300.20+274013.1	none	13.89 \pm 0.03	12.88 \pm 0.03	9.99 \pm 0.06	7.81 \pm 0.16	galaxy: SED shape
5	J035300.52+290542.9	none	12.05 \pm 0.02	11.78 \pm 0.03	8.40 \pm 0.03	7.03 \pm 0.08	galaxy: SED shape
6	J035309.58+272953.5	2MASX03530961+2729541	12.27 \pm 0.03	11.11 \pm 0.02	8.36 \pm 0.03	6.23 \pm 0.05	galaxy: extended in 2MASS, SED shape
7	J035322.85+281358.1	none	14.77 \pm 0.04	13.13 \pm 0.03	9.69 \pm 0.05	6.96 \pm 0.08	galaxy: SED shape
8	J035334.67+270854.1	none	12.78 \pm 0.03	11.67 \pm 0.02	9.02 \pm 0.03	6.63 \pm 0.06	galaxy: SED shape
9	J035334.93+253651.3	none	11.92 \pm 0.03	10.95 \pm 0.02	8.18 \pm 0.03	6.02 \pm 0.04	galaxy: SED shape
10	J035348.05+291411.3	none	13.52 \pm 0.03	12.38 \pm 0.03	9.61 \pm 0.04	7.24 \pm 0.10	galaxy: SED shape
11	J035359.52+273935.6	none	15.28 \pm 0.05	13.19 \pm 0.03	9.15 \pm 0.04	7.34 \pm 0.12	galaxy: SED shape
12	J035422.01+320959.9	2MASX03542203+3209598	13.69 \pm 0.03	13.05 \pm 0.03	10.12 \pm 0.06	7.68 \pm 0.15	galaxy: extended in 2MASS, SED shape
13	J035445.80+283438.2	2MASX03544583+2834379	12.82 \pm 0.03	12.09 \pm 0.03	9.17 \pm 0.04	7.12 \pm 0.11	galaxy: extended in 2MASS, SED shape
14	J035503.74+313157.4	none	7.88 \pm 0.02	7.38 \pm 0.02	5.23 \pm 0.02	3.00 \pm 0.02	confused
15	J035504.41+320732.5	none	13.89 \pm 0.03	12.51 \pm 0.03	9.83 \pm 0.05	7.57 \pm 0.15	galaxy: SED shape
16	J035523.78+274033.5	none	13.09 \pm 0.03	12.13 \pm 0.03	9.57 \pm 0.04	7.47 \pm 0.12	galaxy: SED shape
17	J035535.80+302012.6	none	12.59 \pm 0.03	11.32 \pm 0.02	8.45 \pm 0.03	6.05 \pm 0.05	galaxy: SED shape
18	J035540.33+284109.8	none	12.24 \pm 0.02	11.35 \pm 0.02	8.56 \pm 0.03	6.14 \pm 0.06	galaxy: SED shape
19	J035548.16+321708.3	none	13.17 \pm 0.03	11.88 \pm 0.03	8.94 \pm 0.03	6.48 \pm 0.05	galaxy: SED shape
20	J035549.34+310927.6	none	13.81 \pm 0.03	12.75 \pm 0.03	10.13 \pm 0.06	7.30 \pm 0.11	galaxy: SED shape
21	J035611.54+233729.3	none	13.66 \pm 0.03	12.37 \pm 0.03	8.98 \pm 0.03	6.15 \pm 0.05	galaxy: SED shape
22	J035616.17+305756.5	none	14.32 \pm 0.04	12.84 \pm 0.03	9.47 \pm 0.04	6.98 \pm 0.08	galaxy: SED shape
23	J035622.01+261451.9	2MASX03562251+2614514	12.70 \pm 0.03	11.31 \pm 0.02	7.46 \pm 0.02	4.63 \pm 0.02	galaxy: extended in 2MASS, SED shape
24	J035623.43+265759.4	none	12.49 \pm 0.03	11.26 \pm 0.02	8.83 \pm 0.03	6.45 \pm 0.06	galaxy: SED shape
25	J035644.57+285118.3	none	14.35 \pm 0.03	13.13 \pm 0.03	9.55 \pm 0.04	6.73 \pm 0.08	galaxy: SED shape
26	J035654.25+261709.7	none	14.97 \pm 0.04	13.77 \pm 0.05	10.13 \pm 0.06	6.87 \pm 0.08	galaxy: SED shape
27	J035655.01+282410.3	none	12.37 \pm 0.03	11.19 \pm 0.02	8.47 \pm 0.03	6.18 \pm 0.05	galaxy: SED shape
28	J035710.86+301435.6	none	13.66 \pm 0.03	12.20 \pm 0.03	8.99 \pm 0.03	6.71 \pm 0.07	galaxy: SED shape
29	J035719.44+321249.0	none	13.24 \pm 0.03	12.39 \pm 0.03	9.40 \pm 0.04	7.08 \pm 0.09	confused
30	J035719.59+234001.5	none	13.77 \pm 0.03	12.72 \pm 0.03	9.87 \pm 0.05	7.57 \pm 0.14	galaxy: SED shape
31	J035721.60+231953.8	87GB035423.1+231117	13.55 \pm 0.03	12.41 \pm 0.03	9.53 \pm 0.04	7.28 \pm 0.11	known galaxy
32	J035724.58+254118.5	none	15.82 \pm 0.07	14.65 \pm 0.08	9.90 \pm 0.05	6.56 \pm 0.06	galaxy: SED shape
33	J035740.46+271200.8	none	13.21 \pm 0.03	11.39 \pm 0.02	7.90 \pm 0.02	4.91 \pm 0.03	galaxy: SED shape
34	J035740.75+311800.4	none	13.04 \pm 0.03	11.70 \pm 0.02	9.11 \pm 0.03	6.80 \pm 0.08	galaxy: SED shape
35	J035750.29+283834.9	none	15.93 \pm 0.07	14.73 \pm 0.08	9.89 \pm 0.05	7.37 \pm 0.11	galaxy: SED shape
36	J035759.35+262237.2	none	13.52 \pm 0.03	12.43 \pm 0.03	9.36 \pm 0.04	6.54 \pm 0.06	galaxy: SED shape
37	J035806.75+212234.3	none	14.01 \pm 0.03	12.83 \pm 0.03	9.65 \pm 0.05	6.95 \pm 0.08	galaxy: SED shape
38	J035834.41+210105.4	none	14.27 \pm 0.03	13.27 \pm 0.03	8.99 \pm 0.03	6.14 \pm 0.05	galaxy: SED shape
39	J035839.82+261122.7	none	13.83 \pm 0.03	12.71 \pm 0.03	9.75 \pm 0.05	7.35 \pm 0.12	galaxy: SED shape
40	J035840.98+252412.0	none	13.45 \pm 0.03	12.46 \pm 0.03	9.59 \pm 0.04	7.27 \pm 0.11	galaxy: SED shape
41	J035843.79+241230.7	2MASX03584382+2412301	12.33 \pm 0.03	11.68 \pm 0.02	8.20 \pm 0.02	5.89 \pm 0.05	galaxy: extended in 2MASS, SED shape
42	J035844.33+274610.1	2MASX03584433+2746101	11.94 \pm 0.02	11.93 \pm 0.02	8.94 \pm 0.03	7.12 \pm 0.09	galaxy: extended in 2MASS, SED shape
43	J035914.57+261517.7	none	13.85 \pm 0.03	12.46 \pm 0.03	9.58 \pm 0.05	7.55 \pm 0.14	galaxy: SED shape
44	J035917.88+300044.7	2MASX03591793+3000440	13.14 \pm 0.03	12.37 \pm 0.03	9.37 \pm 0.04	6.81 \pm 0.07	confused
45	J035929.91+214750.0	2MASX03592992+2147497	10.93 \pm 0.02	10.36 \pm 0.02	7.23 \pm 0.02	5.15 \pm 0.03	galaxy: extended in 2MASS, SED shape
46	J035953.27+295911.9	none	12.51 \pm 0.03	11.45 \pm 0.02	8.45 \pm 0.03	5.97 \pm 0.04	galaxy: SED shape
47	J035959.79+300954.9	2MASX03595982+3009552	12.85 \pm 0.03	12.10 \pm 0.02	9.46 \pm 0.05	6.88 \pm 0.09	galaxy: extended in 2MASS, SED shape
48	J040002.50+223245.9	none	13.74 \pm 0.03	12.51 \pm 0.03	9.71 \pm 0.05	7.33 \pm 0.11	galaxy: SED shape
49	J040016.05+231421.5	none	9.57 \pm 0.02	9.67 \pm 0.02	8.90 \pm 0.03	7.13 \pm 0.10	galaxy resolved in WISE data
50	J040017.28+205652.3	none	15.71 \pm 0.07	14.10 \pm 0.06	9.54 \pm 0.04	7.03 \pm 0.09	galaxy: SED shape
51	J040018.04+235528.6	none	14.37 \pm 0.03	13.03 \pm 0.03	9.20 \pm 0.04	6.39 \pm 0.06	galaxy: SED shape
52	J040019.05+304121.3	2MASX04001903+3041211	13.06 \pm 0.03	12.18 \pm 0.03	8.78 \pm 0.03	6.31 \pm 0.05	galaxy: extended in 2MASS, SED shape
53	J040022.77+304735.0	2MASX04002276+3047346	12.36 \pm 0.03	12.29 \pm 0.03	9.29 \pm 0.04	7.42 \pm 0.14	galaxy resolved in WISE data
54	J040030.46+302312.7	none	13.56 \pm 0.03	12.48 \pm 0.03	9.48 \pm 0.04	6.91 \pm 0.08	galaxy: SED shape
55	J040043.98+223827.7	2MASX04004400+2238270	13.16 \pm 0.03	13.06 \pm 0.03	10.52 \pm 0.09	7.68 \pm 0.15	galaxy: extended in 2MASS, SED shape
56	J040044.10+195651.3	none	13.62 \pm 0.03	12.52 \pm 0.03	9.39 \pm 0.04	6.92 \pm 0.08	galaxy: SED shape
57	J040104.71+261140.9	none	14.98 \pm 0.04	13.25 \pm 0.04	9.24 \pm 0.04	7.21 \pm 0.09	galaxy: SED shape
58	J040105.77+253822.7	2MASX04010574+2538228	12.44 \pm 0.03	11.32 \pm 0.02	7.47 \pm 0.02	4.57 \pm 0.03	galaxy: extended in 2MASS, SED shape
59	J040108.14+255845.2	none	13.37 \pm 0.03	12.35 \pm 0.03	9.63 \pm 0.04	7.31 \pm 0.11	galaxy: SED shape
60	J040116.60+314356.1	2MASXJ04011659+3143551	11.56 \pm 0.02	11.46 \pm 0.02	7.37 \pm 0.02	5.19 \pm 0.03	known galaxy

Table 2—Continued

line num.	catalog number	name	W1 (3.4 μ m) (mag)	W2 (4.6 μ m) (mag)	W3 (12 μ m) (mag)	W4 (22 μ m) (mag)	notes
61	J040119.24+295430.6	2MASX04011927+2954301	12.46 \pm 0.02	11.56 \pm 0.02	8.91 \pm 0.03	6.36 \pm 0.06	galaxy: extended in 2MASS, SED shape
62	J040125.99+231511.9	LEDA1684111	12.11 \pm 0.03	12.11 \pm 0.03	10.65 \pm 0.10	7.41 \pm 0.12	known galaxy
63	J040136.07+303551.4	none	13.36 \pm 0.03	12.06 \pm 0.02	9.29 \pm 0.04	6.93 \pm 0.08	galaxy: SED shape
64	J040152.67+274332.3	none	13.49 \pm 0.03	12.35 \pm 0.03	9.55 \pm 0.04	6.99 \pm 0.09	galaxy: SED shape
65	J040200.00+295414.8	2MASX04015997+2954154	12.02 \pm 0.03	12.08 \pm 0.02	9.49 \pm 0.04	6.94 \pm 0.08	galaxy: extended in 2MASS, SED shape
66	J040204.71+312416.5	none	14.12 \pm 0.04	12.79 \pm 0.03	9.53 \pm 0.04	6.70 \pm 0.07	galaxy: SED shape
67	J040206.80+230758.4	2MASX04020678+2307585	10.24 \pm 0.03	10.04 \pm 0.02	7.62 \pm 0.02	5.76 \pm 0.04	galaxy: extended in 2MASS, SED shape
68	J040208.47+315152.0	2MASX04020845+3151515	12.08 \pm 0.03	11.71 \pm 0.02	7.47 \pm 0.02	5.58 \pm 0.04	galaxy: extended in 2MASS, SED shape
69	J040211.51+213428.7	none	13.62 \pm 0.03	12.34 \pm 0.03	9.18 \pm 0.04	6.50 \pm 0.06	galaxy: SED shape
70	J040212.37+320959.4	2MJ04021237+3209591	11.48 \pm 0.02	10.82 \pm 0.02	8.51 \pm 0.03	7.29 \pm 0.11	background/foreground star
71	J040214.48+314116.4	none	13.44 \pm 0.03	12.05 \pm 0.03	9.16 \pm 0.04	7.16 \pm 0.13	galaxy: SED shape
72	J040219.63+254906.9	none	12.72 \pm 0.03	12.70 \pm 0.03	9.89 \pm 0.05	7.70 \pm 0.15	galaxy resolved in WISE data
73	J040229.03+293110.0	2MASX04022904+2931100	11.94 \pm 0.02	11.77 \pm 0.02	7.56 \pm 0.02	5.43 \pm 0.03	galaxy: extended in 2MASS, SED shape
74	J040245.63+281254.8	LEDA3089208	11.97 \pm 0.03	11.70 \pm 0.03	8.31 \pm 0.03	5.56 \pm 0.04	known galaxy
75	J040253.80+233536.7	none	13.90 \pm 0.03	12.60 \pm 0.03	9.58 \pm 0.04	7.48 \pm 0.12	galaxy: SED shape
76	J040320.80+260935.8	none	13.38 \pm 0.03	12.18 \pm 0.03	9.42 \pm 0.04	6.87 \pm 0.09	galaxy: SED shape
77	J040324.12+210731.0	2MASX04032412+2107306	12.18 \pm 0.02	11.99 \pm 0.02	9.43 \pm 0.04	7.63 \pm 0.14	galaxy: extended in 2MASS, SED shape
78	J040329.89+262145.7	2MASX04032985+2621463	12.06 \pm 0.03	11.97 \pm 0.03	8.45 \pm 0.03	5.80 \pm 0.04	galaxy: extended in 2MASS, SED shape
79	J040329.99+243615.6	none	13.21 \pm 0.03	11.98 \pm 0.03	9.04 \pm 0.03	6.92 \pm 0.08	galaxy: SED shape
80	J040336.07+244245.4	none	13.55 \pm 0.03	12.61 \pm 0.03	10.08 \pm 0.06	7.68 \pm 0.16	galaxy: SED shape
81	J040343.99+220933.0	2MASX04034398+2209325	10.36 \pm 0.02	10.16 \pm 0.02	6.28 \pm 0.02	3.48 \pm 0.02	galaxy: extended in 2MASS, SED shape
82	J040352.02+260753.1	2MASX04035203+2607532	12.74 \pm 0.03	12.65 \pm 0.03	9.71 \pm 0.05	7.12 \pm 0.10	galaxy: extended in 2MASS, SED shape
83	J040403.75+300431.0	none	13.95 \pm 0.03	12.55 \pm 0.03	9.62 \pm 0.04	7.45 \pm 0.12	galaxy: SED shape
84	J040409.66+220753.9	2MASX04040967+2207543	11.40 \pm 0.02	11.07 \pm 0.02	6.64 \pm 0.02	4.68 \pm 0.03	galaxy: extended in 2MASS, SED shape
85	J040410.96+220741.8	2MASX04041097+2207413	10.62 \pm 0.02	10.43 \pm 0.02	7.28 \pm 0.02	5.74 \pm 0.04	galaxy: extended in 2MASS, SED shape
86	J040412.05+250548.8	none	15.51 \pm 0.06	13.14 \pm 0.04	9.41 \pm 0.04	6.78 \pm 0.07	galaxy: SED shape
87	J040415.05+204310.7	none	12.82 \pm 0.03	11.69 \pm 0.02	9.29 \pm 0.04	7.12 \pm 0.09	galaxy: SED shape
88	J040431.68+224421.4	none	10.62 \pm 0.02	10.71 \pm 0.02	10.03 \pm 0.06	7.22 \pm 0.09	confused
89	J040431.89+274217.8	none	14.40 \pm 0.06	13.59 \pm 0.06	8.72 \pm 0.03	5.45 \pm 0.03	galaxy: SED shape
90	J040433.13+204214.9	none	13.83 \pm 0.03	12.69 \pm 0.03	9.84 \pm 0.05	7.34 \pm 0.11	galaxy: SED shape
91	J040455.38+204957.1	none	11.84 \pm 0.03	11.72 \pm 0.03	8.58 \pm 0.03	6.85 \pm 0.08	galaxy: SED shape
92	J040455.54+204947.4	2MASX04045553+2049474	10.72 \pm 0.03	10.68 \pm 0.02	8.39 \pm 0.03	7.24 \pm 0.12	galaxy: extended in 2MASS, SED shape
93	J040500.57+235222.0	2MASX04050056+2352220	11.94 \pm 0.02	11.50 \pm 0.02	8.45 \pm 0.03	6.32 \pm 0.06	galaxy: extended in 2MASS, SED shape
94	J040502.30+251555.6	2MASX04050231+2515554	11.09 \pm 0.02	11.00 \pm 0.02	7.12 \pm 0.02	5.15 \pm 0.04	galaxy: extended in 2MASS, SED shape
95	J040506.29+310135.7	UGC2950	11.24 \pm 0.02	11.12 \pm 0.02	7.81 \pm 0.02	6.06 \pm 0.05	known galaxy
96	J040506.79+321029.2	none	13.63 \pm 0.03	12.63 \pm 0.03	9.67 \pm 0.05	7.36 \pm 0.11	galaxy: SED shape
97	J040515.78+212223.9	2MASX04051578+2122240	11.32 \pm 0.02	11.07 \pm 0.02	7.45 \pm 0.02	5.47 \pm 0.03	galaxy: extended in 2MASS, SED shape
98	J040517.09+300702.7	2MASX04051708+3007027	11.32 \pm 0.02	11.30 \pm 0.02	8.94 \pm 0.03	7.16 \pm 0.09	galaxy: extended in 2MASS, SED shape
99	J040520.46+273608.1	2MASX04052048+2736084	11.95 \pm 0.03	11.71 \pm 0.02	8.07 \pm 0.02	5.86 \pm 0.04	galaxy: extended in 2MASS, SED shape
100	J040525.67+253943.4	none	13.55 \pm 0.03	12.45 \pm 0.03	9.80 \pm 0.05	7.55 \pm 0.15	galaxy: SED shape
101	J040528.24+273226.3	none	13.99 \pm 0.03	12.73 \pm 0.03	9.92 \pm 0.06	7.61 \pm 0.14	galaxy: SED shape
102	J040534.61+234607.8	none	13.38 \pm 0.03	12.18 \pm 0.03	9.29 \pm 0.04	7.18 \pm 0.10	galaxy: SED shape
103	J040544.89+260935.0	none	15.27 \pm 0.05	13.85 \pm 0.05	9.87 \pm 0.05	6.90 \pm 0.08	galaxy: SED shape
104	J040545.97+233418.6	none	13.53 \pm 0.03	12.49 \pm 0.03	9.43 \pm 0.04	6.99 \pm 0.08	galaxy: SED shape
105	J040550.90+304315.0	none	11.41 \pm 0.02	11.24 \pm 0.02	7.79 \pm 0.02	5.49 \pm 0.04	galaxy resolved in WISE data
106	J040551.32+315930.5	2MASX04055128+3159302	12.07 \pm 0.02	11.71 \pm 0.03	8.41 \pm 0.03	6.16 \pm 0.05	galaxy: extended in 2MASS, SED shape
107	J040601.28+202406.8	none	11.58 \pm 0.02	11.01 \pm 0.02	8.90 \pm 0.03	7.23 \pm 0.12	galaxy: SED shape
108	J040610.94+212157.0	none	14.96 \pm 0.04	13.65 \pm 0.04	9.74 \pm 0.05	6.69 \pm 0.08	galaxy: SED shape
109	J040612.65+310308.3	2MASX04061266+3103081	10.35 \pm 0.02	10.24 \pm 0.02	7.03 \pm 0.02	5.43 \pm 0.04	galaxy: extended in 2MASS, SED shape
110	J040621.58+205623.5	none	12.18 \pm 0.03	11.06 \pm 0.02	8.28 \pm 0.03	5.98 \pm 0.04	galaxy: SED shape
111	J040622.99+281853.2	none	15.52 \pm 0.06	13.39 \pm 0.04	9.61 \pm 0.04	7.32 \pm 0.10	galaxy: SED shape
112	J040628.49+311657.3	UGC2956	11.60 \pm 0.02	11.50 \pm 0.02	7.44 \pm 0.02	5.55 \pm 0.04	known galaxy
113	J040638.78+273222.7	2MASX04063877+2732221	12.08 \pm 0.03	11.27 \pm 0.03	8.07 \pm 0.02	5.49 \pm 0.03	galaxy: extended in 2MASS, SED shape
114	J040645.87+320752.0	none	12.28 \pm 0.03	12.28 \pm 0.03	9.67 \pm 0.05	7.70 \pm 0.16	galaxy: SED shape
115	J040650.81+252532.8	none	13.17 \pm 0.03	12.00 \pm 0.03	9.06 \pm 0.04	6.49 \pm 0.07	galaxy: SED shape
116	J040653.01+225148.5	2MASX04065299+2251478	10.87 \pm 0.02	10.85 \pm 0.02	8.37 \pm 0.03	6.80 \pm 0.08	galaxy: extended in 2MASS, SED shape
117	J040656.35+234539.6	none	12.52 \pm 0.02	11.57 \pm 0.02	9.03 \pm 0.03	6.84 \pm 0.08	galaxy: SED shape
118	J040657.13+281712.6	none	14.00 \pm 0.04	12.42 \pm 0.03	9.47 \pm 0.04	7.36 \pm 0.11	galaxy: SED shape
119	J040703.87+210719.2	none	13.11 \pm 0.03	11.82 \pm 0.02	8.70 \pm 0.03	6.04 \pm 0.05	galaxy: SED shape
120	J040706.41+270403.8	none	13.89 \pm 0.03	12.94 \pm 0.03	9.82 \pm 0.05	7.28 \pm 0.12	galaxy: SED shape

Table 2—Continued

line num.	catalog number	name	W1 (3.4 μ m) (mag)	W2 (4.6 μ m) (mag)	W3 (12 μ m) (mag)	W4 (22 μ m) (mag)	notes
121	J040708.63+255439.2	none	14.65 \pm 0.04	13.69 \pm 0.05	9.22 \pm 0.04	6.39 \pm 0.06	galaxy: SED shape
122	J040709.45+301014.4	none	13.99 \pm 0.03	12.54 \pm 0.03	9.64 \pm 0.05	7.48 \pm 0.13	galaxy: SED shape
123	J040716.74+225536.4	none	13.69 \pm 0.03	12.64 \pm 0.03	10.10 \pm 0.06	7.58 \pm 0.15	galaxy: SED shape
124	J040718.00+310116.7	none	13.87 \pm 0.03	12.47 \pm 0.03	9.72 \pm 0.05	7.17 \pm 0.09	galaxy: SED shape
125	J040729.31+294147.6	none	13.80 \pm 0.03	12.67 \pm 0.03	9.57 \pm 0.05	7.21 \pm 0.11	galaxy: SED shape
126	J040743.60+302918.4	2MASX04074358+3029185	11.49 \pm 0.03	11.48 \pm 0.02	8.85 \pm 0.03	6.86 \pm 0.09	galaxy: extended in 2MASS, SED shape
127	J040750.01+282034.0	2MASX04075001+2820335	13.64 \pm 0.03	12.60 \pm 0.03	8.85 \pm 0.03	6.32 \pm 0.05	galaxy: extended in 2MASS, SED shape
128	J040755.28+230342.9	none	12.86 \pm 0.03	10.93 \pm 0.02	7.00 \pm 0.02	4.63 \pm 0.02	galaxy: SED shape
129	J040802.71+231734.0	2MASX04080270+2317344	11.01 \pm 0.02	10.86 \pm 0.02	6.74 \pm 0.02	4.69 \pm 0.03	galaxy: extended in 2MASS, SED shape
130	J040818.14+301909.0	none	12.90 \pm 0.03	11.86 \pm 0.02	8.96 \pm 0.03	6.20 \pm 0.05	galaxy: SED shape
131	J040833.38+225305.7	none	13.92 \pm 0.03	13.15 \pm 0.03	9.93 \pm 0.05	7.41 \pm 0.13	galaxy: SED shape
132	J040840.54+303912.4	1RXSJ040840.5+303912	12.74 \pm 0.03	11.75 \pm 0.02	8.79 \pm 0.03	6.27 \pm 0.06	galaxy: SED shape
133	J040842.50+284152.8	2MASX04084250+2841522	13.42 \pm 0.03	12.30 \pm 0.03	8.99 \pm 0.03	6.40 \pm 0.05	galaxy: extended in 2MASS, SED shape
134	J040851.16+281448.4	none	14.72 \pm 0.05	13.19 \pm 0.04	9.02 \pm 0.04	5.99 \pm 0.05	galaxy: SED shape
135	J040857.70+262844.1	2MASX04085770+2628442	12.83 \pm 0.03	11.82 \pm 0.02	8.53 \pm 0.03	5.82 \pm 0.04	galaxy: extended in 2MASS, SED shape
136	J040858.78+311431.4	none	12.67 \pm 0.03	12.60 \pm 0.03	9.34 \pm 0.04	7.49 \pm 0.13	galaxy: SED shape
137	J040900.97+284512.6	2MASX04090097+2845122	12.85 \pm 0.02	12.26 \pm 0.03	9.73 \pm 0.05	7.59 \pm 0.14	galaxy resolved in WISE data
138	J040916.97+304633.5	NGC1514	7.94 \pm 0.02	7.92 \pm 0.02	7.57 \pm 0.05	5.09 \pm 0.12	PN
139	J040932.61+292337.8	none	12.64 \pm 0.03	11.68 \pm 0.03	8.54 \pm 0.03	5.79 \pm 0.04	galaxy: SED shape
140	J040933.98+203835.6	none	12.86 \pm 0.03	11.94 \pm 0.03	9.61 \pm 0.05	7.42 \pm 0.12	galaxy: SED shape
141	J040934.09+284713.4	none	13.70 \pm 0.03	12.67 \pm 0.03	9.22 \pm 0.04	6.65 \pm 0.07	galaxy: SED shape
142	J040936.60+292231.5	2MASX04093656+2922312	10.24 \pm 0.02	10.30 \pm 0.02	9.08 \pm 0.03	7.49 \pm 0.12	galaxy: extended in 2MASS, SED shape
143	J040942.16+212758.2	none	9.30 \pm 0.02	8.52 \pm 0.02	5.76 \pm 0.02	4.81 \pm 0.03	galaxy: SED shape
144	J040942.58+295445.4	2MASX04094255+2954452	11.50 \pm 0.02	10.71 \pm 0.02	7.66 \pm 0.02	5.31 \pm 0.03	galaxy: extended in 2MASS, SED shape
145	J040943.30+315727.5	none	14.74 \pm 0.04	13.43 \pm 0.04	9.05 \pm 0.03	6.44 \pm 0.05	galaxy: SED shape
146	J040944.09+264614.1	none	13.95 \pm 0.03	12.82 \pm 0.03	10.05 \pm 0.06	7.61 \pm 0.14	galaxy: SED shape
147	J040944.40+233957.1	none	14.85 \pm 0.04	13.33 \pm 0.04	9.53 \pm 0.04	6.89 \pm 0.08	galaxy: SED shape
148	J040946.99+294029.0	none	12.72 \pm 0.03	11.59 \pm 0.02	8.69 \pm 0.03	6.23 \pm 0.06	galaxy: SED shape
149	J040953.90+275400.4	2MASX04095393+2753599	13.94 \pm 0.03	12.67 \pm 0.03	8.76 \pm 0.03	5.87 \pm 0.04	galaxy: extended in 2MASS, SED shape
150	J040959.30+280043.3	2MASX04095929+2800429	11.65 \pm 0.02	11.56 \pm 0.02	9.08 \pm 0.04	7.61 \pm 0.15	galaxy: extended in 2MASS, SED shape
151	J041026.67+321931.2	none	12.91 \pm 0.03	11.88 \pm 0.03	9.26 \pm 0.04	7.12 \pm 0.09	galaxy: SED shape
152	J041029.29+211800.1	none	15.48 \pm 0.05	13.47 \pm 0.04	9.35 \pm 0.04	7.16 \pm 0.10	galaxy: SED shape
153	J041030.16+241352.6	none	14.58 \pm 0.04	13.35 \pm 0.04	9.14 \pm 0.03	6.29 \pm 0.05	galaxy: SED shape
154	J041031.56+225850.7	none	12.48 \pm 0.03	11.28 \pm 0.02	8.85 \pm 0.03	6.99 \pm 0.09	galaxy: SED shape
155	J041039.90+312227.4	2MASX04103994+3122280	13.78 \pm 0.03	12.78 \pm 0.03	9.10 \pm 0.04	6.39 \pm 0.06	confused
156	J041044.15+214520.9	none	13.92 \pm 0.03	13.00 \pm 0.03	9.80 \pm 0.05	7.27 \pm 0.11	galaxy: SED shape
157	J041045.10+270639.6	none	15.04 \pm 0.05	13.61 \pm 0.04	9.77 \pm 0.05	6.93 \pm 0.08	galaxy: SED shape
158	J041053.62+201636.9	none	13.63 \pm 0.03	12.32 \pm 0.03	9.54 \pm 0.05	7.08 \pm 0.10	galaxy: SED shape
159	J041054.25+250126.4	none	12.29 \pm 0.03	11.36 \pm 0.02	9.48 \pm 0.04	6.20 \pm 0.05	galaxy: SED shape
160	J041057.67+275855.8	none	13.67 \pm 0.03	12.83 \pm 0.03	9.35 \pm 0.04	6.65 \pm 0.07	confused
161	J041101.14+270325.5	none	13.49 \pm 0.03	12.41 \pm 0.03	9.83 \pm 0.06	7.22 \pm 0.13	galaxy: SED shape
162	J041112.44+210545.4	none	13.39 \pm 0.03	12.24 \pm 0.03	9.59 \pm 0.05	7.34 \pm 0.11	galaxy: SED shape
163	J041114.23+204409.2	2MASX04111420+2044089	11.96 \pm 0.02	11.73 \pm 0.02	9.23 \pm 0.04	7.28 \pm 0.11	galaxy: extended in 2MASS, SED shape
164	J041115.84+201052.1	none	13.44 \pm 0.03	12.25 \pm 0.03	9.28 \pm 0.04	6.97 \pm 0.09	galaxy: SED shape
165	J041117.76+282216.5	2MASX04111777+2822171	12.42 \pm 0.02	11.40 \pm 0.02	8.57 \pm 0.03	6.15 \pm 0.05	galaxy: extended in 2MASS, SED shape
166	J041121.83+293320.5	TYC1823-680-1	13.64 \pm 0.03	12.48 \pm 0.03	10.15 \pm 0.06	7.60 \pm 0.13	background/foreground star
167	J041123.75+265242.6	none	11.89 \pm 0.03	11.79 \pm 0.03	8.33 \pm 0.03	6.20 \pm 0.05	galaxy resolved in WISE data
168	J041129.04+233258.7	none	14.39 \pm 0.03	12.78 \pm 0.03	9.49 \pm 0.04	6.82 \pm 0.07	galaxy: SED shape
169	J041136.61+293522.2	none	14.15 \pm 0.03	13.39 \pm 0.04	8.91 \pm 0.03	6.66 \pm 0.06	known galaxy
170	J041152.24+232051.4	none	14.59 \pm 0.04	13.67 \pm 0.04	9.46 \pm 0.04	7.26 \pm 0.10	galaxy: SED shape
171	J041154.08+232635.2	none	13.70 \pm 0.03	12.33 \pm 0.03	9.47 \pm 0.04	7.07 \pm 0.10	galaxy: SED shape
172	J041205.23+274955.2	none	14.00 \pm 0.03	13.11 \pm 0.03	9.82 \pm 0.05	7.67 \pm 0.15	galaxy: SED shape
173	J041212.78+281932.3	none	14.14 \pm 0.03	13.00 \pm 0.03	8.98 \pm 0.03	6.58 \pm 0.06	galaxy: SED shape
174	J041219.27+303143.2	none	13.99 \pm 0.03	12.45 \pm 0.03	8.97 \pm 0.03	6.07 \pm 0.05	galaxy: SED shape
175	J041221.37+314659.9	none	11.79 \pm 0.02	11.73 \pm 0.02	9.32 \pm 0.04	7.45 \pm 0.13	galaxy resolved in WISE data
176	J041222.58+305234.3	2MASX04122261+3052341	12.53 \pm 0.03	11.62 \pm 0.03	8.98 \pm 0.03	6.66 \pm 0.07	galaxy: extended in 2MASS, SED shape
177	J041224.82+263921.0	2MASX04122485+2639205	13.33 \pm 0.03	12.54 \pm 0.03	9.79 \pm 0.05	7.62 \pm 0.15	galaxy: extended in 2MASS, SED shape
178	J041227.96+241653.1	none	12.64 \pm 0.03	11.54 \pm 0.02	8.33 \pm 0.03	5.65 \pm 0.04	galaxy: extended in SDSS, SED shape
179	J041229.62+280105.5	2MASX04122962+2801065	12.32 \pm 0.03	12.24 \pm 0.03	9.44 \pm 0.05	7.23 \pm 0.15	galaxy: extended in 2MASS, SED shape
180	J041234.49+223509.4	none	15.85 \pm 0.07	14.34 \pm 0.07	10.05 \pm 0.06	6.91 \pm 0.08	galaxy: SED shape

Table 2—Continued

line num.	catalog number	name	W1 (3.4 μ m) (mag)	W2 (4.6 μ m) (mag)	W3 (12 μ m) (mag)	W4 (22 μ m) (mag)	notes
181	J041237.15+213547.9	2MASX04123714+2135481	12.35 \pm 0.02	12.25 \pm 0.03	9.25 \pm 0.04	7.55 \pm 0.14	galaxy: extended in 2MASS, SED shape
182	J041240.16+322006.7	2MASX04124019+3220071	13.68 \pm 0.03	13.00 \pm 0.03	9.95 \pm 0.06	7.12 \pm 0.09	galaxy: extended in 2MASS, SED shape
183	J041243.66+230505.5	3C108	13.46 \pm 0.03	12.05 \pm 0.03	9.08 \pm 0.03	6.69 \pm 0.07	known galaxy
184	J041245.99+294612.5	2MASX04124596+2946124	11.83 \pm 0.02	11.62 \pm 0.02	7.69 \pm 0.02	5.71 \pm 0.04	known galaxy
185	J041248.57+274956.3	2MJ04124858+2749563	11.60 \pm 0.02	10.92 \pm 0.02	8.40 \pm 0.03	6.74 \pm 0.07	background/foreground star
186	J041248.94+304153.9	none	16.21 \pm 0.09	14.97 \pm 0.10	9.64 \pm 0.04	7.40 \pm 0.12	galaxy: SED shape
187	J041252.29+231903.2	2MASX04125228+2319031	12.49 \pm 0.02	11.47 \pm 0.02	7.85 \pm 0.02	5.20 \pm 0.03	galaxy: extended in 2MASS, SED shape
188	J041255.36+243941.4	none	13.18 \pm 0.03	12.18 \pm 0.03	9.57 \pm 0.05	7.36 \pm 0.12	galaxy: extended in SDSS, SED shape
189	J041311.32+225450.9	2MASX04131134+2254509	12.05 \pm 0.02	11.22 \pm 0.02	7.55 \pm 0.02	4.71 \pm 0.02	galaxy: extended in 2MASS, SED shape
190	J041322.24+234335.9	2MASX04132222+2343359	11.47 \pm 0.02	10.43 \pm 0.02	7.89 \pm 0.03	5.88 \pm 0.05	galaxy: extended in 2MASS, SED shape
191	J041333.01+273225.4	none	11.33 \pm 0.03	11.09 \pm 0.02	7.01 \pm 0.02	4.96 \pm 0.03	galaxy: SED shape
192	J041333.65+273231.1	none	10.91 \pm 0.02	10.72 \pm 0.02	7.21 \pm 0.02	5.14 \pm 0.04	galaxy: SED shape
193	J041337.21+273459.7	UGC2986	11.48 \pm 0.02	11.28 \pm 0.02	7.25 \pm 0.02	4.87 \pm 0.03	known galaxy
194	J041344.03+223648.5	none	13.21 \pm 0.03	12.12 \pm 0.03	8.89 \pm 0.03	6.19 \pm 0.05	galaxy: SED shape
195	J041355.93+312608.6	2MASX04135591+3126079	11.14 \pm 0.02	11.07 \pm 0.02	8.94 \pm 0.03	6.80 \pm 0.07	galaxy: extended in 2MASS, SED shape
196	J041356.06+290927.1	UGC2989	10.82 \pm 0.02	10.90 \pm 0.02	9.44 \pm 0.04	7.41 \pm 0.12	known galaxy
197	J041356.84+301100.8	none	13.41 \pm 0.03	12.29 \pm 0.03	9.45 \pm 0.04	6.97 \pm 0.09	galaxy: SED shape
198	J041414.61+243938.7	2MASX04141459+2439393	11.46 \pm 0.02	11.33 \pm 0.03	7.31 \pm 0.02	5.38 \pm 0.03	galaxy: extended in SDSS, SED shape (SDSS spectrum: GALAXY-STARFORMING)
199	J041417.26+231216.5	2MASX04141724+2312160	11.79 \pm 0.02	11.64 \pm 0.02	7.89 \pm 0.02	6.20 \pm 0.05	galaxy: extended in 2MASS, SED shape
200	J041417.27+283843.6	none	12.83 \pm 0.03	11.65 \pm 0.02	8.58 \pm 0.03	6.14 \pm 0.05	known galaxy
201	J041419.65+202525.6	2MFGC3447	11.74 \pm 0.02	11.63 \pm 0.02	9.08 \pm 0.03	7.47 \pm 0.12	known galaxy
202	J041427.21+210733.9	2MASX04142719+2107340	12.31 \pm 0.02	11.65 \pm 0.02	9.17 \pm 0.04	7.27 \pm 0.13	galaxy: extended in 2MASS, SED shape
203	J041438.03+303653.4	none	13.57 \pm 0.03	12.56 \pm 0.03	9.43 \pm 0.04	6.91 \pm 0.08	galaxy: SED shape
204	J041442.53+255505.3	2MASSJ04144253+2555050	13.48 \pm 0.03	12.57 \pm 0.03	9.62 \pm 0.05	7.09 \pm 0.11	galaxy: extended in SDSS, SED shape
205	J041452.66+304706.4	2MASX04145269+3047065	12.60 \pm 0.03	11.70 \pm 0.02	8.09 \pm 0.03	5.38 \pm 0.04	galaxy: extended in 2MASS, SED shape
206	J041456.92+321505.6	none	13.82 \pm 0.03	12.83 \pm 0.03	9.80 \pm 0.05	7.51 \pm 0.15	galaxy: SED shape
207	J041501.70+321324.2	2MASX04150174+3213241	13.48 \pm 0.03	12.64 \pm 0.03	9.44 \pm 0.04	6.98 \pm 0.09	galaxy: extended in 2MASS, SED shape
208	J041510.05+245536.0	none	14.85 \pm 0.04	13.84 \pm 0.05	9.95 \pm 0.05	6.53 \pm 0.06	known galaxy
209	J041517.07+283703.4	2MASXJ04151703+2837038	11.86 \pm 0.02	11.78 \pm 0.02	8.26 \pm 0.02	5.96 \pm 0.04	known galaxy
210	J041519.37+291247.8	2MASX04151937+2912478	11.98 \pm 0.03	11.80 \pm 0.02	7.93 \pm 0.02	5.43 \pm 0.03	known galaxy
211	J041529.26+250423.1	2MASX04152924+2504237	13.24 \pm 0.03	12.18 \pm 0.03	9.22 \pm 0.04	6.85 \pm 0.07	known galaxy
212	J041534.50+291346.6	none	13.00 \pm 0.03	10.96 \pm 0.02	7.67 \pm 0.02	3.73 \pm 0.02	known galaxy
213	J041537.64+203821.8	none	14.21 \pm 0.03	12.66 \pm 0.03	9.36 \pm 0.04	6.41 \pm 0.06	galaxy: SED shape
214	J041545.00+303701.5	2MASX04154496+3037015	11.79 \pm 0.02	11.54 \pm 0.02	7.20 \pm 0.02	5.24 \pm 0.03	galaxy: extended in SDSS, SED shape (SDSS spectrum: GALAXY-STARFORMING)
215	J041548.97+215002.1	none	13.75 \pm 0.03	12.78 \pm 0.03	9.98 \pm 0.06	7.33 \pm 0.12	galaxy: SED shape
216	J041552.59+283925.9	2MASX04155257+2839259	11.40 \pm 0.03	11.35 \pm 0.02	8.81 \pm 0.03	7.30 \pm 0.10	known galaxy
217	J041555.26+223642.3	none	13.61 \pm 0.03	12.36 \pm 0.03	9.67 \pm 0.05	7.25 \pm 0.12	galaxy: SED shape
218	J041556.86+290750.8	2MASX04155686+2907509	12.47 \pm 0.03	11.15 \pm 0.02	8.27 \pm 0.03	6.01 \pm 0.05	known galaxy
219	J041607.18+215133.7	none	13.91 \pm 0.03	13.07 \pm 0.03	9.88 \pm 0.05	7.66 \pm 0.14	galaxy: SED shape
220	J041624.22+162056.0	none	16.62 \pm 0.13	14.82 \pm 0.09	10.05 \pm 0.06	7.56 \pm 0.14	galaxy: SED shape
221	J041638.18+305630.6	none	12.73 \pm 0.03	11.63 \pm 0.03	9.03 \pm 0.04	6.97 \pm 0.08	galaxy: SED shape
222	J041641.06+270514.4	2MASX04164104+2705145	12.08 \pm 0.03	12.03 \pm 0.03	8.63 \pm 0.03	6.79 \pm 0.07	known galaxy (SDSS spectrum: GALAXY-)
223	J041641.12+302624.0	none	13.84 \pm 0.03	12.69 \pm 0.03	9.47 \pm 0.04	6.91 \pm 0.09	galaxy: extended in SDSS, SED shape
224	J041643.42+180254.5	none	13.78 \pm 0.03	12.66 \pm 0.03	9.80 \pm 0.05	7.27 \pm 0.13	galaxy: SED shape
225	J041643.87+154743.0	none	13.37 \pm 0.03	11.95 \pm 0.02	8.81 \pm 0.03	6.15 \pm 0.04	galaxy: SED shape
226	J041648.15+171133.5	none	13.45 \pm 0.03	12.43 \pm 0.03	9.70 \pm 0.05	7.39 \pm 0.13	galaxy: extended in SDSS, SED shape
227	J041654.01+285826.9	none	14.44 \pm 0.03	12.82 \pm 0.03	8.15 \pm 0.02	4.92 \pm 0.03	known galaxy
228	J041655.08+232911.1	2MASX04165508+2329112	11.59 \pm 0.02	11.61 \pm 0.02	9.30 \pm 0.04	7.68 \pm 0.15	galaxy: extended in 2MASS, SED shape
229	J041700.64+274450.3	2MASXJ04170063+2744504	10.97 \pm 0.02	10.62 \pm 0.02	6.77 \pm 0.02	4.31 \pm 0.03	known galaxy
230	J041707.42+354319.9	2MASX04170738+3543192	12.32 \pm 0.03	12.30 \pm 0.03	8.72 \pm 0.03	6.72 \pm 0.10	galaxy: extended in 2MASS, SED shape
231	J041711.31+344901.3	none	16.43 \pm 0.10	15.02 \pm 0.12	10.00 \pm 0.06	7.09 \pm 0.11	galaxy: SED shape
232	J041718.83+363147.9	2MASX04171887+3631480	12.07 \pm 0.02	11.50 \pm 0.02	8.87 \pm 0.03	6.50 \pm 0.07	galaxy: extended in 2MASS, SED shape
233	J041720.58+222344.7	none	13.60 \pm 0.03	12.24 \pm 0.03	9.20 \pm 0.04	6.97 \pm 0.09	galaxy: SED shape
234	J041721.61+222607.7	none	13.23 \pm 0.03	12.32 \pm 0.03	9.94 \pm 0.06	7.53 \pm 0.14	galaxy: SED shape
235	J041725.73+331732.9	none	13.75 \pm 0.03	12.64 \pm 0.03	9.16 \pm 0.04	6.32 \pm 0.06	galaxy: SED shape
236	J041725.90+224744.6	none	13.56 \pm 0.03	12.34 \pm 0.03	9.62 \pm 0.05	7.09 \pm 0.09	galaxy: SED shape
237	J041726.15+264819.5	2MASX04172616+2648188	12.09 \pm 0.03	12.04 \pm 0.03	8.38 \pm 0.03	6.58 \pm 0.07	known galaxy (SDSS spectrum: GALAXY-)
238	J041728.33+183923.5	none	13.31 \pm 0.03	12.02 \pm 0.03	9.22 \pm 0.03	7.01 \pm 0.09	galaxy: SED shape
239	J041736.93+270403.9	2MASX04173688+2704037	12.09 \pm 0.03	12.08 \pm 0.03	9.23 \pm 0.04	7.20 \pm 0.12	galaxy resolved in WISE data (SDSS spectrum: GALAXY-)
240	J041737.49+361709.6	2MASX04173745+3617091	10.48 \pm 0.02	10.42 \pm 0.02	7.15 \pm 0.02	5.48 \pm 0.04	galaxy resolved in WISE data

Table 2—Continued

line num.	catalog number	name	W1 (3.4 μm) (mag)	W2 (4.6 μm) (mag)	W3 (12 μm) (mag)	W4 (22 μm) (mag)	notes
241	J041739.54+233014.7	none	13.09 \pm 0.03	12.04 \pm 0.03	9.52 \pm 0.04	7.25 \pm 0.11	galaxy: SED shape
242	J041741.44+294403.2	none	13.88 \pm 0.03	12.84 \pm 0.03	9.69 \pm 0.05	7.01 \pm 0.10	galaxy: extended in SDSS, SED shape
243	J041742.38+211934.1	none	13.46 \pm 0.03	12.47 \pm 0.03	9.76 \pm 0.05	7.27 \pm 0.10	galaxy: extended in SDSS, SED shape
244	J041750.09+172616.3	none	13.91 \pm 0.03	13.20 \pm 0.04	10.38 \pm 0.08	7.61 \pm 0.14	galaxy: SED shape
245	J041810.36+162335.3	none	16.43 \pm 0.11	13.85 \pm 0.05	9.31 \pm 0.04	6.85 \pm 0.08	galaxy: SED shape
246	J041821.81+180240.8	2MASX04182179+1802409	11.32 \pm 0.02	10.23 \pm 0.02	6.12 \pm 0.02	3.11 \pm 0.02	galaxy: extended in 2MASS, SED shape
247	J041822.28+353525.0	2MASX04182225+3535246	11.84 \pm 0.03	11.48 \pm 0.02	6.98 \pm 0.02	4.14 \pm 0.02	known galaxy
248	J041822.50+331730.4	none	13.79 \pm 0.03	12.09 \pm 0.03	8.55 \pm 0.03	6.31 \pm 0.06	galaxy: extended in SDSS, SED shape
249	J041829.13+285128.1	none	14.57 \pm 0.04	13.38 \pm 0.04	9.64 \pm 0.05	6.89 \pm 0.08	known galaxy
250	J041830.21+334626.5	none	12.89 \pm 0.03	12.86 \pm 0.03	9.16 \pm 0.04	6.88 \pm 0.08	galaxy: SED shape
251	J041834.46+271459.5	none	13.97 \pm 0.03	12.74 \pm 0.03	9.91 \pm 0.07	7.47 \pm 0.14	galaxy: SED shape
252	J041835.78+290104.7	XEST28-028	14.80 \pm 0.04	13.18 \pm 0.04	9.49 \pm 0.05	7.49 \pm 0.13	known galaxy
253	J041837.95+321122.7	none	11.80 \pm 0.02	11.64 \pm 0.02	8.19 \pm 0.02	6.51 \pm 0.05	known galaxy
254	J041841.49+283500.2	none	13.95 \pm 0.03	12.70 \pm 0.03	9.89 \pm 0.06	6.99 \pm 0.10	galaxy: extended in SDSS, SED shape
255	J041846.12+265403.2	none	13.85 \pm 0.03	12.50 \pm 0.03	9.50 \pm 0.05	6.84 \pm 0.08	galaxy: SED shape
256	J041854.83+174633.8	2MASX04185486+1746345	11.69 \pm 0.02	11.61 \pm 0.02	9.42 \pm 0.04	7.65 \pm 0.15	galaxy: extended in 2MASS, SED shape
257	J041857.36+194039.7	none	13.82 \pm 0.03	12.70 \pm 0.03	9.73 \pm 0.05	7.46 \pm 0.12	galaxy: SED shape
258	J041858.19+193901.2	none	13.25 \pm 0.03	12.04 \pm 0.03	9.63 \pm 0.05	7.38 \pm 0.12	galaxy: SED shape
259	J041859.70+291149.0	2MASX04185973+2911489	13.49 \pm 0.03	12.72 \pm 0.03	9.50 \pm 0.05	7.14 \pm 0.09	known galaxy
260	J041902.15+365946.9	2MASX04190219+3659474	12.59 \pm 0.03	12.63 \pm 0.03	9.28 \pm 0.04	7.55 \pm 0.12	galaxy: extended in SDSS, SED shape
261	J041903.82+324409.7	none	14.17 \pm 0.03	12.86 \pm 0.03	8.97 \pm 0.04	6.67 \pm 0.07	galaxy: extended in SDSS, SED shape
262	J041906.83+202302.1	none	13.20 \pm 0.03	12.12 \pm 0.03	9.37 \pm 0.04	7.08 \pm 0.09	galaxy: SED shape
263	J041907.93+222757.7	2MASX04190794+2227577	13.15 \pm 0.03	12.33 \pm 0.03	9.54 \pm 0.04	7.17 \pm 0.11	confused
264	J041912.60+260807.4	none	16.15 \pm 0.09	13.58 \pm 0.04	9.10 \pm 0.04	7.15 \pm 0.11	galaxy: SED shape
265	J041914.34+303644.4	none	12.75 \pm 0.03	11.94 \pm 0.03	9.12 \pm 0.05	6.72 \pm 0.09	confused
266	J041916.12+275048.2	2MASX04191610+2750476	11.62 \pm 0.03	10.80 \pm 0.02	8.00 \pm 0.02	5.42 \pm 0.04	known galaxy
267	J041918.33+362314.6	2MASX04191827+3623151	12.52 \pm 0.02	12.52 \pm 0.03	9.10 \pm 0.03	7.15 \pm 0.09	galaxy: extended in 2MASS, SED shape
268	J041918.58+303825.7	none	13.93 \pm 0.03	12.41 \pm 0.03	9.46 \pm 0.06	7.22 \pm 0.13	galaxy: SED shape
269	J041931.62+154835.7	none	14.75 \pm 0.04	13.63 \pm 0.04	9.83 \pm 0.05	6.93 \pm 0.08	galaxy: extended in SDSS, SED shape
270	J041932.65+162025.2	none	13.72 \pm 0.03	12.44 \pm 0.03	9.78 \pm 0.05	7.20 \pm 0.10	galaxy: SED shape
271	J041932.77+361543.1	2MASX04193275+3615431	11.60 \pm 0.03	11.58 \pm 0.03	8.88 \pm 0.03	6.61 \pm 0.06	galaxy: extended in 2MASS, SED shape
272	J041937.90+193807.1	none	13.52 \pm 0.03	12.62 \pm 0.03	9.46 \pm 0.04	6.91 \pm 0.08	galaxy: extended in SDSS, SED shape
273	J041937.99+154250.0	none	14.18 \pm 0.04	12.64 \pm 0.03	9.17 \pm 0.04	6.45 \pm 0.06	galaxy: SED shape
274	J041939.75+161107.7	none	13.36 \pm 0.03	12.57 \pm 0.03	9.94 \pm 0.05	7.75 \pm 0.15	galaxy: extended in SDSS, SED shape
275	J041942.64+271338.3	none	13.23 \pm 0.03	10.80 \pm 0.02	9.57 \pm 0.05	3.68 \pm 0.02	galaxy: SED shape
276	J041944.41+355729.0	2MASX04194441+3557293	10.96 \pm 0.02	10.89 \pm 0.02	7.95 \pm 0.02	6.39 \pm 0.06	galaxy: extended in 2MASS, SED shape
277	J041955.26+290613.8	none	13.85 \pm 0.03	12.13 \pm 0.03	9.09 \pm 0.04	6.88 \pm 0.10	known galaxy
278	J042005.35+355234.4	2MASX04200538+3552337	13.09 \pm 0.03	13.03 \pm 0.04	10.34 \pm 0.08	7.16 \pm 0.11	galaxy: extended in 2MASS, SED shape
279	J042010.56+360845.8	2MASX04201059+3608456	12.21 \pm 0.03	11.91 \pm 0.03	7.94 \pm 0.02	5.61 \pm 0.04	galaxy: extended in SDSS, SED shape
280	J042017.60+213906.9	none	15.44 \pm 0.11	14.35 \pm 0.10	10.06 \pm 0.06	6.87 \pm 0.07	galaxy: SED shape
281	J042020.66+334458.3	none	13.12 \pm 0.03	12.00 \pm 0.03	9.33 \pm 0.04	7.32 \pm 0.10	galaxy: SED shape
282	J042028.27+192445.1	none	14.41 \pm 0.04	13.13 \pm 0.03	9.84 \pm 0.05	6.99 \pm 0.09	galaxy: SED shape
283	J042039.42+353044.8	none	13.60 \pm 0.03	12.28 \pm 0.03	9.74 \pm 0.05	7.66 \pm 0.15	galaxy: SED shape
284	J042039.87+263229.7	none	14.69 \pm 0.04	13.90 \pm 0.05	9.35 \pm 0.05	6.80 \pm 0.09	known galaxy
285	J042056.00+260450.1	2MASX04205599+2604505	11.57 \pm 0.03	10.46 \pm 0.02	7.56 \pm 0.03	5.37 \pm 0.04	known galaxy
286	J042119.32+234613.3	2MASX04211936+2346130	12.28 \pm 0.03	11.34 \pm 0.02	8.59 \pm 0.03	6.21 \pm 0.05	known galaxy
287	J042120.00+364536.1	2MASX04211998+3645363	11.11 \pm 0.02	11.11 \pm 0.02	7.96 \pm 0.02	6.08 \pm 0.05	galaxy: extended in 2MASS, SED shape
288	J042130.93+202954.6	none	9.10 \pm 0.02	7.59 \pm 0.02	5.13 \pm 0.02	2.35 \pm 0.02	galaxy: SED shape
289	J042132.15+350507.9	2MFGC3534	12.10 \pm 0.02	12.03 \pm 0.03	9.16 \pm 0.03	7.49 \pm 0.14	known galaxy
290	J042135.54+162021.6	none	13.96 \pm 0.03	12.90 \pm 0.03	10.24 \pm 0.07	7.62 \pm 0.14	galaxy: SED shape
291	J042140.09+364353.9	2MASX04214005+3643543	10.86 \pm 0.02	10.73 \pm 0.02	7.27 \pm 0.02	4.77 \pm 0.03	galaxy: extended in 2MASS, SED shape
292	J042213.76+355524.5	none	13.79 \pm 0.03	12.36 \pm 0.03	9.55 \pm 0.05	7.47 \pm 0.14	galaxy: extended in SDSS, SED shape
293	J042215.68+295641.9	none	16.08 \pm 0.09	14.11 \pm 0.08	9.28 \pm 0.04	7.09 \pm 0.11	galaxy: SED shape
294	J042220.00+291912.0	2MASX04222001+2919120	11.57 \pm 0.02	11.03 \pm 0.02	7.06 \pm 0.03	4.93 \pm 0.04	galaxy: extended in SDSS, SED shape (SDSS spectrum: GALAXY-STARFORMING)
295	J042220.31+302717.6	none	13.16 \pm 0.03	11.78 \pm 0.03	9.27 \pm 0.04	7.23 \pm 0.11	galaxy: SED shape
296	J042220.98+263324.8	2MASX04222102+2633250	13.13 \pm 0.04	11.97 \pm 0.04	8.44 \pm 0.05	5.93 \pm 0.12	known galaxy
297	J042226.01+313206.7	none	13.92 \pm 0.03	13.00 \pm 0.04	9.84 \pm 0.05	7.47 \pm 0.12	galaxy: extended in SDSS, SED shape
298	J042226.70+181932.2	2MASX04222666+1819323	11.84 \pm 0.03	11.75 \pm 0.02	9.68 \pm 0.05	7.63 \pm 0.15	galaxy: extended in 2MASS, SED shape
299	J042227.09+183949.2	none	14.09 \pm 0.03	13.02 \pm 0.03	9.38 \pm 0.04	6.81 \pm 0.08	galaxy: SED shape
300	J042227.72+344715.0	2MASX04222770+3447150	11.53 \pm 0.02	11.45 \pm 0.03	8.25 \pm 0.03	6.49 \pm 0.06	galaxy: extended in SDSS, SED shape

Table 2—Continued

line num.	catalog number	name	W1 (3.4 μ m) (mag)	W2 (4.6 μ m) (mag)	W3 (12 μ m) (mag)	W4 (22 μ m) (mag)	notes
301	J042230.60+192333.1	none	13.52 \pm 0.03	12.19 \pm 0.03	8.88 \pm 0.03	6.40 \pm 0.05	galaxy: SED shape
302	J042230.83+231729.6	none	13.41 \pm 0.03	12.39 \pm 0.03	9.47 \pm 0.05	7.26 \pm 0.13	known galaxy
303	J042238.61+155032.0	none	15.23 \pm 0.05	13.28 \pm 0.04	9.23 \pm 0.04	6.50 \pm 0.06	galaxy: SED shape
304	J042244.36+363608.7	none	12.01 \pm 0.03	11.91 \pm 0.03	8.99 \pm 0.04	6.98 \pm 0.09	galaxy: extended in SDSS, SED shape
305	J042249.14+155641.1	none	13.51 \pm 0.03	12.52 \pm 0.03	9.77 \pm 0.05	7.08 \pm 0.09	galaxy: SED shape
306	J042251.31+242635.3	none	14.52 \pm 0.04	12.95 \pm 0.04	9.35 \pm 0.05	7.10 \pm 0.13	galaxy: extended in SDSS, SED shape
307	J042252.96+243617.9	none	13.84 \pm 0.03	12.61 \pm 0.03	9.89 \pm 0.06	7.54 \pm 0.15	galaxy: extended in SDSS, SED shape
308	J042307.36+174039.2	none	12.40 \pm 0.03	11.25 \pm 0.02	8.53 \pm 0.03	6.35 \pm 0.05	galaxy: SED shape
309	J042312.21+362337.5	2MASX04231221+3623377	11.59 \pm 0.03	11.57 \pm 0.02	8.95 \pm 0.04	7.35 \pm 0.12	galaxy: extended in SDSS, SED shape
310	J042313.99+311345.3	2MASX04231402+3113454	12.15 \pm 0.02	12.18 \pm 0.03	9.12 \pm 0.03	7.14 \pm 0.10	galaxy: extended in SDSS, SED shape
311	J042319.01+365238.9	2MASX04231898+3652389	12.84 \pm 0.03	12.79 \pm 0.03	9.51 \pm 0.04	7.59 \pm 0.15	galaxy: extended in 2MASS, SED shape
312	J042319.53+321701.4	none	13.67 \pm 0.03	12.56 \pm 0.03	10.06 \pm 0.06	7.63 \pm 0.15	galaxy: SED shape
313	J042320.97+252742.1	none	13.93 \pm 0.03	12.95 \pm 0.04	9.95 \pm 0.07	7.33 \pm 0.15	galaxy: extended in SDSS, SED shape
314	J042324.87+245205.8	none	13.77 \pm 0.03	12.86 \pm 0.04	9.70 \pm 0.06	7.24 \pm 0.14	known galaxy
315	J042333.94+365642.0	2MASX04233398+3656420	11.96 \pm 0.02	11.92 \pm 0.03	9.03 \pm 0.04	6.74 \pm 0.07	galaxy: extended in 2MASS, SED shape
316	J042336.95+252627.7	04233697+2526284	13.49 \pm 0.03	12.23 \pm 0.03	9.28 \pm 0.04	7.13 \pm 0.11	background/foreground star
317	J042339.05+155732.8	2MASX04233908+1557322	12.52 \pm 0.03	11.56 \pm 0.02	7.99 \pm 0.02	5.48 \pm 0.03	galaxy: extended in 2MASS, SED shape
318	J042343.14+341047.4	none	12.50 \pm 0.03	11.30 \pm 0.02	8.49 \pm 0.03	5.79 \pm 0.04	galaxy: SED shape
319	J042345.51+325346.5	2MASX04234548+3253470	12.41 \pm 0.02	12.32 \pm 0.03	9.49 \pm 0.05	7.12 \pm 0.09	galaxy: extended in SDSS, SED shape (SDSS spectrum: GALAXY-)
320	J042346.39+323151.2	none	12.94 \pm 0.03	11.94 \pm 0.03	9.34 \pm 0.05	6.99 \pm 0.09	galaxy: SED shape
321	J042355.81+254652.6	none	15.42 \pm 0.06	14.41 \pm 0.12	10.19 \pm 0.08	6.81 \pm 0.09	known galaxy
322	J042358.13+315026.7	none	13.52 \pm 0.03	12.35 \pm 0.03	9.51 \pm 0.05	7.26 \pm 0.10	galaxy: extended in SDSS, SED shape
323	J042359.61+163238.7	none	13.99 \pm 0.03	12.88 \pm 0.03	10.29 \pm 0.07	7.58 \pm 0.13	galaxy: SED shape
324	J042402.84+363835.0	2MASX04240279+3638349	10.58 \pm 0.02	10.64 \pm 0.02	9.56 \pm 0.05	7.33 \pm 0.11	galaxy: extended in 2MASS, SED shape
325	J042408.28+172531.5	none	13.53 \pm 0.03	12.53 \pm 0.03	9.77 \pm 0.06	7.30 \pm 0.13	galaxy: SED shape
326	J042413.56+305455.1	none	11.87 \pm 0.02	11.75 \pm 0.03	8.80 \pm 0.04	6.86 \pm 0.09	galaxy: SED shape
327	J042419.72+315319.5	none	13.98 \pm 0.03	12.59 \pm 0.03	9.44 \pm 0.04	7.33 \pm 0.12	galaxy: SED shape
328	J042422.78+223434.2	none	13.88 \pm 0.03	12.75 \pm 0.03	9.96 \pm 0.06	7.53 \pm 0.14	galaxy: SED shape
329	J042432.61+224921.1	none	13.50 \pm 0.03	12.53 \pm 0.03	9.10 \pm 0.05	6.64 \pm 0.10	known galaxy
330	J042435.05+335230.1	2MASX04243501+3352303	10.50 \pm 0.02	10.40 \pm 0.02	6.71 \pm 0.02	4.85 \pm 0.03	galaxy: extended in 2MASS, SED shape
331	J042436.54+311848.9	2MASX04243656+3118493	11.36 \pm 0.02	11.13 \pm 0.02	6.94 \pm 0.02	5.14 \pm 0.03	galaxy: extended in SDSS, SED shape
332	J042437.35+270741.7	2MASX04243730+2707421	11.96 \pm 0.03	11.91 \pm 0.03	8.92 \pm 0.04	7.10 \pm 0.14	known galaxy
333	J042437.43+230548.2	none	11.34 \pm 0.03	11.16 \pm 0.03	7.61 \pm 0.02	5.60 \pm 0.04	known galaxy
334	J042438.01+364758.7	2MASX04243798+3647583	12.42 \pm 0.03	12.38 \pm 0.03	9.61 \pm 0.05	7.58 \pm 0.15	galaxy: extended in SDSS, SED shape
335	J042438.71+214154.3	2MASX04243873+2141535	11.81 \pm 0.02	11.50 \pm 0.03	8.38 \pm 0.03	5.45 \pm 0.03	galaxy: extended in SDSS, SED shape
336	J042438.75+284856.6	none	13.91 \pm 0.03	12.98 \pm 0.04	10.13 \pm 0.07	7.52 \pm 0.13	galaxy: extended in SDSS, SED shape
337	J042450.15+332108.2	2MASX04245016+3321075	11.71 \pm 0.02	11.67 \pm 0.02	9.10 \pm 0.04	7.65 \pm 0.15	galaxy: extended in SDSS, SED shape (SDSS spectrum: GALAXY-)
338	J042453.78+305258.3	none	14.05 \pm 0.03	11.76 \pm 0.02	9.03 \pm 0.04	6.36 \pm 0.06	galaxy: extended in SDSS, SED shape
339	J042458.67+342123.7	none	13.70 \pm 0.03	12.40 \pm 0.03	9.72 \pm 0.05	7.56 \pm 0.13	galaxy: SED shape
340	J042502.55+325422.7	none	13.52 \pm 0.03	12.63 \pm 0.03	9.64 \pm 0.05	7.50 \pm 0.14	galaxy: extended in SDSS, SED shape
341	J042506.69+222301.2	none	14.86 \pm 0.04	13.67 \pm 0.05	9.56 \pm 0.05	7.21 \pm 0.12	galaxy: SED shape
342	J042507.05+340254.5	none	13.86 \pm 0.03	12.73 \pm 0.03	9.92 \pm 0.06	7.09 \pm 0.10	galaxy: extended in SDSS, SED shape
343	J042515.16+334427.7	none	14.02 \pm 0.03	12.60 \pm 0.03	8.62 \pm 0.03	6.10 \pm 0.05	galaxy: extended in SDSS, SED shape
344	J042524.65+210458.2	none	13.18 \pm 0.03	11.89 \pm 0.03	9.07 \pm 0.03	6.86 \pm 0.09	galaxy: SED shape
345	J042525.31+295214.7	2MASX04252528+2952153	13.14 \pm 0.03	12.39 \pm 0.03	9.98 \pm 0.06	7.37 \pm 0.12	galaxy: extended in SDSS, SED shape
346	J042529.31+255423.4	none	16.06 \pm 0.09	14.21 \pm 0.11	9.47 \pm 0.05	6.18 \pm 0.05	known galaxy
347	J042531.38+351324.3	none	12.33 \pm 0.03	11.90 \pm 0.03	9.58 \pm 0.05	7.24 \pm 0.13	confused
348	J042533.10+344719.5	SNUQSOJ042533.12+344719.5	9.89 \pm 0.03	8.81 \pm 0.02	5.99 \pm 0.02	3.66 \pm 0.02	known galaxy
349	J042553.31+332204.4	none	12.93 \pm 0.03	11.89 \pm 0.03	9.02 \pm 0.04	6.62 \pm 0.06	galaxy: SED shape
350	J042601.11+283807.3	2MASXJ04260113+2838069	12.10 \pm 0.03	11.94 \pm 0.03	7.87 \pm 0.02	6.16 \pm 0.05	known galaxy
351	J042601.62+222828.9	none	13.26 \pm 0.03	12.16 \pm 0.03	8.91 \pm 0.04	6.35 \pm 0.09	galaxy: extended in SDSS, SED shape
352	J042605.50+351232.7	UGC3040	12.43 \pm 0.03	12.40 \pm 0.03	9.51 \pm 0.05	7.43 \pm 0.13	known galaxy
353	J042612.35+330511.0	none	12.56 \pm 0.03	11.24 \pm 0.02	8.61 \pm 0.03	6.61 \pm 0.07	galaxy: SED shape
354	J042616.15+244804.9	2MASX04261618+2448046	11.30 \pm 0.02	10.92 \pm 0.03	7.65 \pm 0.03	5.78 \pm 0.08	known galaxy (SDSS spectrum: GALAXY-)
355	J042617.67+284900.6	2MASX04261769+2849006	13.68 \pm 0.03	13.01 \pm 0.04	9.85 \pm 0.06	7.45 \pm 0.12	galaxy: extended in SDSS, SED shape
356	J042618.47+361630.0	2MASX04261846+3616301	11.72 \pm 0.03	11.60 \pm 0.02	9.07 \pm 0.03	6.89 \pm 0.09	galaxy: extended in 2MASS, SED shape
357	J042623.66+174514.3	none	13.00 \pm 0.03	11.78 \pm 0.02	8.84 \pm 0.03	6.16 \pm 0.05	galaxy: SED shape
358	J042628.60+215309.5	none	14.48 \pm 0.04	13.24 \pm 0.06	9.62 \pm 0.09	6.61 \pm 0.09	galaxy: SED shape
359	J042631.77+282844.3	2MASX04263173+2828436	12.02 \pm 0.02	11.91 \pm 0.03	8.45 \pm 0.03	6.53 \pm 0.06	known galaxy
360	J042633.97+283627.1	2MASXJ04263395+2836276	11.98 \pm 0.03	11.79 \pm 0.03	7.40 \pm 0.02	5.43 \pm 0.03	known galaxy

Table 2—Continued

line num.	catalog number	name	W1 (3.4 μ m) (mag)	W2 (4.6 μ m) (mag)	W3 (12 μ m) (mag)	W4 (22 μ m) (mag)	notes
361	J042634.91+165052.7	none	13.86 \pm 0.03	12.93 \pm 0.03	10.15 \pm 0.07	7.52 \pm 0.14	galaxy: SED shape
362	J042638.68+323428.8	none	13.93 \pm 0.03	12.54 \pm 0.03	9.66 \pm 0.05	7.65 \pm 0.15	galaxy: SED shape
363	J042641.13+202423.0	none	11.88 \pm 0.02	11.68 \pm 0.03	8.49 \pm 0.03	6.80 \pm 0.08	galaxy: SED shape
364	J042641.76+202428.7	2MASXJ04264174+2024283	10.57 \pm 0.02	10.58 \pm 0.02	8.46 \pm 0.03	6.86 \pm 0.10	galaxy: extended in 2MASS, SED shape
365	J042652.50+351627.6	2MASXJ04265246+3516275	12.53 \pm 0.03	12.53 \pm 0.03	9.51 \pm 0.04	7.59 \pm 0.14	galaxy: extended in SDSS, SED shape
366	J042656.23+245611.4	none	11.89 \pm 0.03	11.64 \pm 0.03	7.66 \pm 0.03	5.08 \pm 0.04	known galaxy
367	J042702.05+322430.1	none	13.48 \pm 0.03	12.43 \pm 0.03	9.76 \pm 0.05	7.37 \pm 0.11	galaxy: SED shape
368	J042702.60+294229.7	2MASXJ04270262+2942293	12.13 \pm 0.03	11.75 \pm 0.03	7.22 \pm 0.02	4.24 \pm 0.02	galaxy: extended in 2MASS, SED shape
369	J042734.86+190426.7	none	13.68 \pm 0.03	12.20 \pm 0.03	9.20 \pm 0.04	6.96 \pm 0.09	galaxy: SED shape
370	J042737.76+245928.4	none	13.64 \pm 0.03	12.57 \pm 0.03	9.67 \pm 0.05	6.95 \pm 0.08	known galaxy
371	J042754.47+242414.6	04275447+2424145	12.70 \pm 0.03	11.70 \pm 0.03	8.73 \pm 0.03	6.06 \pm 0.05	background/foreground star
372	J042806.49+193606.6	BD+19726	8.71 \pm 0.02	8.71 \pm 0.02	7.56 \pm 0.03	4.53 \pm 0.03	confused
373	J042809.64+213919.6	2MASXJ04280967+2139191	10.82 \pm 0.02	10.75 \pm 0.02	6.90 \pm 0.02	4.74 \pm 0.03	galaxy: extended in 2MASS, SED shape
374	J042816.76+255547.5	2MASXJ04281677+2555475	13.23 \pm 0.03	12.36 \pm 0.03	9.40 \pm 0.04	7.16 \pm 0.11	known galaxy
375	J042849.81+232640.2	none	13.93 \pm 0.03	12.63 \pm 0.03	9.81 \pm 0.09	7.17 \pm 0.15	galaxy: SED shape
376	J042852.77+300851.7	none	13.79 \pm 0.03	12.75 \pm 0.03	9.78 \pm 0.05	6.95 \pm 0.09	galaxy: SED shape
377	J042856.52+294543.8	none	13.92 \pm 0.03	12.38 \pm 0.03	9.33 \pm 0.04	6.91 \pm 0.09	galaxy: SED shape
378	J042917.08+305713.2	2MASXJ04291705+3057124	12.13 \pm 0.02	12.08 \pm 0.03	9.19 \pm 0.04	7.51 \pm 0.14	galaxy: extended in 2MASS, SED shape
379	J042929.47+263153.0	2MASSJ04292949+2631528	10.35 \pm 0.02	10.38 \pm 0.02	9.01 \pm 0.04	7.36 \pm 0.13	known galaxy (SDSS spectrum: GALAXY-)
380	J042942.46+280529.2	none	14.00 \pm 0.03	12.69 \pm 0.03	9.69 \pm 0.06	7.50 \pm 0.15	galaxy: SED shape
381	J042949.76+282804.6	none	12.81 \pm 0.03	11.78 \pm 0.03	9.40 \pm 0.04	7.07 \pm 0.10	known galaxy
382	J042956.66+182149.8	none	13.45 \pm 0.03	12.26 \pm 0.03	8.74 \pm 0.03	6.31 \pm 0.06	galaxy: SED shape
383	J043008.63+173828.3	none	14.07 \pm 0.03	13.12 \pm 0.04	8.72 \pm 0.03	5.60 \pm 0.04	galaxy: extended in SDSS
384	J043013.06+293614.9	none	13.92 \pm 0.03	12.66 \pm 0.03	9.78 \pm 0.05	7.63 \pm 0.14	galaxy: SED shape
385	J043013.47+320841.7	none	14.35 \pm 0.10	12.80 \pm 0.03	9.40 \pm 0.03	6.37 \pm 0.06	galaxy: SED shape
386	J043016.75+163826.1	none	15.95 \pm 0.07	14.26 \pm 0.07	9.34 \pm 0.06	6.39 \pm 0.11	galaxy: SED shape
387	J043020.68+274223.3	2MASXJ04302071+2742237	12.81 \pm 0.03	11.90 \pm 0.02	8.61 \pm 0.03	6.31 \pm 0.06	known galaxy
388	J043020.79+292926.9	none	11.92 \pm 0.02	11.91 \pm 0.02	9.07 \pm 0.04	7.03 \pm 0.11	galaxy: SED shape
389	J043022.15+323629.3	none	12.65 \pm 0.03	11.25 \pm 0.02	8.23 \pm 0.02	5.92 \pm 0.04	galaxy: SED shape
390	J043022.93+321736.2	none	13.09 \pm 0.03	11.75 \pm 0.02	9.15 \pm 0.04	7.03 \pm 0.09	galaxy: SED shape
391	J043025.40+242024.2	none	14.67 \pm 0.05	13.83 \pm 0.06	9.48 \pm 0.05	6.58 \pm 0.07	known galaxy
392	J043027.09+220429.5	2MASXJ04302713+2204298	13.42 \pm 0.03	12.52 \pm 0.03	8.92 \pm 0.03	6.32 \pm 0.06	galaxy: extended in SDSS, SED shape
393	J043027.09+280707.4	2MASXJ04302705+2807071	11.13 \pm 0.02	9.78 \pm 0.02	6.37 \pm 0.02	3.78 \pm 0.03	known galaxy
394	J043035.58+233549.7	2MASXJ04303557+2335502	12.80 \pm 0.03	12.72 \pm 0.03	9.82 \pm 0.06	7.58 \pm 0.15	known galaxy
395	J043037.05+293426.8	none	12.42 \pm 0.03	11.27 \pm 0.02	8.48 \pm 0.03	6.25 \pm 0.06	galaxy resolved in WISE data
396	J043040.15+284559.6	2MASXJ04304019+2845591	10.98 \pm 0.02	10.79 \pm 0.02	8.24 \pm 0.03	6.30 \pm 0.05	known galaxy
397	J043049.50+224743.2	none	13.76 \pm 0.03	12.23 \pm 0.03	9.20 \pm 0.04	6.61 \pm 0.08	known galaxy
398	J043053.83+322043.9	none	13.83 \pm 0.03	12.72 \pm 0.03	10.10 \pm 0.06	7.45 \pm 0.12	galaxy: SED shape
399	J043057.14+255013.7	2MASXJ04305711+2550144	12.51 \pm 0.03	12.49 \pm 0.03	8.99 \pm 0.03	6.97 \pm 0.09	galaxy: extended in SDSS, SED shape
400	J043057.35+255000.0	none	12.77 \pm 0.03	12.72 \pm 0.03	9.37 \pm 0.04	7.53 \pm 0.13	galaxy resolved in WISE data
401	J043058.15+180329.5	2MASSJ04305814+1803295	13.74 \pm 0.03	12.48 \pm 0.04	10.14 \pm 0.07	7.46 \pm 0.16	known galaxy
402	J043111.90+273400.2	none	13.73 \pm 0.03	12.77 \pm 0.03	9.03 \pm 0.04	6.25 \pm 0.05	known galaxy
403	J043113.08+214805.3	2MASXJ04311307+2148047	11.62 \pm 0.03	11.48 \pm 0.03	8.71 \pm 0.03	6.93 \pm 0.09	galaxy: extended in 2MASS, SED shape
404	J043129.37+253100.4	none	14.07 \pm 0.03	12.97 \pm 0.04	9.81 \pm 0.06	6.96 \pm 0.09	known galaxy
405	J043131.03+322457.0	none	13.05 \pm 0.03	12.09 \pm 0.03	9.66 \pm 0.05	7.21 \pm 0.10	galaxy: SED shape
406	J043136.40+313042.3	none	13.69 \pm 0.03	12.27 \pm 0.03	9.50 \pm 0.04	6.94 \pm 0.08	galaxy: SED shape
407	J043152.94+282604.9	none	13.52 \pm 0.03	12.41 \pm 0.03	9.57 \pm 0.05	7.18 \pm 0.11	known galaxy
408	J043154.62+324330.1	none	13.11 \pm 0.03	13.03 \pm 0.03	9.77 \pm 0.05	6.53 \pm 0.06	galaxy: SED shape
409	J043233.46+274409.7	none	13.81 \pm 0.03	12.59 \pm 0.03	9.15 \pm 0.04	6.27 \pm 0.05	known galaxy
410	J043235.17+242021.3	XEST03-026	14.00 \pm 0.04	12.64 \pm 0.04	9.70 \pm 0.09	6.88 \pm 0.10	known galaxy
411	J043244.22+230224.8	none	14.38 \pm 0.03	13.13 \pm 0.04	9.10 \pm 0.04	6.79 \pm 0.08	known galaxy
412	J043245.06+252059.1	none	13.49 \pm 0.03	11.97 \pm 0.02	8.74 \pm 0.03	6.00 \pm 0.04	known galaxy
413	J043247.00+323119.4	none	13.26 \pm 0.03	12.00 \pm 0.03	8.36 \pm 0.03	5.44 \pm 0.03	galaxy: SED shape
414	J043248.53+171523.5	none	13.42 \pm 0.03	12.24 \pm 0.03	9.46 \pm 0.06	7.06 \pm 0.15	galaxy: SED shape
415	J043248.58+292957.4	2MASXJ04324860+2929578	8.91 \pm 0.02	8.42 \pm 0.02	3.84 \pm 0.02	0.76 \pm 0.01	known galaxy
416	J043258.31+173016.2	none	14.00 \pm 0.03	12.78 \pm 0.03	9.80 \pm 0.05	7.31 \pm 0.13	galaxy: SED shape
417	J043259.83+272113.8	2MASXJ04325982+2721138	11.63 \pm 0.02	11.12 \pm 0.02	6.50 \pm 0.02	3.47 \pm 0.02	known galaxy
418	J043306.53+210908.5	none	15.93 \pm 0.08	13.59 \pm 0.05	9.41 \pm 0.04	7.00 \pm 0.10	galaxy: SED shape
419	J043307.44+290621.7	none	11.98 \pm 0.02	11.91 \pm 0.02	8.24 \pm 0.03	6.68 \pm 0.07	known galaxy
420	J043322.89+233429.1	none	13.55 \pm 0.03	12.38 \pm 0.03	9.64 \pm 0.05	7.40 \pm 0.13	known galaxy

Table 2—Continued

line num.	catalog number	name	W1 (3.4 μ m) (mag)	W2 (4.6 μ m) (mag)	W3 (12 μ m) (mag)	W4 (22 μ m) (mag)	notes
421	J043349.49+291528.5	IRAS04306+2909	12.53 \pm 0.02	11.20 \pm 0.02	7.37 \pm 0.02	4.27 \pm 0.02	known galaxy
422	J043354.02+165443.6	2MASX04335401+1654433	11.11 \pm 0.02	11.00 \pm 0.02	7.41 \pm 0.02	5.18 \pm 0.03	galaxy: extended in 2MASS, SED shape
423	J043401.97+231906.9	04340188+2319066	12.66 \pm 0.03	11.88 \pm 0.02	9.32 \pm 0.04	7.04 \pm 0.09	known galaxy
424	J043424.55+311611.7	none	13.31 \pm 0.03	12.20 \pm 0.03	8.94 \pm 0.03	6.48 \pm 0.06	galaxy: SED shape
425	J043431.29+172220.0	2MASSJ04343128+1722201	10.15 \pm 0.02	9.91 \pm 0.02	9.24 \pm 0.04	5.47 \pm 0.04	confused
426	J043441.59+184008.0	none	13.12 \pm 0.03	11.74 \pm 0.03	9.01 \pm 0.03	6.77 \pm 0.08	galaxy: SED shape
427	J043441.97+194110.9	2MASX04344200+1941107	10.89 \pm 0.02	10.14 \pm 0.02	6.37 \pm 0.02	4.11 \pm 0.02	galaxy: extended in 2MASS, SED shape
428	J043443.05+310946.1	none	10.98 \pm 0.02	11.02 \pm 0.02	9.05 \pm 0.03	7.01 \pm 0.10	galaxy: SED shape
429	J043446.11+290451.9	2MASX04344611+2904516	12.96 \pm 0.03	12.02 \pm 0.03	8.94 \pm 0.03	6.20 \pm 0.05	known galaxy
430	J043448.02+304101.2	none	13.77 \pm 0.03	12.07 \pm 0.02	7.97 \pm 0.02	5.07 \pm 0.03	galaxy: SED shape
431	J043454.83+303045.2	none	12.68 \pm 0.03	12.24 \pm 0.03	9.94 \pm 0.05	7.65 \pm 0.15	galaxy: SED shape
432	J043454.85+314237.9	none	16.18 \pm 0.11	14.52 \pm 0.08	8.77 \pm 0.03	6.42 \pm 0.06	galaxy: SED shape
433	J043455.01+264237.4	2MASX04345504+2642366	11.69 \pm 0.03	11.53 \pm 0.02	8.22 \pm 0.02	6.48 \pm 0.06	known galaxy
434	J043502.07+233141.8	04350207+2331415	12.95 \pm 0.03	12.26 \pm 0.03	9.74 \pm 0.05	7.36 \pm 0.14	background/foreground star
435	J043503.69+251102.9	none	12.04 \pm 0.03	11.82 \pm 0.03	7.64 \pm 0.02	4.93 \pm 0.03	galaxy: SED shape
436	J043507.50+251207.9	none	11.31 \pm 0.02	11.09 \pm 0.02	7.35 \pm 0.02	5.50 \pm 0.04	known galaxy
437	J043518.94+171143.9	2MASX04351896+1711444	10.97 \pm 0.02	10.78 \pm 0.02	6.72 \pm 0.03	4.79 \pm 0.04	galaxy: extended in 2MASS, SED shape
438	J043520.42+321834.7	none	12.77 \pm 0.03	11.31 \pm 0.02	8.46 \pm 0.03	6.47 \pm 0.06	galaxy: SED shape
439	J043522.58+200737.2	2MASX04352255+2007372	12.01 \pm 0.03	11.84 \pm 0.02	7.93 \pm 0.02	6.15 \pm 0.05	galaxy: extended in SDSS, SED shape
440	J043526.41+252305.1	none	13.72 \pm 0.03	12.19 \pm 0.03	9.40 \pm 0.04	7.08 \pm 0.09	known galaxy
441	J043526.81+183235.5	none	13.05 \pm 0.03	12.09 \pm 0.03	9.37 \pm 0.04	7.01 \pm 0.09	galaxy: extended in SDSS, SED shape
442	J043526.88+322608.2	none	14.53 \pm 0.04	13.47 \pm 0.04	9.16 \pm 0.04	6.45 \pm 0.06	galaxy: SED shape
443	J043527.39+303647.5	2MASX04352737+3036470	13.83 \pm 0.03	13.02 \pm 0.03	9.72 \pm 0.05	7.24 \pm 0.10	galaxy: extended in 2MASS, SED shape
444	J043533.81+191017.8	2MASX04353381+1910182	10.07 \pm 0.02	9.51 \pm 0.02	5.30 \pm 0.02	2.97 \pm 0.02	galaxy: extended in SDSS, SED shape
445	J043545.78+311342.4	none	14.16 \pm 0.03	13.28 \pm 0.04	9.01 \pm 0.03	6.82 \pm 0.07	galaxy: SED shape
446	J043554.03+212101.0	none	14.13 \pm 0.03	13.41 \pm 0.04	8.63 \pm 0.03	5.74 \pm 0.04	galaxy: SED shape
447	J043554.07+174132.6	none	14.38 \pm 0.03	12.78 \pm 0.03	8.94 \pm 0.03	6.06 \pm 0.04	galaxy: SED shape
448	J043608.83+191700.6	none	11.32 \pm 0.02	11.15 \pm 0.02	6.81 \pm 0.02	5.06 \pm 0.03	galaxy: SED shape
449	J043614.03+302513.7	none	13.82 \pm 0.03	12.81 \pm 0.03	9.68 \pm 0.05	7.03 \pm 0.09	galaxy: SED shape
450	J043620.53+244900.0	2MASX04362054+2449001	11.41 \pm 0.02	11.18 \pm 0.02	6.96 \pm 0.02	4.86 \pm 0.03	known galaxy
451	J043620.63+281134.8	none	15.57 \pm 0.06	14.43 \pm 0.07	9.76 \pm 0.05	7.11 \pm 0.10	galaxy: SED shape
452	J043622.81+311406.2	none	14.79 \pm 0.04	13.44 \pm 0.04	9.53 \pm 0.04	6.64 \pm 0.07	galaxy: SED shape
453	J043624.86+262147.3	04362486+2621473	12.73 \pm 0.02	11.81 \pm 0.03	9.41 \pm 0.04	7.40 \pm 0.14	background/foreground star
454	J043627.68+292201.1	none	12.76 \pm 0.03	11.65 \pm 0.02	8.75 \pm 0.03	6.34 \pm 0.06	galaxy: SED shape
455	J043629.57+203616.7	2MASX04362956+2036159	10.36 \pm 0.02	10.24 \pm 0.02	8.43 \pm 0.03	6.86 \pm 0.08	galaxy: extended in 2MASS, SED shape
456	J043631.62+173009.8	none	13.18 \pm 0.03	12.19 \pm 0.03	9.24 \pm 0.04	6.68 \pm 0.09	galaxy: SED shape
457	J043641.71+190016.9	none	13.91 \pm 0.03	12.66 \pm 0.03	9.66 \pm 0.05	7.41 \pm 0.12	galaxy: SED shape
458	J043647.40+244929.8	2MASX04364743+2449296	11.67 \pm 0.02	11.74 \pm 0.02	9.50 \pm 0.05	7.24 \pm 0.14	known galaxy (SDSS spectrum: GALAXY-)
459	J043650.84+284000.3	none	15.04 \pm 0.05	13.67 \pm 0.05	9.44 \pm 0.04	6.68 \pm 0.08	galaxy: SED shape
460	J043703.15+222009.3	none	13.14 \pm 0.03	12.57 \pm 0.03	9.83 \pm 0.06	7.55 \pm 0.14	known galaxy
461	J043703.69+245606.9	2MASX04370366+2456067	11.47 \pm 0.02	11.41 \pm 0.02	8.64 \pm 0.03	6.22 \pm 0.05	known galaxy (SDSS spectrum: GALAXY-AGN)
462	J043705.33+273428.9	2MASX04370528+2734297	13.30 \pm 0.03	13.19 \pm 0.04	10.58 \pm 0.09	7.45 \pm 0.14	galaxy: extended in 2MASS, SED shape
463	J043718.26+293632.9	CXOSEXSIJ043718.2+293632	13.99 \pm 0.03	12.68 \pm 0.03	9.99 \pm 0.06	7.48 \pm 0.13	known galaxy
464	J043723.47+250241.4	PNG174.2-14.6	11.56 \pm 0.02	10.11 \pm 0.02	6.16 \pm 0.02	1.74 \pm 0.02	background/foreground star
465	J043729.11+212500.7	2MASX04372915+2125009	11.67 \pm 0.03	11.63 \pm 0.02	9.20 \pm 0.04	7.10 \pm 0.09	galaxy: extended in 2MASS, SED shape
466	J043737.15+292344.6	none	11.82 \pm 0.03	10.79 \pm 0.02	8.07 \pm 0.02	5.80 \pm 0.04	galaxy: SED shape
467	J043747.31+194623.0	none	14.60 \pm 0.04	12.86 \pm 0.03	9.36 \pm 0.04	7.36 \pm 0.12	galaxy: SED shape
468	J043755.35+163611.5	none	14.00 \pm 0.03	12.51 \pm 0.03	9.47 \pm 0.05	6.88 \pm 0.09	galaxy: SED shape
469	J043808.82+294121.1	none	11.60 \pm 0.03	10.48 \pm 0.02	7.66 \pm 0.02	5.37 \pm 0.03	galaxy: SED shape
470	J043809.73+254731.8	none	13.87 \pm 0.03	12.41 \pm 0.03	9.22 \pm 0.04	6.95 \pm 0.10	known galaxy
471	J043817.50+191745.6	none	12.84 \pm 0.03	11.55 \pm 0.03	8.38 \pm 0.03	5.96 \pm 0.05	galaxy: SED shape
472	J043819.78+223613.3	none	16.27 \pm 0.10	14.50 \pm 0.08	9.69 \pm 0.05	7.16 \pm 0.11	galaxy: SED shape
473	J043821.28+290033.0	none	13.08 \pm 0.03	12.04 \pm 0.03	9.65 \pm 0.05	7.54 \pm 0.13	galaxy: SED shape
474	J043830.62+303721.7	none	14.04 \pm 0.03	12.77 \pm 0.03	9.63 \pm 0.05	6.91 \pm 0.08	galaxy: SED shape
475	J043831.96+280005.2	none	12.37 \pm 0.03	12.38 \pm 0.03	8.71 \pm 0.03	6.57 \pm 0.08	galaxy: SED shape
476	J043848.07+212005.1	none	13.26 \pm 0.03	11.82 \pm 0.02	8.04 \pm 0.02	5.45 \pm 0.04	galaxy: extended in SDSS, SED shape
477	J043852.80+320544.2	2MASX04385276+3205442	11.94 \pm 0.02	11.45 \pm 0.02	6.64 \pm 0.02	3.47 \pm 0.02	galaxy: extended in 2MASS
478	J043854.75+185020.9	2MASX04385474+1850204	10.49 \pm 0.02	10.32 \pm 0.02	6.35 \pm 0.02	4.01 \pm 0.03	galaxy: extended in 2MASS, SED shape
479	J043905.72+233811.1	none	10.36 \pm 0.02	10.11 \pm 0.02	9.84 \pm 0.05	7.06 \pm 0.10	confused
480	J043906.85+272723.8	2MASX04390688+2727226	11.89 \pm 0.02	11.81 \pm 0.02	8.77 \pm 0.03	6.95 \pm 0.09	known galaxy

Table 2—Continued

line num.	catalog number	name	W1 (3.4 μ m) (mag)	W2 (4.6 μ m) (mag)	W3 (12 μ m) (mag)	W4 (22 μ m) (mag)	notes
481	J043908.27+183443.3	none	13.52 \pm 0.03	12.31 \pm 0.03	9.79 \pm 0.05	7.59 \pm 0.15	galaxy: SED shape
482	J043912.42+231203.6	none	13.29 \pm 0.03	12.22 \pm 0.03	9.51 \pm 0.04	7.10 \pm 0.10	galaxy: extended in SDSS, SED shape
483	J043924.01+310635.8	2MASX04392401+3106359	12.28 \pm 0.03	11.76 \pm 0.02	7.31 \pm 0.02	4.30 \pm 0.03	confused
484	J043939.59+172036.2	none	13.98 \pm 0.03	13.22 \pm 0.04	10.06 \pm 0.06	7.25 \pm 0.11	galaxy: SED shape
485	J044019.10+183228.6	none	10.62 \pm 0.02	9.43 \pm 0.02	6.51 \pm 0.02	4.48 \pm 0.02	galaxy: SED shape
486	J044019.11+232743.2	none	13.36 \pm 0.03	12.42 \pm 0.03	10.09 \pm 0.07	7.51 \pm 0.14	galaxy: SED shape
487	J044021.25+190742.9	none	14.56 \pm 0.04	13.63 \pm 0.05	9.22 \pm 0.04	5.92 \pm 0.05	galaxy: SED shape
488	J044022.83+243308.1	none	13.35 \pm 0.03	12.18 \pm 0.03	9.19 \pm 0.04	6.65 \pm 0.07	known galaxy
489	J044023.91+292218.0	none	13.51 \pm 0.03	12.40 \pm 0.03	9.65 \pm 0.05	7.47 \pm 0.14	galaxy: SED shape
490	J044038.94+170826.1	2MASX04403892+1708261	13.36 \pm 0.03	13.30 \pm 0.04	10.04 \pm 0.06	7.49 \pm 0.14	galaxy: extended in 2MASS, SED shape
491	J044043.02+250709.8	none	15.02 \pm 0.05	13.07 \pm 0.04	9.55 \pm 0.05	7.49 \pm 0.15	galaxy: SED shape
492	J044047.72+273946.9	2MASX04404770+2739466	11.54 \pm 0.02	10.77 \pm 0.02	8.28 \pm 0.03	6.21 \pm 0.05	galaxy: extended in 2MASS, SED shape
493	J044048.23+223457.1	2MASX04404827+2234577	13.80 \pm 0.03	12.98 \pm 0.03	9.68 \pm 0.05	7.06 \pm 0.09	galaxy: extended in SDSS, SED shape
494	J044049.81+230909.8	2MASX04404983+2309097	12.65 \pm 0.02	11.99 \pm 0.03	8.65 \pm 0.03	6.15 \pm 0.05	galaxy: extended in 2MASS, SED shape
495	J044050.27+304119.8	none	15.79 \pm 0.08	14.77 \pm 0.10	10.64 \pm 0.11	6.92 \pm 0.10	galaxy: SED shape
496	J044110.84+283108.1	none	13.89 \pm 0.03	12.47 \pm 0.03	9.60 \pm 0.05	7.39 \pm 0.14	galaxy: SED shape
497	J044118.53+293616.2	none	13.83 \pm 0.03	12.61 \pm 0.03	9.63 \pm 0.05	7.03 \pm 0.09	galaxy: SED shape
498	J044120.57+274325.4	none	12.65 \pm 0.03	12.04 \pm 0.03	9.23 \pm 0.04	6.97 \pm 0.09	galaxy: SED shape
499	J044155.76+230253.2	2MASX04415574+2302530	12.98 \pm 0.03	12.26 \pm 0.03	9.36 \pm 0.04	7.11 \pm 0.10	known galaxy
500	J044200.48+235812.5	none	14.16 \pm 0.03	12.81 \pm 0.03	8.94 \pm 0.03	5.76 \pm 0.04	known galaxy
501	J044201.89+203017.5	2MASX04420186+2030169	11.41 \pm 0.02	11.28 \pm 0.02	7.18 \pm 0.02	5.26 \pm 0.03	galaxy: extended in SDSS, SED shape
502	J044207.80+200300.5	2MASX04420783+2003009	11.82 \pm 0.03	11.75 \pm 0.02	9.23 \pm 0.04	6.90 \pm 0.08	galaxy: extended in 2MASS, SED shape
503	J044226.97+294142.7	none	12.90 \pm 0.03	11.61 \pm 0.02	8.95 \pm 0.03	6.46 \pm 0.07	galaxy: SED shape
504	J044236.21+292739.8	none	14.13 \pm 0.04	13.57 \pm 0.04	8.97 \pm 0.03	6.34 \pm 0.06	galaxy: SED shape
505	J044239.92+200100.0	none	16.17 \pm 0.09	14.77 \pm 0.09	9.91 \pm 0.06	7.43 \pm 0.13	galaxy: SED shape
506	J044243.65+183711.2	2MASX04424367+1837113	11.44 \pm 0.03	11.43 \pm 0.02	8.40 \pm 0.03	6.17 \pm 0.05	galaxy: extended in 2MASS, SED shape
507	J044251.12+270623.6	none	13.83 \pm 0.03	12.33 \pm 0.03	9.62 \pm 0.05	7.49 \pm 0.14	galaxy: SED shape
508	J044302.35+240844.6	2MASX04430231+2408450	12.06 \pm 0.03	12.01 \pm 0.03	9.01 \pm 0.03	7.30 \pm 0.11	known galaxy
509	J044303.54+192508.0	none	12.73 \pm 0.03	11.44 \pm 0.02	8.68 \pm 0.03	6.28 \pm 0.06	galaxy: SED shape
510	J044306.07+323321.7	none	13.58 \pm 0.03	12.68 \pm 0.03	9.63 \pm 0.05	7.04 \pm 0.10	galaxy: SED shape
511	J044315.79+193827.2	none	11.84 \pm 0.02	10.75 \pm 0.02	8.33 \pm 0.03	6.11 \pm 0.05	galaxy: SED shape
512	J044315.84+275444.8	2MASX04431589+2754446	11.93 \pm 0.02	11.89 \pm 0.03	9.06 \pm 0.04	7.28 \pm 0.12	galaxy: extended in 2MASS, SED shape
513	J044315.91+322302.7	none	13.09 \pm 0.03	12.60 \pm 0.03	9.83 \pm 0.05	7.24 \pm 0.10	galaxy: SED shape
514	J044318.11+184448.7	none	10.45 \pm 0.02	10.37 \pm 0.02	8.51 \pm 0.03	6.49 \pm 0.07	galaxy: SED shape
515	J044332.22+215926.5	none	13.20 \pm 0.03	12.11 \pm 0.03	9.42 \pm 0.04	7.02 \pm 0.10	galaxy: SED shape
516	J044332.71+180628.9	none	13.11 \pm 0.03	11.83 \pm 0.02	8.66 \pm 0.03	6.29 \pm 0.05	galaxy: SED shape
517	J044337.55+210508.4	87GB044040.0+205935	13.13 \pm 0.03	11.40 \pm 0.02	8.13 \pm 0.03	6.16 \pm 0.05	known galaxy
518	J044346.79+285818.9	2MASX04434679+2858183	10.52 \pm 0.02	9.73 \pm 0.02	6.67 \pm 0.02	4.33 \pm 0.02	galaxy: extended in 2MASS, SED shape
519	J044408.32+203607.7	none	12.81 \pm 0.03	11.95 \pm 0.02	9.19 \pm 0.04	7.07 \pm 0.09	galaxy: SED shape
520	J044409.01+281300.7	2MASX04440903+2813003	9.90 \pm 0.02	9.43 \pm 0.02	6.43 \pm 0.02	4.43 \pm 0.02	galaxy: extended in 2MASS, SED shape
521	J044417.16+284108.2	2MASX04441720+2841075	12.32 \pm 0.03	11.94 \pm 0.03	8.48 \pm 0.03	6.14 \pm 0.05	galaxy: extended in 2MASS, SED shape
522	J044423.52+252235.2	none	14.65 \pm 0.04	13.47 \pm 0.04	9.61 \pm 0.05	6.66 \pm 0.07	known galaxy
523	J044429.16+233803.3	none	13.67 \pm 0.03	12.43 \pm 0.03	9.55 \pm 0.05	7.11 \pm 0.09	galaxy: SED shape
524	J044430.07+280206.9	2MASX04443003+2802066	11.47 \pm 0.02	11.43 \pm 0.02	8.83 \pm 0.03	7.30 \pm 0.11	galaxy: extended in 2MASS, SED shape
525	J044430.86+261409.3	04443086+2614092	11.67 \pm 0.03	10.26 \pm 0.02	7.35 \pm 0.02	4.64 \pm 0.03	background/foreground star
526	J044433.58+251215.3	none	15.12 \pm 0.05	13.81 \pm 0.05	9.62 \pm 0.05	6.83 \pm 0.08	galaxy: SED shape
527	J044446.95+281508.4	2MASX04444694+2815077	11.79 \pm 0.03	11.55 \pm 0.02	7.57 \pm 0.02	5.20 \pm 0.03	galaxy: extended in 2MASS, SED shape
528	J044447.04+300726.7	2MASX04444704+3007268	11.40 \pm 0.02	10.48 \pm 0.02	7.48 \pm 0.02	4.83 \pm 0.03	galaxy: extended in 2MASS, SED shape
529	J044453.27+325624.9	none	13.53 \pm 0.04	12.71 \pm 0.04	9.82 \pm 0.06	7.37 \pm 0.13	galaxy: SED shape
530	J044501.58+183704.9	2MASX04450159+1837048	11.18 \pm 0.02	11.11 \pm 0.02	7.82 \pm 0.02	5.60 \pm 0.04	galaxy: extended in 2MASS, SED shape
531	J044504.87+322733.1	none	14.13 \pm 0.03	12.59 \pm 0.03	9.30 \pm 0.04	6.95 \pm 0.08	galaxy: SED shape
532	J044512.83+324650.7	2MASX04451287+3246507	11.64 \pm 0.02	11.56 \pm 0.02	8.85 \pm 0.03	6.92 \pm 0.08	galaxy: extended in 2MASS
533	J044522.29+311747.5	none	13.33 \pm 0.03	11.95 \pm 0.03	9.10 \pm 0.04	6.48 \pm 0.06	galaxy: SED shape
534	J044548.14+275739.2	none	13.77 \pm 0.03	13.27 \pm 0.04	8.63 \pm 0.03	5.56 \pm 0.04	galaxy resolved in WISE data
535	J044550.76+254448.4	none	13.24 \pm 0.03	11.85 \pm 0.03	9.23 \pm 0.04	7.26 \pm 0.12	known galaxy
536	J044554.81+240843.6	IRAS04428+2403	12.22 \pm 0.02	11.33 \pm 0.02	7.96 \pm 0.02	5.21 \pm 0.03	known galaxy (SDSS spectrum: GALAXY-STARFORMING)
537	J044609.62+171617.5	none	15.06 \pm 0.05	14.00 \pm 0.06	9.48 \pm 0.05	6.64 \pm 0.07	galaxy: SED shape
538	J044612.66+190335.1	none	13.34 \pm 0.03	12.06 \pm 0.03	9.73 \pm 0.05	7.37 \pm 0.13	galaxy: SED shape
539	J044619.28+273500.2	none	13.64 \pm 0.03	12.29 \pm 0.03	9.35 \pm 0.04	6.83 \pm 0.08	galaxy: SED shape
540	J044622.47+254737.3	none	14.97 \pm 0.06	13.78 \pm 0.05	9.31 \pm 0.04	6.11 \pm 0.05	known galaxy

Table 2—Continued

line num.	catalog number	name	W1 (3.4 μ m) (mag)	W2 (4.6 μ m) (mag)	W3 (12 μ m) (mag)	W4 (22 μ m) (mag)	notes
541	J044626.22+230316.8	none	15.08 \pm 0.05	13.55 \pm 0.04	9.45 \pm 0.04	6.62 \pm 0.07	galaxy: SED shape
542	J044627.02+282627.7	none	13.55 \pm 0.03	12.14 \pm 0.03	8.97 \pm 0.04	6.47 \pm 0.08	galaxy: SED shape
543	J044629.47+175104.2	none	13.92 \pm 0.03	13.01 \pm 0.03	9.62 \pm 0.05	7.25 \pm 0.11	galaxy: SED shape
544	J044629.67+182739.2	UGC3157	10.16 \pm 0.02	9.42 \pm 0.02	5.99 \pm 0.02	3.12 \pm 0.02	known galaxy
545	J044634.09+203532.2	none	13.15 \pm 0.03	12.15 \pm 0.03	9.32 \pm 0.04	6.94 \pm 0.09	galaxy: SED shape
546	J044635.81+275258.3	none	14.14 \pm 0.04	12.23 \pm 0.03	8.75 \pm 0.03	6.78 \pm 0.09	galaxy: SED shape
547	J044638.16+272239.1	none	13.16 \pm 0.03	11.87 \pm 0.03	9.16 \pm 0.04	6.93 \pm 0.09	galaxy: SED shape
548	J044651.64+322054.7	none	13.60 \pm 0.03	12.31 \pm 0.03	9.61 \pm 0.05	7.63 \pm 0.14	galaxy: SED shape
549	J044656.05+293437.1	2MASX04465604+2934366	13.62 \pm 0.03	12.85 \pm 0.03	9.83 \pm 0.05	7.51 \pm 0.14	galaxy: extended in 2MASS, SED shape
550	J044656.49+235523.0	none	13.80 \pm 0.03	12.87 \pm 0.03	9.61 \pm 0.05	6.85 \pm 0.08	known galaxy
551	J044657.10+290050.6	none	12.37 \pm 0.03	11.21 \pm 0.02	8.58 \pm 0.03	6.11 \pm 0.05	galaxy: SED shape
552	J044704.03+255036.5	2MASX04470399+2550366	12.01 \pm 0.03	11.66 \pm 0.03	8.44 \pm 0.04	6.32 \pm 0.09	known galaxy
553	J044704.80+252432.4	none	13.36 \pm 0.03	12.51 \pm 0.03	9.74 \pm 0.05	7.15 \pm 0.12	galaxy: SED shape
554	J044706.73+261045.5	RV Tau	4.09 \pm 0.05	2.59 \pm 0.01	0.36 \pm 0.00	-0.62 \pm 0.02	background/foreground star
555	J044709.74+243658.3	2MASX04470975+2436586	12.66 \pm 0.03	11.98 \pm 0.03	9.41 \pm 0.04	7.50 \pm 0.14	known galaxy
556	J044722.54+163626.4	2MASX04472258+1636262	11.37 \pm 0.02	10.40 \pm 0.02	7.71 \pm 0.02	5.37 \pm 0.04	galaxy: extended in 2MASS, SED shape
557	J044723.79+325322.1	none	13.35 \pm 0.03	12.18 \pm 0.03	9.20 \pm 0.04	7.08 \pm 0.09	galaxy: SED shape
558	J044725.77+201450.1	none	13.26 \pm 0.03	12.15 \pm 0.03	9.60 \pm 0.05	7.42 \pm 0.13	galaxy: SED shape
559	J044728.91+164127.9	none	15.99 \pm 0.08	13.49 \pm 0.04	9.88 \pm 0.06	7.13 \pm 0.09	galaxy: SED shape
560	J044748.52+200555.4	none	15.05 \pm 0.05	13.79 \pm 0.05	9.76 \pm 0.05	6.86 \pm 0.08	galaxy: SED shape
561	J044756.97+204850.7	none	13.22 \pm 0.03	12.20 \pm 0.03	9.64 \pm 0.05	7.46 \pm 0.14	confused
562	J044756.97+293911.0	2MASX04475698+2939103	11.70 \pm 0.03	11.42 \pm 0.02	7.19 \pm 0.02	5.30 \pm 0.03	galaxy: extended in 2MASS, SED shape
563	J044804.88+210023.7	none	14.36 \pm 0.04	13.13 \pm 0.04	8.99 \pm 0.04	6.16 \pm 0.05	confused
564	J044804.90+271630.4	2MASX04480494+2716303	12.73 \pm 0.03	11.77 \pm 0.02	7.92 \pm 0.02	5.28 \pm 0.04	galaxy: extended in 2MASS, SED shape
565	J044806.14+232224.6	none	15.12 \pm 0.05	13.88 \pm 0.05	9.86 \pm 0.05	6.47 \pm 0.06	galaxy: SED shape
566	J044813.70+271917.3	2MASX04481364+2719173	13.27 \pm 0.03	12.62 \pm 0.03	9.74 \pm 0.05	7.58 \pm 0.15	galaxy: extended in 2MASS, SED shape
567	J044832.50+220256.7	2MASX04483247+2202565	12.08 \pm 0.03	12.06 \pm 0.03	9.19 \pm 0.04	7.07 \pm 0.10	galaxy: extended in SDSS, SED shape
568	J044833.87+291023.2	none	13.59 \pm 0.03	12.29 \pm 0.03	9.41 \pm 0.04	6.97 \pm 0.09	galaxy: SED shape
569	J044838.70+295256.5	none	12.13 \pm 0.02	12.12 \pm 0.02	9.28 \pm 0.04	7.07 \pm 0.09	galaxy: SED shape
570	J044841.70+201419.7	none	13.30 \pm 0.03	12.07 \pm 0.03	9.36 \pm 0.04	7.17 \pm 0.12	galaxy: SED shape
571	J044841.71+191928.4	2MASX04484168+1919285	11.85 \pm 0.02	11.87 \pm 0.03	9.33 \pm 0.04	7.48 \pm 0.12	galaxy: extended in 2MASS, SED shape
572	J044842.86+272421.9	2MASX04484287+2724217	12.02 \pm 0.02	11.09 \pm 0.02	7.89 \pm 0.02	5.74 \pm 0.04	galaxy: extended in 2MASS, SED shape
573	J044851.57+183938.8	2MASX04485158+1839389	12.08 \pm 0.02	11.69 \pm 0.03	7.81 \pm 0.02	5.25 \pm 0.03	galaxy: extended in 2MASS, SED shape
574	J044857.90+291354.5	none	9.74 \pm 0.03	8.75 \pm 0.02	6.99 \pm 0.02	4.80 \pm 0.03	confused
575	J044859.42+314306.3	none	13.88 \pm 0.03	12.36 \pm 0.03	9.49 \pm 0.04	7.31 \pm 0.10	galaxy: SED shape
576	J044900.43+281105.6	none	13.81 \pm 0.03	12.57 \pm 0.03	9.78 \pm 0.05	7.52 \pm 0.14	galaxy: SED shape
577	J044901.70+264323.2	none	13.80 \pm 0.03	12.70 \pm 0.03	9.50 \pm 0.04	7.36 \pm 0.12	galaxy: SED shape
578	J044907.49+292737.5	none	14.50 \pm 0.04	13.41 \pm 0.04	9.39 \pm 0.04	6.73 \pm 0.07	confused
579	J044919.15+200410.2	none	13.59 \pm 0.03	12.56 \pm 0.03	9.56 \pm 0.04	6.95 \pm 0.10	galaxy: SED shape
580	J044928.97+295530.2	none	13.49 \pm 0.03	12.54 \pm 0.03	9.08 \pm 0.03	6.61 \pm 0.06	galaxy: SED shape
581	J044945.23+200152.9	none	12.64 \pm 0.03	11.45 \pm 0.02	8.86 \pm 0.03	6.95 \pm 0.09	galaxy: SED shape
582	J044948.14+205829.4	none	13.36 \pm 0.03	12.12 \pm 0.03	9.37 \pm 0.05	6.95 \pm 0.09	galaxy: SED shape
583	J044951.65+263945.9	HD283860	8.92 \pm 0.02	8.96 \pm 0.02	7.92 \pm 0.02	6.04 \pm 0.04	background/foreground star
584	J045004.20+260017.7	2MASX04500418+2600170	12.19 \pm 0.03	11.40 \pm 0.02	8.83 \pm 0.03	6.91 \pm 0.08	galaxy: extended in SDSS, SED shape
585	J045008.49+325611.2	none	11.70 \pm 0.03	10.55 \pm 0.02	7.82 \pm 0.02	5.36 \pm 0.03	galaxy: SED shape
586	J045010.13+211705.1	none	10.89 \pm 0.02	10.87 \pm 0.02	9.65 \pm 0.05	7.47 \pm 0.13	confused
587	J045017.96+292051.9	none	16.28 \pm 0.12	13.55 \pm 0.04	9.16 \pm 0.04	5.93 \pm 0.05	galaxy: SED shape
588	J045018.04+203636.4	none	13.42 \pm 0.03	12.43 \pm 0.03	9.67 \pm 0.05	7.45 \pm 0.13	galaxy: SED shape
589	J045026.58+300957.4	none	13.36 \pm 0.03	12.31 \pm 0.03	9.78 \pm 0.05	7.53 \pm 0.15	galaxy: SED shape
590	J045030.87+183447.6	none	13.96 \pm 0.03	13.04 \pm 0.03	9.85 \pm 0.05	7.61 \pm 0.14	galaxy: SED shape
591	J045032.73+181935.8	none	13.02 \pm 0.03	11.76 \pm 0.02	9.19 \pm 0.04	6.88 \pm 0.08	galaxy: SED shape
592	J045037.11+201059.2	none	13.61 \pm 0.03	12.36 \pm 0.03	9.72 \pm 0.05	7.27 \pm 0.14	galaxy: SED shape
593	J045048.00+301502.8	2MASX04504806+3015026	11.59 \pm 0.02	11.16 \pm 0.02	8.50 \pm 0.03	5.96 \pm 0.04	galaxy: extended in 2MASS, SED shape
594	J045102.89+175034.8	2MASX04510290+1750345	11.62 \pm 0.02	11.65 \pm 0.02	9.63 \pm 0.05	7.39 \pm 0.12	galaxy: extended in 2MASS, SED shape
595	J045119.74+231228.9	2MASX04511977+2312288	10.90 \pm 0.02	10.88 \pm 0.02	7.83 \pm 0.02	5.78 \pm 0.04	galaxy: extended in 2MASS, SED shape
596	J045123.89+261626.8	none	13.68 \pm 0.03	12.35 \pm 0.03	9.46 \pm 0.04	7.28 \pm 0.11	galaxy: extended in SDSS, SED shape
597	J045125.17+251304.7	none	13.10 \pm 0.03	11.99 \pm 0.03	8.95 \pm 0.03	6.47 \pm 0.06	galaxy: SED shape
598	J045127.50+255738.1	2MASX04512750+2557379	12.08 \pm 0.02	11.94 \pm 0.03	8.85 \pm 0.03	6.93 \pm 0.09	galaxy: extended in SDSS, SED shape
599	J045132.53+323957.2	none	15.25 \pm 0.05	14.01 \pm 0.05	9.87 \pm 0.05	6.76 \pm 0.08	galaxy: SED shape
600	J045138.04+205329.7	none	13.74 \pm 0.03	12.60 \pm 0.03	9.85 \pm 0.05	7.40 \pm 0.12	galaxy: SED shape

Table 2—Continued

line num.	catalog number	name	W1 (3.4 μ m) (mag)	W2 (4.6 μ m) (mag)	W3 (12 μ m) (mag)	W4 (22 μ m) (mag)	notes
601	J045138.88+241205.3	none	14.25 \pm 0.04	13.09 \pm 0.04	10.03 \pm 0.07	6.89 \pm 0.09	galaxy: extended in SDSS, SED shape
602	J045143.80+300241.2	none	13.77 \pm 0.03	12.48 \pm 0.03	9.70 \pm 0.05	7.04 \pm 0.10	galaxy: SED shape
603	J045148.41+274419.4	none	14.81 \pm 0.05	13.42 \pm 0.04	9.61 \pm 0.04	6.69 \pm 0.07	galaxy: SED shape
604	J045220.64+190246.0	none	13.58 \pm 0.03	12.67 \pm 0.03	9.65 \pm 0.05	7.37 \pm 0.11	galaxy resolved in WISE data
605	J045229.07+255509.4	none	13.63 \pm 0.03	12.16 \pm 0.03	8.16 \pm 0.02	4.98 \pm 0.04	galaxy: extended in SDSS, SED shape
606	J045230.53+170955.8	2MASX04523051+1709558	12.86 \pm 0.03	11.60 \pm 0.02	7.76 \pm 0.02	4.93 \pm 0.03	galaxy: extended in 2MASS, SED shape
607	J045237.11+175116.8	none	14.65 \pm 0.05	13.65 \pm 0.05	9.15 \pm 0.04	6.22 \pm 0.05	galaxy: SED shape
608	J045240.66+325128.8	2MASX04524072+3251288	12.50 \pm 0.03	12.43 \pm 0.03	9.81 \pm 0.05	7.00 \pm 0.09	galaxy: extended in 2MASS, SED shape
609	J045248.00+241114.9	2MASX04524799+2411151	12.06 \pm 0.02	11.82 \pm 0.02	8.15 \pm 0.02	6.49 \pm 0.06	galaxy: extended in SDSS, SED shape
610	J045301.06+301823.4	none	13.22 \pm 0.03	12.17 \pm 0.03	9.23 \pm 0.04	6.80 \pm 0.08	galaxy: SED shape
611	J045301.44+255349.8	none	13.70 \pm 0.03	12.67 \pm 0.03	9.77 \pm 0.05	7.30 \pm 0.14	galaxy: extended in SDSS, SED shape
612	J045306.07+305918.2	2MASX04530607+3059174	14.31 \pm 0.04	12.48 \pm 0.03	8.09 \pm 0.03	4.92 \pm 0.03	galaxy: extended in 2MASS, SED shape
613	J045319.85+191528.4	none	13.30 \pm 0.03	12.34 \pm 0.03	9.51 \pm 0.04	7.12 \pm 0.09	galaxy: SED shape
614	J045325.80+301934.6	none	14.06 \pm 0.03	12.91 \pm 0.03	9.73 \pm 0.05	6.77 \pm 0.07	galaxy: SED shape
615	J045344.81+222120.3	2MASX04534476+2221207	13.31 \pm 0.03	13.25 \pm 0.04	9.58 \pm 0.05	7.54 \pm 0.15	galaxy: extended in 2MASS, SED shape
616	J045348.45+210334.8	none	13.61 \pm 0.03	12.73 \pm 0.03	9.74 \pm 0.05	7.19 \pm 0.11	galaxy: SED shape
617	J045350.43+224148.2	2MASX04535043+2241477	12.08 \pm 0.03	11.87 \pm 0.02	7.88 \pm 0.03	6.10 \pm 0.05	galaxy: extended in 2MASS, SED shape
618	J045405.47+183223.5	2MASX04540551+1832231	13.64 \pm 0.03	13.02 \pm 0.03	9.99 \pm 0.05	7.13 \pm 0.10	galaxy: extended in 2MASS, SED shape
619	J045405.90+220937.4	2MASX04540593+2209371	10.39 \pm 0.03	10.46 \pm 0.02	8.24 \pm 0.02	6.58 \pm 0.06	galaxy: extended in 2MASS, SED shape
620	J045411.95+214016.6	none	13.42 \pm 0.03	12.28 \pm 0.03	9.26 \pm 0.04	6.78 \pm 0.08	galaxy: SED shape
621	J045421.39+263055.1	none	15.02 \pm 0.05	13.26 \pm 0.04	9.73 \pm 0.05	6.99 \pm 0.09	galaxy: SED shape
622	J045429.42+280135.6	none	13.59 \pm 0.03	12.06 \pm 0.02	8.71 \pm 0.03	6.52 \pm 0.06	galaxy: SED shape
623	J045442.92+185350.6	2MASX04544296+1853509	13.75 \pm 0.03	12.95 \pm 0.03	9.53 \pm 0.04	6.80 \pm 0.08	galaxy: extended in 2MASS, SED shape
624	J045445.21+244938.2	none	13.69 \pm 0.03	12.53 \pm 0.03	9.85 \pm 0.06	7.34 \pm 0.12	galaxy: SED shape
625	J045516.42+274304.8	2MASX04551645+2743044	12.02 \pm 0.02	11.94 \pm 0.03	8.31 \pm 0.03	6.56 \pm 0.06	galaxy: extended in 2MASS, SED shape
626	J045527.37+244403.7	none	13.03 \pm 0.03	11.97 \pm 0.02	9.48 \pm 0.05	7.33 \pm 0.12	galaxy: SED shape
627	J045538.21+212031.3	none	13.74 \pm 0.03	12.56 \pm 0.03	9.57 \pm 0.05	7.28 \pm 0.12	galaxy: SED shape
628	J045543.30+252804.6	2MASX04554328+2528043	11.77 \pm 0.02	11.66 \pm 0.02	8.71 \pm 0.03	7.21 \pm 0.11	galaxy: extended in SDSS, SED shape
629	J045548.22+302016.2	HD31305	6.61 \pm 0.03	6.38 \pm 0.02	5.13 \pm 0.02	3.61 \pm 0.03	background/foreground star
630	J045549.03+290814.1	none	15.19 \pm 0.05	13.64 \pm 0.04	9.94 \pm 0.05	6.82 \pm 0.08	galaxy: SED shape
631	J045604.89+255242.6	none	13.45 \pm 0.03	12.05 \pm 0.03	9.22 \pm 0.04	7.08 \pm 0.10	galaxy: SED shape
632	J045605.60+312713.6	none	13.70 \pm 0.03	12.52 \pm 0.03	9.21 \pm 0.04	6.67 \pm 0.08	galaxy: SED shape
633	J045611.55+305849.2	2MASX04561153+3058488	11.97 \pm 0.02	11.88 \pm 0.02	8.60 \pm 0.03	6.89 \pm 0.08	galaxy: extended in 2MASS, SED shape
634	J045613.34+270529.7	2MASX04561337+2705306	11.76 \pm 0.02	11.50 \pm 0.02	7.27 \pm 0.02	4.73 \pm 0.02	galaxy: extended in 2MASS, SED shape
635	J045613.94+300259.2	none	12.34 \pm 0.02	12.24 \pm 0.03	9.16 \pm 0.04	7.16 \pm 0.11	galaxy: SED shape
636	J045614.88+300308.5	UGC3205	10.74 \pm 0.02	10.79 \pm 0.02	9.37 \pm 0.04	7.32 \pm 0.11	known galaxy
637	J045615.71+300318.9	none	12.17 \pm 0.03	12.11 \pm 0.03	9.30 \pm 0.04	7.47 \pm 0.14	galaxy: SED shape
638	J045617.36+270220.7	none	13.82 \pm 0.03	12.69 \pm 0.03	9.79 \pm 0.05	7.49 \pm 0.15	galaxy: SED shape
639	J045628.66+220032.9	2MASX04562867+2200320	11.85 \pm 0.03	11.75 \pm 0.02	7.78 \pm 0.02	6.07 \pm 0.05	galaxy: extended in 2MASS, SED shape
640	J045648.09+312906.6	none	15.06 \pm 0.05	13.16 \pm 0.04	9.60 \pm 0.05	7.66 \pm 0.15	galaxy: SED shape
641	J045653.69+292332.0	none	11.89 \pm 0.03	11.51 \pm 0.02	9.39 \pm 0.04	7.06 \pm 0.09	galaxy: SED shape
642	J045656.32+230808.3	none	13.85 \pm 0.04	12.40 \pm 0.03	9.60 \pm 0.05	7.46 \pm 0.12	galaxy: SED shape
643	J045701.12+265546.0	2MASX04570114+2655455	12.11 \pm 0.02	11.60 \pm 0.02	8.64 \pm 0.03	6.43 \pm 0.07	galaxy: extended in 2MASS, SED shape
644	J045706.69+245833.1	none	13.96 \pm 0.02	12.69 \pm 0.01	9.58 \pm 0.04	6.89 \pm 0.07	galaxy: SED shape
645	J045721.63+240237.4	none	11.43 \pm 0.02	11.43 \pm 0.02	8.73 \pm 0.03	6.96 \pm 0.09	galaxy: extended in SDSS, SED shape
646	J045730.97+224355.7	2MASX04573098+2243563	12.27 \pm 0.03	12.26 \pm 0.03	9.07 \pm 0.03	7.28 \pm 0.11	galaxy: extended in SDSS, SED shape
647	J045748.97+233351.2	2MFGC4064	11.82 \pm 0.02	11.62 \pm 0.02	8.26 \pm 0.03	6.31 \pm 0.05	known galaxy
648	J045810.96+272617.3	none	13.88 \pm 0.04	12.99 \pm 0.03	9.77 \pm 0.05	6.80 \pm 0.07	galaxy: SED shape
649	J045843.66+311144.3	2MASX04584367+3111445	13.26 \pm 0.03	12.36 \pm 0.03	9.70 \pm 0.05	6.80 \pm 0.09	galaxy: extended in 2MASS, SED shape
650	J045857.33+284254.9	none	11.99 \pm 0.03	11.78 \pm 0.02	10.07 \pm 0.06	7.63 \pm 0.14	confused
651	J045858.35+313045.2	none	14.84 \pm 0.05	13.78 \pm 0.05	9.75 \pm 0.05	6.42 \pm 0.05	galaxy: SED shape
652	J045900.82+210335.7	none	13.87 \pm 0.03	12.50 \pm 0.03	9.37 \pm 0.04	6.80 \pm 0.07	galaxy: SED shape
653	J045910.18+262621.8	none	13.74 \pm 0.03	12.57 \pm 0.03	9.65 \pm 0.05	7.02 \pm 0.10	galaxy: SED shape
654	J045916.58+284046.7	none	12.58 \pm 0.03	11.89 \pm 0.02	8.58 \pm 0.03	6.17 \pm 0.05	galaxy: SED shape
655	J045932.77+310634.7	none	12.48 \pm 0.03	12.30 \pm 0.03	10.05 \pm 0.06	7.51 \pm 0.13	galaxy: SED shape
656	J045945.79+263434.7	none	13.75 \pm 0.03	12.65 \pm 0.03	9.15 \pm 0.04	6.43 \pm 0.06	galaxy: SED shape
657	J045956.08+270602.1	2MASX04595608+2706024	10.35 \pm 0.02	9.06 \pm 0.02	5.81 \pm 0.02	3.23 \pm 0.02	galaxy: extended in 2MASS, SED shape
658	J050005.24+252500.2	2MASSJ05000523+2525003	8.11 \pm 0.03	7.30 \pm 0.02	5.06 \pm 0.02	3.89 \pm 0.02	background/foreground star
659	J050047.75+210104.5	none	13.99 \pm 0.03	12.90 \pm 0.03	9.81 \pm 0.05	7.05 \pm 0.10	galaxy: SED shape
660	J050051.30+245328.5	none	13.49 \pm 0.03	12.35 \pm 0.03	8.68 \pm 0.03	6.19 \pm 0.05	galaxy: SED shape

Table 2—Continued

line num.	catalog number	name	W1 (3.4 μ m) (mag)	W2 (4.6 μ m) (mag)	W3 (12 μ m) (mag)	W4 (22 μ m) (mag)	notes
661	J050114.95+240503.1	none	13.08 \pm 0.03	12.13 \pm 0.03	9.55 \pm 0.05	6.48 \pm 0.07	galaxy: SED shape
662	J050120.28+315652.3	none	13.31 \pm 0.03	11.96 \pm 0.03	9.08 \pm 0.03	6.74 \pm 0.07	galaxy: SED shape
663	J050151.91+251459.8	2MASX05015188+2515007	13.78 \pm 0.03	13.03 \pm 0.04	9.71 \pm 0.05	7.14 \pm 0.11	galaxy: extended in SDSS, SED shape
664	J050152.69+230810.6	2MASX05015273+2308109	11.98 \pm 0.02	11.83 \pm 0.02	7.98 \pm 0.02	6.02 \pm 0.04	galaxy: extended in 2MASS, SED shape
665	J050204.98+264651.3	none	13.95 \pm 0.03	12.43 \pm 0.03	9.33 \pm 0.04	7.39 \pm 0.14	galaxy: SED shape
666	J050220.53+295148.9	2MASX05022052+2951496	13.02 \pm 0.03	12.23 \pm 0.03	8.89 \pm 0.03	6.07 \pm 0.04	galaxy: extended in 2MASS, SED shape
667	J050241.29+301109.8	2MASX05024129+3011097	12.09 \pm 0.03	11.78 \pm 0.03	7.72 \pm 0.02	5.50 \pm 0.04	galaxy: extended in 2MASS, SED shape
668	J050258.22+225951.8	2MASX05025822+2259520	9.38 \pm 0.02	8.28 \pm 0.02	5.12 \pm 0.02	2.61 \pm 0.02	galaxy: extended in 2MASS, SED shape
669	J050258.47+251625.1	3C133	13.38 \pm 0.03	12.30 \pm 0.03	9.36 \pm 0.04	6.84 \pm 0.08	known galaxy
670	J050309.52+305453.8	none	12.07 \pm 0.02	11.98 \pm 0.03	8.75 \pm 0.03	6.70 \pm 0.07	galaxy: SED shape
671	J050313.05+283524.8	none	12.60 \pm 0.03	11.90 \pm 0.03	9.81 \pm 0.05	7.48 \pm 0.13	galaxy: SED shape
672	J050317.83+295910.3	none	13.54 \pm 0.03	12.13 \pm 0.02	9.31 \pm 0.04	6.86 \pm 0.09	galaxy: SED shape
673	J050336.36+313810.7	none	13.81 \pm 0.04	12.47 \pm 0.03	9.43 \pm 0.04	7.12 \pm 0.10	galaxy: SED shape
674	J050343.07+263004.1	none	13.97 \pm 0.03	12.59 \pm 0.03	9.60 \pm 0.05	7.23 \pm 0.11	galaxy: SED shape
675	J050352.06+204807.0	none	13.39 \pm 0.03	12.23 \pm 0.03	9.63 \pm 0.05	7.38 \pm 0.13	galaxy: SED shape
676	J050403.96+302221.7	none	12.59 \pm 0.03	11.52 \pm 0.02	8.83 \pm 0.03	6.71 \pm 0.07	galaxy: SED shape
677	J050408.50+314033.7	2MASX05040845+3140333	11.52 \pm 0.02	11.56 \pm 0.02	9.59 \pm 0.05	7.26 \pm 0.12	galaxy: extended in 2MASS, SED shape
678	J050413.77+311109.6	2MASX05041379+3111103	12.74 \pm 0.03	12.03 \pm 0.03	8.91 \pm 0.03	6.73 \pm 0.07	galaxy: extended in 2MASS, SED shape
679	J050415.09+225226.4	none	13.99 \pm 0.03	12.61 \pm 0.03	9.62 \pm 0.04	7.18 \pm 0.09	galaxy: SED shape
680	J050415.51+270219.6	none	13.35 \pm 0.03	11.87 \pm 0.03	8.47 \pm 0.03	6.15 \pm 0.06	galaxy: SED shape
681	J050422.45+233531.3	2MASX05042246+2335316	11.98 \pm 0.02	11.96 \pm 0.03	8.34 \pm 0.03	6.15 \pm 0.06	galaxy: extended in 2MASS, SED shape
682	J050436.41+271638.2	none	12.78 \pm 0.03	11.65 \pm 0.02	8.93 \pm 0.03	6.68 \pm 0.07	galaxy: SED shape
683	J050441.85+232836.1	2MASX05044187+2328364	10.45 \pm 0.02	10.28 \pm 0.02	6.83 \pm 0.02	5.24 \pm 0.03	galaxy: extended in 2MASS, SED shape
684	J050442.00+301214.1	2MASX05044196+3012146	13.47 \pm 0.03	12.66 \pm 0.03	9.57 \pm 0.05	6.82 \pm 0.10	galaxy: extended in 2MASS, SED shape
685	J050442.61+294209.3	2MASX05044261+2942087	12.90 \pm 0.03	11.82 \pm 0.02	8.82 \pm 0.03	6.19 \pm 0.05	galaxy: extended in 2MASS, SED shape
686	J050445.38+231438.8	none	16.42 \pm 0.13	14.08 \pm 0.05	9.76 \pm 0.05	7.47 \pm 0.12	galaxy: SED shape
687	J050455.48+242308.0	none	11.56 \pm 0.02	11.48 \pm 0.02	8.42 \pm 0.03	6.79 \pm 0.08	galaxy: SED shape
688	J050500.76+271726.8	2MASX05050082+2717264	11.74 \pm 0.02	11.53 \pm 0.02	7.93 \pm 0.02	5.66 \pm 0.04	galaxy: extended in 2MASS, SED shape
689	J050509.50+295814.5	2MASX05050948+2958146	12.49 \pm 0.03	11.63 \pm 0.03	7.91 \pm 0.02	5.30 \pm 0.04	galaxy: extended in 2MASS, SED shape
690	J050513.44+311549.5	2MASX05051346+3115496	12.75 \pm 0.03	11.67 \pm 0.02	8.15 \pm 0.02	5.47 \pm 0.04	galaxy: extended in 2MASS, SED shape
691	J050523.91+274152.9	2MASX05052389+2741534	12.03 \pm 0.02	11.84 \pm 0.02	7.77 \pm 0.02	5.88 \pm 0.04	galaxy: extended in 2MASS, SED shape
692	J050538.89+230354.1	none	11.60 \pm 0.03	11.38 \pm 0.03	10.72 \pm 0.10	7.43 \pm 0.13	confused
693	J050542.18+221229.4	none	14.20 \pm 0.03	12.61 \pm 0.03	8.73 \pm 0.03	6.54 \pm 0.07	galaxy: SED shape
694	J050546.83+324209.3	none	13.79 \pm 0.03	12.30 \pm 0.03	9.56 \pm 0.05	7.43 \pm 0.14	galaxy: SED shape
695	J050553.63+213937.8	2MASX05055358+2139382	10.71 \pm 0.02	10.44 \pm 0.02	6.24 \pm 0.02	4.31 \pm 0.02	galaxy: extended in 2MASS, SED shape
696	J050558.58+241343.8	2MASX05055854+2413437	12.00 \pm 0.02	11.73 \pm 0.02	7.44 \pm 0.02	5.42 \pm 0.04	galaxy: extended in 2MASS, SED shape
697	J050601.69+314037.8	none	13.32 \pm 0.03	12.25 \pm 0.03	8.95 \pm 0.03	6.50 \pm 0.06	galaxy: SED shape
698	J050606.77+282319.1	none	13.17 \pm 0.03	12.04 \pm 0.03	9.12 \pm 0.04	6.91 \pm 0.08	galaxy: SED shape
699	J050619.25+292717.5	none	13.91 \pm 0.05	12.64 \pm 0.03	9.77 \pm 0.05	7.25 \pm 0.10	galaxy: SED shape
700	J050626.57+303147.5	2MASX05062657+3031474	11.87 \pm 0.02	11.77 \pm 0.03	8.38 \pm 0.03	5.48 \pm 0.03	galaxy: extended in 2MASS, SED shape
701	J050627.67+280517.2	2MASXJ05062761+2805178	11.30 \pm 0.02	11.05 \pm 0.02	6.57 \pm 0.02	4.64 \pm 0.03	known galaxy
702	J050635.19+292120.2	2MASX05063519+2921202	13.22 \pm 0.03	12.79 \pm 0.03	10.17 \pm 0.07	7.65 \pm 0.15	galaxy: extended in 2MASS, SED shape
703	J050649.72+305616.5	none	14.32 \pm 0.04	13.60 \pm 0.05	9.13 \pm 0.04	6.38 \pm 0.05	confused
704	J050659.06+220505.5	none	12.49 \pm 0.03	12.19 \pm 0.03	10.18 \pm 0.07	7.18 \pm 0.10	galaxy: SED shape
705	J050707.69+304915.2	none	11.97 \pm 0.03	11.97 \pm 0.03	10.59 \pm 0.13	6.00 \pm 0.12	confused
706	J050710.92+260212.2	none	13.61 \pm 0.04	12.55 \pm 0.03	9.90 \pm 0.06	7.41 \pm 0.14	galaxy: SED shape
707	J050714.95+302336.4	none	13.44 \pm 0.03	12.14 \pm 0.03	9.23 \pm 0.04	7.08 \pm 0.10	galaxy: SED shape
708	J050716.75+305758.3	none	14.35 \pm 0.04	13.14 \pm 0.04	9.34 \pm 0.04	6.46 \pm 0.06	galaxy: SED shape
709	J050727.31+253049.6	2MASX05072732+2530498	12.30 \pm 0.02	11.87 \pm 0.03	7.90 \pm 0.02	5.26 \pm 0.03	galaxy: extended in SDSS, SED shape
710	J050728.03+294313.4	none	13.84 \pm 0.04	12.52 \pm 0.03	9.38 \pm 0.04	6.99 \pm 0.08	galaxy: SED shape
711	J050744.88+281522.9	none	13.85 \pm 0.04	13.02 \pm 0.04	10.16 \pm 0.07	7.35 \pm 0.12	galaxy: SED shape
712	J050747.14+290916.4	2MASX05074714+2909162	13.15 \pm 0.03	13.09 \pm 0.03	9.94 \pm 0.06	7.57 \pm 0.15	galaxy: extended in 2MASS, SED shape
713	J050757.01+241841.6	none	13.51 \pm 0.03	11.95 \pm 0.03	8.84 \pm 0.03	6.67 \pm 0.06	galaxy: SED shape
714	J050806.79+213626.6	none	12.60 \pm 0.03	11.53 \pm 0.02	8.79 \pm 0.03	6.32 \pm 0.05	galaxy: SED shape
715	J050807.09+242712.3	none	10.38 \pm 0.03	10.24 \pm 0.02	9.51 \pm 0.04	5.70 \pm 0.04	confused
716	J050810.56+204114.3	2MASX05081052+2041146	12.41 \pm 0.03	12.32 \pm 0.03	9.19 \pm 0.04	7.65 \pm 0.14	galaxy: extended in 2MASS, SED shape
717	J050818.75+281358.1	none	13.88 \pm 0.03	12.60 \pm 0.03	9.94 \pm 0.06	7.60 \pm 0.14	galaxy: SED shape
718	J050826.39+291746.4	4C29.15	13.34 \pm 0.03	12.06 \pm 0.03	9.38 \pm 0.04	7.29 \pm 0.13	known galaxy
719	J050855.13+211302.2	none	11.67 \pm 0.02	10.63 \pm 0.02	7.84 \pm 0.02	5.70 \pm 0.04	galaxy: SED shape
720	J050915.39+304511.6	none	13.47 \pm 0.03	12.15 \pm 0.03	9.29 \pm 0.04	7.11 \pm 0.09	galaxy: SED shape

Table 2—Continued

line num.	catalog number	name	W1 (3.4 μ m) (mag)	W2 (4.6 μ m) (mag)	W3 (12 μ m) (mag)	W4 (22 μ m) (mag)	notes
721	J050922.63+270412.9	none	13.78 \pm 0.03	12.71 \pm 0.03	9.47 \pm 0.05	6.65 \pm 0.08	galaxy: SED shape
722	J050926.03+225758.6	none	13.51 \pm 0.03	13.49 \pm 0.04	11.01 \pm 0.12	7.72 \pm 0.15	confused
723	J050931.02+230514.6	2MASX05093102+2305145	11.16 \pm 0.02	10.44 \pm 0.02	7.94 \pm 0.02	5.73 \pm 0.04	galaxy: extended in 2MASS, SED shape
724	J050933.82+224028.6	none	13.96 \pm 0.04	12.49 \pm 0.03	9.23 \pm 0.04	7.11 \pm 0.09	galaxy: SED shape

Table 3. Multiband measurements of WISE-identified new YSO candidates in Taurus region

line num.	catalog number	name	W1 (3.4 μ m) (mag)	W2 (4.6 μ m) (mag)	W3 (12 μ m) (mag)	W4 (22 μ m) (mag)	notes
1	J035323.82+271838.3	none	11.29 \pm 0.03	10.58 \pm 0.02	8.66 \pm 0.03	6.75 \pm 0.08	within Pleiades tidal radius (sec. 4.1).
2	J035412.25+312034.0	none	12.10 \pm 0.03	11.76 \pm 0.02	9.69 \pm 0.05	7.64 \pm 0.14	
3	J035454.27+295944.0	none	8.04 \pm 0.02	7.34 \pm 0.02	5.31 \pm 0.02	4.05 \pm 0.02	
4	J035519.09+233501.8	none	13.60 \pm 0.03	12.79 \pm 0.03	9.55 \pm 0.05	6.76 \pm 0.07	within Pleiades tidal radius (sec. 4.1).
5	J035535.05+291319.3	none	13.86 \pm 0.03	13.06 \pm 0.03	10.19 \pm 0.06	7.43 \pm 0.13	within Pleiades tidal radius (sec. 4.1).
6	J035919.63+310730.1	none	13.56 \pm 0.03	12.39 \pm 0.03	9.08 \pm 0.03	6.90 \pm 0.08	
7	J035935.02+315409.6	2MASX03593501+3154090	13.55 \pm 0.03	13.12 \pm 0.03	8.40 \pm 0.03	4.91 \pm 0.03	
8	J035958.81+312901.1	HD281395	8.95 \pm 0.02	8.95 \pm 0.02	8.69 \pm 0.03	6.25 \pm 0.05	excess just at 22 (sec. 4.6).
9	J040056.13+314301.3	none	7.63 \pm 0.03	7.14 \pm 0.02	5.30 \pm 0.02	2.05 \pm 0.02	
10	J040159.15+321941.2	HD281479	9.09 \pm 0.02	9.09 \pm 0.02	8.24 \pm 0.02	6.20 \pm 0.05	excess just at 22 (sec. 4.6).
11	J040204.41+251210.3	none	13.78 \pm 0.03	13.04 \pm 0.03	10.20 \pm 0.07	7.54 \pm 0.13	within Pleiades tidal radius (sec. 4.1). good <i>JHK</i> (sec. 4.4).
12	J040226.63+314409.0	none	11.98 \pm 0.02	11.46 \pm 0.02	9.45 \pm 0.04	7.21 \pm 0.09	
13	J040259.96+315703.9	none	9.59 \pm 0.03	9.33 \pm 0.02	8.44 \pm 0.03	5.26 \pm 0.03	
14	J040403.90+320116.8	none	13.16 \pm 0.03	12.63 \pm 0.03	10.18 \pm 0.07	7.43 \pm 0.14	
15	J040407.21+315914.5	none	12.23 \pm 0.03	11.99 \pm 0.02	10.13 \pm 0.06	7.54 \pm 0.14	
16	J040559.61+295638.2	none	7.73 \pm 0.03	7.16 \pm 0.02	5.22 \pm 0.02	1.93 \pm 0.02	
17	J040612.75+264308.0	none	14.31 \pm 0.03	13.10 \pm 0.03	9.39 \pm 0.04	6.66 \pm 0.07	within Pleiades tidal radius (sec. 4.1).
18	J040636.44+251019.1	none	14.48 \pm 0.04	13.12 \pm 0.03	9.34 \pm 0.04	6.34 \pm 0.06	within Pleiades tidal radius (sec. 4.1).
19	J040644.43+254018.1	none	11.42 \pm 0.03	11.03 \pm 0.02	9.25 \pm 0.04	7.49 \pm 0.14	within Pleiades tidal radius (sec. 4.1).
20	J040651.36+254128.3	V1195Tau	7.53 \pm 0.03	7.33 \pm 0.02	6.07 \pm 0.02	4.56 \pm 0.02	within Pleiades tidal radius (sec. 4.1). excess just at 22 (sec. 4.6).
21	J040716.73+240257.6	none	12.96 \pm 0.03	11.77 \pm 0.02	9.18 \pm 0.04	6.91 \pm 0.09	within Pleiades tidal radius (sec. 4.1).
22	J040805.16+300627.6	none	13.51 \pm 0.03	12.42 \pm 0.03	9.69 \pm 0.05	7.34 \pm 0.12	good <i>JHK</i> (sec. 4.4).
23	J040809.49+222434.8	none	13.63 \pm 0.03	12.11 \pm 0.03	9.23 \pm 0.04	7.24 \pm 0.12	within Pleiades tidal radius (sec. 4.1).
24	J040913.79+313632.5	none	12.15 \pm 0.02	11.74 \pm 0.02	10.02 \pm 0.06	7.54 \pm 0.14	
25	J041025.61+315150.7	HD281664	9.88 \pm 0.03	9.86 \pm 0.03	9.29 \pm 0.04	7.11 \pm 0.09	excess just at 22 (sec. 4.6).
26	J041130.69+295628.3	none	12.93 \pm 0.03	11.46 \pm 0.02	8.47 \pm 0.03	6.05 \pm 0.05	
27	J041141.34+261341.3	none	13.61 \pm 0.03	12.36 \pm 0.03	9.69 \pm 0.05	7.34 \pm 0.12	within Pleiades tidal radius (sec. 4.1). iffy <i>r</i> , <i>z</i> (sec. 4.5).
28	J041240.69+243815.6	none	9.64 \pm 0.02	9.24 \pm 0.02	6.87 \pm 0.02	4.59 \pm 0.03	within Pleiades tidal radius (sec. 4.1). good <i>r</i> , <i>z</i> (sec. 4.5).
29	J041320.01+311047.1	HD281789	6.93 \pm 0.03	6.38 \pm 0.02	2.99 \pm 0.02	0.61 \pm 0.02	
30	J041419.20+220138.0	none	13.15 \pm 0.03	12.22 \pm 0.03	9.14 \pm 0.04	6.72 \pm 0.07	good <i>JHK</i> (sec. 4.4).
31	J041551.98+315514.0	none	12.93 \pm 0.03	12.55 \pm 0.03	10.28 \pm 0.08	7.24 \pm 0.10	(SDSS spectrum: STAR -M5) good <i>r</i> , <i>z</i> (sec. 4.5).
32	J041734.21+360814.8	none	12.31 \pm 0.03	11.97 \pm 0.03	8.45 \pm 0.03	5.55 \pm 0.04	
33	J041752.27+360720.2	none	11.46 \pm 0.03	11.45 \pm 0.03	9.83 \pm 0.05	7.67 \pm 0.15	excess just at 22 (sec. 4.6).
34	J041831.61+352732.7	none	11.82 \pm 0.02	9.47 \pm 0.02	6.72 \pm 0.02	3.79 \pm 0.02	iffy <i>r</i> , <i>z</i> (sec. 4.5).
35	J041946.18+194539.8	HD284346	8.70 \pm 0.02	8.72 \pm 0.02	8.49 \pm 0.03	5.84 \pm 0.04	excess just at 22 (sec. 4.6).
36	J042118.39+364820.5	none	14.13 \pm 0.04	12.65 \pm 0.03	8.86 \pm 0.03	6.24 \pm 0.06	
37	J042146.44+240147.1	none	14.52 \pm 0.04	13.16 \pm 0.04	9.68 \pm 0.05	6.92 \pm 0.09	
38	J042213.75+152529.9	none	6.94 \pm 0.03	6.39 \pm 0.02	4.99 \pm 0.02	1.93 \pm 0.01	$A_V > 2$ (sec. 4.2).
39	J042220.80+170812.0	none	14.05 \pm 0.03	12.61 \pm 0.03	9.13 \pm 0.03	7.06 \pm 0.09	iffy <i>r</i> , <i>z</i> (sec. 4.5).
40	J042224.69+333459.3	none	11.43 \pm 0.02	11.45 \pm 0.02	8.84 \pm 0.03	7.16 \pm 0.10	
41	J042350.39+164035.1	none	14.37 \pm 0.04	13.04 \pm 0.04	9.46 \pm 0.04	6.88 \pm 0.08	
42	J042541.31+353718.8	none	8.87 \pm 0.03	8.38 \pm 0.02	7.27 \pm 0.02	3.81 \pm 0.03	
43	J042604.39+342435.7	none	10.77 \pm 0.02	10.35 \pm 0.02	8.92 \pm 0.03	6.49 \pm 0.06	
44	J042623.36+213508.1	none	13.77 \pm 0.03	13.02 \pm 0.05	10.03 \pm 0.09	6.65 \pm 0.11	
45	J042625.87+351507.6	none	10.44 \pm 0.03	9.56 \pm 0.02	7.36 \pm 0.02	5.53 \pm 0.04	good <i>r</i> , <i>z</i> (sec. 4.5).
46	J042659.19+183548.7	none	12.98 \pm 0.03	11.81 \pm 0.02	8.57 \pm 0.03	5.77 \pm 0.04	iffy <i>r</i> , <i>z</i> (sec. 4.5).
47	J042818.51+303605.3	none	14.40 \pm 0.04	13.62 \pm 0.05	9.20 \pm 0.04	7.10 \pm 0.10	
48	J042850.54+184436.1	none	9.79 \pm 0.03	9.42 \pm 0.03	7.19 \pm 0.02	5.09 \pm 0.04	$A_V > 2$ (sec. 4.2).
49	J042923.42+245314.8	none	11.94 \pm 0.03	11.68 \pm 0.03	9.22 \pm 0.04	6.97 \pm 0.08	
50	J042954.77+291228.5	none	10.61 \pm 0.02	10.56 \pm 0.02	9.66 \pm 0.05	6.74 \pm 0.08	excess just at 22 (sec. 4.6).
51	J043118.56+324237.8	none	13.81 \pm 0.03	13.03 \pm 0.04	9.92 \pm 0.06	7.43 \pm 0.13	
52	J043131.61+293819.0	none	13.73 \pm 0.03	12.96 \pm 0.03	9.96 \pm 0.06	7.17 \pm 0.09	
53	J043229.33+281434.9	none	13.91 \pm 0.03	13.01 \pm 0.04	9.50 \pm 0.04	6.74 \pm 0.08	
54	J043326.74+204758.7	none	12.76 \pm 0.03	11.56 \pm 0.03	9.06 \pm 0.04	6.91 \pm 0.08	iffy <i>r</i> , <i>z</i> (sec. 4.5).
55	J043327.90+175843.8	none	10.05 \pm 0.02	8.88 \pm 0.02	6.53 \pm 0.02	4.07 \pm 0.03	good <i>JHK</i> (sec. 4.4).
56	J043616.13+322119.4	none	11.64 \pm 0.02	11.51 \pm 0.02	9.71 \pm 0.05	6.15 \pm 0.05	
57	J043714.47+323011.7	none	14.28 \pm 0.04	13.63 \pm 0.05	9.10 \pm 0.03	6.05 \pm 0.05	
58	J043720.50+203024.4	none	11.69 \pm 0.03	11.64 \pm 0.02	9.45 \pm 0.04	6.95 \pm 0.08	
59	J043741.83+282112.6	none	14.26 \pm 0.03	13.20 \pm 0.03	9.37 \pm 0.04	6.54 \pm 0.06	
60	J043837.06+183934.2	none	14.05 \pm 0.03	12.91 \pm 0.03	9.73 \pm 0.05	6.53 \pm 0.06	

Table 3—Continued

line num.	catalog number	name	W1 (3.4 μ m) (mag)	W2 (4.6 μ m) (mag)	W3 (12 μ m) (mag)	W4 (22 μ m) (mag)	notes
61	J043845.02+173743.1	none	10.30 \pm 0.02	9.88 \pm 0.02	8.07 \pm 0.02	6.02 \pm 0.05	
62	J043847.26+173725.9	none	11.39 \pm 0.02	10.90 \pm 0.02	9.04 \pm 0.03	7.05 \pm 0.09	
63	J044118.60+311544.2	none	12.27 \pm 0.03	11.41 \pm 0.03	8.55 \pm 0.03	6.75 \pm 0.08	
64	J044257.69+312822.6	none	12.67 \pm 0.03	11.39 \pm 0.02	8.18 \pm 0.02	5.98 \pm 0.05	
65	J044305.62+291737.6	none	13.66 \pm 0.03	13.18 \pm 0.03	10.98 \pm 0.12	7.38 \pm 0.12	
66	J044428.98+201537.5	none	13.16 \pm 0.03	12.62 \pm 0.03	7.96 \pm 0.02	4.89 \pm 0.03	iffy r, z (sec. 4.5).
67	J044512.68+194501.1	none	13.54 \pm 0.03	12.51 \pm 0.03	9.30 \pm 0.04	6.94 \pm 0.08	good JHK (sec. 4.4).
68	J044717.49+193149.1	none	14.11 \pm 0.03	12.99 \pm 0.03	9.65 \pm 0.05	6.80 \pm 0.07	
69	J044719.33+325449.8	none	13.58 \pm 0.03	12.35 \pm 0.03	9.33 \pm 0.04	6.72 \pm 0.07	good JHK (sec. 4.4).
70	J044746.77+305635.8	2MASX04474674+3056355	11.53 \pm 0.03	11.06 \pm 0.03	9.22 \pm 0.04	7.06 \pm 0.10	
71	J044801.88+294902.1	2MASX04480189+2949023	13.49 \pm 0.03	12.69 \pm 0.03	9.62 \pm 0.05	7.13 \pm 0.10	good JHK (sec. 4.4).
72	J044813.48+292453.5	none	8.44 \pm 0.02	7.74 \pm 0.02	5.33 \pm 0.02	3.53 \pm 0.02	good JHK (sec. 4.4).
73	J044837.31+304145.1	none	12.29 \pm 0.03	12.28 \pm 0.03	10.07 \pm 0.06	7.16 \pm 0.09	
74	J045122.95+300206.8	none	11.98 \pm 0.02	11.78 \pm 0.02	9.03 \pm 0.03	6.91 \pm 0.09	
75	J045141.49+305519.5	2MASX04514147+3055196	12.36 \pm 0.02	11.73 \pm 0.02	7.90 \pm 0.02	5.20 \pm 0.04	$A_V > 2$ (sec. 4.2).
76	J045141.56+292918.9	none	14.58 \pm 0.04	13.23 \pm 0.04	9.60 \pm 0.05	6.82 \pm 0.08	
77	J045352.77+222813.7	none	12.07 \pm 0.03	10.97 \pm 0.02	8.07 \pm 0.03	5.67 \pm 0.04	good JHK (sec. 4.4).
78	J045400.09+254219.2	none	13.96 \pm 0.03	13.22 \pm 0.03	9.94 \pm 0.06	7.04 \pm 0.09	
79	J045522.17+250923.2	none	13.43 \pm 0.03	12.25 \pm 0.03	9.02 \pm 0.03	6.45 \pm 0.06	iffy r, z (sec. 4.5).
80	J045737.44+232513.9	none	10.99 \pm 0.02	10.98 \pm 0.02	8.71 \pm 0.03	5.89 \pm 0.04	
81	J045808.02+251852.6	none	10.54 \pm 0.02	10.59 \pm 0.02	9.88 \pm 0.06	7.40 \pm 0.12	good r, z (sec. 4.5). excess just at 22 (sec. 4.6).
82	J045913.28+320201.3	none	11.99 \pm 0.02	10.83 \pm 0.02	8.03 \pm 0.02	5.47 \pm 0.04	good JHK (sec. 4.4).
83	J045943.63+252647.2	none	14.58 \pm 0.04	12.99 \pm 0.03	9.36 \pm 0.04	6.93 \pm 0.09	iffy r, z (sec. 4.5).
84	J050213.63+301014.2	none	13.63 \pm 0.03	12.38 \pm 0.03	9.47 \pm 0.04	7.19 \pm 0.10	
85	J050234.82+274549.6	none	10.77 \pm 0.02	10.36 \pm 0.02	7.57 \pm 0.02	5.37 \pm 0.04	
86	J050239.85+245933.5	none	10.31 \pm 0.03	9.76 \pm 0.02	7.38 \pm 0.02	6.13 \pm 0.05	
87	J050357.98+265828.8	HD284075	9.27 \pm 0.02	9.27 \pm 0.02	8.87 \pm 0.03	6.09 \pm 0.05	excess just at 22 (sec. 4.6).
88	J050450.13+264314.6	HD32509	6.92 \pm 0.03	6.94 \pm 0.02	5.81 \pm 0.02	3.35 \pm 0.02	excess just at 22 (sec. 4.6).
89	J050547.69+243058.9	none	11.66 \pm 0.03	11.53 \pm 0.02	8.74 \pm 0.03	7.35 \pm 0.11	
90	J050726.91+211716.5	none	13.36 \pm 0.03	12.60 \pm 0.03	9.43 \pm 0.04	6.98 \pm 0.09	
91	J050731.86+205428.2	none	12.06 \pm 0.02	12.07 \pm 0.02	10.32 \pm 0.07	7.74 \pm 0.15	
92	J050739.03+231106.5	none	11.00 \pm 0.03	10.64 \pm 0.02	9.16 \pm 0.04	7.48 \pm 0.13	
93	J050836.48+270614.7	none	11.89 \pm 0.03	11.41 \pm 0.02	9.16 \pm 0.04	7.31 \pm 0.12	
94	J050841.75+311521.9	none	11.08 \pm 0.02	10.59 \pm 0.02	9.00 \pm 0.03	7.41 \pm 0.12	

Table 4. Comparison of Gutermuth et al. (2008, 2009) and Koenig et al. (2011) methods

Koenig et al. classification	Gutermuth et al. : contaminant	Gutermuth et al. : Class 0/I	Gutermuth et al. : Class II
Class I	2	65	19
Class II	5	17	84
Transition Disk	12	2	4

Table 5. Breakdown of the Koenig et al. (2011) classifications

sample	Class I	Class II	Transition Disk
of the rejects (number)	365	211	148
of the rejects (fraction)	0.50	0.29	0.20
of the recovered (number)	62	122	12
of the recovered (fraction)	0.32	0.62	0.06
of the candidates (number)	28	46	20
of the candidates (fraction)	0.29	0.49	0.21

A. SEDs for all of the candidates

For each of our new candidate Taurus members, we provide an SED here in this on-line-only Appendix. Notation is as follows: +—literature Johnson photometry, *—Sloan photometry, ×—CFHT photometry, diamonds—2MASS, circles—IRAC, stars—WISE, triangles—Akari, squares—MIPS. Limits for any band, if available, are indicated by arrows. The wavelength is in microns; λF_λ is in cgs units ($\text{erg s}^{-1} \text{cm}^{-2}$). Each plot has the WISE catalog number, which can also be found in Table 3.

This publication makes use of data products from the Wide-field Infrared Survey Explorer, which is a joint project of the University of California, Los Angeles, and the Jet Propulsion Laboratory/California Institute of Technology, funded by the National Aeronautics and Space Administration. This research has made use of NASA’s Astrophysics Data System (ADS) Abstract Service, and of the SIMBAD database, operated at CDS, Strasbourg, France. This research has made use of data products from the Two Micron All-Sky Survey (2MASS), which is a joint project of the University of Massachusetts and the Infrared Processing and Analysis Center, funded by the National Aeronautics and Space Administration and the National Science Foundation. These data were served by the NASA/IPAC Infrared Science Archive, which is operated by the Jet Propulsion Laboratory, California Institute of Technology, under contract with the National Aeronautics and Space Administration. This research has made use of the Digitized Sky Surveys, which were produced at the Space Telescope Science Institute under U.S. Government grant NAG W-2166. The images of these surveys are based on photographic data obtained using the Oschin Schmidt Telescope on Palomar Mountain and the UK Schmidt Telescope. The plates were processed into the present compressed digital form with the permission of these institutions.

The research described in this paper was partially carried out at the Jet Propulsion Laboratory, California Institute of Technology, under contract with the National Aeronautics and Space Administration.

REFERENCES

- Adams, J., Stauffer, J., Monet, D., Skrutskie, M., Beichman, C., 2001, *AJ*, 121, 2053
- Allen, L. E., et al. 2004, *ApJS*, 154, 363
- Bochanski, J., 2010, *AJ*, 139, 2679
- Finkbeiner, D., et al., 2004, *AJ* 128, 2577
- Froebrich, D., Murphy, G., Smith, M., Walsh, J., Del Burgo, C., 2007, *MNRAS*, 378, 1447
- Goldsmith, P., et al., 2008, *ApJ*, 680, 428
- Güdel, M., et al., 2007, *A&A*, 468, 353
- Güdel, M., Padgett, D., & Dougados, C., 2007, in *Protostars and Planets V*, eds B. Reipurth, D. Jewitt, and K. Keil, University of Arizona Press, Tucson, p.329-344
- Gutermuth, R., et al., 2008, *ApJ*, 674, 336
- Gutermuth, R., et al., 2009, *ApJS*, 184, 18
- Harvey, P., et al., 2007, *ApJ*, 663, 1149

- Herbig, G.H., Andrews, S., Dahm, S., 2004, AJ, 128, 1233
- Hernandez, J., et al., 2008, ApJ, 686, 1195
- Ishihara, D., et al., 2010, A&A, 514, A1
- Jarrett, T., et al., 2011, ApJ, submitted
- Kenyon, S., et al., 2008, in the Handbook of Star Forming Regions, Volume I: The Northern Sky ASP Monograph Publications, Vol. 4. Edited by Bo Reipurth, p.405
- Koenig, X., et al., 2011, ApJ, submitted
- Luhman, K., et al., 2010, ApJS, 186, 111
- Morales-Calderon, M., et al. 2011, ApJ, 733, 50
- Padgett, D., et al., 2008a, Taurus Legacy Delivery Document, available from <http://ssc.spitzer.caltech.edu/legacy/taurushistory.html>
- Padgett, D., et al., 2008b, ApJ, 672, 1013
- Padmanabhan, N., et al., 2008, ApJ, 674, 1217
- Rebull, L., et al., 2007, ApJS, 171, 447
- Rebull, L., et al., 2010, ApJS, 186, 259
- Rebull, L., 2011, in proceedings of Cool Stars, Stellar Systems, and the Sun 16, arXiv1101.5647
- Rebull, L., et al., 2011, ApJS, 193, 25
- Skrutskie, M., et al., 2006, AJ, 131, 1163
- Slesnick, C., et al., 2006, AJ, 132, 2665
- Werner, M., et al., 2004, ApJS, 154, 1
- Wright, E., et al., 2010, AJ, 140, 1868