GENERAL BOOTSTRAP FOR DUAL ϕ -DIVERGENCE ESTIMATES

SALIM BOUZEBDA^{1,2} AND MOHAMED CHERFI²

ABSTRACT. A general notion of bootstrapped ϕ -divergence estimates constructed by exchangeably weighting sample is introduced. Asymptotic properties of these generalized bootstrapped ϕ -divergence estimates are obtained, by mean of the empirical process theory, which are applied to construct the bootstrap confidence set with asymptotically correct coverage probability. Some of practical problems are discussed, including in particular, the choice of escort parameter and several examples of divergences are investigated. Simulation results are provided to illustrate the finite sample performance of the proposed estimators.

AMS Subject Classification: 62F40; 62F35; 62F12; 62G20; 62G09; 62G30. Key words and phrases: Bootstrap consistency; weighted bootstrap; Kaplan-Meier estimator; parametric model; M-estimators; ϕ -divergence estimates; empirical processes; bootstrap confidence set.

1. Introduction

The ϕ -divergence modeling has proved to be a flexible tool and provided a powerful statistical modeling framework in a variety of applied and theoretical contexts [refer to Broniatowski and Keziou (2009), Pardo (2006) and Liese and Vajda (2006, 1987) and the references therein]. For good recent sources of references to research literature in this area along with statistical applications consult Basu *et al.* (2011) and Pardo (2006). Unfortunately, in general, the limiting distribution of the estimators, or their functionals, based on ϕ -divergences depend crucially on the unknown distribution, which is a serious problem in practice. To circumvent this matter, we shall propose, in this work, a general bootstrap of ϕ -divergence based estimators and study some of its properties by mean of a sophisticated empirical process techniques. A major application for an estimator is in the calculation of confidence intervals.

Date: October 23, 2018.

By far the most favored confidence interval is the standard confidence interval based on a normal or a Student t-distribution. Such standard intervals are useful tools, but they are based on an approximation that can be quite inaccurate in practice. Bootstrap procedures are an attractive alternative. One way to look at them is as procedures for handling data when one is not willing to make assumptions about the parameters of the populations from which one sampled. The most that one is willing to assume is that the data are a reasonable representation of the population from which they come. One then resamples from the data and draws inferences about the corresponding population and its parameters. The resulting confidence intervals have received the most theoretical study of any topic in the bootstrap analysis.

Our main findings, which are analogous to that of Cheng and Huang (2010), are summarized as follows. The ϕ -divergence estimator $\widehat{\alpha}_{\phi}(\theta)$ and the bootstrap ϕ -divergence estimator $\widehat{\alpha}_{\phi}^{*}(\theta)$ are obtained by optimizing the objective function $h(\theta, \alpha)$ based on the independent and identically distributed [i.i.d.] observations $\mathbf{X}_{1}, \ldots, \mathbf{X}_{n}$ and the bootstrap sample $\mathbf{X}_{1}^{*}, \ldots, \mathbf{X}_{n}^{*}$, respectively,

$$\widehat{\boldsymbol{\alpha}}_{\phi}(\boldsymbol{\theta}) := \arg \sup_{\boldsymbol{\alpha} \in \boldsymbol{\Theta}} \frac{1}{n} \sum_{i=1}^{n} h(\boldsymbol{\theta}, \boldsymbol{\alpha}, \mathbf{X}_{i}), \tag{1.1}$$

$$\widehat{\boldsymbol{\alpha}}_{\phi}^{*}(\boldsymbol{\theta}) := \arg \sup_{\boldsymbol{\alpha} \in \boldsymbol{\Theta}} \frac{1}{n} \sum_{i=1}^{n} h(\boldsymbol{\theta}, \boldsymbol{\alpha}, \mathbf{X}_{i}^{*}), \tag{1.2}$$

where $\mathbf{X}_1^*, \dots, \mathbf{X}_n^*$ are independent draws with replacement from the original sample. We shall mention that $\widehat{\boldsymbol{\alpha}}_{\boldsymbol{\phi}}^*(\boldsymbol{\theta})$ can alternatively be expressed as

$$\widehat{\boldsymbol{\alpha}}_{\phi}^{*}(\boldsymbol{\theta}) = \arg \sup_{\boldsymbol{\alpha} \in \boldsymbol{\Theta}} \frac{1}{n} \sum_{i=1}^{n} W_{ni} h(\boldsymbol{\theta}, \boldsymbol{\alpha}, \mathbf{X}_{i}), \tag{1.3}$$

where the bootstrap weights are given by

$$(W_{n1},\ldots,W_{nn}) \sim \text{Multinomial}(n;n^{-1},\ldots,n^{-1}).$$

In this paper, we shall consider the more general exchangeable bootstrap weighting scheme that includes Efron's bootstrap [Efron (1979) and Efron and Tibshirani (1993)]. The general resampling scheme was first proposed in Rubin (1981) and extensively studied by Bickel and Freedman (1981), who suggested the name "weighted bootstrap", e.g., Bayesian Bootstrap when $(W_{n1}, \ldots, W_{nn}) = (D_{n1}, \ldots, D_{nn})$ is equal

in distribution to the vector of n spacings of n-1 ordered uniform (0,1) random variables, that is

$$(D_{n1},\ldots,D_{nn}) \sim \text{Dirichlet}(n;1,\ldots,1).$$

The interested reader may refer to Lo (1993). The case

$$(D_{n1},\ldots,D_{nn}) \sim \text{Dirichlet}(n;4,\ldots,4)$$

was considered in Weng (1989, Remark 2.3) and Zheng and Tu (1988, Remark 5). The Bickel and Freedman result concerning the empirical process has been subsequently generalized for empirical processes based on observations in \mathbb{R}^d , d>1 as well as in very general sample spaces and for various set and function-indexed random objects [see, for example Beran (1984), Beran and Millar (1986), Beran et al. (1987), Gänssler (1992), Lohse (1987)]. In this framework, Csörgő and Mason (1989) developed similar results for a variety of other statistical functions. This line of research was continued in the work of Giné and Zinn (1989, 1990). There is a huge literature on the application of the bootstrap methodology to nonparametric kernel density and regression estimation, among other statistical procedures, and it is not the purpose of this paper to survey this extensive literature. This being said, it is worthwhile mentioning that the bootstrap as per Efron's original formulation (see Efron (1979)) presents some drawbacks. Namely, some observations may be used more than once while others are not sampled at all. To overcome this difficulty, a more general formulation of the bootstrap has been devised: the weighted (or smooth) bootstrap, which has also been shown to be computationally more efficient in several applications. We may refer to Mason and Newton (1992), Præstgaard and Wellner (1993) and del Barrio and Matrán (2000). Holmes and Reinert (2004) provided new proofs for many known results about the convergence in law of the bootstrap distribution to the true distribution of smooth statistics employing the techniques based on Stein's method for empirical processes. Note that other variations of Efron's bootstrap are studied in Chatterjee and Bose (2005) using the term "generalized bootstrap". The practical usefulness of the more general scheme is well-documented in the literature. For a survey of further results on weighted bootstrap the reader is referred to Barbe and Bertail (1995).

The remainder of this paper is organized as follows. In the forthcoming section we recall the estimation procedure based on ϕ -divergences. The bootstrap of ϕ -divergence estimators are introduced, in details, and their asymptotic properties are given in Section 3. In Section 4, we provide some examples explaining the computation of the ϕ -divergence estimators. In Section 5, we illustrate how to apply our results in the context of right censoring. Section 6 provides simulation results in order to illustrate the performance of the proposed estimators. To avoid interrupting the flow of the presentation, all mathematical developments are relegated to the Appendix.

2. Dual divergence based estimates

The class of dual divergence estimators has been recently introduced by Keziou (2003) and Broniatowski and Keziou (2009). Recall that the ϕ -divergence between a bounded signed measure \mathbb{Q} , and a probability measure \mathbb{P} on \mathcal{D} , when \mathbb{Q} is absolutely continuous with respect to \mathbb{P} , is defined by

$$D_{\phi}(\mathbb{Q}, \mathbb{P}) := \int_{\mathbb{Q}} \phi\left(\frac{\mathrm{d}\mathbb{Q}}{\mathrm{d}\mathbb{P}}\right) \, \mathrm{d}\mathbb{P},$$

where $\phi(\cdot)$ is a convex function from $]-\infty,\infty[$ to $[0,\infty]$ with $\phi(1)=0$. We will consider only ϕ -divergences for which the function $\phi(\cdot)$ is strictly convex and satisfies: the domain of $\phi(\cdot)$, dom $\phi:=\{x\in\mathbb{R}:\phi(x)<\infty\}$ is an interval with end points

$$a_{\phi} < 1 < b_{\phi}, \ \phi(a_{\phi}) = \lim_{x \downarrow a_{\phi}} \phi(x) \text{ and } \phi(a_{\phi}) = \lim_{x \uparrow b_{\phi}} \phi(x).$$

The Kullback-Leibler, modified Kullback-Leibler, χ^2 , modified χ^2 and Hellinger divergences are examples of ϕ -divergences; they are obtained respectively for $\phi(x) = x \log x - x + 1$, $\phi(x) = -\log x + x - 1$, $\phi(x) = \frac{1}{2}(x-1)^2$, $\phi(x) = \frac{1}{2}\frac{(x-1)^2}{x}$ and $\phi(x) = 2(\sqrt{x}-1)^2$. The squared Le Cam distance (sometimes called the Vincze-Le Cam distance) and \mathcal{L}_1 -error are obtained respectively for

$$\phi(x) = (x-1)^2/(2(x-1))$$
 and $\phi(x) = |x-1|$.

We extend the definition of these divergences on the whole space of all bounded signed measures via the extension of the definition of the corresponding $\phi(\cdot)$ functions on the whole real space \mathbb{R} as follows: when $\phi(\cdot)$ is not well defined on \mathbb{R}_- or well defined but not convex on \mathbb{R} , we set $\phi(x) = +\infty$ for all x < 0. Notice that for the χ^2 -divergence, the corresponding $\phi(\cdot)$ function is defined on whole \mathbb{R} and strictly convex. All the above examples are particular cases of the so-called "power divergences", introduced by Cressie and Read (1984) (see also Liese and Vajda (1987, Chapter 2) and also the Rényi (1961)'s paper is to be mentioned here), which are defined through the class of convex real valued functions, for γ in $\mathbb{R}\setminus\{0,1\}$,

$$x \in \mathbb{R}_+^* \to \phi_{\gamma}(x) := \frac{x^{\gamma} - \gamma x + \gamma - 1}{\gamma(\gamma - 1)},\tag{2.1}$$

 $\phi_0(x) := -\log x + x - 1$ and $\phi_1(x) := x \log x - x + 1$. (For all $\gamma \in \mathbb{R}$, we define $\phi_{\gamma}(0) := \lim_{x \downarrow 0} \phi_{\gamma}(x)$). So, the KL-divergence is associated to ϕ_1 , the KL_m to ϕ_0 , the χ^2 to ϕ_2 , the χ^2_m to ϕ_{-1} and the Hellinger distance to $\phi_{1/2}$. In the monograph by Liese and Vajda (1987) the reader may find detailed ingredients of the modeling theory as well as surveys of the commonly used divergences.

Let $\{\mathbb{P}_{\boldsymbol{\theta}} : \boldsymbol{\theta} \in \boldsymbol{\Theta}\}$ be some identifiable parametric model with $\boldsymbol{\Theta}$ a compact subset of \mathbb{R}^d . Consider the problem of estimation of the unknown true value of the parameter $\boldsymbol{\theta}_0$ on the basis of an i.i.d. sample $\mathbf{X}_1, \ldots, \mathbf{X}_n$. We shall assume that the observed data are from the probability space $(\mathcal{X}, \mathcal{A}, \mathbb{P}_{\boldsymbol{\theta}_0})$. Let $\phi(\cdot)$ be a function of class \mathcal{C}^2 , strictly convex such that

$$\int \left| \phi' \left(\frac{d\mathbb{P}_{\theta}(\mathbf{x})}{d\mathbb{P}_{\alpha}(\mathbf{x})} \right) \right| d\mathbb{P}_{\theta}(\mathbf{x}) < \infty, \forall \alpha \in \Theta.$$
 (2.2)

As it is mentioned in Broniatowski and Keziou (2009), if the function $\phi(\cdot)$ satisfies the following conditions

there exists
$$0 < \delta < 1$$
 such that for all c in $[1 - \delta, 1 + \delta]$,
we can find numbers c_1, c_2, c_3 such that $\phi(cx) \le c_1 \phi(x) + c_2 |x| + c_3$, for all real x , (2.3)

then the assumption (2.2) is satisfied whenever $D_{\phi}(\theta, \alpha) < \infty$, where $D_{\phi}(\theta, \alpha)$ stands for the ϕ -divergence between \mathbb{P}_{θ} and \mathbb{P}_{α} , refer to Broniatowski and Keziou (2006, Lemma 3.2). Also the real convex functions $\phi(\cdot)$ (2.1), associated with the class of power divergences, all satisfy the condition (2.2), including all standard divergences. Under assumption (2.2), using Fenchel duality technique, the divergence $D_{\phi}(\theta, \theta_0)$ can be represented as resulting from an optimization procedure, this result was elegantly proved in Keziou (2003), Liese and Vajda (2006) and Broniatowski

and Keziou (2009). Broniatowski and Keziou (2006) called it the dual form of a divergence, due to its connection with convex analysis. According to Liese and Vajda (2006), under the strict convexity and the differentiability of the function $\phi(\cdot)$, it holds

$$\phi(t) \ge \phi(s) + \phi'(s)(t-s), \tag{2.4}$$

where the equality holds only for s=t. Let $\boldsymbol{\theta}$ and $\boldsymbol{\theta}_0$ be fixed and put $t=\mathrm{d}\mathbb{P}_{\boldsymbol{\theta}}(\mathbf{x})/\mathrm{d}\mathbb{P}_{\boldsymbol{\theta}_0}(\mathbf{x})$ and $s=\mathrm{d}\mathbb{P}_{\boldsymbol{\theta}}(\mathbf{x})/\mathrm{d}\mathbb{P}_{\boldsymbol{\alpha}}(\mathbf{x})$ in (2.4) and then integrate with respect to $\mathbb{P}_{\boldsymbol{\theta}_0}$, to obtain

$$D_{\phi}(\boldsymbol{\theta}, \boldsymbol{\theta}_0) := \int \phi\left(\frac{\mathrm{d}\mathbb{P}_{\boldsymbol{\theta}}}{\mathrm{d}\mathbb{P}_{\boldsymbol{\theta}_0}}\right) \ \mathrm{d}\mathbb{P}_{\boldsymbol{\theta}_0} = \sup_{\boldsymbol{\alpha} \in \boldsymbol{\Theta}} \int h(\boldsymbol{\theta}, \boldsymbol{\alpha}) \ \mathrm{d}\mathbb{P}_{\boldsymbol{\theta}_0}, \tag{2.5}$$

where $h(\boldsymbol{\theta}, \boldsymbol{\alpha}, \cdot) : \mathbf{x} \mapsto h(\boldsymbol{\theta}, \boldsymbol{\alpha}, \mathbf{x})$ and

$$h(\boldsymbol{\theta}, \boldsymbol{\alpha}, \mathbf{x}) := \int \phi' \left(\frac{\mathrm{d}\mathbb{P}_{\boldsymbol{\theta}}}{\mathrm{d}\mathbb{P}_{\boldsymbol{\alpha}}} \right) \ \mathrm{d}\mathbb{P}_{\boldsymbol{\theta}} - \left[\frac{\mathrm{d}\mathbb{P}_{\boldsymbol{\theta}}(\mathbf{x})}{\mathrm{d}\mathbb{P}_{\boldsymbol{\alpha}}(\mathbf{x})} \phi' \left(\frac{\mathrm{d}\mathbb{P}_{\boldsymbol{\theta}}(\mathbf{x})}{\mathrm{d}\mathbb{P}_{\boldsymbol{\alpha}}(\mathbf{x})} \right) - \phi \left(\frac{\mathrm{d}\mathbb{P}_{\boldsymbol{\theta}}(\mathbf{x})}{\mathrm{d}\mathbb{P}_{\boldsymbol{\alpha}}(\mathbf{x})} \right) \right]. \quad (2.6)$$

Furthermore, the supremum in this display (2.5) is unique and reached in $\alpha = \theta_0$, independently upon the value of θ . Naturally, a class of estimators of θ_0 , called "dual ϕ -divergence estimators" (D ϕ DE's), is defined by

$$\widehat{\boldsymbol{\alpha}}_{\phi}(\boldsymbol{\theta}) := \arg \sup_{\boldsymbol{\alpha} \in \boldsymbol{\Theta}} \mathbb{P}_n h(\boldsymbol{\theta}, \boldsymbol{\alpha}), \quad \boldsymbol{\theta} \in \boldsymbol{\Theta},$$
(2.7)

where $h(\theta, \alpha)$ is the function defined in (2.6) and, for a measurable function $f(\cdot)$,

$$\mathbb{P}_n f := n^{-1} \sum_{i=1}^n f(\mathbf{X}_i).$$

The class of estimators $\widehat{\boldsymbol{\alpha}}_{\phi}(\boldsymbol{\theta})$ satisfies

$$\mathbb{P}_n \frac{\partial}{\partial \boldsymbol{\alpha}} h(\boldsymbol{\theta}, \widehat{\boldsymbol{\alpha}}_{\phi}(\boldsymbol{\theta})) = 0.$$
 (2.8)

Formula (2.7) defines a family of M-estimators indexed by the function $\phi(\cdot)$ specifying the divergence and by some instrumental value of the parameter θ . The ϕ -divergence estimators are motivated by the fact that a suitable choice of the divergence may lead to an estimate more robust than the maximum likelihood estimator (MLE) one, see Jiménez and Shao (2001). Toma and Broniatowski (2010) studied the robustness of the D ϕ DE's through the influence function approach, they treated numerous examples of location-scale models and give sufficient conditions for the

robustness of D ϕ DE's. We recall that the maximum likelihood estimate belongs to the class of estimates (2.7). Indeed, it is obtained when $\phi(x) = -\log x + x - 1$, that is as the dual modified KL_m -divergence estimate. Observe that $\phi'(x) = -\frac{1}{x} + 1$ and $x\phi'(x) - \phi(x) = \log x$, hence

$$\int h(\boldsymbol{\theta}, \boldsymbol{\alpha}) d\mathbb{P}_n = -\int \log \left(\frac{d\mathbb{P}_{\boldsymbol{\theta}}}{d\mathbb{P}_{\boldsymbol{\alpha}}} \right) d\mathbb{P}_n.$$

Keeping in mind definitions (2.7), we get

$$\widehat{\boldsymbol{\alpha}}_{\mathrm{KL_m}}(\boldsymbol{\theta}) = \arg\sup_{\boldsymbol{\alpha}} - \int \log \left(\frac{\mathrm{d}\mathbb{P}_{\boldsymbol{\theta}}}{\mathrm{d}\mathbb{P}_{\boldsymbol{\alpha}}}\right) \mathrm{d}\mathbb{P}_n$$
$$= \arg\sup_{\boldsymbol{\alpha}} \int \log(\mathrm{d}\mathbb{P}_{\boldsymbol{\alpha}}) \mathrm{d}\mathbb{P}_n = \mathrm{MLE},$$

independently upon θ .

3. Asymptotic properties

In this section, we shall establish the consistency of bootstrapping under general conditions in the framework of dual divergence estimation. Define, for a measurable function $f(\cdot)$,

$$\mathbb{P}_n^* f := \frac{1}{n} \sum_{i=1}^n W_{ni} f(\mathbf{X}_i),$$

where W_{ni} 's are the bootstrap weights defined on the probability space $(\mathcal{W}, \Omega, \mathbb{P}_W)$. In view of (2.7), the bootstrap estimator can be rewritten as

$$\widehat{\boldsymbol{\alpha}}_{\phi}^{*}(\boldsymbol{\theta}) := \arg \sup_{\boldsymbol{\alpha} \in \boldsymbol{\Theta}} \mathbb{P}_{n}^{*} h(\boldsymbol{\theta}, \boldsymbol{\alpha}). \tag{3.1}$$

The definition of $\widehat{\alpha}_{\phi}^{*}(\boldsymbol{\theta})$, defined in (3.1), implies that

$$\mathbb{P}_{n}^{*} \frac{\partial}{\partial \boldsymbol{\alpha}} h(\boldsymbol{\theta}, \widehat{\boldsymbol{\alpha}}_{\phi}^{*}(\boldsymbol{\theta})) = 0.$$
 (3.2)

The bootstrap weights W_{ni} 's are assumed to belong to the class of exchangeable bootstrap weights introduced in Præstgaard and Wellner (1993). In the sequel, the transpose of a vector \mathbf{x} will be denoted by \mathbf{x}^{\top} . We shall assume the following conditions.

W.1 The vector $W_n = (W_{n1}, ..., W_{nn})^{\top}$ is exchangeable for all n = 1, 2, ..., i.e., for any permutation $\pi = (\pi_1, ..., \pi_n)$ of (1, ..., n), the joint distribution of $\pi(W_n) = (W_{n\pi_1}, ..., W_{n\pi_n})^{\top}$ is the same as that of W_n .

W.2 $W_{ni} \ge 0$ for all n, i and $\sum_{i=1}^{n} W_{ni} = n$ for all n. W.3 $\limsup_{n\to\infty} \|W_{n1}\|_{2,1} \le C < \infty$, where

$$||W_{n1}||_{2,1} = \int_0^\infty \sqrt{\mathbb{P}_W(W_{n1} \ge u)} du.$$

W.4

$$\lim_{\lambda \to \infty} \lim \sup_{n \to \infty} \sup_{t \ge \lambda} t^2 \mathbb{P}_W(W_{n1} > t) = 0.$$

W.5
$$(1/n) \sum_{i=1}^{n} (W_{ni} - 1)^2 \xrightarrow{\mathbb{P}_W} c^2 > 0.$$

In Efron's nonparametric bootstrap, the bootstrap sample is drawn from the nonparametric estimate of the true distribution, i.e., empirical distribution. Thus, it is easy to show that $W_n \sim \text{Multinomial}(n; n^{-1}, \dots, n^{-1})$ and conditions W.1–W.5 are satisfied. In general, conditions W.3-W.5 are easily satisfied under some moment conditions on W_{ni} , see Præstgaard and Wellner (1993, Lemma 3.1). In addition to Efron's nonparametric boostrap, the sampling schemes that satisfy conditions W.1–W.5, include Bayesian bootstrap, Multiplier bootstrap, Double bootstrap, and Urn boostrap. This list is sufficiently long to indicate that conditions W.1–W.5, are not unduely restrictive. Notice that the value of c in W.5 is independent of n and depends on the resampling method, e.g., c = 1 for the nonparametric bootstrap and Bayesian bootstrap, and $c = \sqrt{2}$ for the double bootstrap. A more precise discussion of this general formulation of the bootstrap can be found in Præstgaard and Wellner (1993), van der Vaart and Wellner (1996) and Kosorok (2008).

There exist two sources of randomness for the bootstrapped quantity, i.e., $\widehat{\alpha}_{\phi}^{*}(\boldsymbol{\theta})$: the first comes from the observed data and the second is due to the resampling done by the bootstrap, i.e., random W_{ni} 's. Therefore, in order to rigorously state our main theoretical results for the general bootstrap of ϕ -divergence estimates, we need to specify relevant probability spaces and define stochastic orders with respect to relevant probability measures. Following Cheng and Huang (2010) and Wellner and Zhan (1996), we shall view \mathbf{X}_i as the *i*-th coordinate projection from the canonical probability space $(\mathcal{X}^{\infty}, \mathcal{A}^{\infty}, \mathbb{P}_{\boldsymbol{\theta}_0}^{\infty})$ onto the *i*-th copy of \mathcal{X} . For the joint randomness involved, the product probability space is defined as

$$(\mathcal{X}^{\infty}, \mathcal{A}^{\infty}, \mathbb{P}_{\boldsymbol{\theta}_0}^{\infty}) \times (\mathcal{W}, \Omega, \mathbb{P}_W) = (\mathcal{X}^{\infty} \times \mathcal{W}, \mathcal{A}^{\infty} \times \Omega, \mathbb{P}_{\boldsymbol{\theta}_0}^{\infty} \times \mathbb{P}_W).$$

Throughout the paper, we assume that the bootstrap weights W_{ni} 's are independent of the data \mathbf{X}_{i} 's, thus

$$\mathbb{P}_{XW} = \mathbb{P}_{\boldsymbol{\theta}_0} \times \mathbb{P}_W.$$

Given a real-valued function Δ_n defined on the above product probability space, e.g. $\widehat{\boldsymbol{\alpha}}_{\phi}^*(\boldsymbol{\theta})$, we say that Δ_n is of an order $o_{\mathbb{P}_W}^o(1)$ in $\mathbb{P}_{\boldsymbol{\theta}_0}$ -probability if, for any $\epsilon, \eta > 0$, as $n \to 0$,

$$\mathbb{P}_{\boldsymbol{\theta}_0} \{ P_{W|X}^o(|\Delta_n| > \epsilon) > \eta \} \longrightarrow 0, \tag{3.3}$$

and that Δ_n is of an order $O^o_{\mathbb{P}_W}(1)$ in \mathbb{P}_{θ_0} -probability if, for any $\eta > 0$, there exists a $0 < M < \infty$ such that, as $n \to 0$,

$$\mathbb{P}_{\boldsymbol{\theta}_0} \{ P_{W|X}^o(|\Delta_n| \ge M) > \eta \} \longrightarrow 0, \tag{3.4}$$

where the superscript "o" denotes the outer probability, see van der Vaart and Wellner (1996) for more details on outer probability measures. For more details on stochastic orders, the interested reader may refer to Cheng and Huang (2010), in particular, Lemma 3 of the cited reference.

To establish the consistency of $\widehat{\alpha}_{\phi}^{*}(\boldsymbol{\theta})$, the following conditions are assumed in our analysis.

(A.1)

$$\mathbb{P}_{\boldsymbol{\theta}_0} h(\boldsymbol{\theta}, \boldsymbol{\theta}_0) > \sup_{\boldsymbol{\alpha} \notin N(\boldsymbol{\theta}_0)} \mathbb{P}_{\boldsymbol{\theta}_0} h(\boldsymbol{\theta}, \boldsymbol{\alpha})$$
 (3.5)

for any open set $N(\boldsymbol{\theta}_0) \subset \boldsymbol{\Theta}$ containing $\boldsymbol{\theta}_0$.

(A.2)

$$\sup_{\boldsymbol{\alpha} \in \boldsymbol{\Theta}} |\mathbb{P}_n^* h(\boldsymbol{\theta}, \boldsymbol{\alpha}) - \mathbb{P}_{\boldsymbol{\theta}_0} h(\boldsymbol{\theta}, \boldsymbol{\alpha})| \stackrel{\mathbb{P}_{XW}^o}{\longrightarrow} 0.$$
 (3.6)

The following theorem gives the consistency of the bootstrapped estimates $\hat{\alpha}_{\phi}^{*}(\theta)$.

Theorem 3.1. Assume that conditions (A.1) and (A.2) hold. Suppose that conditions (A.3–5) and W.1–W.5 hold. Then $\widehat{\alpha}_{\phi}^{*}(\boldsymbol{\theta})$ is a consistent estimate of $\boldsymbol{\theta}_{0}$. That is

$$\widehat{m{lpha}}_{\phi}^*(m{ heta}) \stackrel{\mathbb{P}_W^o}{\longrightarrow} m{ heta}_0$$
 in $\mathbb{P}_{m{ heta}_0}$ -probability.

The proof of Theorem 3.1 is postponed until §7.

We need the following definitions, refer to van der Vaart (1998) and van der Vaart

and Wellner (1996) among others. If \mathcal{F} is a class of functions for which, we have almost surely,

$$\|\mathbb{P}_n - \mathbb{P}\|_{\mathcal{F}} = \sup_{f \in \mathcal{F}} |\mathbb{P}_n f - \mathbb{P}f| \to 0,$$

then we say that \mathcal{F} is a \mathbb{P} -Glivenko-Cantelli class of functions. If \mathcal{F} is a class of functions for which

$$\mathbb{G}_n = \sqrt{n}(\mathbb{P}_n - \mathbb{P}) \to \mathbb{G} \text{ in } \ell^{\infty}(\mathcal{F}),$$

where \mathbb{G} is a mean-zero \mathbb{P} -Brownian bridge process with (uniformly-) continuous sample paths with respect to the semi-metric $\rho_{\mathbb{P}}(f,g)$, defined by

$$\rho_{\mathbb{P}}^2(f,g) = Var_{\mathbb{P}}(f(X) - g(X)),$$

then we say that \mathcal{F} is a \mathbb{P} -Donsker class of functions. Here

$$\ell^{\infty}(\mathcal{F}) = \left\{ v : \mathcal{F} \mapsto \mathbb{R} \middle| \|v\|_{\mathcal{F}} = \sup_{f \in \mathcal{F}} |v(f)| < \infty \right\}$$

and \mathbb{G} is a \mathbb{P} -Brownian bridge process on \mathcal{F} if it is a mean-zero Gaussian process with covariance function

$$\mathbb{E}(\mathbb{G}(f)\mathbb{G}(q)) = \mathbb{P}fq - (\mathbb{P}f)(\mathbb{P}q).$$

- Remark 3.1. Condition (A.1) is the "well separated" condition, compactness of the parameter space Θ and the continuity of divergence imply that the optimum is well-separated, provided the parametric model is identified, see van der Vaart (1998, Theorem 5.7).
 - Condition (A.2) holds if the class

$$\{h(\boldsymbol{\theta}, \boldsymbol{\alpha}): \ \boldsymbol{\alpha} \in \boldsymbol{\Theta}\}$$

is shown to be \mathbb{P} -Glivenko-Cantelli, by applying van der Vaart and Wellner (1996, Lemma 3.6.16) and Cheng and Huang (2010, Lemma A.1).

For any fixed $\delta_n > 0$, define the class of functions \mathcal{H}_n and $\dot{\mathcal{H}}_n$ as

$$\mathcal{H}_n := \left\{ \frac{\partial}{\partial \boldsymbol{\alpha}} h(\boldsymbol{\theta}, \boldsymbol{\alpha}) : \|\boldsymbol{\alpha} - \boldsymbol{\theta}_0\| \le \delta_n \right\}$$
 (3.7)

and

$$\dot{\mathcal{H}}_n := \left\{ \frac{\partial^2}{\partial \boldsymbol{\alpha}^2} h(\boldsymbol{\theta}, \boldsymbol{\alpha}) : \|\boldsymbol{\alpha} - \boldsymbol{\theta}_0\| \le \delta_n \right\}.$$
 (3.8)

We shall say a class of functions $\mathcal{H} \in M(\mathbb{P}_{\theta_0})$ if \mathcal{H} possesses enough measurability for randomization with i.i.d. multipliers to be possible, i.e., \mathbb{P}_n can be randomized, in other word, we can replace $(\delta_{\mathbf{X}_i} - \mathbb{P}_{\theta_0})$ by $(W_{ni} - 1)\delta_{\mathbf{X}_i}$. It is known that $\mathcal{H} \in M(\mathbb{P}_{\theta_0})$, e.g., if \mathcal{H} is countable, or if $\{\mathbb{P}_n\}_n^{\infty}$ are stochastically separable in \mathcal{H} , or if \mathcal{H} is image admissible Suslin; see Giné and Zinn (1990, pages 853 and 854). To state our result concerning the asymptotic normality, we shall assume the following additional conditions.

(A.3) The matrices

$$V := \mathbb{P}_{\boldsymbol{\theta}_0} \frac{\partial}{\partial \boldsymbol{\alpha}} h(\boldsymbol{\theta}, \boldsymbol{\theta}_0) \frac{\partial}{\partial \boldsymbol{\alpha}} h(\boldsymbol{\theta}, \boldsymbol{\theta}_0)^{\top}$$

and

$$S := -\mathbb{P}_{\boldsymbol{\theta}_0} \frac{\partial^2}{\partial \boldsymbol{\alpha}^2} h(\boldsymbol{\theta}, \boldsymbol{\theta}_0)$$

are non singular.

- (A.4) The class $\mathcal{H}_n \in M(\mathbb{P}_{\theta_0}) \cap L_2(\mathbb{P}_{\theta_0})$ and is \mathbb{P} -Donsker.
- (A.5) The class $\dot{\mathcal{H}}_n \in M(\mathbb{P}_{\theta_0}) \cap L_2(\mathbb{P}_{\theta_0})$ and is \mathbb{P} -Donsker.

Conditions (A.4) and (A.5) ensure that the "size" of the function classes \mathcal{H}_n and $\dot{\mathcal{H}}_n$ are reasonable so that the bootstrapped empirical processes

$$\mathbb{G}_n^* \equiv \sqrt{n}(\mathbb{P}_n^* - \mathbb{P}_n)$$

indexed, respectively by \mathcal{H}_n and $\dot{\mathcal{H}}_n$, have a limiting process conditional on the original observations, we refer for instance to Præstgaard and Wellner (1993, Theorem 2.2). The main result to be proved here may now be stated precisely as follows.

Theorem 3.2. Assume that $\widehat{\alpha}_{\phi}(\boldsymbol{\theta})$ and $\widehat{\alpha}_{\phi}^{*}(\boldsymbol{\theta})$ fullfil (2.8) and (3.2), respectively. In addition suppose that

$$\widehat{\boldsymbol{\alpha}}_{\phi}(\boldsymbol{\theta}) \stackrel{\mathbb{P}_{\boldsymbol{\theta}_0}}{\longrightarrow} \boldsymbol{\theta}_0 \quad and \quad \widehat{\boldsymbol{\alpha}}_{\phi}^*(\boldsymbol{\theta}) \stackrel{\mathbb{P}_W^o}{\longrightarrow} \boldsymbol{\theta}_0 \quad in \ \mathbb{P}_{\boldsymbol{\theta}_0}$$
-probability.

Assume that conditions (A.3–5) and W.1–W.5 hold. Then we have

$$\|\widehat{\boldsymbol{\alpha}}_{\phi}^*(\boldsymbol{\theta}) - \boldsymbol{\theta}_0\| = O_{\mathbb{P}_W}^o(n^{-1/2}) \tag{3.9}$$

in \mathbb{P}_{θ_0} -probability. Furthermore,

$$\sqrt{n}(\widehat{\boldsymbol{\alpha}}_{\phi}^{*}(\boldsymbol{\theta}) - \widehat{\boldsymbol{\alpha}}_{\phi}(\boldsymbol{\theta})) = -S^{-1}\mathbb{G}_{n}^{*}\frac{\partial}{\partial \boldsymbol{\alpha}}h(\boldsymbol{\theta}, \boldsymbol{\theta}_{0}) + o_{\mathbb{P}_{W}}^{o}(1)$$
(3.10)

in $\mathbb{P}_{\boldsymbol{\theta}_0}$ -probability. Consequently,

$$\sup_{\mathbf{x} \in \mathbb{R}^d} \left| \mathbb{P}_{W|\mathcal{X}_n}((\sqrt{n}/c)(\widehat{\boldsymbol{\alpha}}_{\phi}^*(\boldsymbol{\theta}) - \widehat{\boldsymbol{\alpha}}_{\phi}(\boldsymbol{\theta})) \le \mathbf{x}) - \mathbb{P}(N(0, \Sigma) \le \mathbf{x}) \right| = o_{\mathbb{P}_{\boldsymbol{\theta}_0}}(1), \quad (3.11)$$

where "≤" is taken componentwise and "c" is given in W.5, whose value depends on the used sampling scheme, and

$$\Sigma \equiv S^{-1}V(S^{-1})^{\top}$$

where S and V are given in condition (A.3). Thus, we have

$$\sup_{\mathbf{x} \in \mathbb{R}^d} \left| \mathbb{P}_{W|\mathcal{X}_n}((\sqrt{n}/c)(\widehat{\boldsymbol{\alpha}}_{\phi}^*(\boldsymbol{\theta}) - \widehat{\boldsymbol{\alpha}}_{\phi}(\boldsymbol{\theta})) \leq \mathbf{x}) - \mathbb{P}_{\boldsymbol{\theta}_0}(\sqrt{n}(\widehat{\boldsymbol{\alpha}}_{\phi}(\boldsymbol{\theta}) - \boldsymbol{\theta}_0) \leq \mathbf{x}) \right| \xrightarrow{\mathbb{P}_{\boldsymbol{\theta}_0}} (3.12)$$

The proof of Theorem 3.1 is captured in the forthcoming §7.

Remark 3.2. Note that an appropriate choice of the the bootstrap weights W_{ni} 's implicates a smaller limit variance, that is, c^2 is smaller than 1. For instance, typical examples are i.i.d.-weighted bootstraps and the multivariate hypergeometric bootstrap, refer to Præstgaard and Wellner (1993, Examples 3.1 and 3.4).

Following Cheng and Huang (2010), we shall illustrate how to apply our results to construct the confidence sets. A lower ϵ -th quantile of bootstrap distribution is defined to be any $q_{n\epsilon}^* \in \mathbb{R}^d$ fulfilling

$$q_{n\epsilon}^* := \inf\{\mathbf{x}: \mathbb{P}_{W|\mathcal{X}_n}(\widehat{\boldsymbol{\alpha}}_{\phi}^*(\boldsymbol{\theta}) \leq \mathbf{x}) \geq \epsilon\},$$

where \mathbf{x} is an infimum over the given set only if there does not exist a $\mathbf{x}_1 < \mathbf{x}$ in \mathbb{R}^d such that

$$\mathbb{P}_{W|\mathcal{X}_n}(\widehat{\boldsymbol{\alpha}}_{\phi}^*(\boldsymbol{\theta}) \leq \mathbf{x}_1) \geq \epsilon.$$

Keep in mind the assumed regularity conditions on the criterion function, that is, $h(\theta, \alpha)$ in the present framework, we can, without loss of generality, suppose that

$$\mathbb{P}_{W|\mathcal{X}_n}(\widehat{\boldsymbol{\alpha}}_{\phi}^*(\boldsymbol{\theta}) \leq q_{n\epsilon}^*) = \epsilon.$$

Making use the distribution consistency result given in (3.12), we can approximate the ϵ -th quantile of the distribution of

$$(\widehat{\boldsymbol{\alpha}}_{\phi}(\boldsymbol{\theta}) - \boldsymbol{\theta}_0)$$
 by $(q_{n\epsilon}^* - \widehat{\boldsymbol{\alpha}}_{\phi}(\boldsymbol{\theta}))/c$.

Therefore, we define the *percentile*-type bootstrap confidence set as

$$C(\epsilon) := \left[\widehat{\boldsymbol{\alpha}}_{\phi}(\boldsymbol{\theta}) + \frac{q_{n(\epsilon/2)}^* - \widehat{\boldsymbol{\alpha}}_{\phi}(\boldsymbol{\theta})}{c}, \widehat{\boldsymbol{\alpha}}_{\phi}(\boldsymbol{\theta}) + \frac{q_{n(1-\epsilon/2)}^* - \widehat{\boldsymbol{\alpha}}_{\phi}(\boldsymbol{\theta})}{c} \right]. \tag{3.13}$$

In a similar manner, the ϵ -th quantile of $\sqrt{n}(\widehat{\boldsymbol{\alpha}}_{\phi}(\boldsymbol{\theta}) - \boldsymbol{\theta}_0)$ can be approximated by $\widehat{q}_{n\epsilon}^*$, where $\widehat{q}_{n\epsilon}^*$ is the ϵ -th quantile of the hybrid quantity $(\sqrt{n}/c)(\widehat{\boldsymbol{\alpha}}_{\phi}^*(\boldsymbol{\theta}) - \widehat{\boldsymbol{\alpha}}_{\phi}(\boldsymbol{\theta}))$, i.e.,

$$\mathbb{P}_{W|\mathcal{X}_n}((\sqrt{n}/c)(\widehat{\boldsymbol{\alpha}}_{\phi}^*(\boldsymbol{\theta}) - \widehat{\boldsymbol{\alpha}}_{\phi}(\boldsymbol{\theta})) \leq \widetilde{q}_{n\epsilon}^*) = \epsilon.$$

Note that

$$\widetilde{q}_{n\epsilon}^* = (\sqrt{n}/c)(q_{n\epsilon}^* - \widehat{\alpha}_{\phi}(\boldsymbol{\theta})).$$

Thus, the *hybrid*-type bootstrap confidence set would be defined as follows

$$\widetilde{C}(\epsilon) := \left[\widehat{\alpha}_{\phi}(\boldsymbol{\theta}) - \frac{\widetilde{q}_{n(1-\epsilon/2)}^*}{\sqrt{n}}, \widehat{\alpha}_{\phi}(\boldsymbol{\theta}) - \frac{\widetilde{q}_{n(\epsilon/2)}^*}{\sqrt{n}} \right]. \tag{3.14}$$

Note that $q_{n\epsilon}^*$ and $\tilde{q}_{n\epsilon}^*$ are not unique by the fact that we assume $\boldsymbol{\theta}$ is a vector. Recall that, for any $\mathbf{x} \in \mathbb{R}^d$,

$$\mathbb{P}_{\boldsymbol{\theta}_0}(\sqrt{n}(\widehat{\boldsymbol{\alpha}}_{\phi}(\boldsymbol{\theta}) - \boldsymbol{\theta}_0) \leq \mathbf{x}) \longrightarrow \Psi(\mathbf{x}),$$

$$\mathbb{P}_{W|\mathcal{X}_n}((\sqrt{n}/c)(\widehat{\boldsymbol{\alpha}}_{\phi}^*(\boldsymbol{\theta}) - \widehat{\boldsymbol{\alpha}}_{\phi}(\boldsymbol{\theta})) \leq \mathbf{x}) \stackrel{\mathbb{P}_{\boldsymbol{\theta}_0}}{\longrightarrow} \Psi(\mathbf{x}),$$

where

$$\Psi(\mathbf{x}) = \mathbb{P}(N(0, \Sigma) \le \mathbf{x}).$$

According to the quantile convergence Theorem, i.e., van der Vaart (1998, Lemma 21.1), we have, almost surely,

$$\widetilde{q}_{n\epsilon}^* \stackrel{\mathbb{P}_{XW}}{\longrightarrow} \Psi^{-1}(\epsilon).$$

When applying quantile convergence theorem, we use the almost sure representation, that is, van der Vaart (1998, Theorem 2.19), and argue along subsequences. Considering the Slutsky's Theorem which ensures that

$$\sqrt{n}(\widehat{\boldsymbol{\alpha}}_{\phi}(\boldsymbol{\theta}) - \boldsymbol{\theta}_0) - \widehat{q}_{n(\epsilon/2)}^*$$
 weakly converges to $N(0, \Sigma) - \Psi^{-1}(\epsilon/2)$,

we further have

$$\mathbb{P}_{XW}\left(\boldsymbol{\theta}_{0} \leq \widehat{\boldsymbol{\alpha}}_{\phi}(\boldsymbol{\theta}) - \frac{\widehat{q}_{n(\epsilon/2)}^{*}}{\sqrt{n}}\right) = \mathbb{P}_{XW}\left(\sqrt{n}(\widehat{\boldsymbol{\alpha}}_{\phi}(\boldsymbol{\theta}) - \boldsymbol{\theta}_{0}) \geq \widehat{q}_{n(\epsilon/2)}^{*}\right)$$
$$\longrightarrow \mathbb{P}_{XW}\left(N(0, \Sigma) \geq \Psi^{-1}(\epsilon/2)\right)$$
$$= 1 - \epsilon/2.$$

The above arguments prove the consistency of the *hybrid*-type bootstrap confidence set, i.e., (3.16), and can also be applied to the *percentile*-type bootstrap confidence set, i.e., (3.15). For an in-depth study and more rigorous proof, we may refer to van der Vaart (1998, Lemma 23.3). The above discussion may be summarized as follows.

Corollary 3.3. Under the conditions in Theorem 3.2, we have, as $n \to \infty$,

$$\mathbb{P}_{XW}\left(\widehat{\boldsymbol{\alpha}}_{\phi}(\boldsymbol{\theta}) + \frac{q_{n(\epsilon/2)}^{*} - \widehat{\boldsymbol{\alpha}}_{\phi}(\boldsymbol{\theta})}{c} \leq \boldsymbol{\theta}_{0} \leq \widehat{\boldsymbol{\alpha}}_{\phi}(\boldsymbol{\theta}) + \frac{q_{n(1-\epsilon/2)}^{*} - \widehat{\boldsymbol{\alpha}}_{\phi}(\boldsymbol{\theta})}{c}\right) \longrightarrow 1 - \epsilon, \tag{3.15}$$

$$\mathbb{P}_{XW}\left(\widehat{\boldsymbol{\alpha}}_{\phi}(\boldsymbol{\theta}) - \frac{\widehat{q}_{n(1-\epsilon/2)}^*}{\sqrt{n}} \le \boldsymbol{\theta}_0 \le \widehat{\boldsymbol{\alpha}}_{\phi}(\boldsymbol{\theta}) - \frac{\widehat{q}_{n(\epsilon/2)}^*}{\sqrt{n}}\right) \longrightarrow 1 - \epsilon.$$
 (3.16)

It is well known that the above bootstrap confidence sets can be obtained easily through routine bootstrap sampling.

Remark 3.3. Notice that the choice of weights depends on the problem at hand: accuracy of the estimation of the entire distribution of the statistic, accuracy of a confidence interval, accuracy in large deviation sense, accuracy for a finite sample size, we may refer to James (1997) and the references therein for more details. Barbe and Bertail (1995) indicate that the area where the weighted bootstrap clearly performs better than the classical bootstrap is in term of coverage accuracy.

3.1. On the choice of the escort parameter. The very peculiar choice of the escort parameter defined through $\boldsymbol{\theta} = \boldsymbol{\theta}_0$ has same limit properties as the MLE one. The D ϕ DE $\hat{\boldsymbol{\alpha}}_{\phi}(\boldsymbol{\theta}_0)$, in this case, has variance which indeed coincides with the MLE one, see for instance Keziou (2003, Theorem 2.2, (1) (b)). This result is of some relevance, since it leaves open the choice of the divergence, while keeping good asymptotic properties. For data generated from the distribution $\mathcal{N}(0,1)$, Figure 1 shows

that the global maximum of the empirical criterion $\mathbb{P}_n h\left(\widehat{\boldsymbol{\theta}}_n, \boldsymbol{\alpha}\right)$ is zero, independently of the value of the escort parameter $\widehat{\boldsymbol{\theta}}_n$ (the sample mean $\overline{X} = n^{-1} \sum_{i=1}^n \mathbf{X}_i$, in Figure 1(a) and the median in Figure 1(b)) for all the considered divergences which is in agreement with the result of Broniatowski (2011, Theorem 6), where it is showed that all differentiable divergences produce the same estimator of the parameter on any regular exponential family, in particular the normal models, which is the MLE one, provided that the conditions (2.3) and $D_{\phi}(\boldsymbol{\theta}, \boldsymbol{\alpha}) < \infty$ are satisfied.

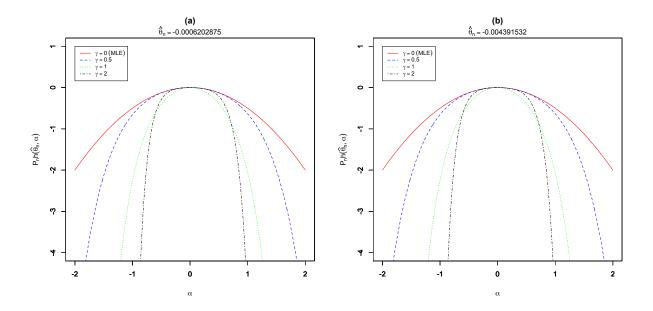


FIGURE 1. Criterion for the normal location model.

Unlike the case of data without contamination, the choice of the escort parameter is crucial in the estimation method in the presence of outliers. We plot in Figure 2 the empirical criterion $\mathbb{P}_n h\left(\widehat{\boldsymbol{\theta}}_n, \boldsymbol{\alpha}\right)$, where the data are generated from the distribution

$$(1 - \epsilon)\mathcal{N}(\boldsymbol{\theta}_0, 1) + \epsilon \delta_{10},$$

where $\epsilon = 0.1$, $\boldsymbol{\theta}_0 = 0$ and δ_x stands for the Dirac measure at x. Under contamination, when we take the empirical "mean", $\widehat{\boldsymbol{\theta}}_n = \overline{X}$, as the value of the escort parameter $\boldsymbol{\theta}$, Figure 2(a) shows how the global maximum of the empirical criterion $\mathbb{P}_n h\left(\widehat{\boldsymbol{\theta}}_n, \boldsymbol{\alpha}\right)$ shifts from zero to the contamination point. In Figure 2(b), the choice

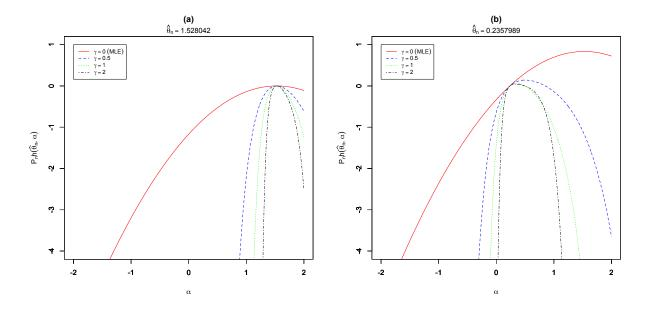


FIGURE 2. Criterion for the normal location model under contamination.

of the "median" as escort parameter value leads to the position of the global maximum remains close to $\alpha = 0$, for Hellinger ($\gamma = 0.5$), χ^2 ($\gamma = 2$) and KL-divergence ($\gamma = 1$), while the criterion associated to the KL_m -divergence ($\gamma = 0$, the maximum is the MLE) stills affected by the presence of outliers.

In practice, the consequence is that if the data are subject to contamination the escort parameter should be chosen as a robust estimator of θ_0 , say $\widehat{\theta}_n$. For more details about the performances of dual ϕ -divergence estimators for normal density models, we refer to Cherfi (2011b).

4. Examples

Keep in mind the definitions (2.5) and (2.6). In what follows, for easy reference and completeness, we give some usual examples of divergences, discussed in Bouzebda and Keziou (2010a,b), of divergences and the associated estimates, we may refer also to Broniatowski and Vajda (2009) for more examples and details.

• Our first example is the Kullback-Leibler divergence

$$\phi(x) = x \log x - x + 1$$

$$\phi'(x) = \log x$$

$$x\phi'(x) - \phi(x) = x - 1.$$

The estimate of $D_{\mathrm{KL}}(\boldsymbol{\theta}, \boldsymbol{\theta}_0)$ is given by

$$\widehat{D}_{\mathrm{KL}}(\boldsymbol{\theta}, \boldsymbol{\theta}_0) = \sup_{\boldsymbol{\alpha} \in \boldsymbol{\Theta}} \left\{ \int \log \left(\frac{\mathrm{d} \mathbb{P}_{\boldsymbol{\theta}}}{\mathrm{d} \mathbb{P}_{\boldsymbol{\alpha}}} \right) \mathrm{d} \mathbb{P}_{\boldsymbol{\theta}} - \int \left(\frac{\mathrm{d} \mathbb{P}_{\boldsymbol{\theta}}}{\mathrm{d} \mathbb{P}_{\boldsymbol{\alpha}}} - 1 \right) \mathrm{d} \mathbb{P}_n \right\}$$

and the estimate of the parameter θ_0 , with escort parameter θ , is defined as follows

$$\widehat{\boldsymbol{\alpha}}_{\mathrm{KL}}(\boldsymbol{\theta}) := \arg\sup_{\boldsymbol{\alpha} \in \boldsymbol{\Theta}} \left\{ \int \log \left(\frac{\mathrm{d}\mathbb{P}_{\boldsymbol{\theta}}}{\mathrm{d}\mathbb{P}_{\boldsymbol{\alpha}}} \right) \mathrm{d}\mathbb{P}_{\boldsymbol{\theta}} - \int \left(\frac{\mathrm{d}\mathbb{P}_{\boldsymbol{\theta}}}{\mathrm{d}\mathbb{P}_{\boldsymbol{\alpha}}} - 1 \right) \mathrm{d}\mathbb{P}_n \right\}.$$

ullet The second one is the χ^2 -divergence

$$\phi(x) = \frac{1}{2}(x-1)^{2}$$

$$\phi'(x) = x-1$$

$$x\phi'(x) - \phi(x) = \frac{1}{2}x - \frac{1}{2}.$$

The estimate of $D_{\chi^2}(\boldsymbol{\theta}, \boldsymbol{\theta}_0)$ is given by

$$\widehat{D}_{\chi^2}(\boldsymbol{\theta}, \boldsymbol{\theta}_0) = \sup_{\boldsymbol{\alpha} \in \boldsymbol{\Theta}} \left\{ \int \left(\frac{\mathrm{d} \mathbb{P}_{\boldsymbol{\theta}}}{\mathrm{d} \mathbb{P}_{\boldsymbol{\alpha}}} - 1 \right) \mathrm{d} \mathbb{P}_{\boldsymbol{\theta}} - \frac{1}{2} \int \left(\left(\frac{\mathrm{d} \mathbb{P}_{\boldsymbol{\theta}}}{\mathrm{d} \mathbb{P}_{\boldsymbol{\alpha}}} \right)^2 - 1 \right) \mathrm{d} \mathbb{P}_n \right\}$$

and the estimate of the parameter θ_0 , with escort parameter θ , is defined by

$$\widehat{\boldsymbol{\alpha}}_{\chi^2}(\boldsymbol{\theta}) := \arg \sup_{\boldsymbol{\alpha} \in \boldsymbol{\Theta}} \left\{ \int \left(\frac{\mathrm{d} \mathbb{P}_{\boldsymbol{\theta}}}{\mathrm{d} \mathbb{P}_{\boldsymbol{\alpha}}} - 1 \right) \mathrm{d} \mathbb{P}_{\boldsymbol{\theta}} - \frac{1}{2} \int \left(\left(\frac{\mathrm{d} \mathbb{P}_{\boldsymbol{\theta}}}{\mathrm{d} \mathbb{P}_{\boldsymbol{\alpha}}} \right)^2 - 1 \right) \mathrm{d} \mathbb{P}_n \right\}.$$

• An other example is the Hellinger divergence

$$\phi(x) = 2(\sqrt{x} - 1)^2$$

$$\phi'(x) = 2 - \frac{1}{\sqrt{x}}$$

$$x\phi'(x) - \phi(x) = 2\sqrt{x} - 2.$$

The estimate of $D_{\rm H}(\boldsymbol{\theta},\boldsymbol{\theta}_0)$ is given by

$$\widehat{D}_{H}(\boldsymbol{\theta}, \boldsymbol{\theta}_{0}) = \sup_{\boldsymbol{\alpha} \in \boldsymbol{\Theta}} \left\{ \int \left(2 - 2\sqrt{\frac{d\mathbb{P}_{\boldsymbol{\alpha}}}{d\mathbb{P}_{\boldsymbol{\theta}}}} \right) d\mathbb{P}_{\boldsymbol{\theta}} - \int 2\left(\sqrt{\frac{d\mathbb{P}_{\boldsymbol{\theta}}}{d\mathbb{P}_{\boldsymbol{\alpha}}}} - 1\right) d\mathbb{P}_{n} \right\}$$

and the estimate of the parameter θ_0 , with escort parameter θ , is defined by

$$\widehat{\boldsymbol{\alpha}}_{H}(\boldsymbol{\theta}) := \arg\sup_{\boldsymbol{\alpha} \in \boldsymbol{\Theta}} \left\{ \int \left(2 - 2\sqrt{\frac{d\mathbb{P}_{\boldsymbol{\alpha}}}{d\mathbb{P}_{\boldsymbol{\theta}}}} \right) d\mathbb{P}_{\boldsymbol{\theta}} - \int 2\left(\sqrt{\frac{d\mathbb{P}_{\boldsymbol{\theta}}}{d\mathbb{P}_{\boldsymbol{\alpha}}}} - 1\right) d\mathbb{P}_{n} \right\}.$$

• All the above examples are particular cases of the so-called "power divergences", which are defined through the class of convex real valued functions, for γ in $\mathbb{R}\setminus\{0,1\}$,

$$x \in \mathbb{R}_+^* \to \varphi_{\gamma}(x) := \frac{x^{\gamma} - \gamma x + \gamma - 1}{\gamma(\gamma - 1)}.$$

The estimate of $D_{\gamma}(\boldsymbol{\theta}, \boldsymbol{\theta}_0)$ is given by

$$\widehat{D}_{\gamma}(\boldsymbol{\theta}, \boldsymbol{\theta}_{0}) = \sup_{\boldsymbol{\alpha} \in \boldsymbol{\Theta}} \left\{ \int \frac{1}{\gamma - 1} \left(\left(\frac{\mathrm{d}\mathbb{P}_{\boldsymbol{\theta}}}{\mathrm{d}\mathbb{P}_{\boldsymbol{\alpha}}} \right)^{\gamma - 1} - 1 \right) \mathrm{d}\mathbb{P}_{\boldsymbol{\theta}} - \int \frac{1}{\gamma} \left(\left(\frac{\mathrm{d}\mathbb{P}_{\boldsymbol{\theta}}}{\mathrm{d}\mathbb{P}_{\boldsymbol{\alpha}}} \right)^{\gamma} - 1 \right) \mathrm{d}\mathbb{P}_{n} \right\}$$

$$(4.1)$$

and the parameter estimate is defined by

$$\widehat{\boldsymbol{\alpha}}_{\gamma}(\boldsymbol{\theta}) = -\arg\sup_{\boldsymbol{\alpha}\in\boldsymbol{\Theta}} \left\{ \int \frac{1}{\gamma - 1} \left(\left(\frac{\mathrm{d}\mathbb{P}_{\boldsymbol{\theta}}}{\mathrm{d}\mathbb{P}_{\boldsymbol{\alpha}}} \right)^{\gamma - 1} - 1 \right) \mathrm{d}\mathbb{P}_{\boldsymbol{\theta}} - \int \frac{1}{\gamma} \left(\left(\frac{\mathrm{d}\mathbb{P}_{\boldsymbol{\theta}}}{\mathrm{d}\mathbb{P}_{\boldsymbol{\alpha}}} \right)^{\gamma} - 1 \right) \mathrm{d}\mathbb{P}_{n} \right\}.$$
(4.2)

Remark 4.1. The computation of the estimate $\widehat{\alpha}_{\phi}(\theta)$ requires calculus of the integral in the formula (2.6). This integral can be explicitly calculated for the most standard parametric models. Below, we give a closed-form expression for Normal, log-Normal, Exponential, Gamma, Weilbull and Pareto density models. Hence, the computation of $\widehat{\alpha}_{\phi}(\theta)$ can be performed by any standard non linear optimization code. Unfortunately, the explicit formula of $\widehat{\alpha}_{\phi}(\theta)$, generally, can not be derived, which also is the case for the ML method. In practical problems, to obtain the estimate $\widehat{\alpha}_{\phi}(\theta)$, one can use the Newton-Raphson algorithm taking as initial point the escort parameter θ . This algorithm, is a powerful technique for solving equations numerically, performs well since the the objective functions $\alpha \in \Theta \mapsto \mathbb{P}_{\theta_0}h(\theta, \alpha)$ are concave and the estimated parameter is unique for functions $\alpha \in \Theta \mapsto \mathbb{P}_nh(\theta, \alpha)$, for instance, refer to Broniatowski and Keziou (2009, Remark 3.5).

4.1. Example of normal density. Consider the case of power divergences and the normal model

$$\{N(\boldsymbol{\theta}, \boldsymbol{\sigma}^2) : (\boldsymbol{\theta}, \boldsymbol{\sigma}^2) \in \boldsymbol{\Theta} = \mathbb{R} \times \mathbb{R}_+^* \}$$
.

Set

$$p_{\theta,\sigma}(x) = \frac{1}{\sigma\sqrt{2\pi}} \exp\left\{-\frac{1}{2}\left(\frac{x-\theta}{\sigma}\right)^2\right\}$$

Simple calculus gives, for γ in $\mathbb{R}\setminus\{0,1\}$,

$$\frac{1}{\gamma - 1} \int \left(\frac{d\mathbb{P}_{\boldsymbol{\theta}, \boldsymbol{\sigma}_{1}}(x)}{d\mathbb{P}_{\boldsymbol{\alpha}, \boldsymbol{\sigma}_{2}}(x)} \right)^{\gamma - 1} d\mathbb{P}_{\boldsymbol{\theta}, \boldsymbol{\sigma}_{1}}(x) dx$$

$$= \frac{1}{\gamma - 1} \frac{\boldsymbol{\sigma}_{1}^{-(\gamma - 1)} \boldsymbol{\sigma}_{2}^{\gamma}}{\sqrt{\gamma \boldsymbol{\sigma}_{2}^{2} - (\gamma - 1) \boldsymbol{\sigma}_{1}^{2}}} \exp \left\{ \frac{\gamma(\gamma - 1)(\boldsymbol{\theta} - \boldsymbol{\alpha})^{2}}{2(\gamma \boldsymbol{\sigma}_{2}^{2} - (\gamma - 1) \boldsymbol{\sigma}_{1}^{2})} \right\}.$$

This yields to

$$\widehat{D}_{\gamma}((\boldsymbol{\theta}, \boldsymbol{\sigma}_{1}), (\boldsymbol{\theta}_{0}, \boldsymbol{\sigma}_{0}))
= \sup_{\boldsymbol{\alpha}, \boldsymbol{\sigma}_{2}} \left\{ \frac{1}{\gamma - 1} \frac{\boldsymbol{\sigma}_{1}^{-(\gamma - 1)} \boldsymbol{\sigma}_{2}^{\gamma}}{\sqrt{\gamma \boldsymbol{\sigma}_{2}^{2} - (\gamma - 1) \boldsymbol{\sigma}_{1}^{2}}} \exp \left\{ \frac{\gamma(\gamma - 1)(\boldsymbol{\theta} - \boldsymbol{\alpha})^{2}}{2(\gamma \boldsymbol{\sigma}_{2}^{2} - (\gamma - 1) \boldsymbol{\sigma}_{1}^{2})} \right\}
- \frac{1}{\gamma n} \sum_{i=1}^{n} \left(\frac{\boldsymbol{\sigma}_{2}}{\boldsymbol{\sigma}_{1}} \right)^{\gamma} \exp \left\{ -\frac{\gamma}{2} \left(\left(\frac{\mathbf{X}_{i} - \boldsymbol{\theta}}{\boldsymbol{\sigma}_{1}} \right)^{2} - \left(\frac{\mathbf{X}_{i} - \boldsymbol{\alpha}}{\boldsymbol{\sigma}_{2}} \right)^{2} \right) \right\} - \frac{1}{\gamma(\gamma - 1)} \right\}.$$

In the particular case, $\mathbb{P}_{\theta} \equiv \mathcal{N}(\theta, 1)$, it follows that, for $\gamma \in \mathbb{R} \setminus \{0, 1\}$,

$$\widehat{D}_{\gamma}(\boldsymbol{\theta}, \boldsymbol{\theta}_{0}) := \sup_{\boldsymbol{\alpha}} \int h(\boldsymbol{\theta}, \boldsymbol{\alpha}) d\mathbb{P}_{n}
= \sup_{\boldsymbol{\alpha}} \left\{ \frac{1}{\gamma - 1} \exp\left\{ \frac{\gamma(\gamma - 1)(\boldsymbol{\theta} - \boldsymbol{\alpha})^{2}}{2} \right\}
- \frac{1}{\gamma n} \sum_{i=1}^{n} \exp\left\{ - \frac{\gamma}{2} (\boldsymbol{\theta} - \boldsymbol{\alpha})(\boldsymbol{\theta} + \boldsymbol{\alpha} - 2\mathbf{X}_{i}) \right\} - \frac{1}{\gamma(\gamma - 1)} \right\}.$$

For $\gamma = 0$,

$$\widehat{D}_{\mathrm{KL_{m}}}(\boldsymbol{\theta}, \boldsymbol{\theta}_{0}) := \sup_{\boldsymbol{\alpha}} \int h(\boldsymbol{\theta}, \boldsymbol{\alpha}) \, \mathrm{d}\mathbb{P}_{n} \\
= \sup_{\boldsymbol{\alpha}} \left\{ \frac{1}{2n} \sum_{i=1}^{n} (\boldsymbol{\theta} - \boldsymbol{\alpha}) (\boldsymbol{\theta} + \boldsymbol{\alpha} - 2\mathbf{X}_{i}) \right\},$$

which lead to the maximum likelihood estimate independently upon θ .

For $\gamma = 1$,

$$\widehat{D}_{KL}(\boldsymbol{\theta}, \boldsymbol{\theta}_0) := \sup_{\boldsymbol{\alpha}} \int h(\boldsymbol{\theta}, \boldsymbol{\alpha}) d\mathbb{P}_n$$

$$= \sup_{\boldsymbol{\alpha}} \left\{ -\frac{1}{2} (\boldsymbol{\theta} - \boldsymbol{\alpha})^2 - \frac{1}{n} \sum_{i=1}^n \exp \left\{ -\frac{1}{2} (\boldsymbol{\theta} - \boldsymbol{\alpha}) (\boldsymbol{\theta} + \boldsymbol{\alpha} - 2\mathbf{X}_i) \right\} + 1 \right\}.$$

4.2. Example of log-normal density. Consider the case of power divergences and the log-normal model

$$\left\{ p_{\boldsymbol{\theta}, \boldsymbol{\sigma}}(x) = \frac{1}{x\boldsymbol{\sigma}\sqrt{2\pi}} \exp\left\{ -\frac{1}{2} \left(\frac{\log(x) - \boldsymbol{\theta}}{\boldsymbol{\sigma}} \right)^2 \right\} : (\boldsymbol{\theta}, \boldsymbol{\sigma}^2) \in \boldsymbol{\Theta} = \mathbb{R} \times \mathbb{R}_+^*, x > 0 \right\}.$$

Simple calculus gives, for γ in $\mathbb{R}\setminus\{0,1\}$,

$$\frac{1}{\gamma - 1} \int \left(\frac{d\mathbb{P}_{\boldsymbol{\theta}, \boldsymbol{\sigma}_{1}}(x)}{d\mathbb{P}_{\boldsymbol{\alpha}, \boldsymbol{\sigma}_{2}}(x)} \right)^{\gamma - 1} d\mathbb{P}_{\boldsymbol{\theta}, \boldsymbol{\sigma}_{1}}(x) dx$$

$$= \frac{1}{\gamma - 1} \frac{\boldsymbol{\sigma}_{1}^{-(\gamma - 1)} \boldsymbol{\sigma}_{2}^{\gamma}}{\sqrt{\gamma \boldsymbol{\sigma}_{2}^{2} - (\gamma - 1) \boldsymbol{\sigma}_{1}^{2}}} \exp \left\{ \frac{\gamma(\gamma - 1)(\boldsymbol{\theta} - \boldsymbol{\alpha})^{2}}{2(\gamma \boldsymbol{\sigma}_{2}^{2} - (\gamma - 1) \boldsymbol{\sigma}_{1}^{2})} \right\}.$$

This yields to

$$\widehat{D}_{\gamma}((\boldsymbol{\theta}, \boldsymbol{\sigma}_{1}), (\boldsymbol{\theta}_{0}, \boldsymbol{\sigma}_{0}))
= \sup_{\boldsymbol{\alpha}, \boldsymbol{\sigma}_{2}} \left\{ \frac{1}{\gamma - 1} \frac{\boldsymbol{\sigma}_{1}^{-(\gamma - 1)} \boldsymbol{\sigma}_{2}^{\gamma}}{\sqrt{\gamma \boldsymbol{\sigma}_{2}^{2} - (\gamma - 1) \boldsymbol{\sigma}_{1}^{2}}} \exp\left\{ \frac{\gamma(\gamma - 1)(\boldsymbol{\theta} - \boldsymbol{\alpha})^{2}}{2(\gamma \boldsymbol{\sigma}_{2}^{2} - (\gamma - 1) \boldsymbol{\sigma}_{1}^{2})} \right\}
- \frac{1}{\gamma n} \sum_{i=1}^{n} \left(\frac{\boldsymbol{\sigma}_{2}}{\boldsymbol{\sigma}_{1}} \right)^{\gamma} \exp\left\{ -\frac{\gamma}{2} \left(\left(\frac{\log(\mathbf{X}_{i}) - \boldsymbol{\theta}}{\boldsymbol{\sigma}_{1}} \right)^{2} - \left(\frac{\log(\mathbf{X}_{i}) - \boldsymbol{\alpha}}{\boldsymbol{\sigma}_{2}} \right)^{2} \right) \right\}
- \frac{1}{\gamma(\gamma - 1)} \right\}.$$

4.3. Example of exponential density. Consider the case of power divergences and the exponential model

$$\{p_{\boldsymbol{\theta}}(x) = \boldsymbol{\theta} \exp(-\boldsymbol{\theta}x) : \boldsymbol{\theta} \in \Theta = \mathbb{R}_+^* \}.$$

We have, for γ in $\mathbb{R}\setminus\{0,1\}$,

$$\frac{1}{\gamma - 1} \int \left(\frac{d\mathbb{P}_{\boldsymbol{\theta}}(x)}{d\mathbb{P}_{\boldsymbol{\alpha}}(x)} \right)^{\gamma - 1} d\mathbb{P}_{\boldsymbol{\theta}}(x) dx = \left(\frac{\boldsymbol{\theta}}{\boldsymbol{\alpha}} \right)^{(\gamma - 1)} \left(\frac{\boldsymbol{\theta}}{\boldsymbol{\theta} \gamma (\gamma - 1) - \boldsymbol{\alpha} (\gamma - 1)^2} \right). \tag{4.3}$$

Then using this last equality, one finds

$$\widehat{D}_{\gamma}(\boldsymbol{\theta}, \boldsymbol{\theta}_{0}) = \sup_{\boldsymbol{\alpha}} \left\{ \left(\frac{\boldsymbol{\theta}}{\boldsymbol{\alpha}} \right)^{(\gamma-1)} \left(\frac{\boldsymbol{\theta}}{\boldsymbol{\theta} \gamma (\gamma - 1) - \boldsymbol{\alpha} (\gamma - 1)^{2}} \right) - \frac{1}{\gamma n} \sum_{i=1}^{n} \left(\frac{\boldsymbol{\theta}}{\boldsymbol{\alpha}} \right)^{\gamma} \exp \left\{ -\gamma \left((\boldsymbol{\theta} \mathbf{X}_{i}) - (\boldsymbol{\alpha} \mathbf{X}_{i}) \right) \right\} - \frac{1}{\gamma (\gamma - 1)} \right\}.$$

In more general case, we may consider the gamma density combined with the power divergence. The Gamma model is defined by

$$\left\{p_{\boldsymbol{\theta}}(x;k) := \boldsymbol{\theta}^k x^{k-1} \frac{\exp\left(-x\boldsymbol{\theta}\right)}{\Gamma(k)} : k, \boldsymbol{\theta} \ge 0\right\},\,$$

where $\Gamma(\cdot)$ is the Gamma function

$$\Gamma(k) := \int_0^\infty x^{k-1} \exp(-x) dx.$$

Simple calculus gives, for γ in $\mathbb{R}\setminus\{0,1\}$,

$$\frac{1}{\gamma - 1} \int \left(\frac{\mathrm{d} \mathbb{P}_{\boldsymbol{\theta}; k}(x)}{\mathrm{d} \mathbb{P}_{\boldsymbol{\alpha}; k}(x)} \right)^{\gamma - 1} \, \mathrm{d} \mathbb{P}_{\boldsymbol{\theta}; k}(x) dx = \left(\frac{\boldsymbol{\theta}}{\boldsymbol{\alpha}} \right)^{k(\gamma - 1)} \left(\frac{\boldsymbol{\theta}}{\boldsymbol{\theta} \gamma - \boldsymbol{\alpha}(\gamma - 1)} \right)^{k} \frac{1}{\gamma - 1},$$

which implies that

$$\widehat{D}_{\gamma}(\boldsymbol{\theta}, \boldsymbol{\theta}_{0}) = \sup_{\boldsymbol{\alpha}} \left\{ \left(\frac{\boldsymbol{\theta}}{\boldsymbol{\alpha}} \right)^{k(\gamma-1)} \left(\frac{\boldsymbol{\theta}}{\boldsymbol{\theta}\gamma - \boldsymbol{\alpha}(\gamma-1)} \right)^{k} \frac{1}{\gamma-1} - \frac{1}{\gamma n} \sum_{i=1}^{n} \left(\frac{\boldsymbol{\theta}}{\boldsymbol{\alpha}} \right)^{k\gamma} \exp \left\{ -\gamma \left((\boldsymbol{\theta} \mathbf{X}_{i}) - (\boldsymbol{\alpha} \mathbf{X}_{i}) \right) \right\} - \frac{1}{\gamma(\gamma-1)} \right\}.$$

4.4. **Example of Weibull density.** Consider the case of power divergences and the Weibull density model, with the assumption that $k \in \mathbb{R}_+^*$ is known and $\boldsymbol{\theta}$ is the parameter of interest to be estimated, recall that

$$\left\{ p_{\boldsymbol{\theta}}(x) = \frac{k}{\boldsymbol{\theta}} \left(\frac{x}{\boldsymbol{\theta}} \right)^{k-1} \exp\left(-\left(\frac{x}{\boldsymbol{\theta}} \right)^k \right) : \boldsymbol{\theta} \in \boldsymbol{\Theta} = \mathbb{R}_+^*, x \ge 0 \right\}.$$

Routine algebra gives, for γ in $\mathbb{R}\setminus\{0,1\}$,

$$\frac{1}{\gamma - 1} \int \left(\frac{\mathrm{d} \mathbb{P}_{\boldsymbol{\theta}; k}(x)}{\mathrm{d} \mathbb{P}_{\boldsymbol{\alpha}; k}(x)} \right)^{\gamma - 1} \, \mathrm{d} \mathbb{P}_{\boldsymbol{\theta}; k}(x) dx = \left(\frac{\boldsymbol{\alpha}}{\boldsymbol{\theta}} \right)^{k(\gamma - 1)} \left(\frac{1}{\gamma - \left(\frac{\boldsymbol{\theta}}{\boldsymbol{\alpha}} \right)^k (\gamma - 1)} \right) \frac{1}{\gamma - 1},$$

which implies that

$$\widehat{D}_{\gamma}(\boldsymbol{\theta}, \boldsymbol{\theta}_{0}) = \sup_{\boldsymbol{\alpha}} \left\{ \left(\frac{\boldsymbol{\alpha}}{\boldsymbol{\theta}} \right)^{k(\gamma-1)} \left(\frac{1}{\gamma - \left(\frac{\boldsymbol{\theta}}{\boldsymbol{\alpha}} \right)^{k} (\gamma - 1)} \right) \frac{1}{\gamma - 1} - \frac{1}{\gamma n} \sum_{i=1}^{n} \left(\frac{\boldsymbol{\alpha}}{\boldsymbol{\theta}} \right)^{k\gamma} \exp \left\{ -\gamma \left(\left(\frac{\mathbf{X}_{i}}{\boldsymbol{\theta}} \right)^{k} - \left(\frac{\mathbf{X}_{i}}{\boldsymbol{\alpha}} \right)^{k} \right) \right\} - \frac{1}{\gamma(\gamma - 1)} \right\}.$$

4.5. Example of the Pareto density. Consider the case of power divergences and the Pareto density

$$\left\{ p_{\boldsymbol{\theta}}(x) := \frac{\boldsymbol{\theta}}{x^{\boldsymbol{\theta}+1}} : \ x > 1; \ \boldsymbol{\theta} \in \mathbb{R}_+^* \right\}.$$

Simple calculus gives, for γ in $\mathbb{R}\setminus\{0,1\}$,

$$\frac{1}{\gamma - 1} \int \left(\frac{d\mathbb{P}_{\boldsymbol{\theta}}(x)}{d\mathbb{P}_{\boldsymbol{\alpha}}(x)} \right)^{\gamma - 1} d\mathbb{P}_{\boldsymbol{\theta}}(x) dx = \left(\frac{\boldsymbol{\theta}}{\boldsymbol{\alpha}} \right)^{(\gamma - 1)} \left(\frac{\boldsymbol{\theta}}{\boldsymbol{\theta} \gamma (\gamma - 1) - \boldsymbol{\alpha} (\gamma - 1)^2} \right). \tag{4.4}$$

As before, using this last equality, one finds

$$\widehat{D}_{\gamma}(\boldsymbol{\theta}, \boldsymbol{\theta}_{0}) = \sup_{\boldsymbol{\alpha}} \left\{ \left(\frac{\boldsymbol{\theta}}{\boldsymbol{\alpha}} \right)^{(\gamma-1)} \left(\frac{\boldsymbol{\theta}}{\boldsymbol{\theta} \gamma (\gamma - 1) - \boldsymbol{\alpha} (\gamma - 1)^{2}} \right) - \frac{1}{\gamma n} \sum_{i=1}^{n} \left(\frac{\boldsymbol{\theta}}{\boldsymbol{\alpha}} \right)^{\gamma} \mathbf{X}_{i}^{\{-\gamma(\boldsymbol{\theta} - \boldsymbol{\alpha})\}} - \frac{1}{\gamma(\gamma - 1)} \right\}.$$

For $\gamma = 0$,

$$\widehat{D}_{\mathrm{KL_{m}}}(\boldsymbol{\theta}, \boldsymbol{\theta}_{0}) := \sup_{\boldsymbol{\alpha}} \int h(\boldsymbol{\theta}, \boldsymbol{\alpha}) \, \mathrm{d}\mathbb{P}_{n} \\
= \sup_{\boldsymbol{\alpha}} \left\{ -\frac{1}{n} \sum_{i=1}^{n} \left\{ \log \left(\frac{\boldsymbol{\theta}}{\boldsymbol{\alpha}} \right) - (\boldsymbol{\theta} - \boldsymbol{\alpha}) \log (\mathbf{X}_{i}) \right\} \right\},$$

which lead to the maximum likelihood estimate, given by

$$\left(\frac{1}{n}\sum_{i=1}^{n}\log\left(\mathbf{X}_{i}\right)\right)^{-1},$$

independently upon $\boldsymbol{\theta}$.

Remark 4.2. The choice of divergence, i.e., the statistical criterion, depends crutially on the problem at hand. For example, the χ^2 -divergence among various divergences in the nonstandard problem (e.g., boundary problem estiamtion) is more appropriate. The idea is to include the parameter domain Θ into an enlarged space,

say Θ_e , in order to render the boundary value an interior point of the new parameter space, Θ_e . Indeed, Kullback-Leibler, modified Kullback-Leibler, modified χ^2 , and Hellinger divergences are infinite when $d\mathbb{Q}/d\mathbb{P}$ takes negative values on non negliqible (with respect to \mathbb{P}) subset of the support of \mathbb{P} , since the corresponding $\phi(\cdot)$ is infinite on $(-\infty,0)$, when $\boldsymbol{\theta}$ belongs to $\boldsymbol{\Theta}_e \backslash \boldsymbol{\Theta}$. This problem does not hold in the case of χ^2 -divergence, in fact, the corresponding $\phi(\cdot)$ is finite on \mathbb{R} , for more details refer to Bouzebda and Keziou (2008, 2010a,b), consult also Broniatowski and Keziou (2009) and Broniatowski and Leorato (2006) for related matter. It is well known that when the underlying model is misspecified or when the data are contaminated the maximum likelihood or other classical parametric methods may be severely affected and lead to very poor results. Therefore, robust methods, which automatically circumvent the contamination effects and model misspecification, can be used to provide a compromise between efficient classical parametric methods and the semi-parametric approach provided they are reasonably efficient at the model, this problem has been investigated in Basu et al. (1998, 2006). In Bouzebda and Keziou (2010a,b), simulation results show that the choice of χ^2 -divergence has good properties in terms of efficiency-robustness. We mention that some progress has been made on automatic data-based selection of the tuning parameter $\alpha > 0$, appearing in formula (1) of Basu et al. (2006), the interested reader is referred to Hong and Kim (2001) and Warwick and Jones (2005). It is mentioned in Tsukahara (2005), where semiparametric minimum distance estimators are considered, that the MLE or inversion-type estimators involve solving a nonlinear equation which depends on some initial value. The second difficulty is that the objective function is not convex in θ , in general, which give the situation of multiple roots. Thus in general, "good" consistent initial estimate are necessary and the $D\phi DE$ should serve that purpose.

5. Random right censoring

Let $T = T_1, ..., T_n$ be i.i.d. survival times with continuous survival function $1 - F_{\theta_0}(\cdot) = 1 - \mathbb{P}_{\theta_0}(T \leq \cdot)$ and $C_1, ..., C_n$ be independent censoring times with d.f. $G(\cdot)$. In the censoring set-up, we observe only the pair $Y_i = \min(T_i, C_i)$ and $\delta_i = \mathbb{1}\{T_i \leq C_i\}$, where $\mathbb{1}\{\cdot\}$ is the indicator function of the event $\{\cdot\}$, which designs whether an observation has been censored or not. Let $(Y_1, \delta_1), ..., (Y_n, \delta_n)$ denote

the observed data points and

$$t(1) < t(2) < \dots < t(k)$$

be the k distinct death times. Now define the death set and risk set as follows, for $j=1,\ldots,k,$

$$D(j) := \{i : y_i = t(j), \delta_i = 1\}$$

and

$$R(j) := \{i : y_i \ge t(j)\}.$$

The Kaplan and Meier (1958)'s estimator of $1 - F_{\theta_0}(\cdot)$, denoted here by $1 - \widehat{F}_n(\cdot)$, may be written as follows

$$1 - \widehat{F}_n(t) := \prod_{j=1}^k \left(1 - \frac{\sum_{q \in D(j)} 1}{\sum_{q \in R(j)} 1} \right)^{1\{T_{(j)} \le t\}}.$$

One may define a generally exchangeable weighted bootstrap scheme for the Kaplan-Meier estimator and related functionals as follows, cf. James (1997, p. 1598),

$$1 - \widehat{F}_n^*(t) := \prod_{j=1}^k \left(1 - \frac{\sum_{q \in D(j)} W_{nq}}{\sum_{q \in R(j)} W_{nq}} \right)^{\mathbb{1}\{T(j) \le t\}}$$

Let ψ be F_{θ_0} -integrable and put

$$\Psi_n := \int \psi(u) d\widehat{\mathbb{P}}_n^*(u) = \sum_{j=1}^k \Upsilon_{jn} \psi(T_{(j)}),$$

where

$$\Upsilon_{jn} := \left(\frac{\sum_{q \in D(j)} W_{nq}}{\sum_{q \in R(j)} W_{nq}}\right) \prod_{k=1}^{j-1} \left(\frac{\sum_{q \in D(k)} W_{nq}}{\sum_{q \in R(k)} W_{nq}}\right).$$

Note that we have used the following identity. Let a_i , i = 1, ..., k, b_i , i = 1, ..., k, be real numbers

$$\prod_{i=1}^{k} a_i - \prod_{i=1}^{k} b_i = \sum_{i=1}^{k} (a_i - b_i) \prod_{j=1}^{i-1} b_j \prod_{h=1+i}^{k} a_h.$$

In the similar way, we define a more appropriate representation, that will be used in the sequel, as follows

$$\Psi_n = \int \psi(u) d\widehat{\mathbb{P}}_n^*(u) = \sum_{j=1}^n \pi_{jn} \psi(Y_{j:n}),$$

where, for $1 \le j \le n$,

$$\pi_{jn} := \delta_{j:n} \left(\frac{\sum_{q \in D(j)} W_{nq}}{\sum_{q \in R(j)} W_{nq}} \right) \prod_{k=1}^{j-1} \left(\frac{\sum_{q \in D(k)} W_{nq}}{\sum_{q \in R(k)} W_{nq}} \right)^{\delta_{k:n}}.$$

Here, $Y_{1:n} \leq \cdots \leq Y_{n:n}$ are ordered Y-values and $\delta_{i:n}$ denotes the concomitant associated with $Y_{i:n}$. Hence we may write

$$\widehat{\mathbb{P}}_n^* := \sum_{j=1}^n \pi_{jn} \delta_{Y_{i:n}} \tag{5.1}$$

For the right censoring situation, the bootstrap $D\phi DE$'s, is defined by replacing \mathbb{P}_n in (2.7) by $\widehat{\mathbb{P}}_n^*$, that is

$$\widehat{\boldsymbol{\alpha}}_n(\boldsymbol{\theta}) := \arg \sup_{\boldsymbol{\alpha} \in \boldsymbol{\Theta}} \int h(\boldsymbol{\theta}, \boldsymbol{\alpha}) d\widehat{\mathbb{P}}_n^*, \quad \boldsymbol{\theta} \in \boldsymbol{\Theta}.$$
 (5.2)

The corresponding estimating equation for the unknown parameter is then given by

$$\int \frac{\partial}{\partial \boldsymbol{\alpha}} h(\boldsymbol{\theta}, \boldsymbol{\alpha}) d\widehat{\mathbb{P}}_n^* = 0, \tag{5.3}$$

where we recall that

$$h(\boldsymbol{\theta}, \boldsymbol{\alpha}, x) := \int \phi' \left(\frac{\mathrm{d} \mathbb{P}_{\boldsymbol{\theta}}}{\mathrm{d} \mathbb{P}_{\boldsymbol{\alpha}}} \right) \ \mathrm{d} \mathbb{P}_{\boldsymbol{\theta}} - \left[\frac{\mathrm{d} \mathbb{P}_{\boldsymbol{\theta}}(x)}{\mathrm{d} \mathbb{P}_{\boldsymbol{\alpha}}(x)} \phi' \left(\frac{\mathrm{d} \mathbb{P}_{\boldsymbol{\theta}}(x)}{\mathrm{d} \mathbb{P}_{\boldsymbol{\alpha}}(x)} \right) - \phi \left(\frac{\mathrm{d} \mathbb{P}_{\boldsymbol{\theta}}(x)}{\mathrm{d} \mathbb{P}_{\boldsymbol{\alpha}}(x)} \right) \right].$$

Formula (5.2) defines a family of M-estimator for censored data. In the case of the power divergences family (2.1), it follows that from (4.1)

$$\int h(\boldsymbol{\theta}, \boldsymbol{\alpha}) d\widehat{\mathbb{P}}_n = \frac{1}{\gamma - 1} \int \left(\frac{d\mathbb{P}_{\boldsymbol{\theta}}}{d\mathbb{P}_{\boldsymbol{\alpha}}} \right)^{\gamma - 1} d\mathbb{P}_{\boldsymbol{\theta}} - \frac{1}{\gamma} \int \left[\left(\frac{d\mathbb{P}_{\boldsymbol{\theta}}}{d\mathbb{P}_{\boldsymbol{\alpha}}} \right)^{\gamma} - 1 \right] d\widehat{\mathbb{P}}_n - \frac{1}{\gamma - 1},$$

where

$$\widehat{\mathbb{P}}_n := \sum_{i=1}^n \omega_{jn} \delta_{Y_{i:n}},$$

and, for $1 \le j \le n$,

$$\omega_{jn} = \frac{\delta_{j:n}}{n-j+1} \prod_{i=1}^{j-1} \left[\frac{n-i}{n-i+1} \right]^{\delta_{i:n}}.$$

Consider the lifetime distribution to be the one parameter exponential $\exp(\boldsymbol{\theta})$ with density $\boldsymbol{\theta}e^{-\boldsymbol{\theta}x}$, $x \geq 0$. Following Stute (1995), the Kaplan-Meier integral $\int h(\boldsymbol{\theta}, \boldsymbol{\alpha}) d\widehat{\mathbb{P}}_n$ may be written as

$$\sum_{j=1}^{n} \omega_{jn} h(\boldsymbol{\theta}, \boldsymbol{\alpha}, Y_{j:n}).$$

The MLE of θ_0 is given by

$$\widehat{\boldsymbol{\theta}}_{n,MLE} = \frac{\sum_{j=1}^{n} \delta_j}{\sum_{j=1}^{n} Y_j},\tag{5.4}$$

and the approximate MLE (AMLE) of Oakes (1986) is defined by

$$\widehat{\boldsymbol{\theta}}_{n,AMLE} = \frac{\sum_{j=1}^{n} \delta_j}{\sum_{j=1}^{n} \omega_{jn} Y_{j:n}}.$$
(5.5)

We infer from (4.3), that, for $\gamma \in \mathbb{R} \setminus \{0, 1\}$,

$$\int h(\boldsymbol{\theta}, \boldsymbol{\alpha}) d\widehat{\mathbb{P}}_{n} = \frac{\boldsymbol{\theta}^{\gamma} \boldsymbol{\alpha}^{1-\gamma}}{(\gamma - 1) \left[\gamma \boldsymbol{\theta} + (1 - \gamma) \boldsymbol{\alpha} \right]} - \frac{1}{\gamma} \sum_{j=1}^{n} \omega_{jn} \left[\left(\frac{\boldsymbol{\theta}}{\boldsymbol{\alpha}} \right)^{\gamma} \exp \left\{ -\gamma (\boldsymbol{\theta} - \boldsymbol{\alpha}) Y_{j:n} \right\} - 1 \right].$$

For $\gamma = 0$,

$$\int h(\boldsymbol{\theta}, \boldsymbol{\alpha}) d\widehat{\mathbb{P}}_n = \sum_{i=1}^n \omega_{jn} \left[(\boldsymbol{\theta} - \boldsymbol{\alpha}) Y_{j:n} - \log \left(\frac{\boldsymbol{\theta}}{\boldsymbol{\alpha}} \right) \right].$$

Observe that this divergence leads to the AMLE, independently upon the value of $\boldsymbol{\theta}.$

For $\gamma = 1$,

$$\int h(\boldsymbol{\theta}, \boldsymbol{\alpha}) d\widehat{\mathbb{P}}_n = \log \left(\frac{\boldsymbol{\theta}}{\boldsymbol{\alpha}} \right) - \frac{(\boldsymbol{\theta} - \boldsymbol{\alpha})}{\boldsymbol{\theta}} - \sum_{i=1}^n \omega_{jn} \left[\frac{\boldsymbol{\theta}}{\boldsymbol{\alpha}} \exp \left(-(\boldsymbol{\theta} - \boldsymbol{\alpha}) Y_{j:n} \right) - 1 \right].$$

For more details about dual ϕ -divergence estimators in right censoring we refer to Cherfi (2011a), we leave this study open for future research. We mention that the bootstrapped estimators, in this framework, are obtained by replacing the weights ω_{jn} by π_{jn} in the preceding formulas.

6. Simulations

In this section, series of experiments were conducted in order to examine the performance of the proposed random weighted bootstrap procedure of the $D\phi DE$'s, defined in (3.1). We provide numerical illustrations regarding the mean squared error (MSE) and the coverage probabilities. The computing program codes were implemented in R.

The values of γ are chosen to be -1, 0, 0.5, 1, 2, which corresponds, as indicated above, to the well known standard divergences: χ_m^2 -divergence, KL_m , the Hellinger

distance, KL and the χ^2 -divergence respectively. The samples of sizes considered in our simulations are 25, 50, 75, 100, 150, 200 and the estimates, $D\phi DE$'s $\widehat{\alpha}_{\phi}(\boldsymbol{\theta})$, are obtained from 500 independent runs. The value of escort parameter θ is taken to be the MLE, which, under the model, is a consistent estimate of θ_0 , and the limit distribution of the $D\phi DE$ $\widehat{\alpha}_{\phi}(\boldsymbol{\theta}_0)$, in this case, has variance which indeed coincides with the MLE, for more details on this subject, we refer to Keziou (2003, Theorem 2.2, (1) (b)), as it is mentioned in Section 3.1. The bootstrap weights are chosen to be

$$(W_{n1},\ldots,W_{nn}) \sim \text{Dirichlet}(n;1,\ldots,1).$$

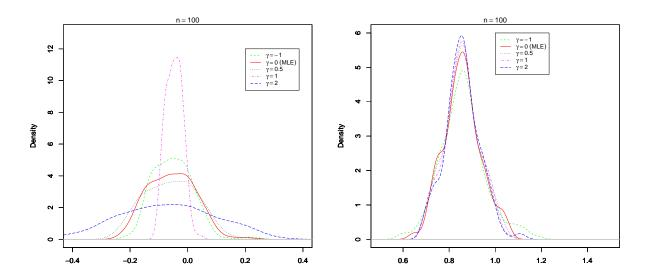


FIGURE 3. Densities of the estimates.

In Figure 3, we plot the densities of the different estimates, it shows that the proposed estimators perform reasonably well.

Tables 1 and 2 provide the MSE of various estimates under the Normal model $N(\theta_0 = 0, 1)$. Here, we mention that the KL based estimator ($\gamma = 1$) is more efficient than the others competitors.

Tables 3 and 4 provide the MSE of various estimates under the Exponential model $\exp(\theta_0 = 1)$. As expected, the MLE produces most efficient estimators. A close

look at the results of the simulations show that the D ϕ DE's perform well under the model. For large sample size n=200, the estimator based on the Hellinger distance is equivalent to that of the MLE. Indeed in terms of empirical MSE the D ϕ DE with $\gamma=0.5$ produces the same MSE as the MLE, while the performance of the other estimators is comparable.

Table 1. MSE of the estimates for the Normal distribution, B=500

	n = 25	n = 50	n = 75	n = 100	n = 150	n = 200
γ						
-1	0.0687	0.0419	0.0288	0.0210	0.0135	0.0107
0	0.0647	0.0373	0.0255	0.0192	0.0127	0.0101
0.5	0.0668	0.0379	0.0257	0.0194	0.0128	0.0101
1	0.0419	0.0217	0.0143	0.0108	0.0070	0.0057
2	0.0931	0.0514	0.0331	0.0238	0.0148	0.0112

Table 2. MSE of the estimates for the Normal distribution, B=1000

	n=25	n = 50	n = 75	n = 100	n = 150	n = 200
γ						
-1	0.0716	0.0432	0.0285	0.0224	0.0147	0.0099
0	0.0670	0.0385	0.0255	0.0202	0.0136	0.0093
0.5	0.0684	0.0391	0.0258	0.0203	0.0137	0.0093
1	0.0441	0.0230	0.0143	0.0116	0.0078	0.0049
2	0.0900	0.0522	0.0335	0.0246	0.0156	0.0103

Tables 5, 6, 7 and 8, provide the empirical coverage probabilities of the corresponding 0.95 weighted bootstrap confidence intervals based on B=500,1000 weighted bootstrap estimators. Notice that the empirical coverage probabilities as in any other inferential context, the greater the sample size, the better. From the results reported in these tables, we find that for large values of the sample size n, the empirical coverage probabilities are all close to the nominal level. One can see that the D ϕ DE with $\gamma=2$ has the best empirical coverage probability which is near the assigned nominal level.

Table 3. MSE of the estimates for the Exponential distribution, B=500

	n=25	n = 50	n = 75	n = 100	n = 150	n = 200
γ						
-1	0.0729	0.0435	0.0313	0.0215	0.0146	0.0117
0	0.0708	0.0405	0.0280	0.0195	0.0131	0.0104
0.5	0.0727	0.0415	0.0282	0.0197	0.0131	0.0105
1	0.0786	0.0446	0.0296	0.0207	0.0136	0.0108
2	0.1109	0.0664	0.0424	0.0289	0.0178	0.0132

Table 4. MSE of the estimates for the Exponential distribution, B=1000

	n = 25	n = 50	n = 75	n = 100	n = 150	n = 200
γ						
-1	0.0670	0.0444	0.0295	0.0243	0.0146	0.0111
0	0.0659	0.0417	0.0269	0.0216	0.0133	0.0102
0.5	0.0677	0.0427	0.0272	0.0216	0.0135	0.0102
1	0.0735	0.0458	0.0287	0.0225	0.0140	0.0106
2	0.1074	0.0697	0.0429	0.0306	0.0183	0.0133

Table 5. Empirical coverage probabilities for the Normal distribution, B=500

	n = 25	n = 50	n = 75	n = 100	n = 150	n = 200
γ						
-1	0.88	0.91	0.93	0.92	0.95	0.92
0	0.91	0.92	0.94	0.94	0.94	0.93
0.5	0.94	0.94	0.94	0.96	0.94	0.93
1	0.44	0.47	0.54	0.46	0.48	0.51
2	0.97	0.97	0.96	0.97	0.95	0.95

6.1. Right censoring case. This subsection presents some simulations for right censoring case discussed in §5. A sample is generated from $\exp(1)$ and an exponential censoring scheme is used, the censoring distribution is taken to be $\exp(1/9)$, that the proportion of censoring is 10%. To study the robustness properties of our

Table 6. Empirical coverage probabilities for the Normal distribution, B=1000

	n = 25	n = 50	n = 75	n = 100	n = 150	n = 200
γ						
-1	0.87	0.90	0.93	0.92	0.93	0.96
0	0.91	0.94	0.94	0.93	0.94	0.96
0.5	0.93	0.93	0.95	0.93	0.94	0.96
1	0.46	0.45	0.48	0.46	0.45	0.50
2	0.96	0.97	0.96	0.95	0.96	0.96

Table 7. Empirical coverage probabilities for the Exponential distribution, B=500

	n = 25	n = 50	n = 75	n = 100	n = 150	n = 200
γ						
-1	0.67	0.83	0.87	0.91	0.93	0.92
0	0.73	0.87	0.91	0.93	0.96	0.93
0.5	0.76	0.88	0.91	0.94	0.96	0.93
1	0.76	0.88	0.90	0.95	0.97	0.93
2	0.76	0.89	0.91	0.96	0.96	0.94

Table 8. Empirical coverage probabilities for the Exponential distribution, $B\!\!=\!\!1000$

	n = 25	n = 50	n = 75	n = 100	n = 150	n = 200
γ						
-1	0.70	0.79	0.90	0.91	0.92	0.91
0	0.76	0.84	0.91	0.92	0.93	0.92
0.5	0.78	0.85	0.93	0.94	0.94	0.93
1	0.78	0.87	0.94	0.94	0.95	0.94
2	0.78	0.88	0.95	0.95	0.96	0.95

estimators 20% of the observations are contaminated by $\exp(5)$. The D ϕ DE's $\widehat{\boldsymbol{\alpha}}_{\phi}(\boldsymbol{\theta})$

are calculated for samples of sizes 25, 50, 100, 150 and the hole procedure is repeated 500 times. We can see from Table 9 that the D ϕ DE's perform well under

Table 9. MSE of the estimates for the Exponential distribution under right censoring

	n = 25	n = 50	n = 100	n = 150
γ				
-1	0.1088	0.0877	0.0706	0.0563
0	0.1060	0.0843	0.0679	0.0538
0.5	0.1080	0.0860	0.0689	0.0544
1	0.1150	0.0914	0.0724	0.0567
2	0.1535	0.1276	0.1019	0.0787

the model in term of MSE, and are an attractive alternative to the AMLE.

Table 10. Empirical coverage probabilities for the Exponential distribution under right censoring

	n = 25	n = 50	n = 100	n = 150
γ				
-1	0.55	0.63	0.63	0.64
0	0.59	0.66	0.64	0.64
0.5	0.61	0.66	0.64	0.65
1	0.63	0.67	0.66	0.66
2	0.64	0.70	0.68	0.67

Table 10 shows the variation in coverage of nominal 95% asymptotic confidence intervals according to the sample size. There clearly is under coverage of the confidence intervals, the D ϕ DE's have poor coverage probabilities due to the censoring effect. However for small and moderate sized samples the D ϕ DE's associated to $\gamma = 2$ outperforms the AMLE.

Under contamination the performances of our estimators decrease considerably. Such findings are evidences for the need of more adequate procedures for right censored data.

Table 11. MSE of the estimates for the Exponential distribution under right censoring, 20% of contamination

	n = 25	n = 50	n = 100	n = 150
γ				
-1	0.1448	0.1510	0.1561	0.1591
0	0.1482	0.1436	0.1409	0.1405
0.5	0.1457	0.1402	0.1360	0.1342
1	0.1462	0.1389	0.1332	0.1300
2	0.1572	0.1442	0.1338	0.1266

Table 12. Empirical coverage probabilities for the Exponential distribution under right censoring, 20% of contamination

	n=25	n = 50	n = 100	n = 150
γ				
-1	0.44	0.49	0.54	0.57
0	0.46	0.49	0.53	0.57
0.5	0.46	0.49	0.53	0.57
1	0.45	0.49	0.53	0.57
2	0.45	0.49	0.52	0.53

Remark 6.1. In order to extract methodological recommendations for the use of an appropriate divergence, it will be interesting to conduct an extensive Monte Carlo experiments for several divergences or investigate theoretically the problem of the choice of the divergence which leads to an "optimal" (in some sense) estimate in terms of efficiency and robustness, which would go well beyond the scope of the present paper. An other challenging task is how to choose the bootstrap weights for a given divergence in order to obtain, for example, an efficient estimator.

7. Appendix

This section is devoted to the proofs of our results. The previously defined notation continues to be used below.

7.1. **Proof of Theorem 3.1.** Proceeding as van der Vaart and Wellner (1996) in their proof of the Argmax theorem, i.e., Corollary 3.2.3, it is straightforward to show the consistency of the bootstrapped estimates $\widehat{\alpha}_{\phi}^{*}(\boldsymbol{\theta})$.

Remark 7.1. Note that the proof techniques of Theorem 3.2 are largely inspired from that of Cheng and Huang (2010) and changes have been made in order to adapt them to our purpose.

7.2. **Proof of Theorem 3.2.** Keep in mind the following definitions

$$\mathbb{G}_n := \sqrt{n}(\mathbb{P}_n - \mathbb{P}_{\boldsymbol{\theta}_0})$$

and

$$\mathbb{G}_n^* := \sqrt{n}(\mathbb{P}_n^* - \mathbb{P}_n).$$

In view of the fact that $\mathbb{P}_{\boldsymbol{\theta}_0} \frac{\partial}{\partial \boldsymbol{\alpha}} h(\boldsymbol{\theta}, \boldsymbol{\theta}_0) = 0$, then a little calculation shows that

$$\mathbb{G}_{n}^{*} \frac{\partial}{\partial \boldsymbol{\alpha}} h(\boldsymbol{\theta}, \boldsymbol{\theta}_{0}) + \mathbb{G}_{n} \frac{\partial}{\partial \boldsymbol{\alpha}} h(\boldsymbol{\theta}, \boldsymbol{\theta}_{0}) \\
+ \sqrt{n} \mathbb{P}_{\boldsymbol{\theta}_{0}} \left[\frac{\partial}{\partial \boldsymbol{\alpha}} h(\boldsymbol{\theta}, \widehat{\boldsymbol{\alpha}}_{\phi}^{*}(\boldsymbol{\theta})) - \frac{\partial}{\partial \boldsymbol{\alpha}} h(\boldsymbol{\theta}, \boldsymbol{\theta}_{0}) \right] \\
= \mathbb{G}_{n}^{*} \left[\frac{\partial}{\partial \boldsymbol{\alpha}} h(\boldsymbol{\theta}, \boldsymbol{\theta}_{0}) - \frac{\partial}{\partial \boldsymbol{\alpha}} h(\boldsymbol{\theta}, \widehat{\boldsymbol{\alpha}}_{\phi}^{*}(\boldsymbol{\theta})) \right] \\
+ \mathbb{G}_{n} \left[\frac{\partial}{\partial \boldsymbol{\alpha}} h(\boldsymbol{\theta}, \boldsymbol{\theta}_{0}) - \frac{\partial}{\partial \boldsymbol{\alpha}} h(\boldsymbol{\theta}, \widehat{\boldsymbol{\alpha}}_{\phi}^{*}(\boldsymbol{\theta})) \right] \\
+ \sqrt{n} \mathbb{P}_{n}^{*} \frac{\partial}{\partial \boldsymbol{\alpha}} h(\boldsymbol{\theta}, \widehat{\boldsymbol{\alpha}}_{\phi}^{*}(\boldsymbol{\theta})).$$

Consequently, we have following inequality

$$\left\| \sqrt{n} \mathbb{P}_{\boldsymbol{\theta}_{0}} \left[\frac{\partial}{\partial \boldsymbol{\alpha}} h(\boldsymbol{\theta}, \widehat{\boldsymbol{\alpha}}_{\phi}^{*}(\boldsymbol{\theta})) - \frac{\partial}{\partial \boldsymbol{\alpha}} h(\boldsymbol{\theta}, \boldsymbol{\theta}_{0}) \right] \right\|$$

$$\leq \left\| \mathbb{G}_{n}^{*} \frac{\partial}{\partial \boldsymbol{\alpha}} h(\boldsymbol{\theta}, \boldsymbol{\theta}_{0}) \right\| + \left\| \mathbb{G}_{n} \frac{\partial}{\partial \boldsymbol{\alpha}} h(\boldsymbol{\theta}, \boldsymbol{\theta}_{0}) \right\|$$

$$+ \left\| \mathbb{G}_{n}^{*} \left[\frac{\partial}{\partial \boldsymbol{\alpha}} h(\boldsymbol{\theta}, \widehat{\boldsymbol{\alpha}}_{\phi}^{*}(\boldsymbol{\theta})) - \frac{\partial}{\partial \boldsymbol{\alpha}} h(\boldsymbol{\theta}, \boldsymbol{\theta}_{0}) \right] \right\|$$

$$+ \left\| \mathbb{G}_{n} \left[\frac{\partial}{\partial \boldsymbol{\alpha}} h(\boldsymbol{\theta}, \widehat{\boldsymbol{\alpha}}_{\phi}^{*}(\boldsymbol{\theta})) - \frac{\partial}{\partial \boldsymbol{\alpha}} h(\boldsymbol{\theta}, \boldsymbol{\theta}_{0}) \right] \right\|$$

$$+ \left\| \sqrt{n} \mathbb{P}_{n}^{*} \frac{\partial}{\partial \boldsymbol{\alpha}} h(\boldsymbol{\theta}, \widehat{\boldsymbol{\alpha}}_{\phi}^{*}(\boldsymbol{\theta})) \right\|$$

$$:= G_{1} + G_{2} + G_{3} + G_{4} + G_{5}. \tag{7.1}$$

According to Theorem 2.2 in Præstgaard and Wellner (1993), under condition (A.4), we have $G_1 = O_{\mathbb{P}_W}^o(1)$ in \mathbb{P}_{θ_0} -probability. In view of the CLT, we have $G_2 = O_{\mathbb{P}_{\theta_0}}(1)$. By applying a Taylor series expansion, we have

$$\mathbb{G}_{n}^{*} \left[\frac{\partial}{\partial \boldsymbol{\alpha}} h(\boldsymbol{\theta}, \widehat{\boldsymbol{\alpha}}_{\phi}^{*}(\boldsymbol{\theta})) - \frac{\partial}{\partial \boldsymbol{\alpha}} h(\boldsymbol{\theta}, \boldsymbol{\theta}_{0}) \right] = \left(\widehat{\boldsymbol{\alpha}}_{\phi}^{*}(\boldsymbol{\theta}) - \boldsymbol{\theta}_{0} \right)^{\top} \mathbb{G}_{n}^{*} \frac{\partial^{2}}{\partial \boldsymbol{\alpha}^{2}} h(\boldsymbol{\theta}, \overline{\boldsymbol{\alpha}}), \tag{7.2}$$

where $\overline{\boldsymbol{\alpha}}$ is between $\widehat{\boldsymbol{\alpha}}_{\phi}^{*}(\boldsymbol{\theta})$ and $\boldsymbol{\theta}_{0}$. By condition (A.5) and Theorem 2.2 in Præstgaard and Wellner (1993), we conclude that the right term in (7.2) is of order $O_{\mathbb{P}_{W}}^{o}\left(\|\widehat{\boldsymbol{\alpha}}_{\phi}^{*}(\boldsymbol{\theta})-\boldsymbol{\theta}_{0}\|\right)$ in $\mathbb{P}_{\boldsymbol{\theta}_{0}}$ -probability. The fact that $\widehat{\boldsymbol{\alpha}}_{\phi}^{*}(\boldsymbol{\theta})$ is assumed to be consistent, then, we have $G_{3}=o_{\mathbb{P}_{W}}^{o}(1)$ in $\mathbb{P}_{\boldsymbol{\theta}_{0}}$ -probability. An analogous argument yields

$$\mathbb{G}_n \left[\frac{\partial}{\partial \boldsymbol{\alpha}} h(\boldsymbol{\theta}, \widehat{\boldsymbol{\alpha}}_{\phi}^*(\boldsymbol{\theta})) - \frac{\partial}{\partial \boldsymbol{\alpha}} h(\boldsymbol{\theta}, \boldsymbol{\theta}_0) \right]$$

is of order $O_{\mathbb{P}_{\theta_0}}(\|\widehat{\boldsymbol{\alpha}}_{\phi}^*(\boldsymbol{\theta}) - \boldsymbol{\theta}_0\|)$, by the consistency of $\widehat{\boldsymbol{\alpha}}_{\phi}^*(\boldsymbol{\theta})$, we have $G_4 = o_{\mathbb{P}_W}^o(1)$ in \mathbb{P}_{θ_0} -probability. Finally, $G_5 = 0$ based on (3.2). In summary, (7.1) can be rewritten as follows

$$\left\| \sqrt{n} \mathbb{P}_{\boldsymbol{\theta}_0} \left(\frac{\partial}{\partial \boldsymbol{\alpha}} h(\boldsymbol{\theta}, \widehat{\boldsymbol{\alpha}}_{\phi}^*(\boldsymbol{\theta})) - \frac{\partial}{\partial \boldsymbol{\alpha}} h(\boldsymbol{\theta}, \boldsymbol{\theta}_0) \right) \right\| \le O_{\mathbb{P}_W}^o(1) + O_{\mathbb{P}_{\boldsymbol{\theta}_0}}^o(1)$$
 (7.3)

in \mathbb{P}_{θ_0} -probability. On the other hand, by a Taylor series expansion, we can write

$$\mathbb{P}_{\boldsymbol{\theta}_0} \left[\frac{\partial}{\partial \boldsymbol{\alpha}} h(\boldsymbol{\theta}, \boldsymbol{\alpha}) - \frac{\partial}{\partial \boldsymbol{\alpha}} h(\boldsymbol{\theta}, \boldsymbol{\theta}_0) \right] = -(\boldsymbol{\alpha} - \boldsymbol{\theta}_0)^{\top} S + O\left(\|\boldsymbol{\alpha} - \boldsymbol{\theta}_0\|^2 \right). \tag{7.4}$$

Clearly it is straightforward to combine (7.4) with (7.3), to infer the following

$$\sqrt{n} \|S\|\widehat{\boldsymbol{\alpha}}_{\phi}^{*}(\boldsymbol{\theta}) - \boldsymbol{\theta}_{0}\|\| \leq O_{\mathbb{P}_{W}}^{o}(1) + O_{\mathbb{P}_{\theta_{0}}}^{o}(1) + O_{\mathbb{P}_{W}}^{o}\left(\sqrt{n}\|\widehat{\boldsymbol{\alpha}}_{\phi}^{*}(\boldsymbol{\theta}) - \boldsymbol{\theta}_{0}\|^{2}\right)$$
(7.5)

in $\mathbb{P}_{\boldsymbol{\theta}_0}$ -probability. By considering again the consistency of $\widehat{\boldsymbol{\alpha}}_{\phi}^*(\boldsymbol{\theta})$ and condition (A.3) and making use (7.5) to complete the proof of (3.9). We next prove (3.10). Introduce

$$H_{1} := -\mathbb{G}_{n}^{*} \left[\frac{\partial}{\partial \boldsymbol{\alpha}} h(\boldsymbol{\theta}, \widehat{\boldsymbol{\alpha}}_{\phi}^{*}(\boldsymbol{\theta})) - \frac{\partial}{\partial \boldsymbol{\alpha}} h(\boldsymbol{\theta}, \boldsymbol{\theta}_{0}) \right],$$

$$H_{2} := \mathbb{G}_{n} \left[\frac{\partial}{\partial \boldsymbol{\alpha}} h(\boldsymbol{\theta}, \widehat{\boldsymbol{\alpha}}_{\phi}(\boldsymbol{\theta})) - \frac{\partial}{\partial \boldsymbol{\alpha}} h(\boldsymbol{\theta}, \boldsymbol{\theta}_{0}) \right],$$

$$H_{3} := -\mathbb{G}_{n} \left[\frac{\partial}{\partial \boldsymbol{\alpha}} h(\boldsymbol{\theta}, \widehat{\boldsymbol{\alpha}}_{\phi}^{*}(\boldsymbol{\theta})) - \frac{\partial}{\partial \boldsymbol{\alpha}} h(\boldsymbol{\theta}, \boldsymbol{\theta}_{0}) \right],$$

$$H_{4} := \sqrt{n} \mathbb{P}_{n}^{*} \frac{\partial}{\partial \boldsymbol{\alpha}} h(\boldsymbol{\theta}, \widehat{\boldsymbol{\alpha}}_{\phi}^{*}(\boldsymbol{\theta})) - \sqrt{n} \mathbb{P}_{n} \frac{\partial}{\partial \boldsymbol{\alpha}} h(\boldsymbol{\theta}, \widehat{\boldsymbol{\alpha}}_{\phi}(\boldsymbol{\theta})).$$

By some algebra, we obtain

$$\sqrt{n}\mathbb{P}_{\boldsymbol{\theta}_0}\left(\frac{\partial}{\partial\boldsymbol{\alpha}}h(\boldsymbol{\theta},\widehat{\boldsymbol{\alpha}}_{\phi}^*(\boldsymbol{\theta})) - \frac{\partial}{\partial\boldsymbol{\alpha}}h(\boldsymbol{\theta},\widehat{\boldsymbol{\alpha}}_{\phi}(\boldsymbol{\theta}))\right) + \mathbb{G}_n^*\frac{\partial}{\partial\boldsymbol{\alpha}}h(\boldsymbol{\theta},\boldsymbol{\theta}_0) = \sum_{j=1}^4 H_j.$$

Obviously, $H_1 = O^o_{\mathbb{P}_W}(n^{-1/2})$ in \mathbb{P}_{θ_0} -probability and $H_2 = O_{\mathbb{P}_{\theta_0}}(n^{-1/2})$. We also know that the order of H_3 is $O^o_{\mathbb{P}_W}(n^{-1/2})$ in \mathbb{P}_{θ_0} -probability. Using (2.8) and (3.2) we obtain that $H_4 = 0$.

Therefore, we have established

$$\sqrt{n}\mathbb{P}_{\boldsymbol{\theta}_{0}}\left[\frac{\partial}{\partial\boldsymbol{\alpha}}h(\boldsymbol{\theta},\widehat{\boldsymbol{\alpha}}_{\phi}^{*}(\boldsymbol{\theta})) - \frac{\partial}{\partial\boldsymbol{\alpha}}h(\boldsymbol{\theta},\widehat{\boldsymbol{\alpha}}_{\phi}(\boldsymbol{\theta}))\right] = -\mathbb{G}_{n}^{*}\frac{\partial}{\partial\boldsymbol{\alpha}}h(\boldsymbol{\theta},\boldsymbol{\theta}_{0}) + o_{\mathbb{P}_{\boldsymbol{\theta}_{0}}}(1) + o_{\mathbb{P}_{\boldsymbol{\theta}_{0}}}(1) + o_{\mathbb{P}_{\boldsymbol{\theta}_{0}}}(1)$$
(7.6)

in \mathbb{P}_{θ_0} -probability. To analyze the left hand side of (7.6), we rewrite it as

$$\sqrt{n}\mathbb{P}_{\boldsymbol{\theta}_0}\left[\frac{\partial}{\partial\boldsymbol{\alpha}}h(\boldsymbol{\theta},\widehat{\boldsymbol{\alpha}}_{\phi}^*(\boldsymbol{\theta})) - \frac{\partial}{\partial\boldsymbol{\alpha}}h(\boldsymbol{\theta},\boldsymbol{\theta}_0)\right] - \sqrt{n}\mathbb{P}_{\boldsymbol{\theta}_0}\left[\frac{\partial}{\partial\boldsymbol{\alpha}}h(\boldsymbol{\theta},\widehat{\boldsymbol{\alpha}}_{\phi}(\boldsymbol{\theta})) - \frac{\partial}{\partial\boldsymbol{\alpha}}h(\boldsymbol{\theta},\boldsymbol{\theta}_0)\right].$$

By a Taylor expansion, we obtain

$$\sqrt{n}S(\widehat{\boldsymbol{\alpha}}_{\phi}^{*}(\boldsymbol{\theta}) - \widehat{\boldsymbol{\alpha}}_{\phi}(\boldsymbol{\theta}))$$

$$= \mathbb{G}_{n}^{*}\frac{\partial}{\partial\boldsymbol{\alpha}}h(\boldsymbol{\theta},\boldsymbol{\theta}_{0}) + o_{\mathbb{P}_{\boldsymbol{\theta}_{0}}}(1) + o_{\mathbb{P}_{W}}^{o}(1)$$

$$+O_{\mathbb{P}_{\boldsymbol{\theta}_{0}}}(n^{-1/2}) + O_{\mathbb{P}_{W}}^{o}(n^{-1/2})$$

$$= \mathbb{G}_{n}^{*}\frac{\partial}{\partial\boldsymbol{\alpha}}h(\boldsymbol{\theta},\boldsymbol{\theta}_{0}) + o_{\mathbb{P}_{\boldsymbol{\theta}_{0}}}(1) + o_{\mathbb{P}_{W}}^{o}(1)$$
(7.7)

in \mathbb{P}_{θ_0} -probability. Keep in mind that, under condition (A.3), the matrix S is non-singular. Multiply both sides of (7.7) by S^{-1} to obtain (3.10). An application of Præstgaard and Wellner (1993, Lemma 4.6), under the bootstrap weight conditions, thus implies (3.11). Using Broniatowski and Keziou (2009, Theorem 3.2) and van der Vaart (1998, Lemma 2.11), it easily follows that

$$\sup_{\mathbf{x} \in \mathbb{R}^d} \left| \mathbb{P}_{\boldsymbol{\theta}_0}(\sqrt{n}(\widehat{\boldsymbol{\alpha}}_{\phi}(\boldsymbol{\theta}) - \boldsymbol{\theta}_0) \le \mathbf{x}) - \mathbb{P}(N(0, \Sigma) \le \mathbf{x}) \right| = o_{\mathbb{P}_{\boldsymbol{\theta}_0}}(1). \tag{7.8}$$

By combining (3.11) and (7.8), we readily obtain the desired conclusion (3.12).

ACKNOWLEDGEMENTS

We are grateful to the referees, whose insightful comments help to improve an early draft of this article greatly. The authors are indebted to Amor Keziou for careful reading and fruitful discussions on the subject. We would like to thank the Associate Editor for comments which helped in the completion of this work.

References

Barbe, P. and Bertail, P. (1995). The weighted bootstrap, volume 98 of Lecture Notes in Statistics. Springer-Verlag, New York.

Basu, A., Harris, I. R., Hjort, N. L., and Jones, M. C. (1998). Robust and efficient estimation by minimising a density power divergence. *Biometrika*, **85**(3), 549–559.

Basu, S., Basu, A., and Jones, M. C. (2006). Robust and efficient parametric estimation for censored survival data. *Ann. Inst. Statist. Math.*, **58**(2), 341–355.

Basu, A., Shioya, H., and Park, C. (2011). Statistical Inference: The Minimum Distance Approach, volume 120 of Monographs on Statistics & Applied Probability. Chapman & Hall/CRC, Boca Raton, FL.

- Beran, R. (1984). Bootstrap methods in statistics. *Jahresber. Deutsch. Math.-Verein.*, **86**(1), 14–30.
- Beran, R. and Millar, P. W. (1986). Confidence sets for a multivariate distribution. *Ann. Statist.*, **14**(2), 431–443.
- Beran, R. J., Le Cam, L., and Millar, P. W. (1987). Convergence of stochastic empirical measures. *J. Multivariate Anal.*, **23**(1), 159–168.
- Bickel, P. J. and Freedman, D. A. (1981). Some asymptotic theory for the bootstrap. *Ann. Statist.*, **9**(6), 1196–1217.
- Bouzebda, S. and Keziou, A. (2008). A test of independence in some copula models. *Math. Methods Statist.*, **17**(2), 123–137.
- Bouzebda, S. and Keziou, A. (2010a). Estimation and tests of independence in copula models via divergences. *Kybernetika*, **46**(1), 178-201.
- Bouzebda, S. and Keziou, A. (2010b). A new test procedure of independence in copula models via χ^2 -divergence. Comm. Statist. Theory Methods, **39**, 1–20.
- Broniatowski, M. (2011). Minimum divergence estimators, maximum likelihood and exponential families. *Arxiv preprint: arXiv:1108.0772*.
- Broniatowski, M. and Leorato, S. (2006). An estimation method for the Neyman chisquare divergence with application to test of hypotheses. *J. Multivariate Anal.*, **97**(6), 1409–1436.
- Broniatowski, M. and Keziou, A. (2006). Minimization of ϕ -divergences on sets of signed measures. Studia Sci. Math. Hungar., 43(4), 403–442.
- Broniatowski, M. and Keziou, A. (2009). Parametric estimation and tests through divergences and the duality technique. *J. Multivariate Anal.*, **100**(1), 16–36.
- Broniatowski, M. and Vajda, I. (2009). Several applications of divergence criteria in continuous families. Technical Report 2257, Academy of Sciences of the Czech Republic, Institute of Information Theory and Automation.
- Chatterjee, S. and Bose, A. (2005). Generalized bootstrap for estimating equations. *Ann. Statist.*, **33**(1), 414–436.
- Cheng, G. and Huang, J. (2010). Bootstrap consistency for general semiparametric M-estimation. Ann. Statist., **38**(5), 2884–2915.
- Cherfi, M. (2011a). Dual divergences estimation for censored survival data. *Arxiv* preprint: arXiv:1106.2627.

- Cherfi, M. (2011b). Dual ϕ -divergences estimation in normal models. Arxiv preprint: arXiv:1108.2999.
- Cressie, N. and Read, T. R. C. (1984). Multinomial goodness-of-fit tests. *J. Roy. Statist. Soc. Ser. B*, **46**(3), 440–464.
- Csörgő, S. and Mason, D. M. (1989). Bootstrapping empirical functions. *Ann. Statist.*, **17**(4), 1447–1471.
- del Barrio, E. and Matrán, C. (2000). The weighted bootstrap mean for heavy-tailed distributions. J. Theoret. Probab., 13(2), 547–569.
- Efron, B. (1979). Bootstrap methods: another look at the jackknife. Ann. Statist., 7(1), 1–26.
- Efron, B. and Tibshirani, R. J. (1993). An introduction to the bootstrap, volume 57 of Monographs on Statistics and Applied Probability. Chapman and Hall, New York.
- Gänssler, P. (1992). Confidence bands for probability distributions on Vapnik-Chervonenkis classes of sets in arbitrary sample spaces using the bootstrap. In Bootstrapping and related techniques (Trier, 1990), volume 376 of Lecture Notes in Econom. and Math. Systems, pages 57–61. Springer, Berlin.
- Giné, E. and Zinn, J. (1989). Necessary conditions for the bootstrap of the mean. *Ann. Statist.*, **17**(2), 684–691.
- Giné, E. and Zinn, J. (1990). Bootstrapping general empirical measures. *Ann. Probab.*, **18**(2), 851–869.
- Hong, C. and Kim, Y. (2001). Automatic selection of the tuning parameter in the minimum density power divergence estimation. *J. Korean Statist. Soc.*, **30**(3), 453–465.
- Holmes, S. and Reinert, G. (2004). Stein's method for the bootstrap. In *Stein's method: expository lectures and applications*, volume 46 of *IMS Lecture Notes Monogr. Ser.*, pages 95–136. Inst. Math. Statist., Beachwood, OH.
- Jiménez, R. and Shao, Y. (2001). On robustness and efficiency of minimum divergence estimators. *Test*, **10**(2), 241–248.
- Keziou, A. (2003). Dual representation of ϕ -divergences and applications. C. R. Math. Acad. Sci. Paris, **336**(10), 857–862.
- Kosorok, M. R. (2008). Introduction to empirical processes and semiparametric inference. Springer Series in Statistics. Springer-Verlag, New York. With applications

- to statistics.
- Liese, F. and Vajda, I. (1987). Convex statistical distances, volume 95 of Teubner-Texte zur Mathematik [Teubner Texts in Mathematics]. BSB B. G. Teubner Verlagsgesellschaft, Leipzig. With German, French and Russian summaries.
- Liese, F. and Vajda, I. (2006). On divergences and informations in statistics and information theory. *IEEE Trans. Inform. Theory*, **52**(10), 4394–4412.
- Lo, A. Y. (1993). A Bayesian bootstrap for censored data. *Ann. Statist.*, **21**(1), 100–123.
- Lohse, K. (1987). Consistency of the bootstrap. Statist. Decisions, 5(3-4), 353–366.
- James, L. F. (1997). A study of a class of weighted bootstraps for censored data. *Ann. Statist.*, **25**(4), 1595–1621.
- Kaplan, E. L. and Meier, P. (1958). Nonparametric estimation from incomplete observations. J. Amer. Statist. Assoc., 53, 457–481.
- Mason, D. M. and Newton, M. A. (1992). A rank statistics approach to the consistency of a general bootstrap. *Ann. Statist.*, **20**(3), 1611–1624.
- Oakes, D. (1986). An approximate likelihood procedure for censored data. *Biometrics*, **42**(1), 177–182.
- Pardo, L. (2006). Statistical inference based on divergence measures, volume 185 of Statistics: Textbooks and Monographs. Chapman & Hall/CRC, Boca Raton, FL.
- Præstgaard, J. and Wellner, J. A. (1993). Exchangeably weighted bootstraps of the general empirical process. *Ann. Probab.*, **21**(4), 2053–2086.
- Rényi, A. (1961). On measures of entropy and information. In *Proc. 4th Berkeley Sympos. Math. Statist. and Prob.*, Vol. I, pages 547–561. Univ. California Press, Berkeley, Calif.
- Rubin, D. B. (1981). The Bayesian bootstrap. Ann. Statist., 9(1), 130–134.
- Stute, W. (1995). The statistical analysis of Kaplan-Meier integrals. In *Analysis of censored data (Pune, 1994/1995)*, volume 27 of *IMS Lecture Notes Monogr. Ser.*, pages 231–254. Inst. Math. Statist., Hayward, CA.
- Toma, A. and Broniatowski, M. (2010). Dual divergence estimators and tests: robustness results. *J. Multivariate Anal.*, **102**(1), 20–36.
- Tsukahara, H. (2005). Semiparametric estimation in copula models. *Canad. J. Statist.*, **33**(3), 357–375.

- van der Vaart, A. W. (1998). Asymptotic statistics, volume 3 of Cambridge Series in Statistical and Probabilistic Mathematics. Cambridge University Press, Cambridge.
- van der Vaart, A. W. and Wellner, J. A. (1996). Weak convergence and empirical processes. Springer Series in Statistics. Springer-Verlag, New York. With applications to statistics.
- Warwick, J. and Jones, M. C. (2005). Choosing a robustness tuning parameter. J. Stat. Comput. Simul., 75(7), 581–588.
- Wellner, J, A. and Zhan, Y. (1996). Bootstrapping Z-estimators. Technical Report 308, July 1996.
- Weng, C.-S. (1989). On a second-order asymptotic property of the Bayesian bootstrap mean. *Ann. Statist.*, **17**(2), 705–710.
- Zheng, Z. G. and Tu, D. S. (1988). Random weighting methods in regression models. Sci. Sinica Ser. A, 31(12), 1442–1459.
- 1 Laboratoire de mathématiques appliquées, université de technologie de Compiègne, B.P. 529, 60205 Compiègne cedex, France
- $^2\mathrm{L.S.T.A.},$ Université Pierre et Marie Curie, 4 place Jussieu 75252 Paris Cedex 05, France

E-MAIL ADRESSES: SALIM.BOUZEBDA@UPMC.FR; MOHAMED.CHERFI@GMAIL.COM