International Journal of Modern Physics A © World Scientific Publishing Company

RELATIVISTIC IMPLICATIONS OF SOLAR ASTROMETRY

COSTANTINO SIGISMONDI

Sapienza University of Rome, Physics Dept. P.le Aldo Moro 5 Roma, 00185, Italy University of Nice-Sophia Antipolis - Dept. Fizeau (France); IRSOL, Istituto Ricerche Solari di Locarno (Switzerland) sigismondi@icra.it

> Received 30 May 2011 Revised Day Month Year

The modern methods of measurement of the solar diameter and oblateness are reviewed. Either ground-based or balloon-borne and satellite measurements are considered. The importance of solar astrometry for General Relativity is emphasized, particularly attention is given to the solar oblateness problem, as well as the studies of solar astrophysics to the whole world of physics from nucleosynthesis to neutrinos.

Keywords: Solar Astrometry; General Relativity; History of Physics.

PACS numbers: 95.30.Sf, 04.20.-q, 45.50.Pk, 96.12.De, 95.10.Jk, 96.60.-j.

1. Introduction

The aim of this paper is to show the importance of the field of research of solar astrometry, in the framework of solar physics and more generally of all modern physics. There are several situations in which solar physics is somewhat considered ancient with respect to modern cosmology, with less top-ranking goals to be achieved, but it is not so. The lesson of the history shows that the greatest revolutions in the modern physics arose rightly from the field of solar physics. The comprehension of the nucleosynthesis come from the study of the solar energetics started in the last half of the nineteenth century. The detection of the anomalous precession of the perihelion of Mercury, firstly attributed to a possible solar oblateness, and after to the general relativistic behaviour of the orbit, was understood by Albert Einstein in 1915. The observation of the total eclipse in Sobral (Brasil) in 1919, steered by sir Arthur Eddington, showed once more the interplay between the Sun and the newborne gravitational physics. The researchers continued the measurements of the solar oblateness for the verifications of the theory of General Relativity and for the knowledge of the Sun itself. Finally in the years 90s of 20th century the solar neutrino problem drove the researchers to the neutrino oscillation which proved the Cabibbo theory of phase mixing, conceived more than thirty years before. The ultimate tasks on solar physics nowadays deal with the corona mechanism of heating

and with the chromosphere, but the so called standard solar model, which is the base of all stellar evolution, is still lacking of the magnetic field which drives the eleven year cycle of the solar spots. At present time no solar model is still capable to predict the behaviour of a solar cycle, even after a few years. The current low activity of the Sun since 2007 remains unexplained. The climate studies will benefit of a solar model including magnetic field, for the evaluation of the impact of human activities with respect to the solar activity on the planet Earth for the years to come.

2. Nucleosynthesis Versus Gravitational Energy

Several physicists in the nineteenth century believed that the gravitational contraction was the source of energy of the Sun. In 1854 Hermann von Helmholtz proposed this hypothesis. Charles Darwin in 1859 in the first edition of his book on the *Origin of species from natural selection* evaluated an age of the Earth and the Sun of about 300 million years. Lord Kelvin, again in 1854, proposed the impact of meteorites as the main source of the energy of the Sun, always a gravitational energy conversion. The chemical source, by chemical reaction, could not provide no more than 3000 years of heat even using all the mass available on the Sun; the gravitational energy could provide 20 million years of energy. It is of particular interest that the gravitational contraction of the Sun would not be detectable, because of the order of 10^{-6} solar radii per year, but the age of the Earth and of the life on the Earth proved the need of a long time duration of solar energetic input.

The energy obtainable by gravitational contraction is

$$\Delta E = \Delta R \times (3GM^2/5R^2)$$

a variation of solar radius of 0.1% would imply a variation of the energy 75 times the total radiated energy.² Such a variation in the solar radius could happen only if the mass involved in the process is limited to an external shell.

Only with the discovery of Uranium radioactivity by Becquerel and of the heat released by Radio, without cooling, made by Pierre Curie in 1903, drove George Darwin and Ernest Rutherford to propose in 1904 the radioactive disintegration as the real source of solar energy. Further observations did not confirm the presence of significant amount of radioactive materials in the Sun. The theory of Special Relativity of 1905, with the relation mass-energy $E = mc^2$, opened the way to the solution. Eddington in 1926 wrote The Internal Consitution of the Star evaluating the internal temperature of the Sun at 40 million degrees, and proposing a simple relation Mass-Luminosity, but the source of the energy was still uncertain between annihilation of proton and electrons or fusion of heavy atoms by single protons. Sir James Jeans was still sustaining the gravitational contraction as the source of solar energy, for his studies on nebulae The Universe around us of 1929 which paved the way in the studies on cosmology (top-down processes³). The work of Francis W. Aston, Nobel prize for Chemistry in 1922, on the 0.7% mass defect between Helium and Hydrogen drove Eddington toward the solution of the problem. The

calculated lifetime of the Sun become of the order of 100 billion years. Cecilia Payne in 1925 firstly proved that the Sun was made almost entirely by Hydrogen and George Gamow in 1928 that there is a probability that two charged particle could approach themselves despite of the repulsive potential: the Gamow factor. Gamow and Eddington are the fathers of the theory of the proton-proton cycle for nuclear fusion. Carl Friedrich von Weizsaecker discovered the CNO cycle in 1938, were the Carbonium atoms catalize the fusion of Hydrogen. Again in 1938 Hans Bethe published Energy Production in the Stars which completed the study on nuclear fusion in the stars. 4 Gamow included Bethe as second author of the paper written with Alpher, to extend to the cosmological nucleosynthesis the achievements obtained in the stellar physics.⁵

The works on p-p and CNO cycles contributed to build the current Solar Standard Model. All stellar evolutionary models are based upon this. The Alpher Bethe Gamow theory (1948) on cosmological nucleosynthesis comes from here.

Nowadays no satisfactory model can yet explain the secular variations of solar activity, nor the difference between the 11-years cycles of solar spots.

3. Gravitational Theory: Solar Oblateness and Mercury Perihelion Precession

The shape of the Sun has been investigated since the anomalous precession of the perihelion of Mercury was found.

The advancement of the perihelion of Mercury could have been explained by an oblateness of the Sun, the astrometry community performed these measurements finding always new solution to the problem of measuring the solar diameter with an accuracy of one part over 100000, despite of the atmospheric turbulence. The progresses made by Dicke, Hill and Stebbins, Sofia and the SDS team, the RHESSI satellite, the catoptric heliometer of Rio de Janeiro and the Picard french mission are drafted in the following of this section.

The transition between Newtonian and Einsteinan gravitation starts in 1859 with Le Verrier's measurements on Mercury's perihelion, completed by Newcomb in 1890s, Einstein published his General Relativity theory in 1915¹ and Eddington steered the eclipse observational campaign successfull in Sobral (BR) Island on May 29, 1919 where the gravitational light bending by the solar mass was first observed.

3.1. Mercury perihelion precession

According to Le Verrier⁶ and Newcomb's^{7,8} observations (1859-1882) all planetary perturbations yield an observed advancement of the perihelion of Mercury's orbit of 574.10 ± 0.41 arcsec per century, 42.587 ± 0.5 arcsec/cy remain unexplained by Newtonian theory of gravitation. The reference frame for this advancement is also in motion due to the equinox (lunisolar) precession (discovered by Ipparchus ~ 150 b.C.) of 50 arcsec per year i.e. 5000 arcsec/cy: it is a motion of the Earth's axis i.e. the celestial pole with respect to the ecliptic pole. Observations from 1765 to

Table 1. Planetary perturbations for Mercury. [from Sciama, 1972]

Perturbator	Perturbation [arcsec/cy]	errorbar [arcsec/cy]
Venus	227.856	0.27
Earth	90.038	0.08
Mars	2.536	0.00
Jupiter	153.584	0.00
Saturn	7.302	0.01
Uranus	0.141	0.00
Neptune	0.042	0.00
Solar Oblateness J_2	0.014	0.02
Total Newtonian	531.513	0.30
Observed (1765-1937)	574.10	0.41
Difference (obs.)	42.587	0.5
General Relativity (calc.)	43.03	0.03

now yield an anomalous precession of 43.03 ± 0.03 arcsec/cy explained by General Relativity as shown in Table I.⁹

To explain the remaining 42.587 ± 0.5 arcsec/cy within Newtonian theory of gravitation have been considered:

- a) the perturbations of an intramercurial planet, Vulcan;
- b) the effects of a small quadrupole moment of the Sun, yielding a rosettelike orbit with advancing perihelion. The perturbation induced by the solar oblateness, assumed as 10⁻⁷ in table I, is very small: 0.014 arcsec/cy.
- c) Einstein equations, which fully explain the anomalous precession of the perihelion of Mercury ¹ and of the other planets.

$$\delta\theta = 6\pi \cdot GM_{\odot}a/c^2b^2$$

with a,b semiaxes of ellipse $b=a\cdot(1-e^2)^{1/2}$, e= eccentricity of the orbit. The observations confirm Einstein's predictions for the advancements of planetary perihelia. Since $\delta\theta\propto M_\odot/r$, with r orbital distance, this effect rapidly vanishes for planets far from the Sun.

3.2. Solar oblateness

Studies on Solar Oblateness were carried by Dicke and Goldenberg: 10 in 1967 their measurements of the solar oblateness have given a value for the fractional difference of equatorial and polar radii $\alpha = (R_{eq\odot} - R_{pol\odot})/R_{eq\odot}$ of $(5.0 \pm 0.7) \times 10^{-5}$, and a corresponding discrepancy of 8% of the Einstein's value for the perihelion motion of Mercury was implied. From their further analysis of 1974 they found $\alpha = (4.5 \pm 0.3) \times 10^{-5}$ corresponding to $J_2 = (2.5 \pm 0.2) \times 10^{-5}$ implying a correction of (3.0 ± 0.3) arcsec per century to the classical excess motion of Mercury's perihelion: this through the relation $\alpha = 3/2 \times J_2$. This formula has been upgraded in 1987¹² becoming $J_2 = (2/3)(\Delta R_{\odot} - 7.8)/R_{\odot}$ where $\Delta R_{\odot}[mas] = R_{eq.\odot} - R_{pol.\odot}$ is the difference between the equatorial and polar solar radii and 7.8 milli arcsec [mas] is the same difference induced only by the surface rotation of the Sun; this part of the oblateness carries no grativational quadrupole moment J_2 . Hill, Stebbins and



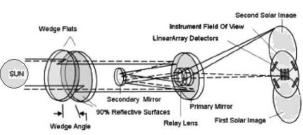


Fig. 1. Solar Disk Sextant's focal plane linear CCD configuration. The limbs of the two images of the Sun are detected by these linear CCD: 10 points, 5 per each circle, are obtained. After the reconstruction of the two circles, whose distance depends only on the focal length of the telescope and on the beam splitting wedge angle, the solar diameter is obtained from the gap between the two images. This same principle -already used in Goettingen (the same institute built the IRSOL telescope, where now the CLAVIUS project experiments are done, in conjunction with IAP-Paris and ON-Rio de Janeiro) in 1895- is now in the Heliometer of Rio de Janeiro [d'Ávila et al., 2009]. SDS is a Yale-NASA project to which the author has participated.

Oleson¹³ in 1975, refined the acquisition and analysis methods; with the Solar Disk Sextant (1992) 2009), and with the satellites RHESSI and Picard (2010-2013) the measurements are carried beyond our turbulent atmosphere. The Newtonian origin of the perihelion precession was progressively ruled out by the more accurate values of the oblateness, cleaned by the effects of the active regions near the limb.

There is a Netwonian precession in a quadrupole potential. The equation of quadrupole precession is:

$$\Omega_q = -3/2\bar{\omega}_0 \cdot (R_{\odot}/r)^2 \cdot \cos(i)/(1-e^2)^2 \cdot J_2$$
, where

 $J_2 = -Q_{33}/2MR_{\odot}^3$ is the adimensional parameter for quadrupole moment, R_{\odot} the solar radius and r is the orbital semiaxis, $\bar{\omega}_0$ the mean motion and i the inclination of the orbit with respect to the equatorial plane. ¹⁴ If $J_2 = 10^{-7}$ for the Sun (as from mass, rotation period and solar radius), the contribution to the precession experienced by Mercury should be 0.014 arcsec/cy, as reported in Table 1.

3.3. Solar disk sextant

The Solar disk sextant, SDS, is the most recent experiment on the measurement of the Sun. ^{15,16} SDS operated in 1992, 1994, 1995, 1996 and 2009 (data still in analysis). A rotating telescope above the atmosphere takes the positions of 10 points of the solar disk. Large photon statistics allow the precise location of those points. After data reduction for aberration and optical distortions the expected errorbar on the solar diameter is few milli arcsec, the goal of this experiment is to detect secular variations of the solar diameter, beyond the 11-year sunspots' cycle.

The oblateness measured with SDS¹⁶ is plotted in the Fig. 2 among the RHESSI and SOHO/MDI data.

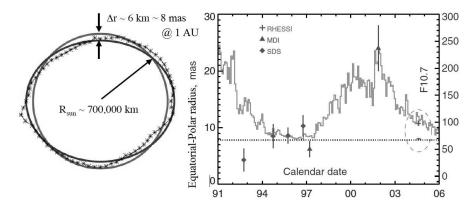


Fig. 2. Left: solar figure as from the RHESSI measurements. Right: solar oblateness measured by SDS, SOHO/MDI and RHESSI. Evidences of anticorrelation with solar cycle come from SDS data, counter evidences from the combination of all data. This question is still controversial, and the definition of solar limb and of the method of analysis is critical, from [Fivian et al., 2008].

3.4. RHESSI and Picard

The shape of the Sun subtly reflects its rotation and internal flows. The surface rotation rate, ~ 2 kilometers per second at the equator, predicts an equator-pole radius difference ^a of 7.8 milli arcsec, or 0.001%. Observations from the Reuven Ramaty High-Energy Solar Spectroscopic Imager (RHESSI) satellite show unexpectedly large flattening, relative to the expectation from surface rotation. This excess is dominated by the quadrupole term and gives a total oblateness of 10.77 ± 0.44 milli arcsec. The position of the limb correlates with a sensitive extreme ultraviolet proxy, the 284 angstrom limb brightness. The larger radius values are related ¹⁷ to magnetic elements in the enhanced network and use the correlation to correct for it as a systematic error term in the oblateness measurement. The corrected oblateness of the nonmagnetic Sun is 8.01 ± 0.14 milli arcsec, which is near the value expected from solar rotation. The RHESSI measurement essentially follows Dicke's method of using a rapidly rotating telescope to control systematic errors.

The French mission Picard (2010-2013)^b is designed to measure accurately the parameter $W_{\odot} = dlog R_{\odot}/dlog L_{\odot}$ to recover past solar luminosity (irradiance) L_{\odot} from past values of the radius R_{\odot} , obtained from ancient eclipses and so to feed the opportune climate models. A radiometer SOVAP and the telescope SODISM are performing these measurements. On the ground a replica of the telescope, SODISM2, will do the measurement in the same time of space, in order to calibrate the method ground-based, which will continue the measurements after the conclusion of the space mission.

^aThis equator-pole radius difference is called also oblateness in some papers, but here we can consider the oblateness as the fractional adimensional parameter $\alpha = (R_{eq\odot} - R_{pol\odot})/R_{eq\odot}$. ^bhttp://smsc.cnes.fr/PICARD/



Fig. 3. Nicola Cabibbo (1935-2010) invented in 1963 the Cabibbo angle, extended by Kobayashy and Maskawa in a 3x3 matrix used later to explain the phase mixing of neutrinos. Only the two Japanese received the Nobel prize in 2008: Cabibbo was the president of the Pontifical Academy of Science (composed by lay people and among them 44 Nobel laureates up to now) and the Nobel commission thought right to hit in this way the prestige of that Catholic institution.

4. Solar Neutrino Defects and the Way for a New Physics

About one third of the expected neutrinos from the Sun were not detected. The detectors originally were conceived for the electronic neutrinos and their oscillation in the solar mass and in the space between the Sun and the Earth was proposed as the solution of this lack. The large experiments of the years 90s of 20th century clarified the neutrino oscillation, and the Cabibbo-Kobayashi-Maskawa model for it. The history of the neutrino oscillation is an Italian brand either for the measurements (Gran Sasso National Laboratory) and for the interpretation (Nicola Cabibbo, 1963^{18}). The experimental determinations of the solar neutrino flux (Homestake Goldmine 1967, and after GALLEX and SAGE in the Gran Sasso mountain (Italy), Kamiokande and Super-Kamiokande) show a deficit compared to what is predicted by the standard solar model. The solar neutrino defect is attributed to the oscillation of massive neutrinos from one type to another. GALLEX has been the gallium solar neutrino experiments at the Laboratori Nazionali del Gran Sasso from 1991 to 1997. The BOREXINO experiment is measuring the 7Be neutrino flux. The massive Fermions role in early cosmology,³ even if secondary, has been clarified.

5. Solar Standard Model: Not Enough to Explain Spots and Secular Cycles

The standard solar model has two free parameters: the mixing length scale and the helium abundance, and after 4.52 billion year it should return the present radius of the Sun, its luminosity and the observed metal abundance. During the main sequence phase the solar diameter shrunk of 30%. The energy stored in the magnetic field plays a fundamental role in the energy balance of the Sun, as well as the temperature of the photosphere and the diameter of the Sun. The attempt to include

the magnetic field in a solar model is still ongoing. Understanding the reasons of the cyclic variation of the total solar irradiance is one of the most challenging targets of modern astrophysics. These studies prove to be essential also for a more climatologic issue, associated to the global warming. Any attempt to determine the solar components of this phenomenon must include the effects of the magnetic field, whose strength and shape in the solar interior are far from being completely known. Modelling the presence and the effects of a magnetic field requires a 2D approach, since the assumption of radial symmetry -as in the standard solar model- is too limiting for this topic. A 2D evolution code is being developping by the Yale and Rome University solar groups. ¹⁹ The rotation, the magnetic field and the turbulence are taken into account.

The existence of ice ages either in the last million year and in the pre-Cambrian age has been explained also with astronomical causes (Milankovitch cycles), but the periods of global warming and cooling in the past millennia have indeed a solar origin. Nowadays the global warming seems to be anthropogenic through the greenhouse effect. But this is still an open question with political, economical and social implications. Conversely there are emerging topics as the global dimming and the debate about the approaching new solar grand minimum.

5.1. Sun and climate

The influence of the Sun on the climate of our planet is obvious: all the human activity energetic output is less than 0.01% of solar input in the delicate climatic system. For the Earth one hour of exposition to the Sun is equivalent to all energy produced by the human activities in a whole year. A predicting model of the solar activity is still lacking either on secular 20,21,22 and shorter timescales, but also a climatic model based on past solar activity lacks of irradiation data, expected now from past solar eclipses diameters combined with actual $W_{\odot} = dlog R_{\odot}/dlog L_{\odot}$.

6. The Methods of Measurements of the Solar Diameter

There are five methods for measuring the solar diameter up to an accuracy of one part over 10000, needed for climatologic studies. The drift-scan method, adopted since 1655 in Bologna's meridian line built by Giandomenico Cassini and developed in the CLAVIUS project;²³ the Heliometer, conceived by Joseph Fraunhofer in 1824 and used also by Wilhelm Bessel to measure the first stellar parallax (1838), the mirror version of that instrument has been invented²⁴ at the National Observatory in Rio de Janeiro; the Astrolabe, even in the *impersonal* version, conceived by André Danjon in 1938 when he was the director of the Paris Observatory and developped in Nice-Calern;²⁵ the method of timing the Baily's beads of eclipses introduced by David W. Dunham in 1973;²⁶ the transit of Mercury and Venus, used by Irwin I. Shapiro in 1980²⁷, with the black drop phenomenon fully understood,²⁸ to evaluate the solar diameter. The balloon and satellite borne experiments exploit the observations from the top of the atmosphere, without seeing turbulences. The

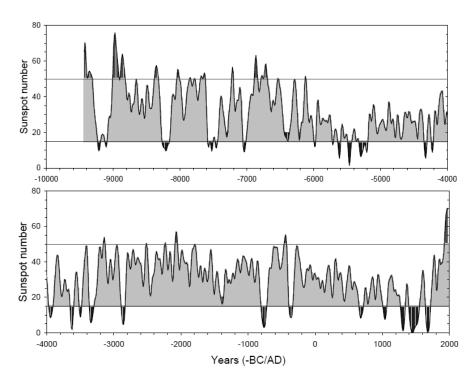


Fig. 4. Sunspot activity (over decades, smoothed with a procedure introduced by Gleissberg (1944): a 5-point filter is applied with the consecutive weights 1/8; 2/8; 2/8; 2/8 and 1/8 to each list of cycle lengths. This filter is usually called the 12221 filter) throughout the Holocene, reconstructed from 14C [Usoskin et al., 2007] using geomagnetic data [Yang et al., 2000]. Blue and red areas denote grand minima and maxima, respectively.

figures 5 and 6 are two summarizing tables of this paragraph, while in figure 7 are the puzzling annual averages of daily visual measurements of solar diameters using meridian transits (a drift-scan method), and in figure 8 the also puzzling data of the solar astrolabes worldwide in the last 40 years. For the eclipses measurements of the solar diameter 29,30,31 also the relativistic corrections to the lunar motion 32 have been included. Once considered for the effect of the emission lines of the solar mesosphere, 33 the eclipses provide a long-term data set of reliable values of past solar diameter.³⁴ The attempt to match eclipses with drift-scan and heliometric measurements is one of the aims of the Clavius project, and the recent mission of the Observatorio Nacional in Rio de Janeiro at Easter Island is among the most promising ones, in terms of the quality of the expected results. At the Observatorio Nacional in Rio de Janeiro, where the variations of the solar diameter are observed since 1998 with the modified Danjon astrolabe, also the solar oblateness is now studied with the new catoptric heliometer.

Methods for solar astrometry					
Ground-based		Above the atmosphere			
Drift-scan	Heliometer	Astrolabe R3S2 d=9cm	Balloon borne	Satellite	
CLAVIUS project: IRSOL d= 45 cm (CH)	Koenigsberg Fraunhofer,Bessel 1824 d=15cm	Rio de Janeiro (1999 - now)	SDS (1992-2009) Diameter and Oblateness d = 20 cm	SOHO MDI (1999-2010) Diameter and oblateness	
CLAVIUS project: Carte du Ciel d=33 cm (IAP Paris)	Goettingen (1895)	São Paulo (1975-1990)	Eclipses & Planetary Transits	RHESSI (2008) oblateness	
Greenwich d=15 cm (1850-1955)	Rio de Janeiro (2009-now)	Calern (FR) (1975 - 2008)	Baily's beads (1973 – 2010) Easter Island ON mission	SDO Diameter, magnetic field	
R ome—Capitol d=11cm(1877-1937)	Antalya (TK) Santiago (Chile) 1975-1995	San Fernando (ES)	Mercury transits (1832 -2006) Venus transits (2004-2012)	Picard (2010-2013) Diameter, oblateness, irradiance	

Fig. 5. A table of the methods used to measure the solar diameter.

Phenomenon	Interpretation
Long historical series (Rome and Greenwich, 70-100 years) show big annual fluctuations $\Delta R_{o}/R_{o} > 0.1\%$ From Stefan-Boltzmann eq. $\Delta L_{o}/L_{o} \sim 2\Delta R_{o}/R_{o}$: $\Delta L_{o}/L_{o} < 0.1\%$ (COSPAR data), so $\Delta R_{o}/R_{o} < 0.05\%$.	Aging process in the eyes of the observers (data acquisition). Cloudy days in different amount from year to year in the same season (data analysis problem). Irradiance effect on small telescopes (Rome d=11 cm, Greenwich d=15 cm).
Different values in consecutive drift-scan measurements at IRSOL (d= 45 cm) and IAP Carte du Ciel (d= 33 cm).	Atmospheric fluctuations at 0.01 Hz (firstly measured by us in 2010 in CLAVIUS project), 10000 slower than usual seeing timescales.
Eclipses data of the same eclipse produce different results from different telescopes	Signal-to-noise ratio and the thin layer of emitting lines under the chromosphere: the solar mesosphere [see ref. 33].
Different diameters obtained with Mercury transits (Gambart d= 7 cm & Bessel d= 15 cm 1832)	Irradiation (diffraction) which reduces the perceived diameter of the planet with the smaller telescope

Fig. 6. The problems affecting the accurate measurements of the solar diameter since, at least, two centuries of research. For Mercury transits: the irradiation effect (diffraction); for the drift-scan: the seeing below 0.01 Hz; for the eclipses: solar mesospheric line emission. These are achievements and CLAVIUS project's discoveries.

7. Conclusions

The advancements of modern physics in the last 150 years are strictly related with the studies on our closer star: the Sun. The understanding of nucleosynthesis, also in cosmology; the neutrino phase oscillation and the Einsteinan gravitational theory are examples evident to all physicists. The knowledge of the mechanisms driving and modulating the solar activity over centuries, and even decades, is still incomplete, and the accurate measurements of the solar diameter and of the solar irradiance (once significantly called *solar constant*) will help to fill this gap.

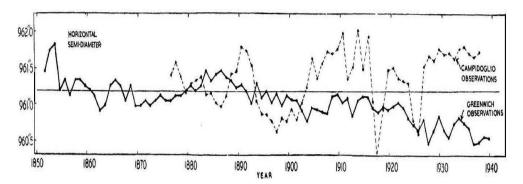


Fig. 7. The meridian transit (drift-scan) measurements operated in Rome Capitol Observatory and in Greenwhich. The large scatters among one yearly average and the other, especially in the roman measurements, are puzzling. From [Gething, 1955]. Recent SOHO data [Bush et al., 2010] show no variation beyond ± 10 milli arcsec within 11 years. The standard solar model would not expect $\Delta R_{\odot} > 0.04\%$, unless the shell involved in the change is very thin.

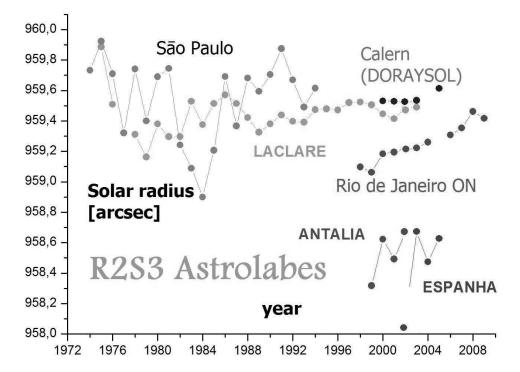


Fig. 8. Data from various astrolabes of the Réseau de Suivi au Sol du Rayon Solaire R2S3 [from S. Boscardin, 2011]. These measurements of the solar diameter are made with astrolabes with slightly different wavebands. This is one reason of the shifts between different sets of measurements. They represent the longer series of available for the last 40 years. All astrolabes are telescopes with objectives of diameter 10 cm.

References

- 1. A. Einstein, Preuss. Akad. Wiss. Berlin 47, 831 (1915).
- S. Calderari Boscardin Um ciclo de medidas do semidiametro solar com astrolabio (Ph.D. Thesis, Observatorio Nacional, Rio de Janeiro, 2011).
- C. Sigismondi, S. Filippi, R. Ruffini and L. A. Sánchez Int. J. Mod. Phys. D 10, 663 (2001).
- 4. H. Bethe, *Physical Review* **55**, 434 (1938).
- 5. R. A. Alpher, H. Bethe, and G. Gamow, Physical Review 73, 803 (1948).
- C. Flammarion, Astronomie Populaire (G. Marpon et E. Flammarion Éditeurs, Paris, 1880).
- 7. S. Newcomb, Astron. J. 14, 117 (1894).
- A. E. Moyer Simon Newcomb at the Nautical Almanac Office, in Proc. Nautical Almanac Office Sesquicentennial Symposium (U.S. Naval Observatory, Washington D. C., 1999), p. 129.
- 9. D. W. Sciama, La Relatività Generale (Zanichelli, Bologna, 1972).
- 10. R. H. Dicke and M. Goldenberg, Phys. Rev. Lett. 18, 313 (1967).
- 11. R. H. Dicke and M. Goldenberg, Astrophys. J. Suppl. 27, 131 (1974).
- 12. R. H. Dicke, J. R. Kuhn, and K. G. Libbrecht, Astrophys. J. 318, 451 (1987).
- 13. H. A. Hill, R. T. Stebbins and J. R. Oleson, Astrophys. J. 200, 484 (1975).
- 14. I. Ciufolini Physical Review Letters 56, 278 (1986).
- H. Chiu, E. Maier, K. H. Schatten, S. Sofia, Sabatino, Applied Optics 23, 1230 (1984).
- 16. A. Egidi et al., Solar Physics 235, 407 (2006).
- 17. M. D. Fivian et al., Science **322**, 560 (2008).
- 18. N. Cabibbo, Physical Review Letters 10, 531 (1963).
- 19. P. Ventura, V. Penza, L. Li, S. Sofia, S. Basu and P. Demarque, Astrophysics and Space Science 328, 295 (2010).
- 20. W. Gleissberg, Terr. Magnetic. Atmos. Electricity 49, 243 (1944).
- 21. I. G. Usoskin, S.K. Solanki and G.A. Kovaltsov, Astron. Astrophys. 471, 301 (2007).
- 22. S. Yang, H. Odah and J. Shaw, Geophys. J. Int. 158 140.
- C. Sigismondi, M. Bianda and J. Arnaud, Am. Institute of Phys. Proc. Conf. 1059, 189 (2008).
- V. d'Ávila, E. Reis, J. Penna, L. C. Oliveira, A. Coletti, V. Matias, A. Andrei, S. Boscardin, in Solar and Stellar Variability: Impact on Earth and Planets IAUS 264 (Cambridge University Press, Cambridge, 2010), p. 487.
- 25. F. Morand et al., C. Rendus de l'Academie des Science Physique 11, 660 (2010).
- 26. D. W. Dunham and J. B. Dunham, The Moon 8, 546 (1973).
- 27. I. I. Shapiro, Science 208, 51 (1980).
- 28. J. M. Pasachoff, G. Schneider and L. Golub in *Transits of Venus: New Views of the Solar System and Galaxy*, **IAUC 196**, (Cambridge University Press, Cambridge, 2005), p. 242.
- 29. C. Sigismondi, Science in China G **52**, 1773 (2009).
- 30. A. Kilcik, C. Sigismondi, J. P. Rozelot and K. Guhl, Solar Phys. 257, 237 (2009).
- 31. C. Sigismondi et al., Solar Phys. 258, 191 (2009).
- 32. C. Sigismondi, J. Korean Phys. Soc. 56, 1694 (2010).
- C. Sigismondi, A. Raponi, C. Bazin and R. Nugent, Int. J. of Mod. Phys. D submitted (2011).
- 34. C. Sigismondi and A. B. Morcos, Gen. Rel. and Gravitation 43, 1197 (2011).
- 35. P. J. D. Gething, Mon. Not. R. Astron. Soc. 115, 558 (1955).
- 36. R. I. Bush, M. Emilio and J. R. Kuhn, Astrophys. J. 716, 1381 (2010).