

Torus-Knotted Electromagnetic Fields

Manuel Arrayás and José L. Trueba

*Área de Electromagnetismo, Universidad Rey Juan Carlos,
Camino del Molino s/n, 28943 Fuenlabrada, Madrid, Spain*

(Dated: November 26, 2024)

Abstract

We present a new range of solutions of Maxwell's equations in vacuum in which the topology of the field lines is that of the whole torus knots set. Knotted electromagnetic fields are solutions of the Maxwell equations in vacuum in which magnetic lines, and also electric lines, have some kind of linkage. These solutions may play an important role in fundamental physics problems but also have practical interest and applications.

PACS numbers: 03.50.De, 02.40.Pc

INTRODUCTION

Since Maxwell's conjecture that light waves are electromagnetic waves, and the long struggle to gain general acceptance, it seems that electromagnetic theory of light has obtained its limits of serviceability: capable of explaining the main features of all phenomena concerning with the propagation of light, but failure to elucidate processes in which the finer features of the interaction between matter and field are manifested [1]. However, the fundamental nature of the difficulties that the electromagnetic theory of light finds has always paved the road for new discoveries. One example is the first attempts by Hertz to generalise Maxwell's laws to moving bodies. Maxwell's equations remains a fundamental cornerstone of our understanding of nature.

In this paper, we present a new class of solutions of Maxwell's equations in vacuum with non-trivial topology. To be specific: with torus knot topology. One particular solution of this type was found based on the Hopf fibration [2–6]. It had some interesting properties, like the linkage of the field lines preserved in time. Recently some progress has been made in the understanding of the interaction of this field with charged particles [7]. The new class of solutions presented in this work covers the topology of the whole torus knots set and has previous solutions as particular cases. By having the topology of the torus knots set we mean that initially all the magnetic lines and all the electric lines are linked and closed on the surface of a torus and, moreover, when time evolves we can find numerically field lines knotted as a torus knot. These configurations could be important theoretically, as the stability of electromagnetic fields [8] may play a role in particle theory [9–12] or even in certain asymptotic limits of string theory [13].

There are examples in nature where the magnetic fields created by planets and stars present also toroidal structure and nontrivial topology of the field lines [14]. In the laboratory we find electromagnetic fields in toroidal geometries for plasma confinement [15] and nuclear magnetic resonance devices [16]. So the solutions presented in which follows might be of practical interest.

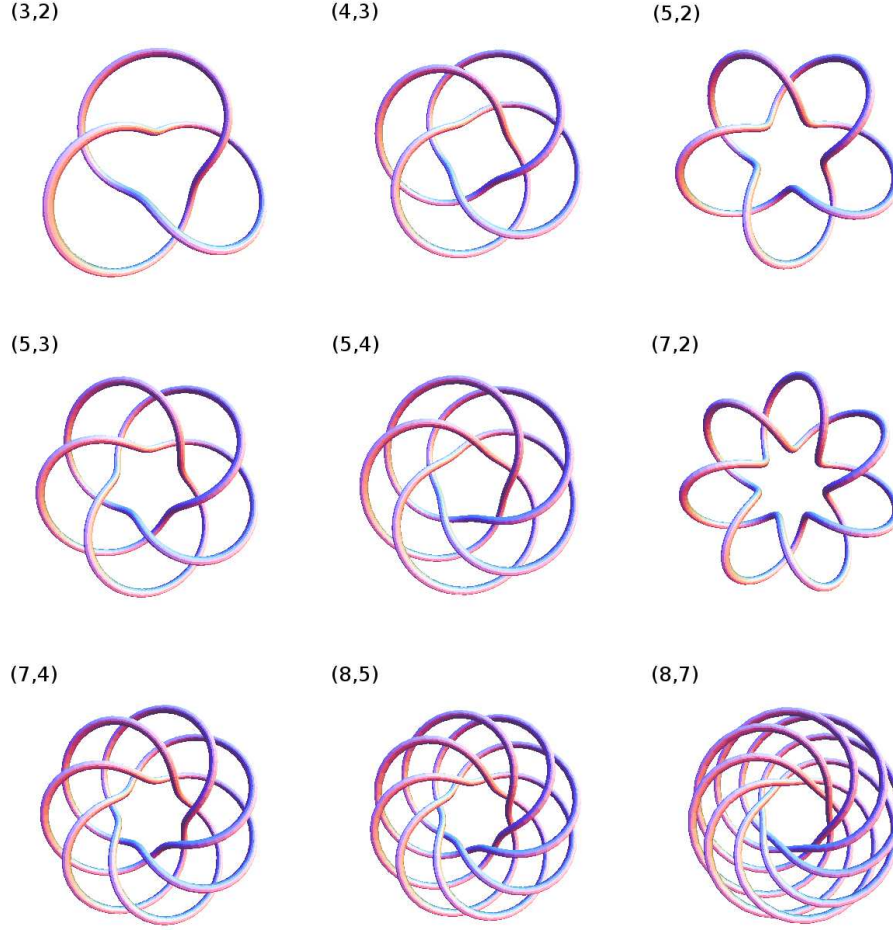


FIG. 1. Some (n, m) torus knots. These knotted curves are lying on the surface of a torus in the three-dimensional space R^3 . In the figures, all the torus knots are called nontrivial. If n or m were equal to 1, the knot is said to be trivial since its representation is a circle, that can be linked to other ones.

CONSTRUCTION OF A CLASS OF ELECTROMAGNETIC FIELDS WITH KNOTTED FIELD LINES

Torus knots are knotted curves lying on the surface of a torus. Any torus knot is defined by two coprime integer numbers (n, m) in such a way that the curve winds n times around a circle inside the torus and m times around a line through the hole in the torus. In figure 1 we plot some particular examples.

Here is a method to find some knotted electromagnetic fields in vacuum (see [17]), i. e. exact solutions of Maxwell's equations in empty space in which the magnetic lines and/or

the electric lines are knotted curves.

Let $\phi(\mathbf{r})$, $\theta(\mathbf{r})$, two complex scalar fields that depend on the position \mathbf{r} in the physical space R^3 . In the cases that we are going to study in this work, both scalar fields can be considered as maps $\phi, \theta : S^3 \rightarrow S^2$ after identifying the physical space R^3 with S^3 (doing so, it is assumed that both scalars have only one value at infinity) and the complex plane with S^2 . These identifications can be done using stereographic projections and, as we will see later, have important consequences in the solutions of Maxwell's equations that we are going to obtain. However, a similar formalism could be applied to other possibilities in which both scalars cannot be considered as maps from S^3 to S^2 . For example, this formalism could be used to construct electromagnetic fields in vacuum from the scalars considered in [18] to implement optical beams.

If ϕ (or θ) is a map from S^3 to S^2 , then the preimage of any point in S^2 is a closed curve in S^3 . Moreover, the linking number of a pair of curves in S^3 (that are preimages of two distinct points in S^2) is the same for all the pairs of curves (except at most for a zero-measure set, a property common to torus knots). The linking number of each pair of curves is called the Hopf invariant $H(\phi)$ of the map ϕ and it is an integer number.

We will impose that, at some initial time $t = 0$, the level curves of the complex scalar fields (ϕ, θ) coincide with the magnetic and electric lines respectively, each one of these lines being labelled by the constant value of the corresponding scalar. This can be simply done by constructing the magnetic and electric fields at $t = 0$ as

$$\mathbf{B}(\mathbf{r}, 0) = \frac{\sqrt{a} \nabla \phi \times \nabla \bar{\phi}}{2\pi i (1 + \bar{\phi}\phi)^2}, \quad (1)$$

$$\mathbf{E}(\mathbf{r}, 0) = \frac{\sqrt{ac} \nabla \theta \times \nabla \bar{\theta}}{2\pi i (1 + \bar{\theta}\theta)^2}, \quad (2)$$

where a is a constant introduced so that the magnetic and electric fields have correct dimensions. In the International System of Units, that will be used in this work, a can be expressed as a pure number times the Planck constant \hbar times the speed of light c times the vacuum permeability μ_0 . This means that the constant a is related to the strength of the electromagnetic field. The notation $\bar{\phi}$ means the complex conjugate of ϕ and i is the imaginary unit. Note that, using vector identities, the expressions (1)-(2) are such that they satisfy $\nabla \cdot \mathbf{B} = 0$ and $\nabla \cdot \mathbf{E} = 0$ for any scalar fields ϕ and θ , which is a necessary condition for $\mathbf{B}(\mathbf{r}, 0)$ and $\mathbf{E}(\mathbf{r}, 0)$ to be admissible initial values of an electromagnetic field in vacuum.

The construction given in equations (1)-(2), along with the fact that ϕ and θ are stereographic projections of maps from S^3 to S^2 , assures that all pairs of lines of the field $\mathbf{B}(\mathbf{r}, 0)$ are linked, and that the linking number is the same for all the pairs and it is given by the Hopf index $H(\phi)$ of the map ϕ . Similarly, all pairs of lines of the field $\mathbf{E}(\mathbf{r}, 0)$ are linked, the linking number of all pairs of lines is the same and it is given by the Hopf index $H(\theta)$ of the map θ . Thus, at $t = 0$, the linkage of all the magnetic and the electric lines is set by this construction.

It is convenient to introduce dimensionless coordinates (X, Y, Z, T) , related to the physical ones (x, y, z, t) in the SI of units by $(X, Y, Z, T) = (x, y, z, ct)/L_0$, being c the speed of light. We will also use the relation $r^2/L_0^2 = (x^2 + y^2 + z^2)/L_0^2 = X^2 + Y^2 + Z^2 = R^2$, where L_0 is a constant with dimensions of length that can be considered to be the characteristic size of the knot (L_0 is related to the mean quadratic radius of the energy distribution of the electromagnetic field [7]). Our starting point is the following choice of complex scalar fields,

$$\phi = \frac{(X + iY)^{(n)}}{(Z + i(R^2 - 1)/2)^{(m)}}, \quad (3)$$

$$\theta = \frac{(Y + iZ)^{(l)}}{(X + i(R^2 - 1)/2)^{(s)}}. \quad (4)$$

where n, m, l and s are positive integer numbers. These fields are related to the Seifert fibrations [19]. The main difference is that, in equations (3)-(4), the notation $\eta^{(n)}$, η being a complex number, means to leave the modulus of η invariant while the phase of η is multiplied by n .

Level curves of the complex scalar field ϕ given by expression (3) are (n, m) linked torus knots. This means that if we choose any complex number, say $1 + i$, the equation $\phi = 1 + i$ gives a curve in the space R^3 , and this curve is a (n, m) torus knot. If we choose any other value, say $4 - 7i$, the equation $\phi = 4 - 7i$ gives another (n, m) torus knot. The tangent vectors of such curves are parallel to $\nabla \text{Re}(\phi) \times \nabla \text{Im}(\phi)$. Moreover, both curves are linked and their linking number is, precisely, the Hopf index of ϕ , that is $H(\phi) = nm$ in this case. This occurs for any level curves of ϕ . Since level curves of ϕ coincide, through equation (1), with magnetic lines at $t = 0$, we can say that any pair of magnetic lines at $t = 0$ is a linked pair of (n, m) torus knots, and that the linking number is nm . The same can be said about the complex scalar field θ given by equation (4) and the electric field at $t = 0$ given by equation (2), so that any pair of electric lines at $t = 0$ is a linked pair of (l, s) torus knots and the linking number is $H(\theta) = ls$.

The magnetic helicity h_m of these fields, which is a measure of the mean value of the linkage of the magnetic lines [20], and the electric helicity h_e , have initial values related, through equations (1)-(2), to the Hopf indices of ϕ and θ , respectively. This is only true when (i) the magnetic and the electric fields have the form given by equations (1)-(2), and (ii) the scalar fields ϕ and θ are stereographic projections of maps from S^3 to S^2 . Consequently, the initial values of the magnetic and the electric helicities of these electromagnetic fields are given by

$$h_m(t=0) = \frac{1}{2\mu_0} \int d^3r \mathbf{A}(\mathbf{r}, 0) \cdot \mathbf{B}(\mathbf{r}, 0) = \frac{a}{2\mu_0} H(\phi), \quad (5)$$

$$h_e(t=0) = \frac{\varepsilon_0}{2} \int d^3r \mathbf{C}(\mathbf{r}, 0) \cdot \mathbf{E}(\mathbf{r}, 0) = \frac{a}{2\mu_0} H(\theta), \quad (6)$$

where μ_0 is the vacuum permeability, ε_0 is the vacuum permittivity, and \mathbf{A} and \mathbf{C} are vector potentials for the magnetic and electric fields, so that $\mathbf{B} = \nabla \times \mathbf{A}$ and $\mathbf{E} = \nabla \times \mathbf{C}$. The constant $a/(2\mu_0)$ is a unit of helicity. For $t \neq 0$, equations (5)-(6) are not true. This is due to the fact that the linkage of the field lines may change during time evolution (see [21] for an example, in which this kind of change was presented). However, there is also an important case, called the Rañada-Hopf electromagnetic knot, in which $n = m = l = s = 1$, where the magnetic and electric helicities take the values given by equations (5)-(6) for any time.

Even if the magnetic and electric helicities may change with time, the electromagnetic helicity

$$h = h_m + h_e, \quad (7)$$

is a constant of the motion for any electromagnetic field in vacuum. Thus, for the electromagnetic fields given by equations (1)-(2) at $t = 0$, the electromagnetic helicity satisfies

$$h = \frac{a}{2\mu_0} (nm + ls), \quad (8)$$

and this quantity is constant during time evolution since it is conserved by Maxwell's equations in vacuum.

To solve Maxwell's equations in vacuum with the initial conditions given by expressions (1)-(2), Fourier analysis can be used. First one has to compute the Fourier transforms of the initial conditions as

$$\mathbf{E}_0(\mathbf{k}) = \frac{1}{(2\pi)^{3/2}} \int d^3r \mathbf{E}(\mathbf{r}, 0) e^{i\mathbf{k} \cdot \mathbf{r}} \quad (9)$$

$$\mathbf{B}_0(\mathbf{k}) = \frac{1}{(2\pi)^{3/2}} \int d^3r \mathbf{B}(\mathbf{r}, 0) e^{i\mathbf{k} \cdot \mathbf{r}} \quad (10)$$

These transforms are then inverted multiplied by terms as $e^{-i(\mathbf{k}\cdot\mathbf{r}-\omega t)}$ and $e^{-i(\mathbf{k}\cdot\mathbf{r}+\omega t)}$, where $\omega = ck$, so that the time evolution of the fields is obtained. In our cases we get the exact solutions,

$$\mathbf{B}(\mathbf{r}, t) = \frac{\sqrt{a}}{\pi L_0^2} \frac{Q \mathbf{H}_1 + P \mathbf{H}_2}{(A^2 + T^2)^3} \quad (11)$$

$$\mathbf{E}(\mathbf{r}, t) = \frac{\sqrt{a}c}{\pi L_0^2} \frac{Q \mathbf{H}_4 - P \mathbf{H}_3}{(A^2 + T^2)^3} \quad (12)$$

where the quantities A , P , Q are defined by

$$A = \frac{R^2 - T^2 + 1}{2}, \quad (13)$$

$$P = T(T^2 - 3A^2), \quad (14)$$

$$Q = A(A^2 - 3T^2), \quad (15)$$

and the vectors \mathbf{H}_1 , \mathbf{H}_2 , \mathbf{H}_3 and \mathbf{H}_4 are

$$\begin{aligned} \mathbf{H}_1 &= (-nXZ + mY + sT) \mathbf{u}_x + (-nYZ - mX - lTZ) \mathbf{u}_y \\ &\quad + \left(n \frac{-1 - Z^2 + X^2 + Y^2 + T^2}{2} + lTY \right) \mathbf{u}_z \\ \mathbf{H}_2 &= \left(s \frac{1 + X^2 - Y^2 - Z^2 - T^2}{2} - mTY \right) \mathbf{u}_x + (sXY - lZ + mTX) \mathbf{u}_y \\ &\quad + (sXZ + lY + nT) \mathbf{u}_z \\ \mathbf{H}_3 &= (-mXZ + nY + lT) \mathbf{u}_x + (-mYZ - nX - sTZ) \mathbf{u}_y \\ &\quad + \left(m \frac{-1 - Z^2 + X^2 + Y^2 + T^2}{2} + sTY \right) \mathbf{u}_z \\ \mathbf{H}_4 &= \left(l \frac{1 + X^2 - Y^2 - Z^2 - T^2}{2} - nTY \right) \mathbf{u}_x + (lXY - sZ + nTX) \mathbf{u}_y \\ &\quad + (lXZ + sY + mT) \mathbf{u}_z. \end{aligned} \quad (16)$$

One important feature of these solutions is the finite value of the electromagnetic energy. The energy is related to the integer numbers n , m , l , s , that characterize the complex scalar fields ϕ and θ by

$$\mathcal{E} = \int d^3r \left(\frac{\varepsilon_0 E^2}{2} + \frac{B^2}{2\mu_0} \right) = \frac{a}{2\mu_0 L_0} (n^2 + m^2 + l^2 + s^2). \quad (17)$$

The linear momentum of these knotted solutions can also be obtained from the Poynting vector $\mathbf{E} \times \mathbf{B}/\mu_0$ and results

$$\mathbf{p} = \int \varepsilon_0 \mathbf{E} \times \mathbf{B} = \frac{a}{2c\mu_0 L_0} (ln + ms) \mathbf{u}_y. \quad (18)$$

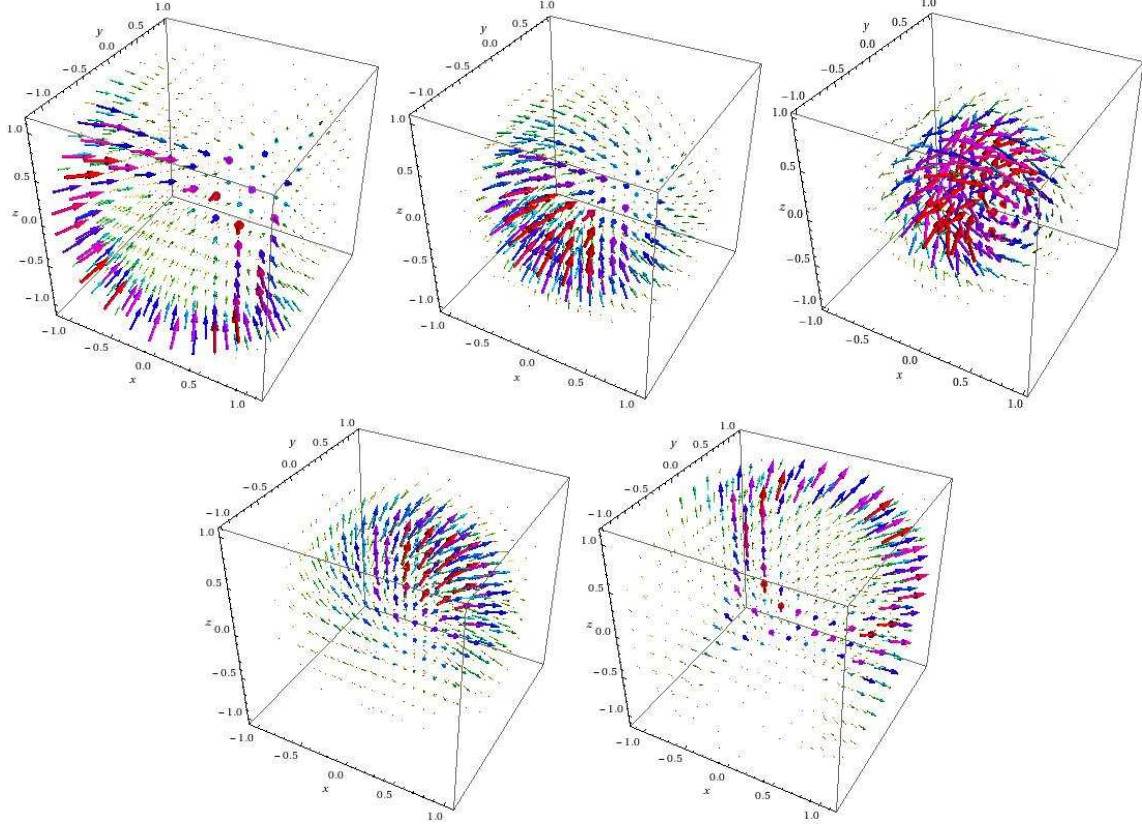


FIG. 2. Time evolution of the Poynting vector $\mathbf{E} \times \mathbf{B}/\mu_0$ for the electromagnetic field given by equations (11)-(12) in the case in which $m = 4, n = 3, s = 3, l = 2$. We plot the Poynting vectors at some points of space for $T = -2, T = -1, T = 0, T = 1$ and $T = 2$ (left to right, up to bottom), where $T = ct/L_0$. A focusing effect of the energy density flux is observed at $T = 0$.

A way to picture the evolution of these fields is to plot Poynting vectors at some points in space at different times. In figure 2, we see the behaviour of these electromagnetic fields for instants of time $T = -2, -1, 0, 1, 2$ (where $T = ct/L_0$). There is a focusing effect of the energy density flux at $T = 0$. In the figure we have plotted the case $(n, m) = (3, 4)$ for the initial magnetic field lines, and $(l, s) = (2, 3)$ for the initial electric field lines. The magnetic and electric fields are given by equations (11) and (12) with $n = 3, m = 4, l = 2, s = 3$.

With expressions (11) and (12), one can also calculate the angular momentum of these solutions, that reads

$$\mathbf{J} = \int \varepsilon_0 \mathbf{r} \times (\mathbf{E} \times \mathbf{B}) = \frac{a}{2c\mu_0} (lm + ns) \mathbf{u}_y, \quad (19)$$

so the electromagnetic energy flux goes along the y -axis, and its angular momentum is parallel to its linear momentum.

Other interesting dynamical quantities are related to the Lorentz invariants associated to any electromagnetic field in vacuum. These invariants are $\mathbf{E} \cdot \mathbf{B}$ and $E^2 - c^2 B^2$, that can also be obtained from the square of the Riemann-Silberstein complex vector $\mathbf{F} = \mathbf{E} + i c \mathbf{B}$, that is a very useful tool to compute many dynamical aspects of the electromagnetic fields in vacuum [22, 23]. From equations (11)-(12),

$$\mathbf{F}(\mathbf{r}, t) = \frac{\sqrt{ac}}{\pi L_0^2} \frac{Q (\mathbf{H}_4 + i \mathbf{H}_1) - P (\mathbf{H}_3 - i \mathbf{H}_2)}{(A^2 + T^2)^3}. \quad (20)$$

For this class of knotted electromagnetic fields, with $A = (R^2 - T^2 + 1)/2$,

$$\begin{aligned} \mathbf{E} \cdot \mathbf{B} &= \frac{ac}{\pi^2 L_0^4} \frac{1}{(A^2 + T^2)^4} ((ms - nl)(A^2 + T^2)XZ \\ &\quad + (ml - ns)(A^2 + T^2)(1 - A)Y + 2(ls - mn)AT(T^2 - A^2)) \\ E^2 - c^2 B^2 &= \frac{ac^2}{\pi^2 L_0^4} \frac{1}{(A^2 + T^2)^4} ((n^2 - m^2)(A^2 + T^2)(X^2 + Y^2) \\ &\quad + (s^2 - l^2)(A^2 + T^2)(Y^2 + Z^2) + 4(m^2 - s^2)A^2 T^2 - (n^2 - l^2)(A^2 - T^2)^2) \end{aligned} \quad (21)$$

SPECIAL PROPERTIES OF THE TORUS-KNOTTED FIELDS

The choice of the positive integer numbers n, m, l, s determines some properties of the knotted electromagnetic fields. They are related to the invariants of the electromagnetic fields and the magnetic and electric helicities. In this section we will state them.

The class of knotted electromagnetic fields has the following properties:

- *Property C1.* If the positive integer numbers n, m, l, s are equal, i. e. satisfy the condition $n = m = l = s$, then $\mathbf{E} \cdot \mathbf{B} = 0$ and $E^2 - c^2 B^2 = 0$. In terms of the Riemann-Silberstein vector \mathbf{F} defined in (20), $\mathbf{F} \cdot \mathbf{F} = 0$.
- *Property C1'.* If the condition $n = m = l = s$ is not fulfilled, then $\mathbf{E} \cdot \mathbf{B} \neq 0$ and $E^2 - c^2 B^2 \neq 0$.

Remarkably, and with the help of equation (21), the time behaviour of the helicities of these electromagnetic fields can be exactly computed. The result, in terms of the dimensionless parameter $T = ct/L_0$, is

$$h_m(t) = \frac{1}{2\mu_0} \int d^3r \mathbf{A} \cdot \mathbf{B} = \frac{a}{4\mu_0} \left[(mn + ls) + (mn - ls) \frac{1 - 6T^2 + T^4}{(1 + T^2)^4} \right], \quad (23)$$

$$h_e(t) = \frac{\varepsilon_0}{2} \int d^3r \mathbf{C} \cdot \mathbf{E} = \frac{a}{4\mu_0} \left[(mn + ls) - (mn - ls) \frac{1 - 6T^2 + T^4}{(1 + T^2)^4} \right]. \quad (24)$$

So for this class of knotted electromagnetic fields we have

- *Property C2.* If, at $t = 0$, we have $h_m = h_e$, then for every time we have $h_m = h_e$ and both helicities are constant. That means that $mn = ls$, thus

$$\int d^3r \operatorname{Im}(\mathbf{F} \cdot \mathbf{F}) = 2c \int d^3r \mathbf{E} \cdot \mathbf{B} = 0. \quad (25)$$

As a consequence, the magnetic and electric helicities will be constant during the time evolution of the fields.

- *Property C2'.* If, at $t = 0$, we have $h_m \neq h_e$, then both helicities are not constant but, for large T , both reach the same value (due to a mechanism called exchange of helicities in [21]).

STUDY OF THE FIELD LINES OF KNOTTED ELECTROMAGNETIC FIELDS WITH CONSTANT HELICITIES ($l = n$ AND $s = m$)

In the previous section we have seen how to construct analytically different electromagnetic fields in vacuum for which, at $t = 0$, all the magnetic lines and all the electric lines are linked torus knots in the space R^3 , except a zero-measure set. For this fields, at $t = 0$ all the magnetic lines are the same torus knot, and all the electric lines are the same torus knot. But in general the kind of torus knot corresponding to the magnetic lines may be different from the kind of torus knot corresponding to the electric lines.

Next we are going to restrict ourselves to the case in which, at $t = 0$, both the magnetic and the electric lines are the same kind of torus knot. This means that, in equations (11)-(16), we take $l = n$ and $s = m$. Consequently, the fields satisfy Properties *C1'* and *C2*, so that the magnetic field is not orthogonal to the electric field but the magnetic and the electric helicities are equal and constant in time. In reference [6], a different method to construct these kind of fields was proposed, although that method does not provide the more general solutions (11)-(16) presented here in the previous sections.

To see how these solutions give different torus knots, we plot in figure 3 some magnetic and electric lines for the particular case $n = 3$, $m = 2$. At $T = 0$ the lines are linked trefoils and the linking number is $H(\phi) = H(\theta) = nm = 6$. When $T > 0$ we also find a set of linked trefoils, although not all the lines are linked trefoils at $T > 0$. In figure 4 we see the behaviour of magnetic and electric lines in the case $n = 4$, $m = 3$. At $T = 0$, all the lines are linked $(4, 3)$ torus knots and the linking number is $nm = 12$. For $T > 0$ we find lines

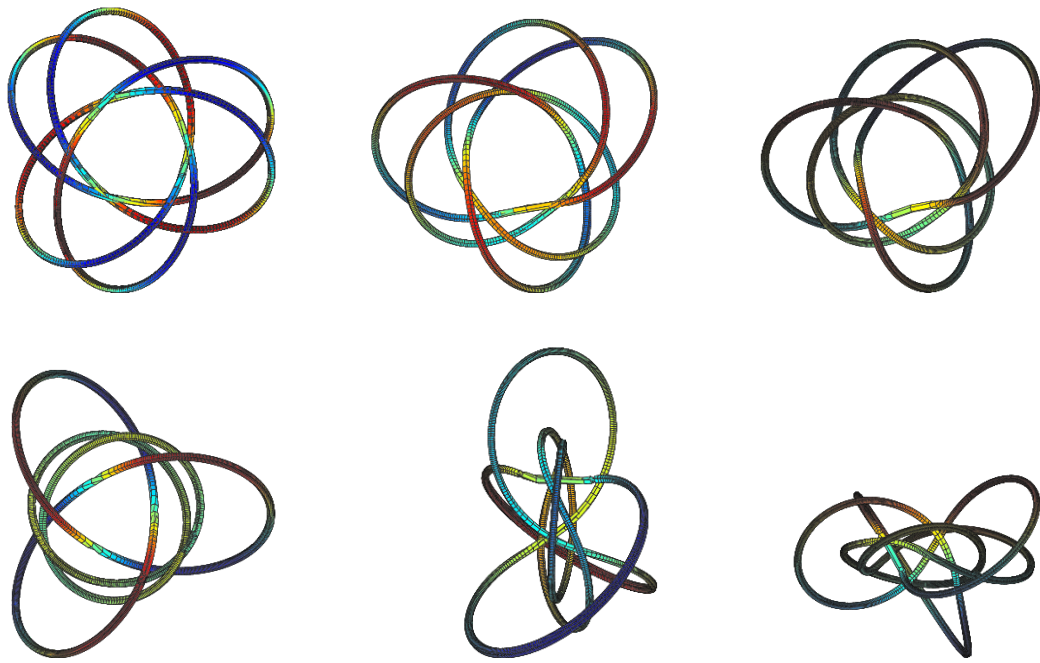


FIG. 3. Time evolution of field lines for the (3,2) torus knot or trefoil. We plot two magnetic (up) and electric (down) lines for $T = 0$, $T = 0.015$ and $T = 0.02$ (left to right). Lines are obtained numerically by integrating the explicit time dependent expressions (11)-(12) of the magnetic and the electric field. Numerical integration shows that at $T = 0$ all the magnetic lines (and the electric lines) are trefoils except 2 lines (as always occurs in torus knots): the straight line $X = Y = 0$ and the circle $X^2 + Y^2 = 1$. Moreover, the trefoils are linked to each other so that the linking number is $nm = 6$. When $T > 0$ we find numerically magnetic (and electric) lines that are linked trefoils.

with the same topology. The same is done in figure 5 with $n = 5$, $m = 2$ and linking number 10. In all these figures it is clear that plotted curves are linked knots. When $T = 0$, these are the only kind of curves that can be found since these lines are level curves of the scalar fields (3)-(4). As T increases, numerical evidence prevent us to rule out the existence of some open field lines together with the knotted closed ones. A similar behaviour was found also numerically in [6].




FIG. 4. Time evolution of field lines for the $(4,3)$ torus knot. We plot two magnetic (up) and electric (down) lines for $T = 0$, $T = 0.015$ and $T = 0.02$ (left to right). Lines are obtained numerically by integrating the explicit time dependent expressions (11)-(12) of the magnetic and the electric field. At $T = 0$ all the field lines are linked $(4,3)$ torus knots and the linking number is $nm = 12$. When $T > 0$ we find $(4,3)$ linked torus knots.

THE SPECIAL CASE $n = m = l = s$: HOPF-RAÑADA ELECTROMAGNETIC KNOT

In the special case in which we set solutions of the equations (12)-(16) for which $n = m = l = s$, we have a situation in which Properties *C1* and *C2* hold. These particular solutions, called Hopf-Rañada electromagnetic knots [2–7], are based on the Hopf fibration. They constitute a kind of basis for general electromagnetic fields in vacuum with nontrivial topology of the field lines.

In this case, the linkage of magnetic or electric lines is conserved in time. It has been analytically proof that all the magnetic and electric lines remain closed and linked for any value of T since there is an explicit expression for the scalar fields ϕ and θ of equations (1)-(2) for any time. These time dependent expressions were firstly found in [5] and they




FIG. 5. Time evolution of field lines for the (5,2) torus knot. We plot two magnetic (up) and electric (down) lines for $T = 0$, $T = 0.015$ and $T = 0.02$ (left to right). Lines are obtained numerically by integrating the explicit time dependent expressions (11)-(12) of the fields. At $T = 0$ all the field lines are linked (5,2) torus knots and the linking number is $nm = 10$. When $T > 0$ we find (5,2) linked torus knots.

are

$$\phi = \frac{(AX - TZ) + i(AY + T(A - 1))}{(AZ + TX) + i(A(A - 1) - TY)}, \quad (26)$$

$$\theta = \frac{(AY + T(A - 1)) + i(AZ + TX)}{(AX - TZ) + i(A(A - 1) - TY)}, \quad (27)$$

where A is given in equation (13). The time evolution of both scalars is smooth and this implies that the field lines remain closed and the topology is conserved.

In the general case with different values of the integer numbers n, m, l, s , it is not possible to find the scalar fields ϕ and θ for $T > 0$. Due to this fact, we have found numerically open curves for $T > 0$.

CONCLUSIONS

In conclusion, we have presented new exact solutions of Maxwell's equations in vacuum such that, at a given initial time, satisfy that all the magnetic lines and all the electric lines are torus knots. Expressions (11)-(16) generalize previous works on knotted electromagnetic fields. We have found some properties satisfied by these solutions, as the values of the Lorentz invariants and the magnetic and electric helicities. The Lorentz invariants associated to these solutions depend on the position and time, and the magnetic and electric helicities depend on time. However, we have shown that, when time is large, the magnetic and electric helicities become equal.

We have computed numerically the field lines corresponding to cases in which the magnetic and electric helicities are constant in time. These are situations in which the initial electric lines and the initial magnetic lines are the same kind of torus knots. When time evolves, we have observed in the numerical computations of the field lines some curves with the topology of the given torus knot. Since the magnetic and electric helicities of these configurations are average measures of the linking number of the field lines and they are equal and conserved, it can be argued that some kind of nontrivial topology of these solutions can be found at any time. This kind of configurations might play an important role in different areas of research.

If one were to ask the question what light is there can be no simple answer. A consistent and unambiguous theoretical explanation of all optical phenomena is furnished jointly by Maxwell's electromagnetic theory and quantum theory. However, the ultimate nature of light have still some unanswered questions such as its topological properties. Solutions as the ones presented here may help to understand part of these questions.

ACKNOWLEDGEMENT

We thank Friedrich W. Hehl, José María Montesinos and Antonio F. Rañada for discussions and encouragement. This work has been supported by the Spanish Ministerio de Ciencia e Innovación under project AYA2009-14027-C07-04.

-
- [1] M. Born and E. Wolf, *Principles of Optics*, 7th Edition, Cambridge University Press, 1999.
- [2] A. Trautman, *Int. J. Theor. Phys.* **16**, 561 (1977).
- [3] A. F. Rañada, *Lett. Math. Phys.* **18**, 97 (1989).
- [4] A. F. Rañada and J. L. Trueba, *Phys. Lett. A* **202**, 337 (1995).
- [5] A. F. Rañada and J. L. Trueba, *Phys. Lett. A* **235**, 25 (1997).
- [6] W. T. M. Irvine and D. Bouwmeester, *Nature Phys.* **4**, 716 (2008).
- [7] M. Arrayás and J. L. Trueba, *J. Phys A: Math. Theor.* **43**, 235401 (2010).
- [8] A. F. Rañada and J. L. Trueba, *Nature* **383**, 32 (1996).
- [9] W. Thomson, *Trans. Roy. Soc. Edinburgh* **25**, 217 (1868).
- [10] J. A. Wheeler, *Phys. Rev.* **97** (2), 511 (1957).
- [11] H. Jehle, *Phys. Rev. D* **3**, 306 (1971).
- [12] H. Jehle, *Phys. Rev. D* **6**, 441 (1972).
- [13] G. Muñoz and D. Tennant, *Phys. Lett. B* **682**, 297 (2009).
- [14] D. E. Innes, B. Inhester, W. I. Axford and K. Wilhelm, *Nature* **386**, 811 (1997).
- [15] J. B. Taylor, *Phys. Rev. Lett.* **33**, 1139 (1974).
- [16] J. A. Jackson, L. J. Burnett and F. Harmon, *J. Magn. Reson.* **41**, 411 (1980).
- [17] A. F. Rañada and J. L. Trueba, *Modern Nonlinear Optics* **119**, 197 (2001).
- [18] M. R. Dennis, R. P. King, B. Jack, K. O'Holleran and M. J. Padgett, *Nat. Phys.* **6**, 118 (2010).
- [19] E. Dufraine, *Qual. Theory Dyn. Syst.* **3**, 361 (2002).
- [20] H. K. Moffatt and R. L. Ricca, *Proc. R. Soc. Lond. A* **439**, 411 (1992).
- [21] M. Arrayás and J. L. Trueba, *Annalen der Physik*. doi: 10.1002/andp.201100119
- [22] I. Bialynicki-Birula, *J. Optics A: Pure Appl. Opt.* **6**, S181 (2004).
- [23] I. M. Besieris and A. M. Shaarawi, *Opt. Lett.* **34**, 3887 (2009).