(will be inserted by the editor)

OSS (Outer Solar System): A fundamental and planetary physics mission to Neptune, Triton and the Kuiper Belt

- B. Christophe \cdot L.J. Spilker \cdot
- J.D. Anderson · N. André ·
- S.W. Asmar \cdot J. Aurnou \cdot D. Banfield \cdot
- A. Barucci · O. Bertolami ·
- R. Bingham · P. Brown ·
- B. Cecconi · J.-M. Courty · H. Dittus ·
- L.N. Fletcher \cdot B. Foulon \cdot F. Francisco \cdot
- P.J.S. Gil \cdot K.H. Glassmeier \cdot
- W. Grundy \cdot C. Hansen \cdot J. Helbert \cdot
- R. Helled \cdot H. Hussmann \cdot B. Lamine \cdot
- C. Lämmerzahl \cdot L. Lamy \cdot R. Lehoucq \cdot
- B. Lenoir · A. Levy · G. Orton ·
- J. Páramos · J. Poncy · F. Postberg ·
- S.V. Progrebenko · K.R. Reh ·
- S. Reynaud · C. Robert · E. Samain ·
- J. Saur · K.M. Sayanagi · N. Schmitz ·
- H. Selig \cdot F. Sohl \cdot T.R. Spilker \cdot
- R. Srama · K. Stephan · P. Touboul ·
- P. Wolf

Received: date / Accepted: date

B. Christophe, B. Foulon, B. Lenoir, A. Levy, C. Robert, P. Touboul ONERA - The French Aerospace Lab, F-92322 Châtillon, France E-mail: bruno.christophe(at)onera.fr

L.J. Spilker, J.D. Anderson, S.W. Asmar, K.R. Reh, G. Orton, T.R. Spilker JPL/NASA (USA)

R. Lehoucq

CEA Saclay, Service d'Astrophysique (France)

N. André

IRAP, CNRS, Univ. Paul Sabatier Toulouse (France)

D. Banfield

Cornell University (USA)

J. Helbert, H. Hussmann, N. Schmitz, F. Sohl, K. Stephan DLR/Institute of Planetary Research (Germany)

H. Dittus

DLR/Institute of Space System (Germany)

P. Brown

Abstract The present OSS (Outer Solar System) mission continues a long and bright tradition by associating the communities of fundamental physics and planetary sciences in a single mission with ambitious goals in both domains. OSS is an M-class mission to explore the Neptune system almost half a century after the flyby of the Voyager 2 spacecraft.

Imperial College London (UK)

R. Srama

IRS, University of Stuttgart and MPIK, Heidelberg (Germany)

F. Francisco, P.J.S. Gil, J. Paramos

Instituto Superior Técnico, Universidade Técnica de Lisboa (Portugal)

S.V. Progrebenko

JIVE, Joint Institute for VLBI in Europe (The Netherlands)

A. Barucci, B. Cecconi, L. Lamy

Laboratoire d'Etudes Spatiales et d'Instrumentation en Astrophysique, Observatoire de Paris, CNRS, Univ. Pierre et Marie Curie, Univ. Paris Diderot, F-92195 Meudon (France)

J.-M. Courty, B. Lamine, S. Reynaud

LKB, CNRS, Paris (France)

W. Grundy

Lowel Observatory (USA)

E. Samain

Observatoire de la Côte d'Azur, GeoAzur (France)

C. Hansen

PSI (USA)

R. Bingham

RAL (UK)

P. Wolf

LNE-SYRTE, Observatoire de Paris, CNRS, UPMC (France)

J. Poncy

Thales Alenia Space, Cannes (France)

K.H. Glassmeier

Technical University of Braunschweig (Germany)

O. Bertolami

Universidade do Porto (Portugal)

J. Saur

Universität zu Köln (Germany)

J. Aurnou, R. Helled

University of California Los Angeles (USA)

K.M. Sayanagi

Hampton University in Virginia (USA)

F. Postberg

University of Heidelberg (Germany)

L.N. Fletcher

University of Oxford (UK)

C. Lämmerzahl, H. Selig

ZARM, University of Bremen (Germany)

Several discoveries were made by Voyager 2, including the Great Dark Spot (which has now disappeared) and Triton's geysers. Voyager 2 revealed the dynamics of Neptune's atmosphere and found four rings and evidence of ring arcs above Neptune. Benefiting from a greatly improved instrumentation, a mission as OSS would result in a striking advance in the study of the farthest planet of the solar system. Furthermore, OSS would provide a unique opportunity to visit a selected Kuiper Belt object subsequent to the passage of the Neptunian system. OSS would help consolidate the hypothesis of the origin of Triton as a Kuiper Belt object captured by Neptune, and to improve our knowledge on the formation of the solar system.

The OSS probe would carry instruments allowing precise tracking of the spacecraft during the cruise. It would facilitate the best possible tests of the laws of gravity in deep space. These objectives are important for fundamental physics, as they test General Relativity, our current theoretical description of gravitation, but also for cosmology, astrophysics and planetary science, as General Relativity is used as a tool in all these domains. In particular, the models of solar system formation uses General Relativity to describe the crucial role of gravity.

OSS is proposed as an international cooperation between ESA and NASA, giving the capability for ESA to launch an M-class mission towards the farthest planet of the solar system, and to a Kuiper Belt object. The proposed mission profile would allow to deliver a 500 kg class spacecraft. The design of the probe is mainly constrained by the deep space gravity test in order to minimize the perturbation of the accelerometer measurement.

Keywords Fundamental Physics · Deep Space Gravity · Neptune · Triton · Kuiper Belt Object

1 Introduction

Gravitational physics and solar system physics have been intimately connected at various stages of their developments. Isaac Newton used the movement of planets as a crucial laboratory for testing his new theory. Pierre-Simon Laplace extended the tools of mathematical physics of gravity and developed the nebular hypothesis of the origin of the solar system. Urbain Jean Joseph Le Verrier calculated the position of the "eighth planet" by analyzing the perturbations of the orbit of Uranus. Johann Gottfried Galle discovered the new planet, later on to be named Neptune, at the predicted position. Le Verrier also analyzed the anomaly of the motion of Mercury which, after a lot of discussions between astronomers and physicists, became the first proof of the validity of general relativity (Earman and Janssen, 1993).

The present Outer Solar System Mission (OSS) proposed in the frame of a M mission continues this long and bright tradition by associating the communities of fundamental physics and planetary sciences in a mission with ambitious goals in both domains. OSS would visit Neptune and its moon Triton, nearly half a century after Voyager 2. Using a suite of advanced instrumentation with

strong heritage from previous outer solar system missions, OSS would provide striking advances in the study of the farthest known planet of the solar system. The Neptune flyby would be precisely controlled to permit a close encounter with a Kuiper Belt object (KBO) to be properly chosen among the large number of scientifically interesting and attainable objects (owing to the large mass of Neptune, this number being much larger than for New Horizons, NASA's fast-track mission towards Pluto and a KBO). A mission like OSS would have the potential to consolidate the hypothesis of the origin of Triton as a KBO captured by Neptune at the time of formation of the solar system.

The OSS probe would carry instruments allowing a precise tracking of the spacecraft during the cruise. It will make possible the best ever tests of the laws of gravity in the outer solar system. General Relativity will be tested in deep space with an unprecedented accuracy, more than a hundred times better than currently done. This is important not only for fundamental physics, but also for cosmology and astrophysics in a context where the observations currently interpreted in terms of dark matter and dark energy, challenge General Relativity at scales much larger than that of the solar system. The scientific goal of better tests of the gravity laws is also directly connected to the question of the origin of the solar system as models of solar system formation uses General Relativity to describe the crucial role of gravity. Using laser metrology, the OSS mission will also improve the result of the Cassini spacecraft that measured Eddington's parameter γ during its interplanetary journey to Saturn.

After a brief description of the scientific objectives of the missions, the instrumentation suite is presented. A brief analysis of the mission profile is performed. Then the spacecraft design is described.

2 Scientific objectives

2.1 Fundamental Physics

2.1.1 Deep space gravity

General Relativity, the current theoretical formulation of gravitation, is in good agreement with most experimental tests of gravitation (Will, 2006). But General Relativity is a classical theory and all attempts to merge it with the quantum description of the other fundamental interactions suggest that it cannot be the final theory of gravitation. Meanwhile, the experimental tests leave open windows for deviations from General Relativity at short (Adelberger et al, 2003) or long distance (Reynaud and Jaekel, 2005) scales.

General Relativity is also challenged by observations at galactic and cosmic scales. The rotation curves of galaxies and the relation between redshifts and luminosities of supernovae deviate from the predictions of the theory. These anomalies are interpreted as revealing the presence of new components of the Universe, the so-called "dark matter" and "dark energy" (Copeland et al,

2006; Frieman et al, 2008) which are thought to constitute respectively 23% and 72% of the energy content of the Universe. Their nature remains unknown and, despite their prevalence, they have not been detected by any other means than gravitational measurements. Given the immense challenge posed by these large scale behaviors, it is important to explore every possible explanation including the hypothesis that General Relativity is not a correct description of gravity at large scales (Aguirre et al, 2001; Nojiri and Odintsov, 2007).

Testing gravity at the largest scales reachable by man-made instruments is therefore essential to bridge the gap between experiments in the solar system and astrophysical or cosmological observations. The most notable existing test in this domain was performed by NASA during the extended Pioneer 10 & 11 missions. This test resulted in what is now known as the Pioneer anomaly (Anderson et al, 1998, 2002), one of the few experimental signals deviating from the predictions of General Relativity (Lämmerzahl et al, 2008; Anderson and Nieto, 2009).

In a context dominated by the quest for the nature of dark matter and dark energy, the challenge raised by the anomalous Pioneer signals has to be faced. Efforts have been devoted to the reanalysis of Pioneer data (Markwardt, 2002; Olsen, 2007; Bertolami et al, 2008; Levy et al, 2009; Turyshev and Toth, 2009)), with the aim of learning as much as possible on its possible origin, which can be an experimental artifact (Francisco et al, 2012; Rievers and Lämmerzahl, 2011; Turyshev et al, 2012) as well as a hint of considerable importance for fundamental physics (Turyshev and Toth, 2010). In the meantime, theoretical studies have been devoted to determine whether or not the anomalous signal could reveal a scale-dependent modification of the law of gravity while remaining compatible with other tests. Among the candidates, one finds metric extensions (Reynaud and Jaekel, 2005; Jaekel and Reynaud, 2005, 2006b,a) as well as field theoretical models (Bertolami and Páramos, 2004; Moffat, 2005, 2006; Brownstein and Moffat, 2006; Bruneton and Esposito-Farèse, 2007; Bertolami et al, 2007) of General Relativity.

Several mission concepts have been put forward (Anderson et al, 2002; Dittus et al. 2005; Johann et al. 2008; Bertolami et al. 2007; Christophe et al. 2009; Wolf et al, 2009) to improve the experiment performed by Pioneer 10 & 11 probes. A key idea in these proposals is to measure non-gravitational forces acting on the spacecraft, whatever may be their underlying cause, and thus remove as fully as possible all the ambiguity introduced by systematic effects. The addition of an accelerometer on board the spacecraft not only improves the precision and quality of the navigation but also allows for understanding the origin of any anomalous signals. The target accuracy of the accelerometry measurement is 1 pm/s² rms after an integration time of 3 hours. Combining these measurements with radio tracking data, it becomes possible to improve by 3 orders of magnitude the precision of the comparison with theory of the spacecraft gravitational acceleration. The deep space measurement will occur several times per year (in order to detect deviation of the general relativity at 0.5 or 1 year) and some long period of one month (in order to detect variation of the general relativity at 0.5 or 1 sidereal day).

The same instrument also improves the science return with respect to objectives in exploration of the outer solar system physics, which is the motivation for combining fundamental physics and planetary physics in a common mission. This idea has been included in the Roadmap for Fundamental Physics in Space issued in 2010 by ESA¹. Let us emphasize at this point that these scientific goals are intimately connected since the law of gravity is directly connected to the planetary ephemeris (Fienga et al, 2010) as well as to the origins of the solar system (Blanc et al, 2005).

2.1.2 Measurement of the Eddington's parameter γ

Metric extensions of General Relativity are often characterized in terms of Eddington parameters β and γ which measure deviations from General Relativity (Will, 2006). In particular, the factor $(1-\gamma)$ gauges the fractional strength of scalar interaction in scalar-tensor theories of gravity. This deviation $(1-\gamma)$ has been shown to be smaller than 2×10^{-5} by the Cassini relativity experiment performed at solar conjunctions in June 2002 (Bertotti et al, 2003). But recent theoretical proposals suggest that this deviation might have a natural value in the range 10^{-6} - 10^{-7} as a consequence of a damping of the scalar contribution to gravity during cosmological evolution (Damour et al, 2002).

The orbit of the spacecraft will be tracked during the whole cruise phase, in order to test General Relativity to an unprecedented level of accuracy (see previous section). A particularly interesting test will take benefit of solar conjunctions to repeat the Cassini relativity experiment, which has given the best constraints on deviations from GR to date. Doppler observable of the radio or optical link when close to conjunction can be written as:

$$\frac{\Delta\nu}{\nu} = -4(1+\gamma)\frac{GM}{c^3b}\frac{db}{dt} \tag{1}$$

where b is the impact parameter (distance of closest approach) of the laser beam. Supposing observations down to 1.5 solar radii ($b \approx 11 \times 10^8$ m) and approximating $db/dt \approx 30$ km/s (Earth orbital velocity) the maximum effect is about 1×10^{-9} .

If using the same radio-science as Cassini (Doppler accuracy $\approx 10^{-13}$ over one day), the experiment will confirm its results with the advantage of an accelerometer on board to measure the non-geodesic acceleration. A largely improved accuracy can be attained with the up-scaling option of a laser ranging equipment onboard. The OSS mission can thus measure the parameter $(1-\gamma)$ at the 10^{-7} level, which would provide new crucial information on scalar-tensor theories of gravity at their fascinating interface with theories of cosmological evolution.

¹ ESA Fundamental Physics Roadmap Advisory Team, A Roadmap for Fundamental Physics in Space, 2010. Available at [08/23/2010]: http://sci.esa.int/fprat

2.2 Neptune

Extrasolar planet hunting has matured to the point of not only detecting ice-giant-sized bodies around other stars, but even measuring the bulk compositional properties and mapping out the spatial characteristics and thermal parameters of these extrasolar planets (e.g., Harrington et al (2006)). Our understanding of these extrasolar ice-giants is hampered by our limited knowledge of many basic aspects of our own nearby ice giants, which should serve as templates for their extrasolar cousins.

2.2.1 Neptune Interior

The interior of Neptune is poorly understood but likely composed of a mixture of rock and ices (Hubbard et al, 1991; Podolak et al, 1995). It is not clear, however, if rock and ice components are fully or incompletely separated so that density would increase more gradually toward the centre. The radial extent of the core region could amount up to 70% of the total radius, thereby substantially affecting the planet's low-degree gravitational field. Unfortunately, however, present-day observational constraints on Neptune's interior structure are limited to gravitational harmonics to forth degree (J_2, J_4) within relatively broad error margins. Whereas substantial thermal excess emission implies adiabaticity of Neptune's deep interior, the presence of a multipolar magnetic field requires electrically conducting fluid regions (probably salty H_2O) at shallow depths (Ness et al, 1989; Stanley and Bloxham, 2004).

Neptune's shape and rotational state are still imperfectly known to constrain interior structure models (Helled et al, 2010). However, the shape of a giant planet contains important constraints on its rotation rate, and can be used to discriminate between different rotation profiles and provides information on the dynamics. The rotation rate of the planet is required for internal modeling (e.g., Zharkov et al (1978)). In case that the planet rotates differentially, or if the zonal winds are deep enough, the planetary shape is adjusted accordingly, and corrections to the gravitational coefficients and, therefore, the planetary internal structure must be included in the models (Hubbard, 1999; Hubbard et al, 1991). The planetary shape can also be used to constrain the depth of the zonal winds that are crucial for our understanding of magnetic field generation and global circulation in the planet.

2.2.2 Neptune's Atmosphere

Given its great distance from the sun, Neptune has a surprisingly dynamic atmosphere, including a jet stream blowing at almost 500 m/s (Limaye and Sromovsky, 1991) and a giant vortex (Smith et al, 1989). The great question is how this dynamical weather system is powered. Hazes and clouds in the troposphere and stratosphere probably play a major role in modulating solar heating, which ultimately controls the meridional and vertical profiles of temperature and

winds. How this thermal energy is converted to kinetic energy remains unknown. Studies of jetstreams on Jupiter and Saturn have revealed that small-scale eddies can provide the momentum forcing necessary to drive the jets (e.g., Salyk et al (2006); Del Genio et al (2007); Aurnou et al (2007); Sayanagi et al (2008)), but - despite Voyager-2 and Earth-based studies showing rapid variability in large-scale eddies (Luszcz-Cook et al, 2010), the small eddies that might feed energy and momentum to the larger weather phenomena are yet to be seen on Neptune. Similarly, even though multiple generations of Great Dark spots have been observed, the smaller-scale eddies that may contribute to their maintenance and generation have never been seen.

High-resolution observations with a camera optimized for Neptune's atmosphere will enable a search for eddies at the relevant spatial scales. Similarly measurements of Neptune's thermal emission from the mid-infrared through the submillimeter can determine the depth to which differences between both axisymmetric and discrete regions exist. Measurements of temperatures and cloud properties, along with the distribution of trace species and the parato ortho- $\rm H_2$ ratio will also provide indirect tracers of vertical winds. These are essential measurements to determine what powers Neptune's circulation and how different they and Neptune's thermal structure is from those of Uranus, whose internal heat source is immeasurably low - in direct contrast to Neptune's.

2.2.3 Neptune's magnetic field and magnetosphere

Neptune's magnetic dipole, like that of Uranus, is highly tilted and offset from the planet's centre (Ness et al, 1989; Ness, 1994; Connerney et al, 1991). The equatorial surface field is 1.42 μ T, corresponding to a magnetic moment about 27 times greater than at Earth. Neptune's large quadrupole moment makes a greater contribution to the surface magnetic field than at any other planet, which is symptomatic of a very irregular magnetic field. The octupole and higher moments are essentially undetermined (Connerney et al, 1991). Although Stanley and Bloxham (2004) have attributed the large tilt and strong quadrupole moment to a thin shell structure and relatively poor electrical conductivity of the ice mantle where the magnetic field is thought to be generated, it is inconsistent with a picture (Fortney et al, 2011) where convection occurs throughout the fluid envelope.

Neptune's magnetic field goes through dramatic changes as the planet rotates in the solar wind (Bagenal, 1992), with the magnetosphere being completely reconfigured twice per planetary rotation period. Thus, it is not clear why, despite this, the magnetosphere appeared very quiescent during the Voyager 2 flyby in 1989. Additional observations that map more fully in time and space than those from the single Voyager-2 flyby will answer these questions. In contrast with near-solstice observations of Voyager 2, near-equinox conditions will prevail for approximately 2 decades around 2038, and magnetic reconnection will be far more favoured (once per rotation) than in 1989 - allowing observations of the magnetospheric response to solar wind input on

time scales of hours. Such information will reveal how magnetospheres work, and can not be obtained by studying Earth, Jupiter or Saturn alone.

The plasma in Neptune's magnetosphere is thought to be derived mainly from Triton (Richardson et al, 1991). Auroral emissions, associated with energetic electrons circulating along high-latitude magnetic field lines, were unambiguously observed at radio wavelengths (Neptune's Kilometric Radiation - NKR - consists of no less than 4 different radio components) around north (N) and south (S) magnetic poles as well as close to the magnetic equator, which is a characteristic of ice giants (Zarka et al, 1995). Atmospheric aurorae were also tentatively observed in UV around the S pole (Sandel et al, 1990). A strong confinement of the radiation belts by the minimum L shell of Triton was observed (Mauk et al, 1995); none of these features have been satisfactorily explained.

2.3 Triton

Triton is now locked in a circular synchronous orbit that is retrograde and highly inclined ($\sim 23^{\circ}$), thereby suggesting an origin by capture from the inner Kuiper Belt. Tidal energy release during orbit circularization may have kept Triton's interior sufficiently warm to separate ice and rock from each other. While Triton's mean density $(2059\pm 5~{\rm kg~m^3})$ (Jacobson, 2009; Thomas, 2000) is consistent with a large rocky core overlain by a relatively thin icy shell, models of the radial mass distribution would be best constrained by radio science measurements of the non spherical part of the satellite's low-degree gravity field. As the latter is dominated by both spin and tidal contributions, a level-surface theory as developed by Hubbard and Anderson (1978), Dermott (1979), and more recently in a series of papers by Zharkov and Gudkova (2010) can be used to deduce the concentration of mass toward the center of a synchronously rotating satellite.

Since the Voyager encounters, subsurface water oceans have been detected in the icy Jovian moons (Zimmer et al, 2000; Kivelson et al, 2002; Schubert et al, 2004) and are predicted in Enceladus and Titan (Schubert et al, 2007; Lorenz et al, 2008), as well as in Triton (Stevenson, 2002; Hussmann et al, 2006), indicating that liquid reservoirs may be common in icy moons. Determining whether Triton has an ocean, and whether any of its chemistry is expressed on its surface would make Triton an attractive astrobiological target. As there are two distinct time-variable magnetic field components in the vicinity of Triton, the existence of a putative subsurface ocean could be inferred from induced magnetic field measurements. One is due to the highly tilted magnetic field of Neptune and the other one is due to Triton's large inclination. The two field components might allow to resolve the thickness and the conductivity of the ocean separately (Saur et al, 2010).

Another major science goal is to unravel Triton's geological history based on imaging science observations with high spatial resolution. This is prevented to date because of the limited coverage ($\sim 40\%$) and low spatial resolution of

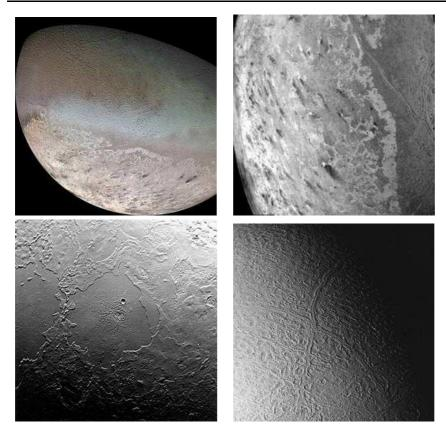


Fig. 1 The surface of Triton is merely sparsely cratered, thereby indicating past intense geologic activity (Smith et al, 1989). (Top left) High-resolution surface mosaic of Tritons anti-Neptunian hemisphere taken by Voyager 2 imagery; (top right) dark spots in the southern polar terrain caused by episodic geyser activity (spatial resolution 900m/pixel); (bottom left) possible cryovolcanic flow features; (bottom right) "Cantaloupe terrain" imaged from a distance of 130,000 km.

most images collected during the Voyager flyby. The few higher resolution images reveal a geologically young, complex surface unlike any other seen in the outer solar system (Prockter et al, 2006). A number of Triton's surface features (Figure 1) are supposed to be of cryovolcanic origin (Croft et al, 1995). Evidence for recent cryovolcanic activity was found in Triton's southern polar region, where erupting plumes were observed by the Voyager spacecraft (Soderblom et al, 1990). The plume activity might be solar-powered, driven by seasonal sublimation and storage of nitrogen under translucent ice, then pressurized, and eventually released (Kirk et al, 1990). Triton's cold surface (38 K) is covered by various volatile ices (N_2 , CH_4 , H_2O , CO, and CO_2) that support the satellite's tenuous atmosphere being subject to seasonal variations (Grundy et al, 2010).

2.4 Neptune's rings and inner satellites

The OSS science payload and flyby trajectory offer a unique opportunity to increase our understanding of the Neptunian ring system and its retinue of small inner satellites. Ring-moon systems were once perceived as stable and unchanging for time scales of at least 10^6 to 10^8 years. New, higher-quality data from Cassini, Hubble and ground-based telescopes are painting a different picture, in which the systems evolve over years to decades. Cassini images even show changes in the F ring on a scale of hours to days (Murray et al, 2008). High-resolution imaging and stellar (UVS) occultations can provide precise locations and shapes of known rings, detect new rings, and help to resolve the mechanisms behind the changes seen since the Voyager flyby. The knowledge gained by studying this system of rings and satellites will be applicable to ring systems and planetary disks that occur elsewhere in the universe.

Nicholson et al (1995) extrapolated the arcs' motion backward from the Voyager epoch and showed that all prior occultations were compatible with them, implying longevity of ≥ 5 years (Burns and Cuzzi, 2006). Without a confinement mechanism, arcs should disperse in a matter of weeks. The nearby moon Galatea was quickly recognized as playing a major role in confining the arcs via a corotation resonance (Goldreich et al, 1986; Porco, 1991). However, the Goldreich et al (1986) corotation-sites are in fact unstable when solar radiation forces on dust are taken into account (Foryta and Sicardy, 1996). Thus the dust in the arcs must be replenished by macroscopic source particles. A good coverage of phase angles in the OSS flyby, extending to high phases greater than 155° , will be the key to infer the size distribution from visual and near-IR observations of the rings. The dust detector can determine directly the composition of micron sized grains in the extended Neptunian dust disk (detected by Voyager, Gurnett et al (1991)) from in situ measurements. Since the dust particles are released from larger bodies in the system, which ultimately are also the parent bodies of the rings, these measurements uniquely constrain the composition of the whole Neptunian ring moon system.

2.5 Kuiper Belt objects

Our understanding of the history of our solar system has been revolutionized, largely because of the discovery of Kuiper Belt Objects (KBOs, Jewitt et al

(1992)). Well over a thousand KBOs have since been discovered (e.g. Barucci et al (2008a)), and they exhibit remarkable diversity in their properties. Geometric albedos range from a few percent to nearly 100%, and appear to be correlated with diameter, as well as (possibly) visible color and perihelion distance (Stansberry et al, 2008); cold-classical KBOs appear to be red and have high albedo (Doressoundiram et al, 2008; Brucker et al, 2009). Visible colours span the range from slightly blue to the reddest objects in the solar system (like for Pholus). Visible and near-IR spectra run the gamut from profoundly bland to exhibiting absorptions (or emission peaks) due to organics, water, nitrogen, methane and other hydrocarbon ices, and silicates (e.g. Barucci et al (2008b)). Perhaps the most remarkable character of KBOs is the abundance of binary and multiple systems: among the cold-classical KBOs, 30% or more are probably binaries (Noll et al, 2008).

The current number of KBOs, the dynamical structure of their orbits (Kavelaars et al, 2008), and the diverse physical characteristics of the individual objects has spurred intense efforts at modelling the formation and evolution of the KBO population. Beginning with the Malhotra (1993) explanation for Pluto's orbit, these studies have led to a picture in which Saturn crossed through the 2:1 resonance with Jupiter, exciting the orbital eccentricities of Uranus and Neptune, which (as a result) interacted strongly with the primordial Kuiper Belt, suffering significant outward orbital migration.

In many areas, the KBO science objectives are similar to the Triton science objectives. Our overall objective is to guarantee that we obtain the necessary data for detailed comparison of Triton and the OSS KBO to each other, and to Pluto and the New Horizons KBO. Together, these observations will begin to provide significant insights into the diverse KBO population. Because target selection likely will not have been finalized before detailed instrument definition work must be completed, the instruments need to have broad capabilities appropriate for the exploration of primitive bodies in the outer solar system. Luckily, Triton serves as an excellent proxy to a KBO target, and we do possess some detailed knowledge about a few of the larger KBOs (e.g. spectral features, albedos). Starting with that knowledge, we developed measurement objectives tailored for Triton and the largest KBOs, and then enhanced those to include conditions and objectives appropriate for a range of KBOs (e.g. lower albedo surfaces, more tenuous atmosphere).

3 Proposed payload

For planetary objectives, the requirements on the instruments are equivalent to those of the New Horizon mission, with high technological readiness level (TRL) (Weaver et al, 2008). The technological progress and the new instruments with respect to Voyager 2 will ensure the scientific return of the mission. The performance requirements are more severe for fundamental physics objectives, with a modest impact on the spacecraft design.

The payload mass deduced from launcher capability is about 48 kg, less than the sum of all proposed instruments (see in Table 1). So, the further step of mission analysis shall define a core payload coherent with the spacecraft design.

Table 1 OSS strawman instrument payload

Instrument	Acronym	Mass (kg)	Power (W)
Accelerometer	ACC	3.5	3.0
Radio-Science	RSI	3.0	40.0
Ultra-Stable Oscillator	USO	1.5	5.5
Very Large Base Line Interferometer	VLBI	-	1.0
Ultraviolet imaging spectrometer	UVS	5.0	12.0
Near infrared imager	NIR	10.1	7.5
Wide angle camera	WAC		
High resolution Narrow Angle Camera	NAC	9.8	14.0
Radio and Plasma Wave	RPW	4.7	5.9
Magnetometer	MAG	3.3	3.0
Thermal imager	TMI	7.0	20.0
Dust Particle Detector	DPD	3.5	9.0
Laser-Science	LSI 2-ways	25.0	80.0
	LSI 1-way	14.5	21.5

3.1 ACC - Accelerometer GAP

The Gravity Advanced Package (GAP) (Lenoir et al, 2011c) complements the navigation instruments – LSI, RSI and/or VLBI – by measuring without bias the non-gravitational acceleration of the spacecraft. It provides an additional observable and allows removing, during the orbit restitution process, the effect of the non-gravitational forces on the trajectory, enhancing deep space gravitation tests as well as gravity field recovery (Lenoir et al, 2010).

GAP is composed of an electrostatic accelerometer MicroSTAR, based on Onera expertise in the field of accelerometry and gravimetry with CHAMP, GRACE, and GOCE missions (Touboul et al, 1999), and a Bias Rejection System. Ready-to-fly technology is used with original improvements aimed at reducing power consumption, size and mass.

MicroSTAR is a three axes accelerometer using the electrostatic levitation of a proof-mass with a measurement range of 1.8×10^{-4} m s⁻². The proof-mass is controlled by electrostatic forces and torques generated by six servo loops. Measurements of these forces and torques provide the six outputs of the accelerometer. The mechanical core of the accelerometer is fixed on a sole plate and enclosed in a hermetic housing in order to maintain a sufficient vacuum condition around the proof-mass (cf. fig. 2). The electronic boards are implemented around the housing with low consumption analog functions. The Bias Rejection System (Selig et al, 2011), which is a rotating platform, is used to remove the bias of MicroSTAR along two perpendicular axis in the orbit




Fig. 2 Exploded view of the Gravity Advanced Package: Bias Rejection System (left) and MicroSTAR accelerometer (right)

plane. It is composed of an angular actuator working in a closed loop with a high-precision encoder and the overall angular accuracy is equal to 10^{-5} rad.

In order to remove properly the bias of MicroSTAR, the Bias Rejection System rotates the accelerometer following a carefully designed periodical pattern (Lenoir et al, 2011a). In terms of measurement noise, this operation selects the noise of MicroSTAR at approximately the modulation frequency. After post-processing and for a modulation period of 10 min, it allows making absolute measurements with a white noise whose Power Spectrum Density (PSD) level is $10^{-10}~{\rm m~s^{-2}~Hz^{-1/2}}$ (same level as GRACE accelerometer) with a cut-off frequency equal to $8.3\times10^{-4}~{\rm Hz}$ (Lenoir et al, 2011b). This corresponds, for an integration time of 3 hours, to a precision of 1 pm/s² and an exact measurement accuracy. The methodology used to derive this precision level from the PSD of MicroSTAR has been validated experimentally. When taking into account the integration of the instrument in the spacecraft, and in particular the alignment accuracy ($\leq 1~{\rm mrad}$), the positioning accuracy and the spacecraft self-gravity, a global precision of 10 pm/s² is expected.

3.2 LSI - Laser Science Instrument

For the verification of the Eddington's parameter γ at 10^{-7} , it is proposed to primarily use laser ranging/Doppler measurements instead of radio-science observations in order to achieve an accuracy of the Doppler measurement of 10^{-16} over the test duration. Two solutions are proposed, the first one based on a one-way pulsed laser concept (TIPO) and the second one more ambitiously based on a two-way coherent continuous laser concept (DOLL).

3.2.1 One way Laser - TIPO

The TIPO experiment (Télémétrie Inter Planétaire Optique) proposed by the OCA team is a one-way laser ranging project derived from satellite and lunar laser ranging (SLR/LLR) and optical time transfer T2L2 (Fridelance et al, 1997). The TIPO principle is based on the emission of laser pulses from an Earth based station towards the spacecraft. These pulses are timed in the respective timescales at departure on Earth and upon arrival on the spacecraft.

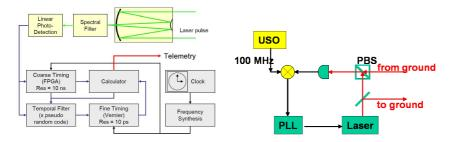


Fig. 3 TIPO (left) and DOLL (right) space segment synopsis

The propagation time and the respective distance between Earth and space-craft are derived from the difference of the dates of departure and arrival. This one-way laser ranging permits distance measurements on a solar system scale (up to 30 AU) as the one-way link budget varies only with the square of the distance, contrary to the power of four for usual laser telemetry.

The ground segment is a high-fidelity laser ranging station, working solely as an emitter. An example of a suitable ground station is the rejuvenated Ex-LaserLune station "MeO" of OCA in Grasse, France, but there is half a dozen suitable laser ranging stations worldwide that fully (or with minor enhancement) comply with the requirements (laser power, telescope diameter and pointing performance). The space equipment consists of an optical subsystem (small telescope and detection device), an electronic subsystem (event timer, detection and control electronics) and a clock (USO - Ultra Stable Oscillator), as illustrated in Figure 3 (left panel). The optical subsystem comprises a rather compact telescope in order to collect the incoming laser pulses, a spectral filter for noise reduction and a linear photon detection system with picosecond timing characteristics. Considering maximum distance of 30 AU, a 20 cm aperture telescope and an acquisition phase of 1000 s, the signal to noise ratio may be raised to a satisfying signal confidence level of 1 to 10.

Considering an onboard clock with an Allan variance better than 10^{-15} @ $100\,000\,\mathrm{s}$ (cold atomic clock HORACE designed by SYRTE (Esnault et al, 2011) or the mercury ion clock designed by JPL (Prestage et al, 2007)), TIPO allows differential distance measurements accurate to a millimetre, leading to equivalent Doppler measurement in the range of 10^{-16} over one day.

3.2.2 Two way coherent laser - DOLL

The DOLL optical link concept for OSS (Deep space Optical Laser Link) is the optical equivalent of the radio link, with an on-board laser transponder (Figure 3, right panel) and ground terminals at already operating satellite/lunar laser ranging stations. The optical link is based on the coherent optical link for navigation and timing initially envisaged for SAGAS (Wolf et al, 2009), but is making use of existing flight hardware developed by TESAT GmbH for the Laser Communication Terminal (LCT) presently flying onboard the German TerraSAR-X and the US NFIRE satellites (Gregory et al, 2010).

There are 3 main issues for achieving the scientific objectives: the number of photons arriving to the telescope, due to the distance; the stray light from the sun; the atmosphere turbulence. For solving these issues, the baseline version OSS-DOLL features in particular:

- Continuous wave laser operation in both directions (two-way system) at λ =1064.5 nm;
- Heterodyne onboard laser transponder (minor modification of the present homodyne LCT transponder);
- Large stray light rejection from heterodyne detection and due to a controlled frequency offset (100 MHz) between incoming and outgoing laser signals, using a space qualified USO (ACES/PHARAO Quartz oscillator);
- Adaptive optics methods to ensure phase coherence over the complete aperture of the ground telescope

Thanks to narrow band pass interference filters, the 5 kHz heterodyne detection filter and the reduction by the ratio of "laser spot size" (diffraction limited to about 5×10^{-6} rad) to "Sun spot size" (about 5×10^{-3} rad at 2 AU), only 5×10^{-16} W of the stray light will arrive to the detector, well below the signal at 10^{-14} W (with 1 W emitting laser and 20 cm diameter telescope on board, 1.5 m telescope on ground and assuming a beam pointing efficiency of 0.8, a transmission of the Earth atmosphere of 0.9 and of the instrument of 0.1 and a distance of 2 to 3 AU). Moreover, stray light from the outgoing signal into the detection channel is mitigated by using orthogonal polarizations, and by offsetting the outgoing frequency with respect to the incoming one.

The phase coherent detection for the DOLL concept requires also adaptive optics methods to ensure phase coherence over the complete aperture of the 1.5 m ground telescope (Robert et al, 2007). The wave-front sensor of the adaptive optics would use the incoming signal, which requires the development of a low power wave front sensor, operational in the presence of large background light. Such a sensor based on heterodyne interferometry (using a narrow electronic filter to reject stray light) is under development for different applications. Another advantage of such a detector is the possibility of using its output directly for the phase measurement, i.e. there is no need to "share" photons between the adaptive optics and science channel.

The dominating noise sources are the effects due to the atmosphere (turbulence and slow index variations), with a resulting overall power spectral density of $10^{-27}/\mathrm{Hz}$ at high frequency (> 10^{-3} Hz), the transition to white phase noise (f² slope) at 10^{-3} Hz, and back to white $10^{-27}/\mathrm{Hz}$ white frequency noise at low frequencies (< 10^{-5} Hz) from the mm tropospheric model errors (the noise model is based on measurement of atmospheric turbulence using optical stellar interferometry (Linfield et al, 2001) and ground links (Djerroud et al, 2010)). Below 3×10^{-5} Hz, the onboard accelerometer noise becomes dominant, but it plays only a marginal role in the measurement uncertainty of the Eddington's parameter γ as most of the signal variation is over a few hours around conjunction i.e. most of the signal energy is concentrated at frequencies above

 10^{-4} Hz. For one conjunction at 2 AU, γ is determined with an uncertainty of 1.2×10^{-7} , using 10 days of data before and after the occultation.

 $3.3~\mathrm{RSI}$ - Radio-Science, USO - Ultra-Stable Oscillator and VLBI - Very Large Baseline Interferometer

The Outer Solar System (OSS) mission has radio science objectives in two categories, gravitation and propagation.

The gravitational measurements are based on precision determination of perturbation to the spacecraft motion or orbit as a result of gravitational forces acting on it from planets, moon, rings, or other bodies in its environment as well as relativistic effects. These measurements are made with precision Doppler tracking, which are optimized at two wavelengths, X- and Ka-bands, in a two-way coherent mode. The dual links enable the calibration of the dispersive effects of the charged particles in the interplanetary plasma. X- and Ka-bands have been flown reliably in a coherent mode on at least two deep space missions (Cassini (Kliore et al, 2004) and Juno) and are planned for several more upcoming missions (Bepi-Colombo (Iess et al, 2009)). The two-way coherent mode enables the transponder(s) to take advantage of the superior stability of H-maser based clocks at the ground stations. The performance of the radio links can be expressed in Doppler noise in units of velocity or in terms of the dimensionless Allan deviation and should be at least 10^{-14} at an integration time of 1000 s in order to ensure an accuracy of 0.003 mm/s (Asmar et al, 2005).

The propagation radio science experiments measurements are based on precision determination of perturbation in the phase/frequency and amplitude of the radio signals propagating from the spacecraft to Earth by intervening media under study, such as atmospheres and ionospheres of the planets, moons, or other bodies. These measurements are made in the one-way mode utilizing a highly stable reference to generate the signal on-board the spacecraft at two or more links. The dual/multiple one-way links enable the isolation of dispersive material under study such as planetary ionospheres. Numerous deep space missions (Voyager, Galileo, Mars Global Surveyor, Cassini, GRACE, Rosetta, Venus Express) have successfully utilized this technique for occultation experiments by flying Ultra-Stable Oscillators (USO), which are quartz resonators in single or dual ovens for thermal stabilization. The performance of the propagation links can be expressed in terms of the dimensionless Allan deviation of phase stability and the state of art is at least 10^{-13} at integration times between 10 and 1000 s (Tyler et al, 2008).

Observations of the spacecraft using global VLBI arrays with 10 or more radio telescopes and maximum baselines of $\sim 10~000~\rm km$ at X-band in a phase referencing mode using the natural extragalactic radio sources for phase calibration can provide positioning accuracy at a level of 0.1 nrad, or 150 m at a distance of 10 AU. Regarding the on-board segment, no special requirements on top of the Radio Science and USO are implied. VLBI can be done on the

regular transmission signals provided a power in the data carrier line and ranging tones (combined) will be a level of 1 W at 20 dBi TX antenna gain, ranging tones separation of $\sim \! 100$ MHz and intrinsic frequency stability at a level of 10^{-12} at 100 s. VLBI observations of the signals transmitted during the two-way link Radio Science experiments will improve the Doppler measurements by a factor of 1.4 due to the averaging of the propagation scintillations effects in Earth troposphere, ionosphere and interplanetary plasma.

3.4 NAC - High resolution Narrow Angle Camera

The High Resolution Camera will conduct imaging science of multiple targets of interest in the Neptunian system. It will be used to measure global cloud motions during the approach phase of the mission, map the fine-scale structure of its ring system, and produce high-resolution surface maps of Triton. High resolution (colour) and panchromatic imagery of the Neptunian system is envisaged with 0.005 mrad spatial resolution. The optics will be designed as a reflective telescope with a large focal length and an imaging array sensor, which can be operated either in a pushbroom mode for high resolution panchromatic imaging of Triton during flyby (with flyby involved motion compensation for enabling long exposures) or in a conventional framing mode (for high resolution and color images of the Neptunian system and to obtain images to support spacecraft tracking).

The instrument will consist essentially of three components, the optics, the sensor system, and a data processing unit. The optics will be a reflecting telescope involving a primary mirror and a secondary convex mirror. The focal length is 3 m. The baseline sensor is a CMOS Star1000 1024 x 1024 array sensor (pixel size 15 μ m), which is known to be radiation-resistant, and for which much heritage is available (Hopkinson and Mohammadzadeh, 2008; Defise et al, 2004). Optionally, a motorized filter wheel with 12 filter positions could be mounted in front of the entrance optics to allow for colour and multispectral observations of distant targets in the Neptunian system.

The instrument will operate during the tour through the Neptunian system as well the KBO observations. The pointing prediction shall be sufficiently accurate to successfully point the camera at distant targets. The pointing shall be stable within the size of 1/3 image pixel during the typical exposure time of 0.5 s. During orbit, the camera shall maintain nadir-pointing. The direction of the motion vector must be held throughout the orbit mission. The instrument operation schedule should allow for geometric and radiometric calibration, instrument alignment cross-calibration and performance tests. The calibration is done by measurements of instrument alignment with the spacecraft coordinate system using star observations and radiometric calibration of the camera using star observations.

The performance characteristics of the instrument are:

- Spectral range: 350 - 1050 nm;

- Field of view: 0.293° ;



Fig. 4 Double Star fluxgate sensor

- Pixel field of view: 0.005 mrad

3.5 MAG - Magnetometer

The magnetometer will measure the magnetic field vector in the bandwidth DC to 128 Hz. It is composed of at least one but preferably two tri-axial fluxgate sensors, which would be boom mounted in order to minimise magnetic interference, and a platform mounted electronics box.

Two sensors are preferred to facilitate operation as a gradiometer in order to separate the very small target ambient field changes from any magnetic disturbance field due to the probe fields (see Ness et al (1971), Georgescu et al (2008)). The sensors would be ring core fluxgates, similar to that shown in Figure 4. Fluxgate sensors have flown on many space plasma and planetary missions (e.g. Galileo, Cassini, Cluster, Rosetta, THEMIS) and can thus draw on considerable space heritage (Acuña, 2002; Glassmeier et al, 2007; Balogh, 2010). Modern sensors feature very low noise ($\leq 10 \text{pT}/\sqrt{Hz}$) above 1 Hz, good offset stability ($\leq 0.05 \text{ nT/K}$) and scale factor drift ($\leq 40 \text{ ppm/K}$)) (Carr et al, 2005).

The fluxgate is implemented within the standard feedback loop (housed on the electronics card) featuring bipolar driving of the soft magnetic ring core and second harmonic detection of the field proportional feedback voltage. The sensor electronics would be a digital FPGA based design (direct heritage from Bepi-Colombo and THEMIS, Glassmeier et al (2010); Auster et al (2008)), or an ASIC which would require further specific development but offer a reduction in instrument power consumption.

The magnetometer has no pointing or active alignment requirements; however accurate knowledge of the sensor orientation (to better than 0.1°) is required in order to accurately determine the field direction.

The magnetometer would be calibrated on the ground prior to launch. In-flight calibration would utilize techniques developed on previous missions (Gloag et al, 2010; Leinweber et al, 2008; Kepko et al, 1996) using a combination of data taken during Earth fly-bys, passage through the solar wind and Fourier analysis of data acquired during spacecraft spin-modes. The calibration

analysis will determine changes to parameters in the sensor calibration matrix and, via the gradiometer, determine and subtract any perturbing spacecraft field.

One issue with the fluxgate sensor is the cold environment at the outer planets in the event that no power resource is available for MAG sensor heating. It is predicted that the temperature in the environment of boom mounted sensor in Neptune orbit could be as low as 70 K. There are currently technology studies underway at Imperial College London into cold running of fluxgates as part of the ESA-JUICE mission instrument studies.

3.6 RPW - Radio and Plasma Wave

The RPW experiment will provide remote and in situ measurements of radio and plasma wave phenomena in the frequency range from a fraction of a Hz up to about 20-40 MHz for electric fields and 100 kHz for magnetic fields. The scientific objectives of this experiment are (i) the determination of the Poynting vector and the full polarization state of electromagnetic waves for remote sensing of Neptunian (NKR) and heliospheric electromagnetic emissions, (ii) a high frequency coverage up to 20-40 MHz to sample a significant portion of the spectrum of NEDs (Neptunian Electrostatic Discharge), whose low frequency cut-off would provide a remote sensing tool of the sub-spacecraft electron peak ionospheric density and (iii) the detailed study of local wave phenomena and the identification of characteristic frequencies of the local plasma.

RPW will include three 5-m long electric orthogonal monopole antennas and three magnetic orthogonal search coils. After pre-amplification, the sensors outputs are processed by a low-frequency receiver from 0 to 20 kHz including a waveform sampler, and a high-frequency receiver from 10 kHz to 20 MHz able to measure auto- and cross-correlations of signals simultaneously sensed on two channels, stored in an electronic box. The experiment is powered by DC/DC converter and controlled by a central microprocessor (Digital Processing Unit) which will be used in flight to configure the operation modes (integration time, spectral bandwidth, spectral resolution, number of selected sensors for simultaneous measurements) in order to maximize the science return with respect to available bit rate and power.

Such an experiment has a high maturity with strong space european heritage (Cassini/RPWS (Gurnett et al, 2004), STEREO/Waves (Bougeret et al, 2008) and ongoing developments for Solar Orbiter/RPWI, BepiColombo MMO/RPW/Sorbet and JUICE/RPWI).

The RPW instrument can operate in many modes with various time and frequency sampling characteristics, that can be remotely reconfigured at any time to adapt to new scientific objectives. There will be onboard processing: either for onboard key parameter computation, for event triggering, or for loss-less compression. Based on Cassini/RPWS, where the telemetry rate typically reaches a few kbps, the duty cycle will be adapted to match the available telemetry rate.

RPW electric and magnetic sensors are sensitive to electric and magnetic interferences. While the radio antenna will be fixed directly on the spacecraft body, magnetic search coils need to be placed on a boom, that can be that of the magnetometer. Several calibration procedures will be conducted: ground-based calibrations of the receiving chain (noise level, gain and phase), ground based calibration of sensors (effective length and direction of sensors through rheometry or wire-grid modeling) and in-flight calibration (with internal or external known sources).

3.7 NIR - Near infrared imager and WAC - wide angle camera: Norton

Norton will be used to image Neptune during the closest approach to capture the detailed global view of atmospheric cloud structure while simultaneously resolving the small eddy and aerosol structures using multiple filters. This instrument is heavily based on the Ralph instrument of the New Horizons mission (Reuter et al, 2008), and inherits much of the architecture and technology of that instrument system with modifications to the detector and filter systems. The comparable performance demands on the New Horizons spacecraft to those of the OSS mission result in a convergent evolution with the near-IR mapping spectrometer sharing optics with the wide-angle imaging camera. This results in a considerable mass savings, as the telescopes are a significant mass of an imaging instrument, especially for the low illumination and longer flyby distances in the outer solar system.

Norton shares the same optical design as Ralph, a single highly baffled 75 mm aperture in front of an f/8.7 visible/near-IR off-axis three-mirror telescope. This design provides good thermal and alignment stability, and adequate light throughput. Stray light is controlled not only via baffling, but also a Lyot stop at the exit pupil and further baffling at an intermediate focus. At the end of the telescope a dichroic beamsplitter delivers the light from wavelengths longer than 1.1 μ m to the near-IR focal plane while shorter wavelengths are sent to the visible focal plane.

The visible focal plane is almost identical to the Multi-spectral Visible Imaging Camera (MVIC) sub-instrument from New Horizon's Ralph, with 9 independent 5024x32 CCD arrays operated in time delay integration (TDI) mode. Two of those arrays are used to produce panchromatic imagery (400-975 nm) while the other 7 are combined with filters to produce images in discrete bandpasses, blue (400-500 nm), green (500-600 nm), red (600-700 nm), near-IR (700-975 nm) and a narrow band methane (860-910 nm) and two nearby continuum channels (810-860 nm and 910-960 nm). The angular resolution of each pixel in the visible focal plane is $20x20~\mu \text{radian}^2$, and the static field of view (FOV) of the TDI array is $5.7^{\circ} \times 0.037^{\circ}$, the same as Ralph's MVIC. For targets like Neptune or Triton, Norton's visible focal plane will yield images with a signal to noise higher than 48 for all bandpasses.

The near-IR focal plane is also quite similar to the Linear Etalon Imaging Spectral Array (LEISA) sub-instrument from New Horizon's Ralph, but

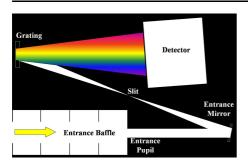


Fig. 5 Optical concept of the UV spectrometer

with somewhat more extensive modifications. In particular, while the Ralph's LEISA instrument was sensitive from 1.25-2.5 μm , Norton's near-infrared focal plane will cover 1.25-4.5 μm . Additionally, technology now allows a much larger HgCdTe detector array (2048x2048 H2RG) to be used. The near-IR focal plane uses a linear variable filter superimposed on top of the detector to limit different columns of the detector array to be sensitive to different wavelengths. As the instrument is scanned past a scene, a particular region of the scene illuminates pixels sensitive to different wavelengths, thus building up a spectral image cube of the whole scene. Norton's near-IR spectral resolution will be R=600 throughout its bandpass, with a spatial resolution of $50x50~\mu \rm radian^2$, and a FOV width of 5.87° . The SNR of Norton's near-IR focal plane for a target such as Neptune will yield a measurement of the reflectivity with a signal to noise ratio of about 30 throughout the bandpass.

3.8 UVS - Ultraviolet imaging spectrometer: UVIS

The instrument measures photons in the 55-155 nm range with a spectral resolution of 0.54 nm (fwhm). The spatial resolution is 0.05°, with a temporal resolution of 1s. The sensitivity is 0.47 count/s/cm² for extended source. The instrument can measure emissions from the atmosphere of Neptune and Triton, either nadir observations or airglow emissions of the upper atmosphere. Vertical sounding of major species can be obtained by stellar occultation.

The instrument is a grating spectrometer, composed of a collecting part and a detector part. The collecting part is composed of an entrance baffle, a primary off-axis mirror and a slit. The detector part is composed of a grating and an intensified detector. The intensifier uses a CsI photocathode and a micro-channel plate in front of cross-delay resistive anode detector. The spacecraft interface is handled by a local DPU. The optical concept is shown in Figure 5.

Stellar occultations are performed by pointing the platform in a chosen direction and staying in inertial pointing for a few minutes. Other observations can be done either in inertial mode or in nadir pointing mode. The required pointing accuracy is half the slit width (0.05°) with a stability of 0.05° during

the integration time (1 s). In inertial mode, the platform should be stable within one slit width (360 arc sec) over a few minutes (for occultations).

A first calibration is performed on the ground. Evolution of the instrument sensitivity is measured in-flight by looking at stars. Some manoeuvres, such as rolls, are required to perform in-flight checks on straylight levels and polarization characterization. The CsI photocathode must be kept in vacuum. The detector unit has a window which is opened once after launch. For ground activities, the window can be opened when in a vacuum tank. When the window is closed, the detector is pumped on a regular basis to maintain a sufficient vacuum level.

The instrument has heritage from various existing or in-development instruments: PHEBUS on BepiColombo, SPICAM-UV channel on Mars-Express (Bertaux et al, 2000) and SPICAV-UV on Venus-Express (Bertaux et al, 2007).

3.9 TMI - Thermal imager OPTIS

OPTIS (Outer Planet Thermal Imager Spectrometer) is a thermal infrared imaging spectrometer with an integrated radiometer. The scientific goal of OPTIS is to provide detailed information about the mineralogical composition of an solid surfaces in the outer solar system by measuring the spectral emittance in the spectral range from 7-12 μ m with a high spatial and spectral resolution. Furthermore OPTIS will obtain radiometric measurements in the spectral range from 7-40 μ m to study the thermo-physical properties.

OPTIS builds on the heritage of MERTIS (Mercury Radiometer and Thermal Infrared Spectrometer) instrument for the ESA BepiColombo mission to Mercury (Hiesinger et al, 2010). OPTIS uses a cooled MCT array detector to maximize the signal to noise ratio for the much colder surface of Triton and KBO. OPTIS has a FOV of 11.7° giving a much larger coverage of the surface within one orbit.

The spectrometer of OPTIS is based on the Offner design with a micromachined grating. In combination with the MCT detector OPTIS will cover the spectral range from 7-12 μ m with a spectral resolution of 200 nm and a high spatial resolution. The radiometer is highly miniaturized and integrated in the slit plane of the spectrometer. The approach of combining a spectrometer and a radiometer with the same entrance optics provides synergies benefiting the scientific analysis. The fact that the surface temperature can be obtained independently from the spectral measurements allows removing ambiguities in the retrieval of emissivity values. The radiometer will further map thermal physical properties like thermal inertia, texture and grain size.

The instrument design is driven by a strong need for miniaturisation and a modular combination of the functional units at the same time. The sensor head structure (Figure 6) contains the entrance and spectrometer optics, the bolometer and radiometer focal plates, its proximity electronics, the calibration devices (shutter and 300 K black body) and provides thermal interfaces to the spacecraft to achieve required high thermal stability. At its optical entrance

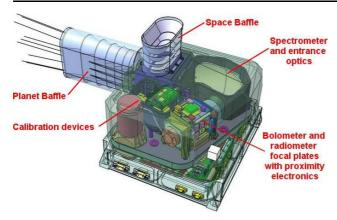


Fig. 6 Concept views of OPTIS (view inside the instrument, thermal interfaces not shown)

a pointing device is located which directs the incoming infrared beam from 4 different targets, 3 for in-flight calibration purposes and the planet view itself: planetary body view, the look into deep space (space view), the image of the 300 K black body and the image of a spectral calibration target.

OPTIS will typically operate in a mapping mode. In this mode the instrument will alternate between the three calibration views and the planet view with a defined duty cycle. Spectral and radiometric data are obtained simultaneously. Binning in spectral as well as spatial direction can be performed in the instrument by software mode to optimize the signal to noise ratio based on the temperature of the target.

3.10 DPD - Dust Particle Detector

The in-situ dust sensor is based upon impact ionization and measures size, speed, direction, and chemical composition of individual dust grains. An interplanetary spacecraft to Neptune provides the unique possibility to link inner solar system dust (processed) with outer solar system dust (Kuiper belt particles) properties. Furthermore, Neptune's variable dusty ring system is of particular interest and its properties like extension, density, variability, and composition shall be studied and compared to the Jovian and Saturnian ring systems, which have been studied by similar dust detectors. At a close flyby the detector encounters material lifted up from Triton's surface by micro meteoroid bombardment. It thus offers the unique opportunity of compositional in situ studies of Triton surface. The novel dust telescope, a successor of the instruments flown aboard Stardust (Kissel et al, 2003), Galileo (Grün et al, 1992b,a) and Cassini (Srama et al, 2004) can operate during cruise and encounter phases.

The instrument measures low dust fluxes (interplanetary micrometeoroid background) as well as high impact rates e.g., when crossing ring segments. Therefore the dust instrument package operates in two modes: the cruise mode

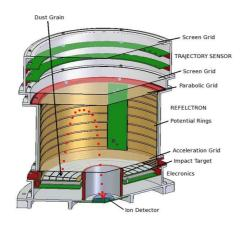


Fig. 7 Dust Particle Detector

and the encounter mode. The cruise mode is optimised to measure low dust fluxes down to $\sim 10^{-4}~\text{m}^2/\text{s}$, small particle sizes ($\geq 10\text{-}15~\text{g}$), high impact speeds (≥ 2 - 50 km/s), grain primary charge ($\geq 0.5~\text{fC}$) and the particle composition of individual dust grains. The encounter mode provides reliable information about the dust environment with its high fluxes. In order to achieve this wide range of measurement parameters, the instrument packages combines impact ionisation, TOF spectrometry and charge induction as detection methods. A basis of this multi-coincidence detector is a small dust telescope using ring shaped target segments. Two planes of charge sensitive wires called Trajectory Sensor (Figure 7) at the instrument aperture measures grain primary charges whereas the impact is triggered by the grain hitting a target segment. The integrated Sensor package has a field-of-view of $\pm 40^\circ$.

4 Mission profile and spacecraft design

The capability to embark the instrument suite defined in the previous chapter is highly dependent on the chosen orbit and launcher. The following section presents a preliminary analysis of the mission profile showing the capability to deliver a 500 kg class probe. Then the design of the spacecraft is briefly described with the main characteristics required either by the science goals or by the mission profile.

4.1 Mission profile

The selected orbit shall meet the following criteria:

- 1. Long ballistic periods to follow geodesic arcs to as large a heliocentric distance as possible for gravity measurements,
- 2. Sun occultation for Eddington parameter measurement,

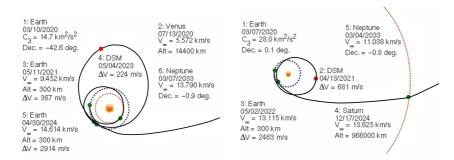


Fig. 8 OSS orbit for a launch in 2020, with Venus and 2 Earth gravity assists (VEEGA) on left and 2 Earth and Saturn gravity assists (EESGA) on right

- 3. Neptune and Triton flybys for planetary science measurements, then a flyby of a scientifically selected Kuiper Belt object,
- 4. Transfer to Neptune in less than 13 years for a rapid science return,
- 5. Mission ΔV , and thus the onboard propellant quantity, as small as possible to increase the delivered mass,
- 6. Low departure velocity to reduce launch cost.

The first requirement is naturally achieved by Neptune objective, leading to heliocentric distance larger than 30 AU, with possible extension after Neptune flyby.

For the second requirement, as Neptune's orbit is not in the ecliptic plane, the Earth-Sun-spacecraft conjunctions can occur only early in the mission or when the spacecraft is near the ecliptic plane. With direct transfers, two conjunctions will occur, at 2.1 AU (6 months after departure) and at 4.3 AU. An indirect transfer increases the number of solar conjunction during inner solar system trajectory.

The Neptune encounter provides access to a huge cone of trans-Neptunian space in order to achieve the third requirement. The bending angle that can be achieved varies with the velocity of approach to Neptune and the trajectory's minimum distance from Neptune. Faster and farther decrease the angle; slower could increase it. Trajectory modeling shows that tens of known KBOs are accessible to OSS, and the flyby geometry can be tailored to not only achieve science goals within the Neptune system, but continue on to a scientifically-selected Kuiper Belt Object afterward (Marley and et al, 2010).

For the last requirements different strategies have been analyzed. A direct trajectory would enable almost annual launch windows at the expense of a relatively heavy launcher due to the high initial velocity required. Transfers using inner solar system gravity assists would allow less heavy launchers. Two optimized trajectories are compared in Figure 8.

Table 2 gives the main characteristics of the different orbit strategies and the delivered mass to Neptune transfer orbit. C3 is the square of the hyperbolic excess velocity $(V\infty)$. Table gives C3 with respect to Earth at departure and $V\infty$ at Neptune arrival. For the direct launch, Star48 propulsion module of

Table 2 Orbit characteristics and delivered mass (kg) on Neptune transfer orbit

Orbit	C3 (Earth)	ΔV	$V\infty$ (Neptune)	Soyuz	Atlas	Atlas
	$(\mathrm{km}^2/\mathrm{s}^2)$	(m/s)	(km/s)	Fregat	401	551
Direct	159.5	-	8.48	-	-	500
VEEGA	14.7	3505	13.79	211	509	961
EESGA	28.0	3144	11.04	164	452	890

Atlas 551 launcher is required. For trajectories with gravity assistance, the ΔV presented doesn't take into account orbit control which requires a minimal ΔV of 120 m/s (50 m/s for the launch window, 30 m/s for the launcher dispersion correction, 30 m/s for trajectory correction during cruise and 10 m/s for planet approach), leading to 34 kg of mono-propellant and inert mass for a spacecraft of 500 kg.

During Neptune and Triton encounter, the flyby velocity is less than the one for New Horizons for Pluto-Charon encounter, with the same type of instrumentation (Guo and Farquhar, 2008) and scientific objectives. The time allocation between the difference experiments should be analyzed during further steps.

4.2 Spacecraft

The spacecraft design is based on the hypothesis of a direct launch, with 34 kg of propellant for orbit control. In case of an indirect launch, the additional ΔV will have an impact on the size of the tank, or requires a specific propulsion module. The objective of this spacecraft preliminary design is to analyse the capability to carry all the type of instruments, even if the limited payload mass will need to make a choice between them in a further step.

The spacecraft architecture as illustrated in Figure 9 and 10 would allow to:

- Provide a planet-pointing side with the observation instruments
- Accommodate the RPW and the dust analyzer properly with respect to velocity vector
- Accommodate the MAG with an adequate boom
- Accommodate the laser instrument for the measurement of the Eddington parameter with a pointing towards the Earth
- Provide the lowest and most axisymmetrical gravitational field as viewed from GAP
- Make coincide as much as possible the dry mass center of gravity, the propellant center of gravity, the radiation pressure force line and the GAP
- Ensure a stable and reliable alignment between the GAP and the high gain antenna (HGA) to ensure consistency between radio science and accelerometry
- Accommodate the two Advanced Stirling Radioisotope Generators (ASRG) required for the mission by minimizing their impact on the rest of the spacecraft (including radiation and asymetrical thermal emissions)

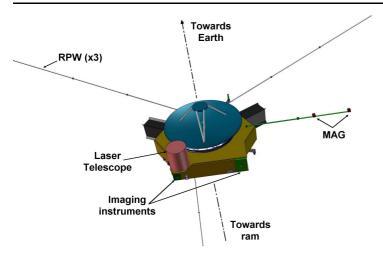


Fig. 9 Spacecraft as viewed from the terminator of the planetary object: accommodating the dust analyzer on the ram face and the RPW and the MAG on large booms protects their measurements from disturbances; the laser, which will have measured the Eddington parameter when closer to the Sun, has its boresight aligned with the HGA

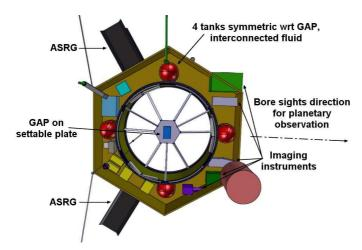


Fig. 10 Spacecraft viewed from top, with HGA and closure panels removed: the New Horizons-like planetary science payload accommodation ensures the planetary science objective while the distribution of the matter on a ring favours the accuracy of the measurements by the GAP.

To this end the platform is built as a flat ring, exterior to a 1666 mm tube, easily interfaceable with Atlas 5 launcher, with the New-Horizons-like HGA on top, the GAP accelerometer at the center of the tube and at the center of gravity. The GAP is on a settable plate at the center, held by thermally stable struts. Platform units are accommodated so as to balance the center of gravity.

The four Hydrazine tanks, a monopropellant with an Isp (220 s), are distributed symmetrically far from the GAP, with fluidic interconnection to balance the quantity of propellant. The knowledge of the propellant location is ensured by the membrane. In addition, a gauging method is proposed to limit the uncertainty on the quantity of propellant. The best compromise is a mix between book keeping offering a good precision at beginning of using and thermal gauging offering good performance at the end. From preliminary computation, the self-gravity uncertainty could be limited to 4 pm/s 2 along the antenna axis and 14 pm/s 2 along the transversal axis.

The two ASRGs are accommodated so that their radiators cannot couple with each other and the radiation they emit can be efficiently screened before it reaches the other units of the spacecraft. ASRG is a new type of Radioisotope Power System, and it is still being developed (Chan et al, 2007). It uses a Stirling engine (with moving parts) to convert thermal energy to electricity with better efficiency than thermocouples. The output power is 146 W at the begin of lifetime and drops to 125 W after 14 years.

The upper face is generally pointed toward the Sun and Earth, hosting the HGA and the laser telescope. The downlink data rate will be similar to the one of New Horizons, but with the advantage of the Ka-band. With 70 m ground antenna, a data rate of 1 kbits/s could be achieved at a distance of 36 AU. Considering data size of 5 Gbits after compression as for New Horizons, 172 days are required to download the data using a session length of 8 hours per day. A storage is considered to store safely all the data before their transmission.

The lower face (launcher interface) is generally pointed towards the ram, bearing the dust analyzer and perpendicular to one of the three RPW. One lateral "face" is pointable towards the planetary surfaces with all imaging instruments boresights in that direction.

Two modes are foreseen for the spacecraft: 3-axis stabilized mode during measurement and a spin-mode during the hibernation. The 3-axis stabilization allows high pointing accuracy during the entire measurement period. This mode is controlled by star trackers and gyro-stellar filter system and commanded by reaction wheels. The reaction wheels are desaturated with hydrazine thrusters. The same thrusters are used for re-orientation of the spacecraft or for switching in spin mode. During hibernation, the attitude control will switch to a spin stabilized Earth pointing mode, with an angular rate around 5 rpm, in order to limit ground operations and safe components lifetime on board.

The guidance and control system shall be capable of providing spin axis attitude knowledge of the spacecraft to better than $\pm 0.027^{\circ}$ (3σ) and spin phase angle knowledge within $\pm 0.30^{\circ}$ (3σ). The same knowledge is provided for all axes when the spacecraft is in 3-axis stabilized mode.

A specific analysis has been done for the deep space gravity test. This test occurs during the interplanetary cruise with a global pointing accuracy requested of 1 mrad $(\pm 0.06^{\circ})$ of the accelerometer measurement axes with the inertial reference frame axes. This misalignment shall be shared between

Table 3 OSS preliminary mass budget

	Estimate in kg
Structure	68
Thermal Control	21
Mechanisms	9
Communications	35
Data Handling	17
AOCS	31
Propulsion	16
Power	86
Harness	24
Instruments	48
Propellant	34
Total mass estimate	389
Plus maturity margins	450
Plus system margin 20%	540

several contributors. An accuracy of 0.5 mrad ($\pm 0.03^{\circ}$) is allocated for the spacecraft pointing in accordance with its performance. During the deep space gravity measurement, the wheels unloading must be avoided: thrusters cannot avoid parasitic motions of the probe, saturating the accelerometer. Fortunately, in deep space, disruptive constant torque loading the wheels mainly comes from the solar flux pressure which is low far away and which acts if the probe is not axisymmetric around its sun axis (at 1 AU, the torque will be less than 4.610^{-6} Nm). Far from the sun it can be noticed that the sun - probe earth angle is relatively small implying that the 2.1 m HGA is quasi pointed toward the sun offering a frontal circular surface to the sun avoiding torque. Implementing classical 12 Nms reaction wheels must allow avoiding unloading operation during more than one month.

In the current spacecraft design, the payload mass is only 48 kg, which does not allow to carry all the instruments proposed in section 3. A choice shall be done in further steps. The propellant budget is assessed at 34 kg, taking into account only the interplanetary cruise. The total mass is 540 kg (see Table 3), slightly higher than the capability for a direct launch, but inline with indirect launch with Atlas 551.

The power is sized assuming two ASRGs, with an end of life capacity of 125 useful Watts each, hence 250 W of available power resource, which is comparable to that of the New Horizons spacecraft. Given the higher payload consumption, the power subsystem is complemented by a 25 kg battery, recharged outside of fly-bys and of communication periods. The battery supplies the complement needed during fly-bys so as to allow the simultaneous operation of all instruments and radio science. This complement of 2400 W.h at 70% of depth of discharge will allow an increase of 100 W in the resources over a period of 24 h, so from 8 h before Triton fly-by to about 8 h after Neptune fly-by.

5 Conclusions

The main fundamental physics objective is the deep space gravity test driven by the research of deviations of the General Relativity in order to merge the four fundamental forces. In a context dominated by the quest for the nature of dark matter and energy, testing gravity at the largest scales reachable by manmade instruments is essential to bridge the gap with astrophysical and cosmological observations. For that purpose, it is necessary to have the best accurate navigation of the probe during the interplanetary trajectory, achieved with by the high accuracy of the accelerometer GAP and highly precise observations of the position of OSS probe, owing to laser or radio science measurements. The request of high accuracy leads to major constraints on the spacecraft design due to the high accuracy of the main instrument GAP which measures all the vibrations and forces acting on the spacecraft at a level of some pm/s². But, with respect to a typical outer planet flyby mission, the fundamental physics tests allows to have a scientific return largely before the arrival to Neptune which occurs 13 years after launch, without concurrence with the planetary instruments in terms of consumption or data rate.

The constraints on mass and cost of the mission imposed by ESA lead to the choice of one flyby of Neptune and Triton instead of ending up in an orbit around Triton. Nevertheless, this choice allows to pursuit the mission with a flyby of a Kuiper Belt object, enabling to consolidate the hypothesis of the origin of Triton as an object captured by Neptune at the time of formation of the solar system. The interest to visit again Neptune and Triton after the Voyager 2 flyby, half a century ago, relies on ground-based observations of time-variable phenomena in the planet's atmosphere and the ring system. The scientific return of the OSS mission will fuel our knowledge of the farthest planet of the solar system owing to substantial technological progress made since the days of Voyager 2. Furthermore, the mission would very much benefit from the maturity of existing instruments, as the OSS planetary objectives can be addressed by an instrument suite similar to that flown on-board the New Horizons spacecraft that is presently underway to Pluto and its satellites.

Acknowledgements The authors thanks the reviewers for their comments and corrections. We gratefully acknowledge the support of the Argo Science team for supplying their Decadal Survey White Papers (Spilker and Argo Team, 2010; Hansen and Argo Team, 2010a,b; Stansberry and Argo Team, 2010).

This proposal was supported by CNES (France) through a phase 0 study managed by E. Hinglais.

References

Abernathy MR, Tegler SC, Grundy WM, Licandro J, Romanishin W, Cornelison D, Vilas F (2009) Digging into the surface of the icy dwarf planet Eris. Icarus 199:520–525, DOI 10.1016/j.icarus.2008.10.016, 0811.0825

- Acuña MH (2002) Space-based magnetometers. Rev Sci Instrum 73:3717–3736, DOI 10.1063/1.1510570
- Adelberger EG, Heckel BR, Nelson AE (2003) Tests of the Gravitational Inverse-Square Law. Annu Rev Nucl Part Sci 53:77–121, DOI 10.1146/annurev.nucl.53.041002.110503, arXiv:hep-ph/0307284
- Aguirre A, Burgess CP, Friedland A, Nolte D (2001) Astrophysical constraints on modifying gravity at large distances. Classical Quant Grav 18:223, DOI 10.1088/0264-9381/18/23/202, arXiv:hep-ph/0105083
- J, Nieto Anderson M(2009)Astrometric solar-system anoma-Proceedings of International lies. the Astronomical Union 5(Symposium S261):189-197, DOI 10.1017/S1743921309990378, http://journals.cambridge.org/article_S1743921309990378
- Anderson JD, Laing PA, Lau EL, Liu AS, Nieto MM, Turyshev SG (1998) Indication, from pioneer 10/11, galileo, and ulysses data, of an apparent anomalous, weak, long-range acceleration. Phys Rev Lett 81(14):2858–2861, DOI 10.1103/PhysRevLett.81.2858
- Anderson JD, Laing PA, Lau EL, Liu AS, Nieto MM, Turyshev SG (2002) Study of the anomalous acceleration of pioneer 10 and 11. Phys Rev D 65(8):082,004, DOI 10.1103/PhysRevD.65.082004
- Asmar SW, Armstrong JW, Iess L, Tortora P (2005) Spacecraft Doppler tracking: Noise budget and accuracy achievable in precision radio science observations. Rad Sci 40:RS2001, DOI 10.1029/2004RS003101
- Aurnou J, Heimpel M, Wicht J (2007) The effects of vigorous mixing in a convective model of zonal flow on the ice giants. Icarus 190:110–126, DOI 10.1016/j.icarus.2007.02.024
- Auster HU, Glassmeier KH, Magnes W, Aydogar O, Baumjohann W, Constantinescu D, Fischer D, Fornacon KH, Georgescu E, Harvey P, Hillenmaier O, Kroth R, Ludlam M, Narita Y, Nakamura R, Okrafka K, Plaschke F, Richter I, Schwarzl H, Stoll B, Valavanoglou A, Wiedemann M (2008) The THEMIS Fluxgate Magnetometer. Space Sci Rev 141:235–264, DOI 10.1007/s11214-008-9365-9
- Bagenal F (1992) Giant planet magnetospheres. Annual Review of Earth and Planetary Sciences 20:289–328, DOI 10.1146/annurev.ea.20.050192.001445
- Balogh A (2010) Planetary Magnetic Field Measurements: Missions and Instrumentation. Spa Sci Rev 152:23–97, DOI 10.1007/s11214-010-9643-1
- Barucci MA, Boehnhardt H, Cruikshank DP, Morbidelli A (2008a) The Solar System Beyond Neptune: Overview and Perspectives. In: Barucci, M A, Boehnhardt, H, Cruikshank, D P, Morbidelli, A, & Dotson, R (ed) The Solar System Beyond Neptune, pp 3–10
- Barucci MA, Brown ME, Emery JP, Merlin F (2008b) Composition and Surface Properties of Transneptunian Objects and Centaurs. In: Barucci, MA, Boehnhardt, H, Cruikshank, DP, Morbidelli, A, & Dotson, R (ed) The Solar System Beyond Neptune, pp 143–160
- Bertaux JL, Fonteyn D, Korablev O, Chassefière E, Dimarellis E, Dubois JP, Hauchecorne A, Cabane M, Rannou P, Levasseur-Regourd AC, Cernogora G, Quemerais E, Hermans C, Kockarts G, Lippens C, Maziere MD, Moreau

- D, Muller C, Neefs B, Simon PC, Forget F, Hourdin F, Talagrand O, Moroz VI, Rodin A, Sandel B, Stern A (2000) The study of the martian atmosphere from top to bottom with SPICAM light on Mars Express. Planet Space Sci 48:1303–1320, DOI 10.1016/S0032-0633(00)00111-2
- Bertaux JL, Nevejans D, Korablev O, Villard E, Quémerais E, Neefs E, Montmessin F, Leblanc F, Dubois JP, Dimarellis E, Hauchecorne A, Lefèvre F, Rannou P, Chaufray JY, Cabane M, Cernogora G, Souchon G, Semelin F, Reberac A, van Ransbeek E, Berkenbosch S, Clairquin R, Muller C, Forget F, Hourdin F, Talagrand O, Rodin A, Fedorova A, Stepanov A, Vinogradov I, Kiselev A, Kalinnikov Y, Durry G, Sandel B, Stern A, Gérard JC (2007) SPICAV on Venus Express: Three spectrometers to study the global structure and composition of the Venus atmosphere. Planet Space Sci 55:1673–1700, DOI 10.1016/j.pss.2007.01.016
- Bertolami O, Páramos J (2004) The Pioneer anomaly in the context of the braneworld scenario. Classical Quant Grav 21:3309–3321, DOI 10.1088/0264-9381/21/13/013, arXiv:gr-qc/0310101
- Bertolami O, Böhmer CG, Harko T, Lobo FSN (2007) Extra force in f(r) modified theories of gravity. Phys Rev D 75(10):104,016, DOI 10.1103/PhysRevD.75.104016
- Bertolami O, Francisco F, Gil PJS, Páramos J (2008) Thermal analysis of the pioneer anomaly: A method to estimate radiative momentum transfer. Phys Rev D 78(10):103,001, DOI 10.1103/PhysRevD.78.103001
- Bertotti B, Iess L, Tortora P (2003) A test of general relativity using radio links with the Cassini spacecraft. Nature 425:374–376, DOI 10.1038/nature01997
- Blanc M, Moura D, Alibert Y, et al (2005) Tracing the origins of the Solar System. In: Favata F, Sanz-Forcada J, Giménez A, Battrick B (eds) 39th ESLAB Symposium on Trends in Space Science and Cosmic Vision 2020, ESA Special Publication, vol 588, p 213
- Bougeret JL, Goetz K, Kaiser ML, Bale SD, Kellogg PJ, Maksimovic M, Monge N, Monson SJ, Astier PL, Davy S, Dekkali M, Hinze JJ, Manning RE, Aguilar-Rodriguez E, Bonnin X, Briand C, Cairns IH, Cattell CA, Cecconi B, Eastwood J, Ergun RE, Fainberg J, Hoang S, Huttunen KEJ, Krucker S, Lecacheux A, MacDowall RJ, Macher W, Mangeney A, Meetre CA, Moussas X, Nguyen QN, Oswald TH, Pulupa M, Reiner MJ, Robinson PA, Rucker H, Salem C, Santolik O, Silvis JM, Ullrich R, Zarka P, Zouganelis I (2008) S/WAVES: The Radio and Plasma Wave Investigation on the STEREO Mission. Space Sci Rev 136:487–528, DOI 10.1007/s11214-007-9298-8
- Brownstein JR, Moffat JW (2006) Gravitational solution to the Pioneer 10/11 anomaly. Classical Quant Grav 23:3427–3436, DOI 10.1088/0264-9381/23/10/013, arXiv:gr-qc/0511026
- Brucker MJ, Grundy WM, Stansberry JA, Spencer JR, Sheppard SS, Chiang EI, Buie MW (2009) High albedos of low inclination Classical Kuiper belt objects. Icarus 201:284–294, DOI 10.1016/j.icarus.2008.12.040, 0812.4290
- Bruneton JP, Esposito-Farèse G (2007) Field-theoretical formulations of mond-like gravity. Phys Rev D 76(12):124,012, DOI 10.1103/PhysRevD.76. 124012

- Burns JA, Cuzzi JN (2006) Our Local Astrophysical Laboratory. Science 312(5781):1753–1755
- Carr C, Brown P, Zhang TL, Gloag J, Horbury T, Lucek E, Magnes W, O'Brien H, Oddy T, Auster U, Austin P, Aydogar O, Balogh A, Baumjohann W, Beek T, Eichelberger H, Fornacon K, Georgescu E, Glassmeier K, Ludlam M, Nakamura R, Richter I (2005) The Double Star magnetic field investigation: instrument design, performance and highlights of the first year's observations. Ann Geophys 23:2713–2732, DOI 10.5194/angeo-23-2713-2005
- Chan J, Wood JG, Schreiber JG (2007) Development of Advanced Stirling Radioisotope Generator for Space Exploration. In: M S El-Genik (ed) Space Technology and Applications International Forum-STAIF 2007, American Institute of Physics Conference Series, vol 880, pp 615–623, DOI 10.1063/1.2437500
- Christophe B, Andersen PH, Anderson JD, Asmar S, Bério P, Bertolami O, Bingham R, Bondu F, Bouyer P, Bremer S, Courty J, Dittus H, Foulon B, Gil P, Johann U, Jordan JF, Kent B, Lämmerzahl C, Lévy A, Métris G, Olsen O, Pàramos J, Prestage JD, Progrebenko SV, Rasel E, Rathke A, Reynaud S, Rievers B, Samain E, Sumner TJ, Theil S, Touboul P, Turyshev S, Vrancken P, Wolf P, Yu N (2009) Odyssey: a solar system mission. Exp Astron 23:529–547, DOI 10.1007/s10686-008-9084-y, arXiv:0711.2007[gr-qc]
- Connerney JEP, Acuna MH, Ness NF (1991) The magnetic field of Neptune. J Geophys Res 96:19,023
- Copeland EJ, Sami M, Tsujikawa S (2006) Dynamics of Dark Energy. Int J Mod Phys D 15:1753-1935, DOI 10.1142/S021827180600942X, arXiv:hep-th/0603057
- Croft SK, Kargel JS, Kirk RL, Moore JM, Schenk PM, Strom RG (1995) The geology of Triton. In: D P Cruikshank, M S Matthews, & A M Schumann (ed) Neptune and Triton, pp 879–947
- Damour T, Piazza F, Veneziano G (2002) Runaway Dilaton and Equivalence Principle Violations. Phys Rev Lett 89(8):081,601, DOI 10.1103/PhysRevLett.89.081601, arXiv:gr-qc/0204094
- Defise JM, Berghmans D, Hochedez JFE, Lecat JHM, Mazy E, Rochus PL, Thibert T, Nicolosi P, Pelizzo MG, Schuehle UH, Van der Linden RAM, Zhukov AN (2004) SWAP: Sun watcher using APS detector on-board PROBA-2, a new EUV off-axis telescope on a technology demonstration platform. In: S Fineschi & M A Gummin (ed) Society of Photo-Optical Instrumentation Engineers (SPIE) Conference Series, Society of Photo-Optical Instrumentation Engineers (SPIE) Conference Series, vol 5171, pp 143–154, DOI 10.1117/12.516510
- Del Genio AD, Barbara JM, Ferrier J, Ingersoll AP, West RA, Vasavada AR, Spitale J, Porco CC (2007) Saturn eddy momentum fluxes and convection: First estimates from Cassini images. Icarus 189:479–492, DOI 10.1016/j. icarus.2007.02.013
- Dermott SF (1979) Shapes and gravitational moments of satellites and asteroids. Icarus 37:575–586, DOI 10.1016/0019-1035(79)90015-0

- Dittus H, Turyshev S, Lämmerzahl C, Theil S, Förstner R, Johann U, Ertmer W, Rasel E, Dachwald B, Seboldt W, Hehl F, Kiefer C, Blome HJ, Kunz J, Giulini D, Bingham R, Kent B, Sumner T, Bertolami O, Pramos J, Christophe B, Foulon B, Touboul P, Bouyer P, Reynaud S, Brillet A, Bondu F, Samain E, de Matos C, Erd C, Grenouilleau J, Izzo D, Rathke A, Anderson J, Asmar S, Lau E, Nieto M, Mashoon B (2005) A Mission to Explore the Pioneer Anomaly. ESA Special Publications 588:3–10, arXiv:gr-qc/0506139
- Djerroud K, Acef O, Clairon A, Lemonde P, Man CN, Samain E, Wolf P (2010) Coherent optical link through the turbulent atmosphere. Opt Lett 35:1479– +, DOI 10.1364/OL.35.001479, arXiv:0911.4506[physics.optics]
- Doressoundiram A, Boehnhardt H, Tegler SC, Trujillo C (2008) Color Properties and Trends of the Transneptunian Objects. In: Barucci, M A, Boehnhardt, H, Cruikshank, D P, Morbidelli, A, & Dotson, R (ed) The Solar System Beyond Neptune, pp 91–104
- Earman J, Janssen M (1993) Einstein's Explanation of the Motion of Mercury's Perihelion. In: Earman J, Janssen M, Norton JD (eds) The Attraction of Gravitation: New Studies in the History of General Relativity, p 129
- Esnault FX, Rossetto N, Holleville D, Delporte J, Dimarcq N (2011) HO-RACE: A compact cold atom clock for Galileo. Adv Space Res 47:854–858, DOI 10.1016/j.asr.2010.12.012
- Fienga A, Laskar J, Kuchynka P, Le Poncin-Lafitte C, Manche H, Gastineau M (2010) Gravity tests with INPOP planetary ephemerides. In: Klioner SA, Seidelmann PK, Soffel MH (eds) IAU Symposium, IAU Symposium, vol 261, pp 159–169, DOI 10.1017/S1743921309990330, 0906.3962
- Fortney JJ, Ikoma M, Nettelmann N, Guillot T, Marley MS (2011) Self-consistent Model Atmospheres and the Cooling of the Solar System's Giant Planets. Astrophys J 729:32-+, DOI 10.1088/0004-637X/729/1/32, arXiv:1101.0606[astro-ph.EP]
- Foryta DW, Sicardy B (1996) The Dynamics of the Neptunian ADAMS Ring's Arcs. Icarus 123:129–167, DOI 10.1006/icar.1996.0146
- Francisco F, Bertolami O, Gil PJS, Páramos J (2012) Modelling the reflective thermal contribution to the acceleration of the pioneer spacecraft. Phys Let B DOI 10.1016/j.physletb.2012.04.034
- Fridelance P, Samain E, Veillet C (1997) T2L2 Time transfer by Laser link: a new optical time transfer generation. Exp Astron 7:191–207, DOI 10.1023/A:1007982512087
- Frieman JA, Turner MS, Huterer D (2008) Dark Energy and the Accelerating Universe. Annu Rev Astron Astr 46:385–432, DOI 10.1146/annurev.astro. 46.060407.145243, 0803.0982
- Glassmeier K, Richter I, Diedrich A, Musmann G, Auster U, Motschmann U, Balogh A, Carr C, Cupido E, Coates A, Rother M, Schwingenschuh K, Szegö K, Tsurutani B (2007) RPC-MAG The Fluxgate Magnetometer in the ROSETTA Plasma Consortium. Space Sci Rev 128:649–670, DOI 10.1007/s11214-006-9114-x

- Glassmeier KH, Auster HU, Heyner D, Okrafka K, Carr C, Berghofer G, Anderson BJ, Balogh A, Baumjohann W, Cargill P, Christensen U, Delva M, Dougherty M, Fornaçon KH, Horbury TS, Lucek EA, Magnes W, Mandea M, Matsuoka A, Matsushima M, Motschmann U, Nakamura R, Narita Y, O'Brien H, Richter I, Schwingenschuh K, Shibuya H, Slavin JA, Sotin C, Stoll B, Tsunakawa H, Vennerstrom S, Vogt J, Zhang T (2010) The fluxgate magnetometer of the BepiColombo Mercury Planetary Orbiter. Planet Space Sci 58:287–299, DOI 10.1016/j.pss.2008.06.018
- Gloag JM, Lucek EA, Alconcel LN, Balogh A, Brown P, Carr CM, Dunford CN, Oddy T, Soucek J (2010) FGM Data Products in the CAA. In: Laakso, H, Taylor, M, & Escoubet, C P (ed) The Cluster Active Archive, Studying the Earth's Space Plasma Environment, pp 109–128, DOI 10.1007/978-90-481-3499-1-7
- Goldreich P, Tremaine S, Borderies N (1986) Towards a theory for Neptune's arc rings. Astron J 92:490–494, DOI 10.1086/114178
- Gregory M, Heine F, Kämpfner H, Meyer R, Fields R, Lunde C (2010) TESAT Laser Communication Terminal Performance Results in 5.6 GBit Coherent Inter-satellite and Satelliteto-Ground links. Proc Int Conf on Space Optics, session 8a
- Grün E, Fechtig H, Hanner MS, Kissel J, Lindblad BA, Linkert D, Maas D, Morfill GE, Zook HA (1992a) The Galileo Dust Detector. Space Sci Rev 60:317–340, DOI 10.1007/BF00216860
- Grün E, Fechtig H, Kissel J, Linkert D, Maas D, McDonnell JAM, Morfill GE, Schwehm G, Zook HA, Giese RH (1992b) The ULYSSES dust experiment. Astron Astrophys Suppl Ser 92:411–423
- Grundy WM, Young LA, Stansberry JA, Buie MW, Olkin CB, Young EF (2010) Near-infrared spectral monitoring of Triton with IRTF/SpeX II: Spatial distribution and evolution of ices. Icarus 205:594-604, DOI 10.1016/j.icarus.2009.08.005, arXiv:0908.2623[astro-ph.EP]
- Guo Y, Farquhar RW (2008) New Horizons Mission Design. Space Sci Rev 140.49-74, DOI $10.1007/\mathrm{s}11214-007-9242-\mathrm{y}$
- Gurnett DA, Kurth WS, Granroth LJ, Allendorf SC, Poynter RL (1991) Micron-sized particles detected near Neptune by the Voyager 2 plasma wave instrument. J Geophys Res 96:19,177
- Gurnett DA, Kurth WS, Kirchner DL, Hospodarsky GB, Averkamp TF, Zarka P, Lecacheux A, Manning R, Roux A, Canu P, Cornilleau-Wehrlin N, Galopeau P, Meyer A, Boström R, Gustafsson G, Wahlund JE, Åhlen L, Rucker HO, Ladreiter HP, Macher W, Woolliscroft LJC, Alleyne H, Kaiser ML, Desch MD, Farrell WM, Harvey CC, Louarn P, Kellogg PJ, Goetz K, Pedersen A (2004) The Cassini Radio and Plasma Wave Investigation. Space Sci Rev 114:395–463, DOI 10.1007/s11214-004-1434-0
- Hansen C, Argo Team (2010a) Neptune Science with Argo A Voyage through the Outer Solar System. Decadal Survey white paper
- Hansen C, Argo Team (2010b) Triton Science with Argo A Voyage through the Outer Solar System. Decadal Survey white paper

- Harrington J, Hansen BM, Luszcz SH, Seager S, Deming D, Menou K, Cho J, Richardson LJ (2006) The Phase-Dependent Infrared Brightness of the Extrasolar Planet Υ Andromedae b. Science 314:623–626, DOI 10.1126/science.1133904, arXiv:astro-ph/0610491
- Helled R, Anderson JD, Schubert G (2010) Uranus and Neptune: Shape and rotation. Icarus 210:446-454, DOI 10.1016/j.icarus.2010.06.037, arXiv:1006.3840[astro-ph.EP]
- Hiesinger H, Helbert J, MERTIS Co-I Team (2010) The Mercury Radiometer and Thermal Infrared Spectrometer (MERTIS) for the BepiColombo mission. Planet Space Sci 58:144–165, DOI 10.1016/j.pss.2008.09.019
- Hopkinson GR, Mohammadzadeh A (2008) Low Temperature Alpha Particle Irradiation of a STAR1000 CMOS APS. IEEE Transactions on Nuclear Science 55:2229–2234, DOI 10.1109/TNS.2008.920257
- Hubbard WB (1999) NOTE: Gravitational Signature of Jupiter's Deep Zonal Flows. Icarus 137:357–359, DOI 10.1006/icar.1998.6064
- Hubbard WB, Anderson JD (1978) Possible flyby measurements of Galilean satellite interior structure. Icarus 33:336–341, DOI 10.1016/0019-1035(78) 90153-7
- Hubbard WB, Nellis WJ, Mitchell AC, Holmes NC, McCandless PC, Limaye SS (1991) Interior structure of Neptune Comparison with Uranus. Science 253:648–651, DOI 10.1126/science.253.5020.648
- Hussmann H, Sohl F, Spohn T (2006) Subsurface oceans and deep interiors of medium-sized outer planet satellites and large trans-neptunian objects. Icarus 185:258–273, DOI 10.1016/j.icarus.2006.06.005
- Iess L, Asmar S, Tortora P (2009) MORE: An advanced tracking experiment for the exploration of Mercury with the mission BepiColombo. Acta Astro 65:666-675
- Jacobson R (2009) The Orbits of the Neptunian Satellites and the Orientation of the Pole of Neptune. Astron J 137:4322–4329, DOI 10.1088/0004-6256/137/5/4322
- Jaekel M, Reynaud S (2005) Post-Einsteinian tests of linearized gravitation. Classical Quant Grav 22:2135–2157, DOI 10.1088/0264-9381/22/11/015, arXiv:gr-qc/0502007
- Jaekel M, Reynaud S (2006a) Post-Einsteinian tests of gravitation. Classical Quant Grav 23:777–798, DOI 10.1088/0264-9381/23/3/015, arXiv:gr-qc/0510068
- Jaekel M, Reynaud S (2006b) Radar ranging and Doppler tracking in post-Einsteinian metric theories of gravity. Classical Quant Grav 23:7561–7579, DOI 10.1088/0264-9381/23/24/025, arXiv:gr-qc/0610155
- Jewitt D, Luu J, Marsden BG (1992) 1992 QB1. IAU circ 5611:1-+
- Johann U, Dittus H, Lämmerzahl C (2008) Exploring the Pioneer Anomaly: Concept Considerations for a Deep-Space Gravity Probe Based on Laser-Controlled Free-Flying Reference Masses. In: H Dittus, C Lämmerzahl, and SG Turyshev (ed) Lasers, Clocks and Drag-Free Control: Exploration of Relativistic Gravity in Space, Astrophysics and Space Science Library, vol 349, pp 577—+, DOI 10.1007/978-3-540-34377-6\26

- Kavelaars J, Jones L, Gladman B, Parker JW, Petit J (2008) The Orbital and Spatial Distribution of the Kuiper Belt. In: Barucci, M A, Boehnhardt, H, Cruikshank, D P, Morbidelli, A, & Dotson, R (ed) The Solar System Beyond Neptune, pp 59–69
- Kepko EL, Khurana KK, Kivelson MG, Elphic RC, Russell CT (1996) Accurate determination of magnetic field gradients from four point vector measurements. I. Use of natural constraints on vector data obtained from a single spinning spacecraft. IEEE T Magn 32:377–385, DOI 10.1109/20.486522
- Kirk RL, Soderblom LA, Brown RH (1990) Subsurface energy storage and transport for solar-powered geysers on Triton. Science 250:424–429, DOI 10.1126/science.250.4979.424
- Kissel J, Glasmachers A, Grün E, Henkel H, Höfner H, Haerendel G, von Hoerner H, Hornung K, Jessberger EK, Krueger FR, Möhlmann D, Greenberg JM, Langevin Y, Silén J, Brownlee D, Clark BC, Hanner MS, Hoerz F, Sandford S, Sekanina Z, Tsou P, Utterback NG, Zolensky ME, Heiss C (2003) Cometary and Interstellar Dust Analyzer for comet Wild 2. J Geophys Res 108:8114, DOI 10.1029/2003JE002091
- Kivelson MG, Khurana KK, Volwerk M (2002) The Permanent and Inductive Magnetic Moments of Ganymede. Icarus 157:507–522, DOI 10.1006/icar. 2002.6834
- Kliore AJ, Anderson JD, Armstrong JW, Asmar SW, Hamilton CL, Rappaport NJ, Wahlquist HD, Ambrosini R, Flasar FM, French RG, Iess L, Marouf EA, Nagy AF (2004) Cassini Radio Science. Space Sci Rev 115:1–70, DOI 10.1007/s11214-004-1436-y
- Lämmerzahl C, Preuss O, Dittus H (2008) Is the Physics Within the Solar System Really Understood? In: H Dittus, C Lämmerzahl, and S G Turyshev (ed) Lasers, Clocks and Drag-Free Control: Exploration of Relativistic Gravity in Space, Astrophysics and Space Science Library, vol 349, pp 75–101, DOI 10.1007/978-3-540-34377-6\3
- Leinweber HK, Russell CT, Torkar K, Zhang TL, Angelopoulos V (2008) An advanced approach to finding magnetometer zero levels in the interplanetary magnetic field. Meas Sci Technol 19(5):055,104, DOI 10.1088/0957-0233/19/5/055104
- Lenoir B, Christophe B, Lévy A, Foulon B, Reynaud S, Courty JM, Lamine B, Dittus H, van Zoest T, Lämmerzahl C, Selig H, Léon-Hirtz S, Biancale R, Métris G, Sohl F, Wolf P (2010) Odyssey 2: A mission toward Neptune and Triton to test General Relativity. In: 61st International Astronautical Congress, Prague, Czech Republic, IAC-10.A3.6.5, 1107.2316
- Lenoir B, Christophe B, Reynaud S (2011a) Measuring the absolute non-gravitational acceleration of a spacecraft: goals, devices, methods, performances. In: Journées 2011 de la Société Française d'Astronomie & d'Astrophysique, Paris, France, http://lesia.obspm.fr/semaine-sf2a/2011/proceedings/2011/2011sf2a.conf..0663L.pdf, 1110.0342
- Lenoir B, Christophe B, Reynaud S (2011b) Unbiased acceleration measurements with an electrostatic accelerometer. submitted to Adv Space Res

1105.4979

- Lenoir B, Lévy A, Foulon B, Lamine B, Christophe B, Reynaud S (2011c) Electrostatic accelerometer with bias rejection for Gravitation and Solar System physics. Adv Space Res 48(7):1248–1257, DOI 10.1016/j.asr.2011. 06.005, 1011.6263
- Levy A, Christophe B, Bério P, Métris G, Courty J, Reynaud S (2009) Pioneer 10 Doppler data analysis: Disentangling periodic and secular anomalies. Adv Space Res 43:1538–1544, DOI 10.1016/j.asr.2009.01.003, arXiv:0809.2682[gr-qc]
- Limaye SS, Sromovsky LA (1991) Winds of Neptune Voyager observations of cloud motions. J Geophys Res 96:18,941-+
- Linfield RP, Colavita MM, Lane BF (2001) Atmospheric Turbulence Measurements with the Palomar Testbed Interferometer. Astrophys J 554:505–513, DOI 10.1086/321372, arXiv:astro-ph/0102052
- Lorenz RD, Stiles BW, Kirk RL, Allison MD, del Marmo PP, Iess L, Lunine JI, Ostro SJ, Hensley S (2008) Titan's rotation reveals an internal ocean and changing zonal winds. Science 319:1649–1651
- Luszcz-Cook SH, de Pater I, Adámkovics M, Hammel HB (2010) Seeing double at Neptune's south pole. Icarus 208:938-944, DOI 10.1016/j.icarus.2010.03.007, arXiv:1003.3240[astro-ph.EP]
- Malhotra R (1993) The origin of Pluto's peculiar orbit. Nature 365:819–821, DOI 10.1038/365819a0
- Markwardt CB (2002) Independent Confirmation of the Pioneer 10 Anomalous Acceleration. ArXiv General Relativity and Quantum Cosmology e-prints arXiv:gr-qc/0208046
- Marley M, et al (2010) JPL Rapid Mission Architecture Neptune-Triton-KBO Study Final Report. Planetary Science Decadal Survey
- Mauk BH, Krimigis SM, Cheng AF, Selesnick RS (1995) Energetic particles and hot plasmas of Neptune. In: D P Cruikshank, M S Matthews, & A M Schumann (ed) Neptune and Triton, pp 169–232
- Merlin F, Alvarez-Candal A, Delsanti A, Fornasier S, Barucci MA, DeMeo FE, de Bergh C, Doressoundiram A, Quirico E, Schmitt B (2009) Stratification of Methane Ice on Eris' Surface. Astron J 137:315–328, DOI 10.1088/0004-6256/137/1/315
- Moffat JW (2005) Gravitational theory, galaxy rotation curves and cosmology without dark matter. J Cosmol Astropart P 5:3-+, DOI 10.1088/1475-7516/2005/05/003, arXiv:astro-ph/0412195
- Moffat JW (2006) Scalar tensor vector gravity theory. J Cosmol Astropart P 3:4-+, DOI 10.1088/1475-7516/2006/03/004, arXiv:gr-qc/0506021
- Murray CD, Beurle K, Cooper NJ, Evans MW, Williams GA, Charnoz S (2008) The determination of the structure of Saturn's F ring by nearby moonlets. Nature 453:739–744, DOI 10.1038/nature06999
- Ness NF (1994) Intrinsic Magnetic Fields of the Planets: Mercury to Neptune. Roy Soc London Philos T A 349:249–260, DOI 10.1098/rsta.1994.0129
- Ness NF, Acuna MH, Burlaga LF, Connerney JEP, Lepping RP (1989) Magnetic fields at Neptune. Science 246:1473–1478

- Nicholson PD, Mosqueira I, Matthews K (1995) Stellar occultation observations of Neptune's rings: 1984-1988. Icarus 113:295–330, DOI 10.1006/icar. 1995.1025
- Nojiri S, Odintsov S (2007) Introduction to modified gravity and gravitational alternative for dark energy. Int J Geom Meth Mod Phys 4(1):115–145, DOI 10.1142/S0219887807001928, arXiv:hep-th/0601213
- Noll KS, Grundy WM, Chiang EI, Margot JL, Kern SD (2008) Binaries in the Kuiper Belt. In: Barucci, MA, Boehnhardt, H, Cruikshank, DP, Morbidelli, A, & Dotson, R (ed) The Solar System Beyond Neptune, pp 345–363
- Olsen \emptyset (2007) The constancy of the Pioneer anomalous acceleration. Astron Astrophys 463:393–397, DOI 10.1051/0004-6361:20065906
- Podolak M, Weizman A, Marley M (1995) Comparative models of Uranus and Neptune. Planet Space Sci 43:1517–1522, DOI 10.1016/0032-0633(95) 00061-5
- Porco CC (1991) An explanation for Neptune's ring arcs. Science 253:995–1001, DOI 10.1126/science.253.5023.995
- Prestage JD, Chung SS, Lim L, Matevosian A (2007) Compact Microwave Mercury Ion Clock for Deep-Space Applications. In: Frequency Control Symposium, 2007 Joint with the 21st European Frequency and Time Forum. IEEE International, pp 1113–1115, DOI 10.1109/FREQ.2007.4319251
- Prockter LM, Rivkin AS, McNutt RL Jr, Gold RE, Ostdiek PH, Leary JC, Fiehler DI, Oleson SR, Witzberger KE (2006) Enabling Decadal Survey Science Goals for Primitive Bodies Using Radioisotope Electric Propulsion. In: S Mackwell & E Stansbery (ed) 37th Annual Lunar and Planetary Science Conference, Lunar and Planetary Inst. Technical Report, vol 37, pp 1922—+
- Reuter DC, Stern SA, Scherrer J, Jennings DE, Baer JW, Hanley J, Hardaway L, Lunsford A, McMuldroch S, Moore J, Olkin C, Parizek R, Reitsma H, Sabatke D, Spencer J, Stone J, Throop H, van Cleve J, Weigle GE, Young LA (2008) Ralph: A Visible/Infrared Imager for the New Horizons Pluto/Kuiper Belt Mission. Space Sci Rev 140:129–154, DOI 10.1007/s11214-008-9375-7, arXiv:0709.4281[astro-ph]
- Reynaud S, Jaekel MT (2005) Testing the Newton law at long distances. Int J Mod Phys A 20:2294, DOI 10.1142/S0217751X05024523
- Richardson JD, Belcher JW, Zhang M, McNutt RL Jr (1991) Low-energy ions near Neptune. J Geophys Res Supl 96:18,993–19,011
- Rievers B, Lämmerzahl C (2011) High precision thermal modeling of complex systems with application to the flyby and Pioneer anomaly. Annal Phys 523:439–449, DOI 10.1002/andp.201100081, 1104.3985
- Robert C, Fleury B, Michau V, Conan JM, Veyssiere L, Magli S, Vial L (2007) Shack-Hartmann wavefront sensor using IR extended source. In: Society of Photo-Optical Instrumentation Engineers (SPIE) Conference Series, Society of Photo-Optical Instrumentation Engineers (SPIE) Conference Series, vol 6747, DOI 10.1117/12.738296
- Salyk C, Ingersoll AP, Lorre J, Vasavada A, Del Genio AD (2006) Interaction between eddies and mean flow in Jupiter's atmosphere: Analysis of Cassini imaging data. Icarus 185:430–442, DOI 10.1016/j.icarus.2006.08.007

- Sandel BR, Herbert F, Dessler AJ, Hill TW (1990) Aurora and airglow on the night side of Neptune. Geophys Res Lett 17:1693–1696, DOI 10.1029/GL017i010p01693
- Saur J, Neubauer FM, Glassmeier K (2010) Induced Magnetic Fields in Solar System Bodies. Space Sci Rev 152:391–421, DOI 10.1007/s11214-009-9581-y
- Sayanagi KM, Showman AP, Dowling TE (2008) The Emergence of Multiple Robust Zonal Jets from Freely Evolving, Three-Dimensional Stratified Geostrophic Turbulence with Applications to Jupiter. J Atmos Sci 65:3947–1962, DOI 10.1175/2008JAS2558.1
- Schubert G, Anderson JD, Spohn T, McKinnon WB (2004) Interior composition, structure and dynamics of the Galilean satellites. In: Bagenal, F, Dowling, T E, & McKinnon, W B (ed) Jupiter. The Planet, Satellites and Magnetosphere, pp 281–306
- Schubert G, Anderson JD, Travis BJ, Palguta J (2007) Enceladus: Present internal structure and differentiation by early and long-term radiogenic heating. Icarus 188:345–355, DOI 10.1016/j.icarus.2006.12.012
- Selig H, Christophe B, Lenoir B, Lämmerzahl C (2011) Technology development for fundamental physics space missions aiming at high precision gravitational field measurements. In: 62nd International Astronautical Congress, Cape Town, South Africa, IAC-11.A2.3.12
- Smith BA, Soderblom LA, Banfield D, Barnet C, Beebe RF, Bazilevskii AT, Bollinger K, Boyce JM, Briggs GA, Brahic A (1989) Voyager 2 at Neptune Imaging science results. Science 246:1422–1449, DOI 10.1126/science.246.4936.1422
- Soderblom LA, Becker TL, Kieffer SW, Brown RH, Hansen CJ, Johnson TV (1990) Triton's geyser-like plumes Discovery and basic characterization. Science 250:410–415, DOI 10.1126/science.250.4979.410
- Spilker L, Argo Team (2010) Neptune Ring Science with Argo A Voyage through the Outer Solar System. Decadal Survey white paper
- Srama R, Ahrens TJ, Altobelli N, Auer S, Bradley JG, Burton M, Dikarev VV, Economou T, Fechtig H, Görlich M, Grande M, Graps A, Grün E, Havnes O, Helfert S, Horanyi M, Igenbergs E, Jessberger EK, Johnson TV, Kempf S, Krivov AV, Krüger H, Mocker-Ahlreep A, Moragas-Klostermeyer G, Lamy P, Landgraf M, Linkert D, Linkert G, Lura F, McDonnell JAM, Möhlmann D, Morfill GE, Müller M, Roy M, Schäfer G, Schlotzhauer G, Schwehm GH, Spahn F, Stübig M, Svestka J, Tschernjawski V, Tuzzolino AJ, Wäsch R, Zook HA (2004) The Cassini Cosmic Dust Analyzer. Space Sci Rev 114:465–518, DOI 10.1007/s11214-004-1435-z
- Stanley S, Bloxham J (2004) Convective-region geometry as the cause of Uranus' and Neptune's unusual magnetic fields. Nature 428:151–153, DOI 10.1038/nature02376
- Stansberry J, Argo Team (2010) KBO Science with Argo A Voyage through the Outer Solar System. Decadal Survey white paper
- Stansberry J, Grundy W, Brown M (2008) Physical Properties of Kuiper Belt Objects and Centaurs: Spitzer Space Telescope Constraints. In: Barucci, M A, Boehnhardt, H, Cruikshank, D P, Morbidelli, A, & Dotson, R (ed)

- The Solar System Beyond Neptune, pp 161–179
- Stevenson D (2002) Planetary oceans. Sky Telescope 104:38–44
- Thomas P (2000) The Shape of Triton from Limb Profiles. Icarus 148:587–588, DOI 10.1006/icar.2000.6511
- Touboul P, Willemenot E, Foulon B, Josselin V (1999) Accelerometers for CHAMP, GRACE and GOCE space missions: synergy and evolution. In: Joint Meeting of the International Gravity Commission and the International Geoid Commission No2, B. Geofis. Teor. Appl., vol 40, pp 321–327
- Turyshev SG, Toth VT (2009) The Pioneer Anomaly in the Light of New Data. Space Sci Rev 148:149-167, DOI 10.1007/s11214-009-9543-4, arXiv:0906.0399[gr-qc]
- Turyshev SG, Toth VT (2010) The Pioneer Anomaly. Living Rev Relativ 13:4-+, arXiv:1001.3686[gr-qc]
- Turyshev SG, Toth VT, Kinsella G, Lee SC, Lok SM, Ellis J (2012) Support for the thermal origin of the Pioneer anomaly. ArXiv e-prints 1204.2507
- Tyler GL, Sweetnam DN, Anderson JD, Borutzki SE, Campbell JK, Kursinski ER, Levy GS, Lindal GF, Lyons JR, Wood GE (1989) Voyager radio science observations of Neptune and Triton. Science 246:1466–1473, DOI 10.1126/science.246.4936.1466
- Tyler GL, Linscott IR, Bird MK, Hinson DP, Strobel DF, Pätzold M, Summers ME, Sivaramakrishnan K (2008) The New Horizons Radio Science Experiment (REX). Space Sci Rev 140:217–259, DOI 10.1007/s11214-007-9302-3
- Weaver HA, Gibson WC, Tapley MB, Young LA, Stern SA (2008) Overview of the New Horizons Science Payload. Space Sci Rev 140:75–91, DOI 10. 1007/s11214-008-9376-6, 0709.4261
- Will CM(2006)The confrontation between general relativity and experiment. Living Rev Relativ 9(3),URL http://www.livingreviews.org/lrr-2006-3
- Wolf P, Bordé CJ, Clairon A, Duchayne L, Landragin A, Lemonde P, Santarelli G, Ertmer W, Rasel E, Cataliotti FS, Inguscio M, Tino GM, Gill P, Klein H, Reynaud S, Salomon C, Peik E, Bertolami O, Gil P, Páramos J, Jentsch C, Johann U, Rathke A, Bouyer P, Cacciapuoti L, Izzo D, de Natale P, Christophe B, Touboul P, Turyshev SG, Anderson J, Tobar ME, Schmidt-Kaler F, Vigué J, Madej AA, Marmet L, Angonin M, Delva P, Tourrenc P, Metris G, Müller H, Walsworth R, Lu ZH, Wang LJ, Bongs K, Toncelli A, Tonelli M, Dittus H, Lämmerzahl C, Galzerano G, Laporta P, Laskar J, Fienga A, Roques F, Sengstock K (2009) Quantum physics exploring gravity in the outer solar system: the SAGAS project. Exp Astron 23:651–687, DOI 10.1007/s10686-008-9118-5, arXiv:0711.0304[gr-qc]
- Zarka P, Pedersen BM, Lecacheux A, Kaiser ML, Desch MD, Farrell WM, Kurth WS (1995) Radio emissions from Neptune. In: D P Cruikshank, M S Matthews, & A M Schumann (ed) Neptune and Triton, pp 341–387
- Zharkov V, et al (1978) Interior structure of the planets. in Physics of Planetary Interiors
- Zharkov VN, Gudkova TV (2010) Models, figures and gravitational moments of Jupiter's satellite Io: Effects of the second order approximation. PlanetSpace

Sci 58:1381–1390, DOI 10.1016/j.pss.2010.06.004

Zimmer C, Khurana KK, Kivelson MG (2000) Subsurface Oceans on Europa and Callisto: Constraints from Galileo Magnetometer Observations. Icarus 147:329-347, DOI 10.1006/icar.2000.6456