Ab initio many-body calculation of the ${}^{7}\text{Be}(p,\gamma){}^{8}\text{B}$ radiative capture

Petr Navrátil^{1,2}, Robert Roth³, and Sofia Quaglioni²

¹TRIUMF, 4004 Wesbrook Mall, Vancouver, BC V6T 2A3, Canada

²Lawrence Livermore National Laboratory, P.O. Box 808, L-414, Livermore, CA 94551, USA

³Institut für Kernphysik, Technische Universität Darmstadt, 64289 Darmstadt, Germany

(Dated: November 2, 2018)

We apply the *ab initio* no-core shell model/resonating group method (NCSM/RGM) approach to calculate the cross section of the ${}^{7}\text{Be}(p,\gamma){}^{8}\text{B}$ radiative capture. This reaction is important for understanding the solar neutrino flux. Starting from a selected similarity-transformed chiral nucleonnucleon interaction that accurately describes two-nucleon data, we performed parameter-free manybody calculations that simultaneously predict both the normalization and the shape of the S-factor. We study the dependence on the number of ${}^{7}\text{Be}$ eigenstates included in the coupled-channel equations and on the size of the harmonic oscillator basis used for the expansion of the eigenstates and of the localized parts of the integration kernels. Our S-factor result at zero energy is on the lower side of, but consistent with, the latest evaluation.

The core temperature of the Sun can be determined with high accuracy through measurements of the ⁸B neutrino flux, currently known with a $\sim 9\%$ precision [1]. An important input in modeling this flux is the ${}^{7}\text{Be}(p,\gamma){}^{8}\text{B}$ reaction [2] that constitutes the final step of the nucleosynthetic chain leading to ⁸B. At solar energies this reaction proceeds by external, predominantly nonresonant E1, S- and D-wave capture into the weakly-bound ground state (g.s.) of ⁸B. Experimental determinations of the ${}^{7}\text{Be}(p,\gamma){}^{8}\text{B}$ capture include direct measurements with proton beams on ⁷Be targets [3-5] as well as indirect measurements through the breakup of a ⁸B projectile into ⁷Be and proton in the Coulomb field of a heavy target [6–8]. Theoretical calculations needed to extrapolate the measured S-factor to the astrophysically relevant Gamow energy were performed with several methods: the R-matrix parametrization [9], the potential model [10– 12], microscopic cluster models [13–15] and, recently, also using the *ab initio* no-core shell model wave functions for the ⁸B bound state [16]. The most recent evaluation of the ${}^{7}\text{Be}(p,\gamma){}^{8}\text{B}$ S-factor at zero energy, $S_{17}(0)$, has a $\sim 10\%$ error dominated by the uncertainty in theory [2].

In this Letter, we present the first parameter-free abinitio many-body calculations of the ${}^{7}\text{Be}(p,\gamma){}^{8}\text{B}$ capture starting from a nucleon-nucleon (NN) interaction that describes two-nucleon properties with high accuracy. We apply a recently developed technique that combines abinitio no-core shell model (NCSM) [17] and resonatinggroup method (RGM) [18, 19] into a new many-body approach [20–22] (ab initio NCSM/RGM) capable of treating bound and scattering states of light nuclei in a unified formalism. We use, in particular, the orthonormalized NCSM/RGM many-body wave functions given by

$$|\Psi^{J^{\pi}T}\rangle = \sum_{\nu\nu'} \int dr r^2 \int dr' r'^2 \hat{\mathcal{A}}_{\nu} |\Phi^{J^{\pi}T}_{\nu r}\rangle \times \mathcal{N}^{-1/2}_{\nu\nu'}(r,r') \frac{\chi^{J^{\pi}T}_{\nu'}(r')}{r'},$$
(1)

with the inter-cluster antisymmetrizer $\hat{\mathcal{A}}_{\nu}$, the center-of-

mass separation $\vec{r}_{A-a,a}$, and binary-cluster channel states

$$\begin{aligned}
|\Phi_{\nu r}^{J^{\pi}T}\rangle &= \left[\left(|A - a \,\alpha_1 I_1^{\pi_1} T_1\rangle \, |a \,\alpha_2 I_2^{\pi_2} T_2\rangle \right)^{(sT)} \\
&\times Y_{\ell} \left(\hat{r}_{A-a,a} \right) \right]^{(J^{\pi}T)} \frac{\delta(r - r_{A-a,a})}{r r_{A-a,a}}.
\end{aligned}$$
(2)

The wave functions $\chi_{\nu}^{J\pi T}(r)$ of the relative inter-cluster motion satisfy the integro-differential coupled-channel equations

$$\sum_{\nu'} \int dr' r'^2 [\mathcal{N}^{-\frac{1}{2}} \mathcal{H} \mathcal{N}^{-\frac{1}{2}}]_{\nu\nu'}(r,r') \frac{\chi_{\nu'}(r')}{r'} = E \frac{\chi_{\nu}(r)}{r} \quad (3)$$

with bound- or scattering-state boundary conditions. The Hamiltonian and norm kernels,

$$\mathcal{H}_{\nu'\nu}^{J^{\pi}T}(r',r) = \left\langle \Phi_{\nu'r'}^{J^{\pi}T} \middle| \hat{\mathcal{A}}_{\nu'} H \hat{\mathcal{A}}_{\nu} \middle| \Phi_{\nu r}^{J^{\pi}T} \right\rangle, \qquad (4)$$

$$\mathcal{N}_{\nu'\nu}^{J^{\pi}T}(r',r) = \left\langle \Phi_{\nu'r'}^{J^{\pi}T} \middle| \hat{\mathcal{A}}_{\nu'} \hat{\mathcal{A}}_{\nu} \middle| \Phi_{\nu r}^{J^{\pi}T} \right\rangle, \qquad (5)$$

contain all the nuclear structure and antisymmetrization properties of the problem. Further relevant details of the NCSM/RGM formalism are given in Ref. [20].

In the present case A is equal to 8, and the projectile is a proton [a=1 in Eq. (2)]. The input into Eq. (3) are: (i) the chiral N³LO NN potential [23], which we soften by a similarity renormalization group (SRG) transformation [24, 25] characterized by an evolution parameter Λ ; (ii) the eigenstates of the target, *i.e.* ⁷Be, calculated within the NCSM. In Fig. 1, we show the energy dependence of the ⁷Be g.s. on the harmonic-oscillator (HO) frequency (a) for the HO basis sizes $N_{\text{max}} = 4$ to 12, with the $12\hbar\Omega$ results obtained using the importancetruncation scheme [26]. The frequency dependence is quite flat and, with the selected NN potential, we reach converge for the g.s. at $N_{\rm max} \approx 12$. The g.s. energy minimum is found at $\hbar\Omega$ =18 MeV and we choose this frequency for all subsequent calculations (including eigenstates and integration kernels). The convergence of the absolute energies of the lowest five ⁷Be states is presented



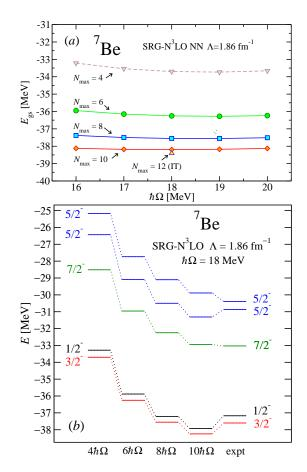


FIG. 1. (Color online) Calculated NCSM ⁷Be eigenenergies using the SRG-N³LO NN potential with $\Lambda = 1.86$ fm⁻¹. Panel (a) shows the dependence of the g.s. energy on the HO frequency for $N_{\text{max}} = 4-12$ (with $N_{\text{max}} = 12$ results obtained within the importance-truncated basis). Absolute energies of the lowest 5 eigenstates for $N_{\text{max}} = 4 - 10$ and $\hbar\Omega = 18$ MeV are compared to experimental values in panel (b).

TABLE I. ⁷Be g.s. energy (in MeV), charge radius (in fm), g.s. quadrupole (in $e \text{ fm}^2$) and magnetic (in μ_N) moments and M1 transition (in μ_N^2) obtained within the NCSM using the SRG-N³LO *NN* potential with $\Lambda = 1.86 \text{ fm}^{-1}$. Experimental values are from Refs. [27, 28].

	$E_{g.s.}$	$r_{ m c}$	Q	μ	$B(M1;\frac{1}{2}^{-}\rightarrow\frac{3}{2}^{-})$
NCSM	-38.46	2.46(2)	-5.39(10)	-1.15	3.14
Expt.	-37.60	2.647(17)	-	-1.3995(5)	3.71(48)

in panel (b) of Fig. 1. Compared to the experimental values, we observe a slight overbinding of the g.s. and an overestimation of the $7/2^-$ and $5/2^-_2$ state excitation energies, but, overall, the agreement is reasonable. In Table I, we compare some of our (IT-)NCSM ⁷Be results based on calculations up to $N_{\rm max}=14$ to experimental values.

Using the five lowest $N_{\text{max}}=10$ eigenstates of ⁷Be, we first solve Eq. (3) with bound-state boundary conditions

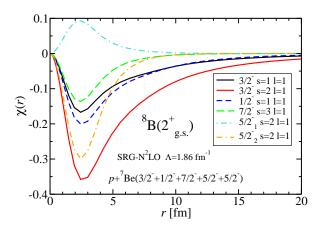


FIG. 2. (Color online) Dominant *P*-wave components of the 2^{+8} B g.s. wave function for $N_{\rm max} = 10$ and $\hbar\Omega = 18$ MeV, using the SRG-N³LO *NN* potential with $\Lambda = 1.86$ fm⁻¹. The NCSM/RGM calculation includes ⁷Be g.s. and $1/2^{-}$, $7/2^{-}$, $5/2^{-}_{1}$ and $5/2^{-}_{2}$ excited states. The calculated s.e. is 136 keV.

to find the g.s. of ⁸B. We note that the same N_{max} (N_{max} +1 for the positive parity states) value is used to expand the localized parts of the integrations kernels (4) and (5). The chosen SRG-N³LO NN potential with $\Lambda = 1.86$ fm^{-1} leads to a single bound state, 2^+ , with separation energy (s.e.) 136 keV, quite close to the experimental 137 keV. For the calculation of the low-energy behavior of the S_{17} S-factor, a correct s.e. is very important. The fact that the experimental s.e. of ⁸B can be found using the SRG potential with a Λ from a "natural" range, i.e. $\approx 1.8 - 2.1 \text{ fm}^{-1}$, is reassuring. In Fig. 2, we plot the most significant components of the radial wave functions $\chi(r)$ for the 2⁺ g.s. of ⁸B. The dominant component is clearly the channel-spin s=2 *P*-wave of the ⁷Be(g.s.)-*p* that extends to a distance far beyond the plotted range. Remarkably, we notice a substantial contribution from the ${}^{7}\text{Be}(5/2_{2}^{-})$ -p P-wave. Clearly, for a realistic description of the ⁸B g.s., this state must be taken into account. The influence of still higher ⁷Be resonances on the Sfactor results will be discussed at the end of this Letter.

Next, we solve the same NCSM/RGM equations (3) with scattering-state boundary conditions for a chosen range of energies and obtain scattering wave functions and the scattering matrix. The resulting phase shifts and cross sections are displayed in Fig. 3. All energies are in the center of mass (c.m.). We find several *P*-wave resonances in the considered energy range. The first 1^+ resonance, manifested in both the elastic and inelastic cross sections, corresponds to the experimental $^{8}B 1^{+}$ state at $E_x=0.77 \text{ MeV} (0.63 \text{ MeV} above the p-^7Be threshold) [29].$ The 3^+ resonance, responsible for the peak in the elastic cross section, corresponds to the experimental ${}^{8}B 3^{+}$ state at $E_x=2.32$ MeV. However, we also find a low-lying 0^+ and additional 1^+ and 2^+ resonances that can be distinguished in the inelastic cross section. In particular, the s=1 P-wave 2^+ resonance is clearly visible. There is also

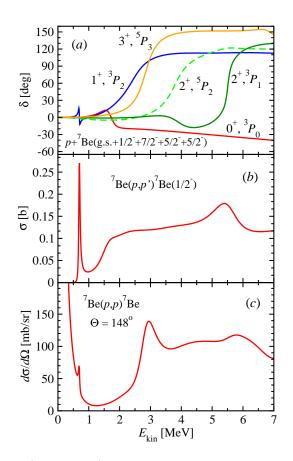


FIG. 3. (Color online) Selected *P*-wave diagonal phase shifts of p-⁷Be elastic scattering (*a*), inelastic ⁷Be(p,p')⁷Be($1/2^{-}$) cross section (*b*) and elastic ⁷Be(p,p)⁷Be differential cross section at $\Theta_{c.m.} = 148^{\circ}$ (*c*). Calculations as described in Fig. 2.

an s=2 *P*-wave 2^+ resonance with some impact on the elastic cross section. These resonances are not included in the current A=8 evaluation [29]. We note, however, that the authors of the recent Ref. [30] do claim observation of low-lying 0^+ and 2^+ resonances based on an R-matrix analysis of their p-⁷Be scattering experiment. Their suggested 0^+ resonance at 1.9 MeV is quite close to the calculated 0^+ energy of the present work.

With the resulting bound- and scattering-state wave functions that are properly orthonormalized and antisymmetrized (1), we calculate the ${}^{7}\text{Be}(p,\gamma){}^{8}\text{B}$ radiative capture using a one-body E1 transition operator. The resulting S_{17} factor is compared to several experimental data sets in panel (a) of Fig. 4. In the data, one can see also the contribution from the 1⁺ resonance due to the M1 capture. Our calculated S-factor is somewhat lower than the recent Junghans data [5] but the shape reproduces closely the trend of the GSI data [8] and is quite similar to that obtained within the microscopic cluster model [15] used in the most recent S_{17} evaluation [2]. The contributions from the initial 1⁻, 2⁻ and 3⁻ partial waves are shown in panel (b) of Fig. 4. Our calculated $S_{17}(0)\approx 19.4$ eV b is on the lower side, but consistent with

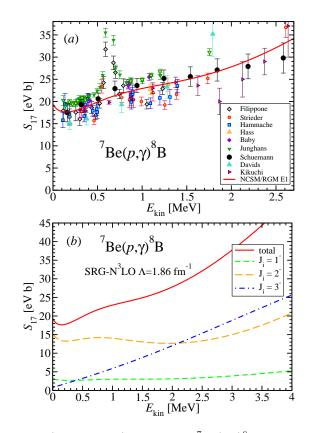


FIG. 4. (Color online) Calculated ${}^{7}\text{Be}(p,\gamma){}^{8}\text{B}$ S-factor as function of the energy in the c.m. compared to data (a). Only E1 transitions were considered. Initial-state partial wave contributions are shown in panel (b). Calculation as in Fig. 2.

the latest evaluation $20.8 \pm 0.7(\text{expt}) \pm 1.4(\text{theory}) \text{ eV b}$.

We studied the convergence of the ⁷Be NCSM calculations in Fig. 1. To verify the behavior of our S-factor with respect to HO basis size and number of included ⁷Be eigenstates, we performed additional calculations as summarized in Fig. 5. To study the dependence on the HO basis size, shown up to $N_{\text{max}}=12$ in panel (b), we use the importance truncation scheme and, due to computational limitations, we include only the three lowest eigenstates of ⁷Be. The $N_{\rm max}$ =10 and 12 S-factors are very close. In panel (a), we present results with up to 8 ⁷Be eigenstates obtained in a $N_{\rm max}$ =8 basis. Calculations with more than 5 eigenstates are presently out of reach for larger $N_{\rm max}$ values. We can see a significant impact of the $5/2^-$ states (with only three ⁷Be states, ⁸B is unbound in this case). Among the others only the 8th state, $7/2_2^-$, contributes somewhat to the s.e. and flattens the S-factor at higher energies. We note that we selected different SRG-N³LO NN potentials with the aim to match closely the experimental s.e. in each of the largest calculation. From these results we conclude that the use of the $N_{\text{max}}=10$ space is justified and a limitation to the five lowest ⁷Be eigenstates is quite reasonable (or that the $N_{\text{max}}=8$ space is insufficient and a limitation to just 3 states is unrealistic). Also, based on these results

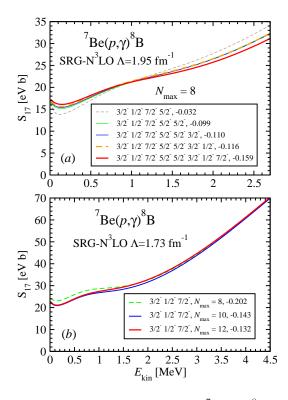


FIG. 5. (Color online) Convergence of the ${}^{7}\text{Be}(p,\gamma){}^{8}\text{B}$ S-factor with the number of ${}^{7}\text{Be}$ eigenstates (*a*) and the size of the HO basis used to expand the ${}^{7}\text{Be}$ eigenstates and localized parts of the integration kernels (*b*). The number of eigenstates and the calculated separation energy in each case is shown in the legend. HO frequencies of $\hbar\Omega = 19$ MeV (*a*) and 17 MeV (*b*) corresponding to the respective minima of ${}^{7}\text{Be}$ g.s. were used.

we estimate the uncertainty of our calculated $S_{17}(0)$ to be ± 0.7 eV b.

In conclusion, we performed parameter-free *ab initio* many-body calculations of the ${}^{7}\text{Be}(p,\gamma){}^{8}\text{B}$ radiative capture that predict simultaneously both the normalization and the shape of the S-factor. Our S-factor result at zero energy, $S_{17}(0)=19.4(7)$ eV b, is on the lower side of, but consistent with, the latest evaluation, and its shape follows closely the data from Ref. [8]. Our calculations can be further improved by including effects of additional higher-lying ⁷Be resonances. This can be best done by coupling the NCSM/RGM binary-cluster basis with the NCSM calculations for ⁸B as outlined in Ref. [31]. The inclusion of three-nucleon interactions, both chiral and SRG-induced [32], is also desirable. Efforts in these directions are under way.

Computing support for this work came from the LLNL Institutional Computing Grand Challenge program and the Jülich Supercomputing Centre. Prepared in part by LLNL under Contract DE-AC52-07NA27344. Support from the NSERC grant No. 401945-2011, from the UNEDF SCIDAC DOE Grant DE-FC02-07ER41457, the Deutsche Forschungsgemeinschaft through contract SFB 634, and the Helmholtz International Center for FAIR (HIC for FAIR) is acknowledged.

- SNO Collaboration, S. N. Ahmed *et al.*, Phys. Rev. Lett. 92, 181301 (2004).
- [2] E. G. Adelberger *et al.*, Rev. Mod. Phys. **83**, 195 (2011);
 Rev. Mod. Phys. **70**, 1265 (1998).
- [3] B. W. Filippone, A. J. Elwyn, C. N. Davids, and D. D. Koetke, Phys. Rev. Lett 50, 412 (1983); Phys. Rev. C 28, 2222 (1983).
- [4] L.T. Baby *et al.*, Phys. Rev. Lett. **90**, 022501 (2003).
- [5] A. R. Junghans et al., Phys. Rev. C 68, 065803 (2003).
- [6] G. Baur, C. A. Bertulani and H. Rebel, Nucl. Phys. A458, 188 (1986).
- [7] N. Iwasa *et al.*, Phys. Rev. Lett. **83**, 2910 (1999); B. Davids *et al.*, Phys. Rev. Lett. **86**, 2750 (2001).
- [8] F. Schümann *et al.*, Phys. Rev. C **73**,015806 (2006);
 Phys. Rev. Lett. **90**, 232501 (2003).
- [9] F. C. Barker, Nucl. Phys. A588, 693 (1995).
- [10] R. G. H. Robertson, Phys. Rev. C 7, 543 (1973).
- [11] S. Typel, H. H. Wolter, and G. Baur, Nucl. Phys. A613, 147 (1997).
- [12] B. Davids and S. Typel, Phys. Rev. C 68, 045802 (2003).
- [13] P. Descouvemont and D. Baye, Nucl. Phys. A567, 341 (1994).
- [14] A. Csótó, K. Langanke, S. E. Koonin, and T. D. Shoppa, Phys. Rev. C 52, 1130 (1995).
- [15] P. Descouvemont, Phys. Rev. C 70, 065802 (2004).
- [16] P. Navratil, C. A. Bertulani and E. Caurier, Phys. Lett B 634, 191 (2006); Phys. Rev. C 73, 065801 (2006).
- [17] P. Navrátil, J. P. Vary, and B. R. Barrett, Phys. Rev. Lett. 84, 5728 (2000); Phys. Rev. C 62, 054311 (2000).
- [18] K. Wildermuth and Y. C. Tang, A unified theory of the nucleus, (Vieweg, Braunschweig, 1977).
- [19] Y. C. Tang, M. LeMere and D. R. Thompson, Phys. Rep. 47, 167 (1978).
- [20] S. Quaglioni and P. Navrátil, Phys. Rev. Lett. 101, 092501 (2008); Phys. Rev. C 79, 044606 (2009).
- [21] P. Navrátil, R. Roth and S. Quaglioni, Phys. Rev. C 82, 034609 (2010).
- [22] P. Navrátil and S. Quaglioni, Phys. Rev. C 83, 044609 (2011).
- [23] D. R. Entem and R. Machleidt, Phys. Rev. C 68, 041001(R) (2003).
- [24] S. K. Bogner, R. J. Furnstahl and R. J. Perry, Phys. Rev. C 75, 061001 (2007).
- [25] R. Roth, S. Reinhardt and H. Hergert, Phys. Rev. C 77, 064003 (2008); R. Roth, T. Neff, and H. Feldmeier, Prog. Part. Nucl. Phys. 65, 50 (2010).
- [26] R. Roth and P. Navrátil, Phys. Rev. Lett. 99, 092501 (2007); R. Roth, Phys. Rev. C 79, 064324 (2009).
- [27] D. R. Tilley et al., Nucl. Phys. A 708, 3 (2002).
- [28] W. Nörtershäuser *et al.*, Phys. Rev. Lett. **102**, 062503 (2009).
- [29] D. R. Tilley et al., Nuclear Physics A 745, 155 (2004).
- [30] J. P. Mitchell et al., Phys. Rev. C 82, 011601(R) (2010).
- [31] P. Navratil, S. Quaglioni, I. Stetcu and B. R. Barrett, J. Phys. G: Nucl. Part. Phys. 36, 083101 (2009).
- [32] E. D. Jurgenson, P. Navratil, and R. J. Furnstahl, Phys. Rev. Lett. **103**, 082501 (2009).