1 Electric field variability and classifications of Titan's magnetoplasma

2 environment

- 4 C.S. Arridge^{1,2}, N. Achilleos^{3,2}, P. Guio^{3,2}
- 5 1. Mullard Space Science Laboratory, University College London, Dorking, RH5 6NT, UK.
- 6 2. The Centre for Planetary Sciences at UCL/Birkbeck, Gower Street, London, WC1E 6BT,
 7 UK.
- 8 3. Department of Physics and Astronomy, University College London, Gower Street,9 London, WC1E 6BT.
- 10

3

- 11 Running Title: Convection electric field upstream of Titan
- 12
- 13 Keywords: Magnetosphere interactions with satellites and rings; Planetary magnetospheres;
- 14 Electric fields
- 15

15 Abstract

16 The atmosphere of Saturn's largest moon Titan is driven by photochemistry, charged particle 17 precipitation from Saturn's upstream magnetosphere, and presumably by the diffusion of the 18 magnetospheric field into the outer ionosphere, amongst other processes. Ion pickup, 19 controlled by the upstream convection electric field, plays a role in the loss of this 20 atmosphere. The interaction of Titan with Saturn's magnetosphere results in the formation of 21 a flow-induced magnetosphere. The upstream magnetoplasma environment of Titan is a 22 complex and highly variable system and significant quasi-periodic modulations of the plasma 23 in this region of Saturn's magnetosphere have been reported. In this paper we quantitatively 24 investigate the effect of these quasi-periodic modulations on the convection electric field at 25 Titan. We show that the electric field can be significantly perturbed away from the nominal 26 radial orientation inferred from Voyager 1 observations, and demonstrate that upstream 27 categorisation schemes must be used with care when undertaking quantitative studies of 28 Titan's magnetospheric interaction, particularly where assumptions regarding the orientation 29 of the convection electric field are made.

- 30
- 31

32 1. Introduction

33 Titan is Saturn's largest moon and the only moon in the solar system known to have a thick 34 atmosphere with an extended exosphere. The formation of Titan's flow-induced 35 magnetosphere is the only known case in the solar system where an essentially 36 unmagnetised body with a thick atmosphere interacts with a magnetospheric plasma. The 37 atmosphere is driven by photochemistry, by charged particle precipitation from the upstream 38 magnetosphere, and presumably by the diffusion of the magnetospheric field into the outer 39 ionosphere. The development of accurate models of the dynamical structure, chemistry, 40 formation and mass loss of Titan's atmosphere rely on an accurate knowledge and 41 characterisation of the local magnetoplasma environment, in order to constrain external 42 sources of energy for the system. See Arridge et al. (submitted manuscruipt, 2011a) for a 43 review of Titan's upstream plasma environment.

44

45 The upstream magnetoplasma environment of Titan is a complex and highly variable system 46 and is modulated by internal magnetospheric effects, including apparent longitudinal 47 asymmetries, and external forcing by the solar wind. At Titan's orbital distance (semi-major 48 axis = 1.22×10^{6} km=20.27 R_s where 1 R_s=60268 km) the observed magnetic field can 49 become radially stretched at locations just outside Saturn's magnetodisc current sheet, itself a 50 principal external field source (Arridge et al., 2008c). Vertical motions of this magnetodisc 51 (Arridge et al., 2008a; Bertucci et al., 2009; Simon et al., 2010a) can place Titan alternately 52 inside this current sheet or in the lobe-type regions adjacent to the sheet, which are relatively 53 devoid of plasma. The plasma is centrifugally confined in this magnetodisc whereas the 54 energetic particles are more free to extend to higher latitudes (e.g., Achilleos et al., 2010;

55 Sergis et al., in press). A number of authors have attempted to classify the upstream 56 environment of Titan (Rymer et al., 2009; Simon et al., 2010a; Garnier et al., 2010) using a 57 variety of criteria to produce categories such as "plasma sheet" or "current sheet" or "lobe". 58 The classifications have proven to be useful in understanding flyby-to-flyby variability of 59 Titan's atmosphere (e.g., Westlake et al., 2011). However, such classifications necessarily 60 produce a relatively coarse description of the upstream environment, which does not reduce 61 their value but emphasises that care must be applied in their use, especially for quantitative 62 studies.

63

64 Two examples highlight the need for caution. Firstly, energetic neutral atom (ENA) 65 observations can be used to perform remote sensing of Titan's electromagnetic field 66 environment. However, the models used to interpret these observations show that the 67 morphology of the ENA fluxes are highly sensitive to the electric and magnetic field 68 environment of Titan (e.g. Wulms et al. 2010). Hence, making an assumption regarding the 69 electric field orientation and its stationarity based on a categorisation might introduce errors 70 into the interpretation of the ENA observations. As a second example, let us consider the 71 motion of pickup ions produced from Titan's exosphere. Under a "nominal" radial convection 72 electric field orientation pickup ions will be directed away (towards) Titan on the anti-73 Saturnward (Saturnward) side. However, when the electric field is oriented north-south pickup 74 ion trajectories are in the plane formed by Titan's spin axis and the upstream plasma flow 75 direction. This not only changes the region of velocity space one should search for pickup 76 ions but also can change the location in Titan's atmosphere where pickup ions are deposited 77 thus changing the location of sputtering and heating processes in the thermosphere (e.g. 78 Sittler et al., 2009; Johnson et al., 2009; and references therein). If the electric field magnitude 79 were also to change then this might also increase the magnitude of any atmospheric loss due 80 to pickup.

81

82 During the Voyager 1 flyby of Titan the convection electric field was thought to be directed 83 radially away from Saturn because the plasma flows azimuthally past Titan and the 84 background magnetic field was orientated north-south. Cassini studies of the regions 85 upstream of Titan have shown that the magnetic field there is very frequently in a radial 86 orientation (Arridge et al., 2008c; Bertucci et al., 2009; Simon et al., 2010a). It can also be 87 highly variable, changing from a north-south orientation to a radial orientation over timescales 88 of less than one hour (Arridge et al., 2008a; Simon et al., 2010b). These sudden variations in 89 the orientation of the magnetic field can produce significant and rapid rotations in the 90 orientation of the convection electric field in Titan's rest frame.

91

92 In this letter we explore the effect of such variability in the upstream magnetic field and 93 quantify the associated variability in the convection electric field. We refer these results to 94 previously established classification schemes and show that classifying Titan's upstream environment as "current-sheet" does not guarantee a particular orientation of the electric field.
These results are therefore of relevance in trying to understand the dynamics and evolution of
Titan's atmosphere (e.g., Johnson et al., 2009; Sittler et al., 2009) and for interpreting
spacecraft data near Titan (e.g., Simon et al., 2007).

- 99
- 100

101 2. Modelling variations in the convection electric field

102 We consider the time-dependent variations of the convective electric field **E** in Titan's rest 103 frame. We work throughout in cylindrical coordinates aligned with the current/plasma sheet 104 but assume that the sheet is minimally distorted during its flapping motion such that the unit 105 vectors may be defined as follows: \mathbf{e}_{ρ} is nearly radially outward from Saturn and lies precisely

106 in the plane of the moving plasma sheet, \mathbf{e}_z is nearly parallel to Saturn's spin axis and 107 orthogonal to the plane of the sheet, and \mathbf{e}_{ϕ} is parallel to the corotation direction. In this frame 108 the z coordinate of Titan may vary considerably as the current/plasma sheet oscillates about 109 the kronographic equator.

110

Starting with the definition of E and assuming zero radial flow for the magnetospheric plasma
one finds the following components of the electric field as measured in the rest frame of Titan:

- 113
- 114

$$E_{\rho} = u_z B_{\varphi} - u_{\varphi} B_z \qquad E_{\varphi} = -u_z B_{\rho} \qquad E_z = u_{\varphi} B_{\rho} \tag{1}$$

115

In this expression (E₀, E₀, E_z) and (B₀, B₀, B_z) are the electric and magnetic field 116 117 components in cylindrical coordinates. The azimuthal component of the plasma velocity, u_{ω} is 118 measured in Titan's reference frame (the plasma speed less Titan's orbital speed of ~5.6 km 119 s⁻¹) and u_z is the axial (north-south) speed of the plasma/current sheet. Therefore we recover 120 the pre-Cassini radial electric field (E $_{\rho}$ = -u $_{\oplus}B_z)$ with a modification introduced by vertical 121 plasma flow in the presence of an azimuthal field component, this vertical plasma flow also 122 introduces an azimuthal electric field when combined with a radial field. The azimuthal plasma 123 flow and radial field then combine to produce the axial electric field. The presence of a radial 124 component in the magnetic field essentially produces a convection electric field which is non-125 radial – a stronger ${\rm B}_\rho$ and more rapid azimuthal plasma flow produces a larger axial electric

- 126 field, and a strong B_0 and more rapid axial flow produces a larger azimuthal electric field.
- 127

128 One can now ask what the total time derivative of **E** is at Titan as a result of the motion of the 129 plasma sheet and how it might change with the controlling parameters in Saturn's 130 magnetosphere. Figure 1 Illustrates the theoretical setup with three configurations. Consider 131 the plasma and current sheet to be in almost constant axial motion at a speed u_z . Because

132 the plane of Titan's orbit is close to Saturn's equatorial plane Titan will appear to move with 133 respect to an observer in the co-moving frame of the plasma sheet. At any given time, Titan 134 may be located at some particular position with respect to this current sheet; it may be located 135 above, in, or below the centre-plane of the sheet. To determine the time derivative of the 136 electric field in Titan's rest frame we need to evaluate the total derivative $DE/dt=\partial E/\partial t-u_z dE/dz$ 137 where the negative sign has been introduced to account for the fact that when the plasma 138 sheet is moving up with u₂>0 Titan is actually moving down through the plasma sheet. We 139 assume that the electric field at a fixed point in the sheet to be constant hence $\partial E/\partial t=0$ and 140 the total derivative then reduces to the convective derivative associated with the relative 141 motion of the plasma sheet and satellite.

142

143 We write the total derivative $DE/Dt=-u_z dE/dz$ and replace the spatial derivative of the 144 azimuthal plasma speed with $(\partial u_{\varphi}/\partial L)(\partial L/\partial z)$ as the product of the equatorial velocity shear of 145 the azimuthal plasma flow, and the stretching of the magnetic field (a more highly stretched 146 field will result in a larger derivative $\partial L/\partial z$) where L is the L-shell of the magnetic field line 147 (defined here as the equatorial radial distance where the magnetic field line crosses the 148 equator). Here we use Ferraro's isorotation theorem (Ferraro, 1937) to write $u_{\omega}=u_{\omega}(L)$ where 149 $L=L(\rho,z)$ implying that the plasma on a given field line moves at the same azimuthal velocity. 150 Note that $\partial u_z/\partial z$ is set to zero implying that the axial speed of the plasma sheet does not 151 change across the height of the plasma sheet. Applying this formalism and using these 152 assumptions we find:

153

$$\frac{DE_{\rho}}{Dt} = u_{z} \left[B_{z} \frac{\partial u_{\phi}}{\partial L} \frac{\partial L}{\partial z} + u_{\phi} \frac{\partial B_{z}}{\partial z} - u_{z} \frac{\partial B_{\phi}}{\partial z} \right]$$

$$\frac{DE_{\phi}}{Dt} = u_{z}^{2} \frac{\partial B_{\rho}}{\partial z}$$

$$\frac{DE_{z}}{Dt} = -u_{z} \left[B_{\rho} \frac{\partial u_{\phi}}{\partial L} \frac{\partial L}{\partial z} + u_{\phi} \frac{\partial B_{\rho}}{\partial z} \right]$$
(2)

154

155

156 Hence we can see that there is a strong dependence of the time derivative of the convection 157 electric field on how quickly the azimuthal velocity varies with L (velocity shear, $\partial u_{\varphi}/\partial L$), how 158 stretched the field is $(\partial L/\partial z)$ and of course how rapidly the plasma sheet is moving in the axial 159 direction (u_z) . There is also a dependence on the vertical acceleration of the plasma sheet. 160 Hence in a highly stretched magnetodisc with a large velocity shear and intense flapping one 161 can expect rapid changes in the convection electric field strength and direction. We show the 162 azimuthal component for completeness and do not discuss it further since not only is E_{ω} the 163 smallest electric field component but its derivative is also the smallest. All of these quantities 164 must be evaluated at the coordinates (Q, Q, z) of Titan in the plasma sheet coordinate frame.

165

166 To estimate the magnitudes of such temporal modulation of the convection electric field we 167 have used a self-consistent Euler potential model of Saturn's magnetospheric plasma and 168 current sheet (Achilleos et al. 2010). Because this Euler potential model does not contain 169 azimuthal fields we have assumed that B_{ϕ} =-0.5B_p but the exact value of this proportionality 170 does not significantly affect our conclusions. This estimate is obtained from the sweepback 171 angles in Bertucci et al. (2009) and Fig 1. of Arridge et al. (2008a). We couple this with an 172 empirical structural model for the flapping of Saturn's plasma and current sheet (Arridge et al., 173 submitted manuscript, 2011b).

174

175
$$z_{CS}(t,\varphi,\rho) = \left[\rho - r_H \tanh\left(\frac{\rho}{r_H}\right)\right] \tan\theta_{SUN} + \left(\rho - \rho_0\right) \tan\theta_{TILT} \cos\Psi_{PS}(t,\varphi,\rho)$$
(3)

176

177 This "wavy magnetodisc" model (3) gives the vertical position of the plasma sheet as a 178 function of time and radial distance, from which u_z can be easily computed. In this expression, 179 r_H , θ_{SUN} , ρ_0 , and θ_{TILT} are constants which are obtained by fitting the model to data, and Ψ_{PS} is 180 a phase function which is a function of time (varying between 0 and 2π over one 181 "magnetospheric period", equal to $2\pi/\Omega$), local time ϕ , time t, and radial distance ρ .

182

Because this is time-dependent it can be differentiated to give the vertical speed u_z of the plasma sheet (4) required to calculate (2). In this derivative the "DC" warping term (Arridge et al.,2008b) from (3) is a constant and becomes zero. The maximum speed of this current sheet is obtained when Ψ_{PS} =90° and maximum acceleration when Ψ_{PS} =0°. We use values of ρ_0 =12 R_S and θ_{TILT} =12° as obtained by Arridge et al. (submitted manuscript, 2011b). Using these values at Titan's orbital distance we find $u_z(\Psi_{PS}$ =90°)=17 km s⁻¹. In this expression, Ω =d Ψ_{PS} /dt is the angular frequency of Saturn's global magnetospheric oscillations.

(4)

 $u_{I}(t,\varphi,\rho) = -(\rho - \rho_{0})\Omega \tan \theta_{TILT} \sin \Psi_{PS}(t,\varphi,\rho)$

190

191

- 192
- 193

194 3. Results

195 In figure 2 we present the magnetic field profile through the current sheet from the Euler 196 potential model and the calculated convection electric fields. As expected from (1) only the 197 radial and azimuthal electric field components exhibit any dependence on the speed of the 198 sheet, between maximum and zero speed cases, due to the presence of u_z in these 199 expressions. In each case the effect is fairly modest between the static and moving current 190 sheet cases. Note that these have been plotted for the current sheet moving down over the 191 spacecraft $u_z < 0$. For positive current sheet speeds the azimuthal and radial components are

- 202 reflected about the x axis. This is because the equations for ${\sf E}_\rho$ and ${\sf E}_\phi$ are modulated by ${\sf u}_z$
- 203
- and swap sign when the plasma sheet is moving in a different direction.
- 204

The location of the current sheet/lobe boundary has been estimated from the criteria of Simon et al. (2010a) where the current sheet is defined as B_{ρ} <=0.6B. To calculate **B** we have ignored the artificial B_{ϕ} introduced to solve equations (1) and (2) as this was not calculated self-consistently; doing so results in an artificially large estimate of the current sheet thickness. At the centre of the sheet the radial component dominates whereas at the sheet/lobe boundary (indicated by the vertical dotted lines) the radial and axial electric field components are roughly equal in magnitude, and in the lobes the axial component dominates.

212

In figure 3 the derivatives given by equations (2) are plotted. Because the derivatives are zero when the current sheet is static we plot the case for the sheet moving down over the spacecraft (u_z <0, solid line) and moving up over the spacecraft (u_z >0, dashed line). The curve for DE_p/Dt is not precisely reflected about the x axis because of the u_z^2 term in (2). We exclusively consider the u_z <0 case (solid line) considering the consequences for Titan moving

- 218 up through the sheet (also see figure 1c).
- 219

220 At the centre of the current sheet near z=0 the electric field is radial and the largest derivative 221 is DE_z/dt consistent with $E_z>0$ above the equator and $E_z<0$ below the equator (odd-222 symmetry). In the lobes outside of the vertical dotted lines (from the criteria of Simon et al. 223 (2010a)) the electric field derivatives are of a similar magnitude and are approximately 0.1 mV 224 m⁻¹ hour⁻¹. This is a substantial fraction of the magnitude of the convection electric field 225 showing that large rapid changes in E occur over hour-long timescales. It is interesting to note 226 that within the current sheet E_z changes rapidly, reaching a significant fraction of its lobe field 227 value within the current sheet (see figure 2), whereas the largest changes in E_{ρ} are found 228 near the lobe. Consequently for a spacecraft located in the current sheet with the plasma 229 sheet moving rapidly over the spacecraft, large changes in E_z and rotations of up to 45° in the 230 orientation of E will be found before the spacecraft has entered the lobe. This has important 231 consequences for the classification of Titan's upstream environment where although the 232 upstream environment may be jointly classified as current sheet (e.g., Simon et al. 2010a) 233 and plasma sheet (e.g., Rymer et al. 2009), which might lead to assumptions regarding the 234 orientation of the convection electric field, the orientation of this field may be highly non-235 stationary. In such circumstances the use of these criteria may affect studies which make 236 assumptions about the orientation and magnitude of E, for example the interpretation of ENA 237 observations (e.g., Wulms et al. 2010), pickup ion trajectories and subsequent ionospheric 238 heating and loss (e.g. Sittler et al., 2009; Johnson et al. 2009; and references therein), and 239 modelling of the orientation of the induced magnetotail, and modelling ionospheric currents, 240 ionospheric heating and the thermosphere (e.g., Cravens et al. 2009; Ågren et al. 2010).

241

242 The total time derivative of E_{τ} is completely dominated by the second term on the right-hand-243 side, $u_{\omega}\partial B_{0}/\partial z$, due to the rapid azimuthal plasma speed and the large vertical gradients in the 244 radial field produced by the current sheet. The shear in the azimuthal plasma velocity (∂u_{ω} 245 /dL) was found to be fairly small thus contributing to the small magnitude of the first term. 246 Similarly the total time derivative of the E_{o} is dominated by the $u_{o}\partial B_{z}/\partial z$ term even though the 247 vertical gradients in B_z are relatively small. The next important term is the $u_z \partial B_{m} / \partial z$ term and is 248 smaller than the $u_{\varphi}\partial B_z/\partial z$ term because the axial speed of the plasma sheet is much smaller 249 than the azimuthal convection speed of Saturn's magnetospheric plasma (17 km s⁻¹ Vs. ~120 250 km s⁻¹) and the radial component of the magnetic field is larger than the azimuthal 251 component.

- 252
- 253

254 4. Conclusions

255 In this paper we have theoretically examined the effects of magnetodisc flapping on the 256 convection electric field at Titan. We have found that even when classification schemes place 257 Cassini in the current sheet near a Titan flyby, which might indicate a radial electric field, 258 there may in fact be an equally important north-south component. Users of classification 259 schemes must be aware that such modulations might not be captured by these schemes. 260 However, it is important to note that this does not devalue methods for classifying Titan's 261 plasma environment but does highlight the need for caution in their use, particularly for 262 quantitative studies.

263

264 The picture of a quasi-static upstream environment where either the spacecraft is in a 265 constant homogeneous lobe or current sheet field configuration does not appear to be valid in 266 the Cassini era (e.g., Arridge et al., 2008b, 2008c; Bertucci et al., 2009; Simon et al., 267 2010a,2010b; Arridge et al., submitted manuscript, 2011b), possibly as a result of seasonal 268 forcing on Saturn's magnetosphere or particular magnetospheric conditions encountered by 269 Voyager 1. The picture now emerging from various studies is that of a current and plasma 270 sheet in constant motion, with both long (near the planetary rotation period) and short period 271 (due to magnetospheric dynamics driven by internal processes and solar wind variability) 272 motions. This study identifies and classifies the different sources and controlling parameters 273 for the dynamics and variability of the convective electric field.

- 274
- Further work is required to address the consequences of such rapid changes in the electricfield on Titan's induced magnetosphere, ionosphere and atmosphere.
- 277
- 278
- 279

280 Acknowledgements

CSA thanks Nick Sergis and the referee for useful comments on the manuscript. CSA was in this work by a Science and Technology Facilities Council Postdoctoral fellowship (under grant ST/G007462/1), the Europlanet RI project (under grant number 228319), and the International Space Science Institute. CSA thanks staff at the International Space Science Institute for their hospitality during a meeting where this work was first presented. We thank the many individuals at JPL, NASA, ESA and numerous PI and Co-I institutions who have contributed to making the Cassini project an outstanding success.

- 288
- 289
- 290

291 References

292

N. Achilleos, P. Guio, C.S. Arridge, A model of force balance in Saturn's magnetodisc,
 MNRAS, 401(4), 2349-2371, doi:10.1111/j.1365-2966.2009.15865.x (2010).

295

K. Ågren, D.J. Andrews, S.C. Buchert, A.J. Coates, S.W.H. Cowley, M.K. Dougherty, N.J.T.
Edberg, P. Garnier, G.R. Lewis, R. Modolo, H. Opgenoorth, G. Provan, L. Rosenqvist, D.L.
Talboys, J.-E. Wahlund, and A. Wellbrock, Detection of currents and associated electric
fields in Titan's ionosphere from Cassini data, J. Geophys. Res., 116, A04313,
doi:10.1029/2010JA016100 (2011).

301

302 C.S. Arridge, N. André, N. Achilleos, K.K. Khurana, C.L. Bertucci, L.K. Gilbert, G.R. Lewis,
303 A.J. Coates and M.K. Dougherty, Thermal electron periodicities at 20 R_s in Saturn's
304 magnetosphere, Geophys. Res. Lett., 35, L15107, doi:10.1029/2008GL034132 (2008a).

305

C.S. Arridge, K.K. Khurana, C.T. Russell, D.J. Southwood, N. Achilleos, M.K. Dougherty, A.J.
Coates and H.K. Leinweber, Warping of Saturn's magnetospheric and magnetotail current
sheets, J. Geophys. Res., 113, A08217, doi:10.1029/2007JA012963 (2008b).

309

C.S. Arridge, C. T. Russell, K. K. Khurana, N. Achilleos, S. W. H. Cowley, M. K. Dougherty, D.
J. Southwood, E. J. Bunce, Saturn's magnetodisc current sheet. J. Geophys. Res. 113,
A04214, doi:10.1029/2007JA012540 (2008c).

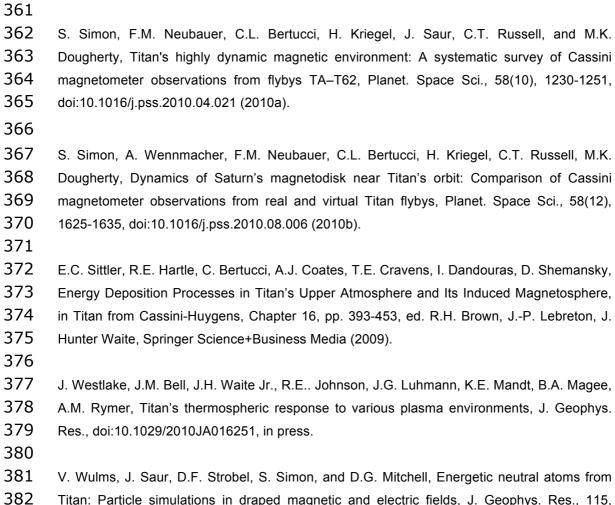
313

C.S. Arridge, N. André, C.L. Bertucci, P. Garnier, C.M. Jackman, Z. Nemeth, A.M. Rymer, N.
Sergis, K. Szego, Upstream of Saturn and Titan, manuscript submitted to Space Sci. Rev.,
2011a.

317

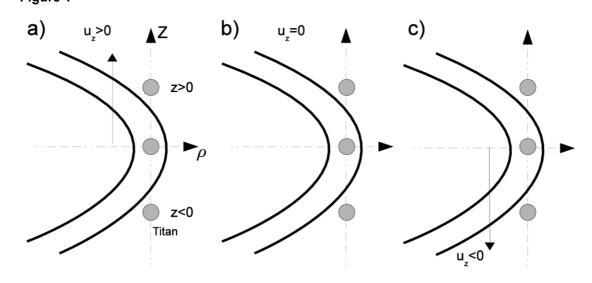
C.S. Arridge, N. André, K.K. Khurana, C.T. Russell, S.W.H. Cowley, G. Provan, D.J.
Andrews, C.M. Jackman, A.J. Coates, E.C. Sittler, M.K. Dougherty, D.T. Young, Periodic
motion of Saturn's nightside plasma sheet, manuscript submitted to J. Geophys. Res., 2011b.

321 322 C. Bertucci, F.M. Neubauer, K. Szego, J.-E. Wahlund, A.J. Coates, M.K. Dougherty, D.T. 323 Young, W.S. Kurth, Structure of Titan's mid-range magnetic tail: Cassini magnetometer 324 Lett., observations during the Т9 flyby, Geophys. Res. 34, L24S02, 325 doi:10.1029/2007GL030865 (2007). 326 327 C. Bertucci, B. Sinclair, N. Achilleos, P. Hunt, M.K. Dougherty, C.S. Arridge (2009), The 328 variability of Titan's magnetic environment, Planet. Space Sci. 57(14-15), 1813-1820, 329 doi:10.1016/j.pss.2009.02.009 (2009). 330 331 T.E. Cravens, R.V. Yelle, J.-E. Wahlund, D.E. Shemansky and A.F. Nagy, Composition and 332 Structure of the lonosphere and Thermosphere, in Titan from Cassini-Huygens, Chapter 11, 333 pp. 259-295, ed. R.H. Brown, J.-P. Lebreton, J. Hunter Waite, Springer Science+Business 334 Media (2009). 335 336 V.C. Ferraro, The non-uniform rotation of the Sun and its magnetic field, MNRAS, 97, 458 337 (1937). 338 339 P. Garnier, I. Dandouras, D. Toublanc, E.C. Roelof, P.C. Brandt, D.G. Mitchell, S.M. Krimigis, 340 N. Krupp, D.C. Hamilton, J.-E. Wahlund, Statistical analysis of the energetic ion and ENA 341 Titan environment, Space Sci., data for the Planet. 58(14-15), 1811-1822, 342 doi:10.1016/j.pss.2010.08.009 (2010). 343 344 R.E. Johnson, O.J. Tucker, M. Michael, E.C. Sittler, H.T. Smith, D.T. Young, J.H. Waite, Mass 345 Loss Processes in Titan's Upper Atmosphere, in Titan from Cassini-Huygens, Chapter 15, pp. 346 373-392, ed. R.H. Brown, J.-P. Lebreton, J. Hunter Waite, Springer Science+Business Media 347 (2009). 348 349 A.M. Rymer, H.T. Smith, A. Wellbrock, A.J. Coates, D.T. Young, Discrete classification and 350 electron energy spectra of Titan's varied magnetospheric environment, Geophys. Res. Lett. 351 36, L15109, doi:10.1029/2009GL039427 (2009). 352 353 N. Sergis, C.S. Arridge, S.M. Krimigis, D.G. Mitchell, A.M. Rymer, D.C. Hamilton, N. Krupp, 354 M.K. Dougherty, A.J. Coates, Dynamics and seasonal variations in Saturn's magnetospheric 355 plasma sheet, as measured by Cassini, J. Geophys. Res., doi:10.1029/2010JA016180, in 356 press. 357 358 S. Simon, A. Boesswetter, T. Bagdonat, U. Motschmann, J. Schuele, Three-dimensional 359 multispecies hybrid simulation of Titan's highly variable plasma environment, Ann. Geophys., 360 25, 117-144 (2007).



382 Titan: Particle simulations in draped magnetic and electric fields, J. Geophys. Res., 115,
383 A06310, doi:10.1029/2009JA014893 (2010).

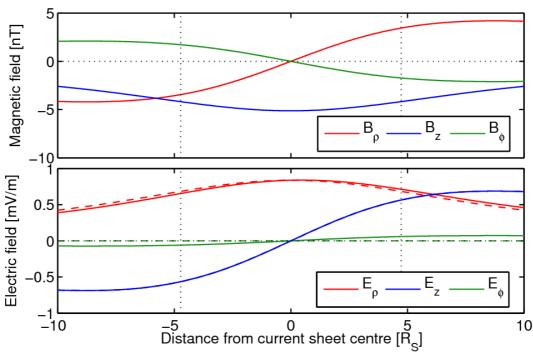
- 384 385
- 385 Figures 386
- 387 Figure 1



389 Figure 1: Illustration of the theoretical construction. The solid curves indicate magnetic field 390 lines around a current sheet in the z=0 plane. The (z,ρ) coordinates indicate a convenient 391 "sheet coordinate system". Panel (a) shows the sheet moving upwards, (b) the sheet at rest, 392 (c) the sheet moving downwards. In each case Titan (the grey circle) may be located above 393 the sheet, near the centre of the sheet, or below the sheet. For example, the bottom circle in 394 panel (b) would indicate Titan located below the sheet and the sheet at rest with respect to 395 Titan. As a second example, the top circle in panel (a) would indicate Titan located above the 396 sheet but with the sheet moving up to meet Titan, so Titan will shortly pass through the centre 397 of the sheet.

398

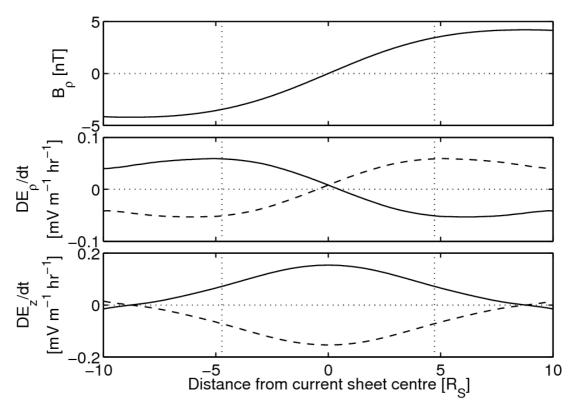




400

Figure 2: Calculated magnetic field profiles (top) and convection electric fields (bottom) as a function of axial distance from the centre of the current sheet, positive above the current sheet and negative below. In both panels red indicates the radial component, blue the axial, and green the azimuthal. The electric field is calculated for two cases i) where the current sheet is in rapid axial motion ($u_z \neq 0$) (solid lines) and ii) where the current sheet is at rest with respect to Titan ($u_z=0$) (dashed lines). The dotted vertical lines indicate the extents of the current sheet as defined by the $B_0 \leq 0.6B$ criterion of Simon et al. (2010a).

- 408
- 409 Figure 3





411Figure 3: Calculated electric field derivatives as a function of axial distance from the centre of412the current and plasma sheet. The top panel shows the radial component of the field for413reference. The middle and bottom panels show the total time derivative of the radial and axial414components of the electric field. The vertical dotted lines show the extents of the current415sheet. The solid lines show the rate of change of the electric field when the sheet is in rapid416axial motion downwards (u_z<0) and the dashed line when the sheet is moving upwards (u_z>0).417