Exploring the Habitable Zone for *Kepler* planetary candidates

L. Kaltenegger^{1,2} and D. Sasselov²

¹MPIA, Koenigstuhl 17, 69117 Heidelberg, Germany ²Harvard Smithsonian Center for Astrophysics, 60 Garden St., 02138 MA, Cambridge, USA email: lkaltene@cfa.harvard.edu

abstract

This paper outlines a simple approach to evaluate habitability of terrestrial planets by assuming different types of planetary atmospheres and using corresponding model calculations. Our approach can be applied for current and future candidates provided by the *Kepler* mission and other searches. The resulting uncertainties and changes in the number of planetary candidates in the HZ for the Kepler February 2011 data release are discussed. To first order the HZ depends on the effective stellar flux distribution in wavelength and time, the planet albedo, and greenhouse gas effects. We provide a simple set of parameters which can be used for evaluating future planet candidates from transit searches.

Subject headings: Astrobiology - atmospheric effects - methods: data analysis - Earth - planets and satellites: general - stars: individual (Kepler)

1. Introduction

Kepler mission The announced 54 planetary candidates in the climatic constraints imposed on the and around the habitable zone (HZ) of limits of the HZ by these studies. We their host stars (Borucki et al. 2011). focus on the circumstellar HZ, that was They are of interest when discussing defined by Kasting et al. (1993) as an the influence of different first order annulus around a star where a planet effects on the temperature of a planet with an atmosphere and a sufficiently as well as the extent of the HZ. large water content like Earth can host Candidates with radii below 2 Earth's liquid water permanently on a solid radii are consistent with models of surface. This definition of the HZ potentially rocky planets.

the first time by Huang (1959, 1960) life as we know it. and has been calculated by several authors after that (see Rasool&DeBergh 1970. 1979,1978, Kasting et al. 1993, Selsis by runaway greenhouse conditions, et al. 2007, Williams&Pollard 2002, followed by the photo-dissociation of Peña-Cabrera & 2004, Buccino et al. 2006, Selsis et al. free hydrogen into space. The outer

2007, VonBloh et al. 2007, Spiegel et recently al. 2009). The main differences are in implies surface habitability because it is The HZ concept was proposed for defined to allow remote detectability of

> In this definition the inner edge of the e.g. HZ is defined as the location where the Hart entire water reservoir can be vaporized Durand-Manterola water vapor and subsequent escape of

boundary is defined as the distance Therefore we consider the smallestfrom the star where the maximum size objects in the current Kepler greenhouse effect fails to keep CO₂ sample with radii smaller than 2 Earth from condensing permanently, leading radii, because they could possess one to runaway glaciation.

planets or moons with very different if such planets are rocky, they could surface temperatures is not considered, because of the lack of atmospheric outgassing that resemble Venus on the features that could be used to remotely assert habitability on such an object the HZ, and ancient/current Earth near (Rosing 2005). We will not discuss the the middle. This range of atmosphere issue of life emerging in other solvents here.

not necessarily habitable, since many factors may prevent habitability like the lack of water or ingredients necessary definition of the HZ have enough for the emergence of life (see e.g. Zahnle et al. 2007, Selsis et al. 2007).

can be evaluated for current and future candidates from the *Kepler* mission and other searches. We introduce the atmospheric CO₂ must accumulate in concept of the HZ in section 2, discuss the influence of the main parameters in section 3 and present our results – the 273K. This is provided on a geologically difference in temperature of recently announced *Kepler* planetary candidates and the location and extent carbonates in the presence of surface of the HZ for these parameters - in water, by the carbonate-silicate cycle, section 4. In section 5 we discuss important additional uncertainties, and climate and atmospheric CO₂ content summarize our conclusions in section 6.

2. The description of the HZ

Different aspects of what determines the boundaries of HZ have been discussed broadly in the literature. Our spectral aim here is to focus on first order eccentricity of the system, 2) planetary effects and how they match the level of albedo, information and uncertainties planets and planetary candidates from distribution transiting searches, and in particular atmosphere. from the NASA Kepler mission.

of the types of atmospheres we will Subsurface life that could exist on consider in our study. We assume that, possess secondary atmospheres from hot side and Mars on the cold side of thicknesses and chemistries is sufficiently broad to illustrate the Note that a planet found in the HZ is magnitude of the effects on the HZ boundaries

The planets we consider in the surface water -- like Earth - to host liquid water for temperatures between 273K We outline how potential habitability and the critical temperature of water T_c = 647K. Planets with less water will have a narrower HZ. In addition the planet's atmosphere when the mean surface temperature falls below the active planet like Earth. that continuously outgasses CO₂ and forms which also stabilizes the long-term (Walker et al. 1981). The width and distance of HZ annulus – as well as the temperature - for an Earth-like planet depend to a first approximation on 4 main parameters: 1) incident stellar flux which depends on stellar luminosity, enerav distribution and 3) greenhouse gas for concentration. and 4) energy planetarv in the

3. Influence of the Main Parameters section 5. Note that for a planet with a on the HZ

The simpler calculation of the equilibrium temperature T_{eq} is often determine used to habitable candidates. It is based on the assumption that the planet radiates as a grey body, i.e., it does not have an atmosphere (see e.g. Borucki et al. 2011). The stellar flux absorbed and radiated by the planet are given in eq. (1) and (2) respectively.

$$F = \sigma T_{star}^{4} 4\pi r_{star}^{2} / (4\pi D^{2}) (1-A) \pi r_{pl}^{2} (1)$$

f= $\beta 4\pi r_{planet}^2 \sigma T_{eq_planet}^4$ (2)

where σ is the Stefan-Boltzmann the radius. Т the constant, r temperature, A is the Bond albedo of the planet. D the planet's semi major axis, and β represents the fraction of the planetary surface that reradiates the absorbed flux. The parameter β has extremes of 1 to 0.5, where for 1 the incident energy is uniformly reradiated by the entire surface of the planet (e.g. for a rapidly rotating planet with an atmosphere, like Earth), and 0.5, where only half of the planet surface is involved in the reradiation, as for a tidally locked, synchronous rotating planet without an atmosphere. One could use a generic emissivity factor in eq.(1) the divisor of to mimic atmospheric warming. We include the greenhouse effect in the atmosphere directly in our calculations (see eq.(6)). By setting f = F, the equilibrium temperature T_{eq pl} of a planet is given by:

$$T_{eq_pl} = T_{star} ((1-A) r_{star}^2 / 4\beta D^2)^{1/4}$$
 (3)

dense atmosphere, like Earth, T_{eq} does not indicate any physical temperature at the surface or in the atmosphere. T_{eq} has to be below 270K for the planet to be habitable. As discussed in detail in Selsis et al. (2007), if the surface temperature of a habitable planet stays below the T_c of water, the thermal emission of the planet can not exceed the greenhouse threshold of about 300W m⁻² what corresponds to a Black Body radiating at 270K. A planet radiating above 270K either has a T_{surf} < T_{crit}, but no liquid water on its surface or a considerable amount of water and a T_{surf} > 1400K, what allows the planet balance the absorbed stellar to radiation by radiating in the visible and radio wavelength where water opacity is negligible. Both cases are not habitable for life as we know it. For T_{eq} < 185K an Earth-like planet would start to permanently freeze out CO₂ (J. Kasting, private communication).

The two edges of the HZ are influenced by the relationship between the albedo of the planet and the effective temperature of the star. We consider 3 models of Earth-like planets with high CO_2 , current-Earth or high atmospheres, for stars H₂O with effective temperatures between 3700K and 7200K. These models. representing a planet on the outer, middle and inner edge of the HZ, derive the limits for the HZ, I_{in} and I_{out}, given in eq.(4) and eq.(5) (Kasting et al. 1993, Selsis et al. 2007):

$$I_{in} = (I_{in_sun} - a_{in}T_{star} - b_{in}T_{star}^{2}) (L/L_{sun})^{1/2}$$
(4)

$$I_{out} = (I_{out_sun} - a_{out} T_{star} - b_{out} T_{star}^{2}) (L/L_{sun})^{1/2}$$
 (5)

with $a_{in} = 2.7619 \ 10^{-5}$, $b_{in} = 3.8095 \ 10^{-9}$, The uncertainties in deriving dT_{eq_pl} $a_{out} = 1.3786 \ 10^{-4}$, $b_{out} = 1.4286 \ 10^{-9}$, (called dT_{pl} hereafter) are discussed in and $T_{Star} = T_{eff} - 5700$, I_{in} and I_{out} (in AU), and T_{eff} (in K).

Depending on the fractional cloud cover, the theoretical outer edge of the HZ for our Sun occurs between 1.67AU in the cloud-free limit, 1.95 AU and 2.4AU for 50% and 100% cloud cover respectively (for more details on cloud effects the ΗZ on see e.g. Forget&Pierrehumbert 1997. Mischna et al. 2000, vonParis et al. 2008, Wordsworth et al. 2010, Kitzmann et al. 2010). Note that the water-loss limit for T_{surf} = 373K for the 50% cloud case corresponds to the "Venus water loss limit", empirically derived from Venus position in our Solar System (0.72 AU).

Here we use the limits of the current HZ of our Solar System assuming 0%, 50% and 100% cloud coverage, that gives I_{in} as 0.84-0.95, 0.68-0.76 and 0.46-0.51 and l_{out} as 1.67, 1.95 and 2.4, respectively (see Kasting et al 1993, Selsis et al 2007). The two values quoted for I_{in} represent the runaway greenhouse and the water loss limit $(T_{surf}=373K)$, for the inner limit of the HZ. Note that the effect of the spectral type on the albedo (see Fig.1) was estimated for a cloud-free atmosphere, therefore the 100% cloud value is used here to explore the effect of clouds on the HZ (dashed lines).

The T_{surf} sets the surface vapor pressure, especially on the inner edge of the HZ, where most of the Kepler candidates are found (see Fig.2, Fig.3). The water vapor in turn affects T_{surf} because it blocks the outgoing IR radiation, and reduces the atmospheric lapse rate. It initially decreases the planet's albedo by absorbing stellar NIR radiation. For $T_{surf} > 373K$ and surface vapor pressure above 1bar, the bond albedo increases, due to the strong Rayleigh backscattering in the the inner edge of the HZ (left) and the

water absorption bands. The bond albedo decreases with decrease in stellar temperature because of the redshift of the stellar spectrum that deposits most of the stellar flux into the planet's atmosphere at wavelengths longward of the highly reflective Rayleigh scattering regime (see Fig.1).

4. Results

To simply estimate if a planet is potentially habitable (185< T_{eq} <270K), one can use eq.(6) to approximate T_{eq} for Earth-like planets around different stars using albedo from Fig.1. Eq.(6) also includes the effect of eccentricity (William & Pollard 2002), Note that for a rapid rotating planet β should be set to one (see discussion).

 $T_{equ} = T_{star}((1-A)r_{star}^2/4\beta D^2(1-e^2)^{1/2})^{1/4}$ (6)

Assuming circular orbits and 50% cloud coverage in accordance to the "Venus water loss limit" leads to 27 planetary Kepler candidates with 185K< T_{eq}<270K. Among those are 3 planetary candidates that have radii smaller than 2 Earth radii (Table 1). The biggest change in T_{pl} results from the change of albedo of the planets depending on the cloud coverage (see Fig.1) what maintains 12 and 2 potentially rocky planets for a clear atmospheres and 67 and 4 potentially rocky planetary candidates for 100% cloud coverage respectively. Eccentricity only has a very small effect on the temperature of the planet, an eccentricity of 0.2 and 0.6, results in an average incident stellar flux increase of 2% and 25% respectively but only a difference of 2 to 10 degrees on T_{pl} .

Fig.1 shows the maximum albedo at visible and the saturation of the NIR inner edge of the HZ for water loss

(solid lines) and onset greenhouse planetary candidates announced in the (dashed lines) for 0%, 50% and 100% cloud coverage for main sequence stars from 3700K to 7200K derived from eq. (4). 1223 of the 1235 stars that of their host stars because T_{eq} is above host planetary candidates in the Kepler data release have temperatures above 3700K. Using the maximum and minimum albedo values at the inner and outer edge of the HZ respectively first and cooler ones when further and (eq.6), one can calculate minimum T_{eq} for a planetary candidate orbits, are available. Fig. 3 indicates the to assess habitability. Table 1 and Fig. 2 show the minimum T_{eq} derived for limits of the HZ (solid lines for 0%, 50%) 0%, 50% and 100% cloud coverage using the maximum albedo for Earthlike planets and indicates which rocky planets or satellits could have T_{eq}< 270K.

Table 2 and Fig. 3 show the limits of the HZ for 0%, 50% and 100% cloud coverage for all Kepler candidates that could be rocky and potentially be habitable. Note that the HZ is only defined for rocky planets, the focus of our search for habitable conditions.

Applying our analysis to the whole Kepler planetary sample of 1235 transiting planetary candidates, the maximum assuming Earth-like Bond albedo at the inner edge of the HZ, results in 12, 27, 67 planetary candidates with Teq smaller than the water evaporation limit for 0%, 50% and 100% clouds, as well as 18, 43, 76 with T_{eq} lower than the runaway greenhouse limit respectively. Among those 2, 3, 6 as well as 3, 4, 6 planets respectively have radii below 2 Earth radii consistent with rocky planets (KOI1026.01, 854.01, 701.03, 268.01, 326.01, 70.03). Note that 2 planets KOI771.01 and KOI99.01 lie outside the outer edge of the HZ for 0% and KOI771.01 outside even for 100% cloud coverage. Many of the 54

Kepler sample as in the HZ based on simple calculations are with more detailed study (table 2) outside the HZ 270K.

The location of the Kepler planets is consistent with our expectations to find hot small planets a *Kepler* data and thus planets in larger nominal and individual (crosses) stellar and dashed line for 100% cloud coverage) (see eq.(4) and (5)). In the nominal calculations the radius of the host star is generally derived from stellar models for a stellar temperature. Using real stellar parameters changes the stellar luminosity and therefore T_{pl} and the limits of the HZ (crosses) as seen in Fig.3, e.g. for KOI 701.03 and KOI 268.01.

5. Discussion

The biggest uncertainty in dT_p is due to uncertainties in the stellar parameters guoted on average for the Kepler sample (Brown et al. 2011; Borucki et al. 2011) as dT_{star}/T_{star} 3.6%, dr_{star}/r_{star} 25%, as well as distance D (assuming negligible uncertainty in the orbital periods) given by dD ≈ $dM_{star}/3M_{star}$ where dM_{star} , is about 25%. Using $dT_{pl}/T_{pl} = dT_{star}/T_{star}$, $dT_{pl}/T_{pl} =$ $dr_{star}/2r_{star}$, and $dT_{pl}/T_{pl} = dD/2D$ results in 3.6%, 12.5% and 4% respectively.

The uncertainty of dT_{pl}/T_{pl} based on planetary parameters is 12.5% due to uncertainties in β (here assumed to be 0.75 + (-0.25) and a maximum of 12 % due to the range of Bond albedos for the water loss limit and 18% for the greenhouse onset limit (see Fig.1) using $dT_{pl}/T_{pl} = d\beta/4\beta$ and $dT_{pl}/T_{pl} =$

dA/4(1-A). This leads to an accumulated error of 20% to 24% in the estimate of the T_{pl} for the water loss limit and greenhouse onset respectivley (consistent with the 22% Borucki et al. detailed models for Earth have shown 2011).

22%. number planetary the of in the water loss HZ candidates increases the number of planetary candidates from 12, 27, 67 to 45, 67, 124 while it decreases to 4, 5, 19 assuming the error increases T_{pl} by al. 2010, Heng et al. 2011), provided 22% for 0%, 50% and 100% clouds respectively. The number of small, potentially rocky planets in that sample changes from 2, 3 and 6 from the original Kepler values to 3, 4, and 14 planetary candidates assuming the error reduces T_{pl} (KOI 1026.01, 854.01, 701.03, 268.01, 326.01, 70.03, 314.02, 494.01, 1263.01, 518.02, 899.03, 504.01, 446.02, 1281.01) and to 0, 0, 3 for an increase in T_{pl} by 22% respectively (see Table 1 and 2) for 0%, 50% and 100% clouds respectively.

planets, but would apply to rocky satellites that could potentially be detected in the Kepler data (see e.g. Kaltenegger 2010, Kipping et al. 2010). A detailed discussion of limits of habitability of exomoons is presented in Williams et al. (1997). Using the most extreme limits for the inner edge of the HZ – empirically determined by the current flux at Venus' orbit, what is about 30% higher than the initial flux at Venus' orbit – would result in 41 planets in the HZ with T_{eq} between 185K and 307K, four of those have radii consistent with а rocky planet (KOI701.03. 1026.01. 268.01 and 854.01).

Due to the close orbit of the planetary candidates to their star, tidal locking can be explored using the reradiation parameter β . However that even for planets in synchronous Assuming the error reduces T_{pl} by rotation direct illumination of only one hemisphere does not prevent habitability for planets with even modestly dense atmospheres (Haberle et al. 1996, Joshi et al. 1997, Joshi 2003, Edson et al. 2011, Wordsworth et atmospheric cycles transport heat from the dayside to the nightside. Therefore the limits of the HZ are unlikely to change significantly due to synchronous rotation for Earth-like planets.

6. Conclusions

The NASA *Kepler* mission recently announced 1235 planetary candidates, among them 54 in and close to the HZ of their host stars. We use atmospheric models to explore the potential for habitability of Kepler planetary The HZ does not apply to gas candidates. Table 1-2 and Fig.2-3 show the temperature as well as the extent of the HZ for the Kepler planetary candidates that could potentially be habitable.

The three main points of this paper are: (1) to provide а simple approximation (eq.6) for habitability of Earth-like planets from the data provided by transit surveys like Kepler to assess their potential as a habitat, (2) to demonstrate that one needs to consider the individual stellar parameters to determine the limits of the HZ, and (3) to explore the change in the sample located in the HZ due to individual factors in eq.(6) and associated errors. Many of the 54 planetary candidates announced in the

Kepler sample in the HZ, based on explore if the planet is a potential simple calculations, are - with a more detailed study, outside the HZ of their host stars, because T_{equ} is above 270K 500 - 1.000pc to its target stars, (see Table 1 for all potentially rocky Kepler's results can only provide planets).

Applying our analysis to the whole Kepler planetary sample of 1235 transiting planetary candidates. assuming the maximum Earth-like rocky Bond albedo for atmospheres (see Fig.1, Table 2), 12, 27, 67 planetary results in candidates with Teq smaller than the water loss limit (T_{surf} = 373K) for 0%, Acknowledgement 50% and 100% clouds respectively, and 18, 43, 76 planetary candidates with temperatures lower than the runaway greenhouse limit respectively. Among those are 2, 3, 6 as well as 3, 4, 6 planets respectively, that have radii below 2 Earth radii consistent with rocky planets (KOI1026.01, 854.01, 701.03, 268.01, 326.01, 70.03).

planet potentially rocky The candidates in multiple systems in the original Kepler announcement. KOI701.3 and KOI70.3 as well as KOI314.02, 899.03, 446.02, 518.02, and 70.03 in the sample, assuming errors will reduce T_{eq}, (see Discussion) are extremely interestina objects because their mass could be determined using transit time variations to calculate a mean density and potentially confirm high density and rocky characteristics (Table 1).

Note that even if these small planetary candidates can be confirmed to have a mean density consistent with rocky composition, many aspects а can prevent a planet in the HZ from being habitable, e.g. limited amount of Heng, K.; water or other ingredients essential for life. Therefore the atmosphere planets has to be characterized to (1960).

habitat or shows signs of life.

Due to the large average distance of statistics of the amount of planets per star, but for a few closer stars. That, as well as the increasing number of small potentially rocky planets shown by the new Kepler results, strengthens the planet scientific case for a mission to find and characterize such small planets orbiting stars close to our Sun.

We are grateful to Jim Kasting and Franck Selsis for comments and discussion. L.K. acknowledges support from NAI and DFG funding ENP Ka 3142/1-1.

References

Borucki, B. et al. ApJ, accepted Brown, T. et al. ApJ, submitted Buccino, A. P., Lemarchand, G. A. and Mauas, P. J. D. Icarus 183, 491 (2006)Deming, D. et al. 2010, ApJ submitted Dessert, J.M et al., ApJ submitted Edson, A., Lee, S., Bannon, P., Kasting, J.F. Pollard, D., 2011, Icarus, doi:10.1016/j.icarus.2010.11.023 Forget, F. & Pierrehumbert, R. T. 1997, Science, 278, 1273 Haberle, R.M., McKay, C., Tyler, D., & Reynolds, R. 1996, Can synchronous rotating planets support an atmosphere? In Circumstellar Habitable Zones, edited by L.R. Doyle, Travis House, Menlo Park, CA, pp. 29-41. Hart, M. H., Icarus 37, 351 (1979) Hart, M.H., Icarus 33, 23-39 (1978). Menou, K.; Phillipps, P. J. MNRS, 2011 in press of Huang, S. S., Sci. Am. 202(4), 55 Huang, S.S., Am. Sci. 47, 397 (1959). Joshi, M. 2003, Astrobiology 3, 415-427. Joshi, Haberle, R.M., M.M., and Reynolds, R.T. 1997, Icarus 129, 450-465. Kaltenegger, L., 2010, ApJL 712, 2, pp. L125-L130 Kasting, J. F., Whitmire, D. P., & Reynolds, R. T. 1993, Icarus, 101, 108 Kipping, D. M., Fossey, S. J., & Campanella, G. 2009, MNRAS, 400, 398 Kitzmann D., Patzer, A. B. C., von Paris, P., Godolt, M., Stracke, B., Gebauer, S., Grenfell, J. L. and Rauer, H. 2010, A&A 511, A66 Leconte, J., Chabrier, G.; Baraffe, I.; Levrard, B., 2010, A&A, 516, id.A64 Mischna, M. A., Kasting, J. F., Pavlov, A., & Freedman, R. 2000, Icarus, 145, 546 Peña-Cabrera G. V. Y. and Durand-Manterola H. J., Adv. Space Res. 33, 114 (2004) Rasool, S. I. and DeBergh, C., Nature 226, 1037 (1970). Rowe, J. F., et al. 2008, ApJ, 689, 1345 Rosing 2005 Segura, A., Kasting, J. F., Meadows, V., Cohen, M., Scalo, J., Crisp, D., Butler, P., and Tinetti, G., 2005, Astrobiology 5, 706 Segura, A., Krelove, K., Kasting, J. F., Sommerlatt, D., Meadows, V., Crisp, D., Cohen, M., & Mlawer, E. 2003, Astrobiology, 3, 689 Selsis, F., Kasting, J. F., Levrard, B., Paillet, J., Ribas, I., Delfosse, X., 2007, A&A, 476, 3, 1373 Spiegel, D., Menou, K., Scharf, C. 2009, ApJ, Volume 691, Issue 1, pp. 596-610 von Bloh, W., Bounama, C., Cuntz, M., & Franck, S. 2007, A&A, 476, 1365

von Paris, P. et al., Planetary and Space Science, Volume 56, Issue 9, p. 1244-1259, 2008

Williams, D. M. and Pollard, D., Int. J. Astrobiology 1, 61 (2002)

Williams, D. M., Kasting, J. F., & Wade, R. A. 1997, Nature, 385, 235

Wordsworth, R. D.;

Forget, F.; Selsis, F.; Madeleine, J.-B.; Millour, E.;

Eymet, V., 2010, A&A, 522, id.A22

Table 1 shows the characteristics of the potentially rocky habitable *Kepler* planetary candidates (KOI, R_{pl} , Period, T_{eff} , R_{star} , T_{eq}) for 0, 50% and 100% clouds.

KOI	R _{pl}	D	T _{eff}	R _{star}	T _{equ}	T _{eq} (K) Water loss			T _{eq} (K) runaway GH			
		AU	(K)		Kepler	0%	50%	100%	0%	50%	100%	
1026.01	1.8	0.325	3802	0.68	243	256	230	191	241	218	182	
854.01	1.9	0.217	3743	0.49	248	262	235	195	247	223	186	
701.03	1.7	0.454	4869	0.68	263	275	247	203	259	234	194	
268.01	1.8	0.406	4808	0.79	296	310	278	229	292	263	218	
326.01	0.9	0.05	3240	0.27	332	352	316	263	332	300	250	
70.03	2	0.35	5342	0.7	333	347	310	255	326	294	243	
314.02	1.6	0.128	3900	0.61	375	396	356	295	373	338	281	
518.02	1.9	0.23	4822	0.76	387	405	363	299	381	344	285	
494.01	1.8	0.157	4854	0.52	390	408	366	302	384	346	287	
1263.01	2	0.182	4007	0.9	393	414	372	308	390	353	294	
899.03	1.7	0.091	3653	0.55	396	418	376	312	395	357	298	
504.01	1.7	0.228	5403	0.68	412	428	383	315	402	363	299	
446.02	1.7	0.164	4492	0.7	409	430	386	319	405	366	304	
1281.01	2	0.265	5546	0.82	430	446	400	328	420	378	312	
1591.01	1.5	0.134	5130	0.49	433	451	404	333	425	383	317	
148.03	2	0.235	5063	0.89	435	454	407	335	427	385	319	
663.02	1.7	0.124	4156	0.7	435	459	412	341	432	391	325	
718.03	1.5	0.261	5801	0.78	442	457	409	335	430	387	318	
560.01	1.8	0.154	5142	0.59	444	463	415	342	436	393	325	
486.01	1.4	0.152	5625	0.51	454	471	421	346	443	399	328	
1435.01	1.7	0.234	5744	0.75	454	469	420	344	441	397	327	

Table 2 shows the two inner limits and outer limit of the HZ for Kepler planetary candidates in the HZ of their stars for a 0% , 50% and 100% clouds, sorted by $T_{eq}.$

KOI	R_{pl}	D	T_{eff}	R_{star}	HZ _{in} cloud	ŀ 0%	HZ _o	HZ _{in} 50%		HZ。	HZ _{in} 100%		HZ。
99.01	4.6	1.693	4951	1.11	0.70	0.79	1.46	0.57	0.64	ut 1.69	0.39	0.43	ut 2.05
1439.01	4.1	2.235	5967	1.22	1.09	1.23	2.14	0.88	0.98	2.51	0.59	0.66	3.10
1477.01	9.4	1.044	5346	0.71	0.52	0.59	1.05	0.42	0.47	1.22	0.29	0.32	1.50
868.01	12.5	0.629	4118	0.71	0.32	0.36	0.68	0.26	0.29	0.79	0.18	0.20	0.95
881.02	3.9	0.693	5053	0.6	0.39	0.45	0.81	0.32	0.36	0.94	0.22	0.24	1.15
683.01	4.2	0.839	5624	0.78	0.63	0.71	1.25	0.51	0.57	1.46	0.34	0.38	1.79
1582.01	4.5	0.626	5384	0.64	0.47	0.53	0.96	0.38	0.43	1.12	0.26	0.29	1.37
1503.01	2.7	0.535	5356	0.56	0.41	0.46	0.83	0.33	0.37	0.97	0.23	0.25	1.19
1099.01	3.7	0.573	5665	0.55	0.45	0.51	0.89	0.36	0.40	1.04	0.25	0.27	1.28
433.02	13.4	0.935	5237	1.08	0.76	0.86	1.55	0.62	0.69	1.80	0.42	0.47	2.20
1026.01	1.8	0.325	3802	0.68	0.26	0.29	0.57	0.21	0.24	0.65	0.15	0.16	0.79
1486.01	8.5	0.796	5688	0.83	0.68	0.77	1.36	0.55	0.61	1.58	0.37	0.41	1.94
854.01	1.9	0.217	3743	0.49	0.18	0.20	0.40	0.15	0.17	0.46	0.10	0.11	0.55

351.01	8.5	0.966	6103	0.94	0.87	0.99	1.71	0.70	0.79	2.00	0.47	0.53	2.48
465.01	4.8	1.002	6029	1.00	0.91	1.03	1.78	0.73	0.82	2.09	0.49	0.55	2.58
701.03	1.7	0.454	4869	0.68	0.42	0.47	0.87	0.34	0.38	1.00	0.23	0.26	1.22
211.01	9.6	1.048	6072	1.09	1.00	1.14	1.97	0.81	0.91	2.30	0.54	0.61	2.85
113.01	8.3	0.888	5362	1.15	0.84	0.95	1.71	0.69	0.77	1.99	0.47	0.52	2.44
1429.01	4.2	0.69	5595	0.87	0.69	0.78	1.39	0.56	0.63	1.61	0.38	0.42	1.98
1423.01	4.3	0.475	5288	0.66	0.47	0.53	0.96	0.38	0.43	1.12	0.26	0.29	1.37
902.01	5.7	0.324	4312	0.65	0.32	0.36	0.68	0.26	0.29	0.78	0.18	0.20	0.94
1008.01	204.8	0.895	6228	0.95	0.91	1.04	1.78	0.74	0.83	2.09	0.49	0.55	2.59
87.01	2.4	0.877	5606	1.14	0.91	1.03	1.82	0.74	0.82	2.12	0.50	0.55	2.61
1168.01	3.9	1.221	6209	1.37	1.31	1.49	2.55	1.06	1.19	3.00	0.71	0.79	3.71
139.01	5.7	0.741	5921	0.9	0.79	0.90	1.56	0.64	0.72	1.83	0.43	0.48	2.25
1134.02	9.7	0.646	4904	1.1	0.68	0.77	1.42	0.56	0.62	1.64	0.38	0.42	2.00
1361.01	2.2	0.243	4050	0.59	0.25	0.29	0.55	0.21	0.23	0.63	0.14	0.16	0.77
1232.01	48.6	0.75	2191	6.16	0.79	0.89	1.91	0.65	0.72	2.15	0.45	0.50	2.55
1208.01	7	0.913	6293	1.07	1.05	1.19	2.03	0.85	0.95	2.39	0.57	0.63	2.96
1375.01	17.9	0.958	6169	1.17	1.11	1.25	2.16	0.89	1.00	2.53	0.60	0.67	3.14
536.01	3	0.588	5614	0.84	0.67	0.76	1.35	0.54	0.61	1.57	0.37	0.41	1.93
1472.01	3.6	0.37	5455	0.56	0.42	0.48	0.86	0.34	0.38	1.00	0.23	0.26	1.22
806.01	9	0.53	5206	0.88	0.61	0.69	1.25	0.50	0.55	1.45	0.34	0.38	1.77
375.01	8.8	0.729	5692	1.04	0.85	0.96	1.70	0.69	0.77	1.98	0.47	0.52	2.44
268.01	1.8	0.406	4808	0.79	0.47	0.53	0.99	0.39	0.43	1.14	0.26	0.29	1.39
351.02	6	0.713	6103	0.94	0.87	0.99	1.71	0.70	0.79	2.00	0.47	0.53	2.48
865.01	6	0.473	5560	0.73	0.57	0.65	1.15	0.46	0.52	1.34	0.32	0.35	1.65
1226.01	26.6	0.514	5045	0.94	0.62	0.70	1.27	0.50	0.56	1.47	0.34	0.38	1.80
1032.01	26.2	1.558	4787	3.15	1.87	2.11	3.91	1.53	1.70	4.52	1.05	1.16	5.49
1463.01	16.3	0.795	6020	1.09	0.99	1.12	1.94	0.80	0.89	2.27	0.54	0.60	2.81
998.01	25	0.592	5814	0.86	0.73	0.83	1.45	0.59	0.66	1.70	0.40	0.44	2.09
682.01	4.9	0.591	5504	0.95	0.73	0.83	1.48	0.59	0.66	1.72	0.40	0.45	2.11
959.01	5.3	0.063	1644	1.05	0.08	0.09	0.19	0.06	0.07	0.21	0.04	0.05	0.25
812.03	2.1	0.206	4097	0.57	0.25	0.28	0.55	0.21	0.23	0.63	0.14	0.16	0.75
364.01	2.6	0.619	5551	1.01	0.79	0.89	1.59	0.64	0.72	1.85	0.44	0.48	2.27
416.02	2.8	0.376	5083	0.75	0.50	0.56	1.03	0.41	0.45	1.19	0.28	0.31	1.45
1596.02	3.5	0.416	4656	0.99	0.56	0.63	1.17	0.46	0.51	1.35	0.31	0.35	1.64
51.01	4.8	0.056	3240	0.27	0.08	0.08	0.17	0.06	0.07	0.19	0.04	0.05	0.23
422.01	16.5	0.692	6002	1.09	0.98	1.11	1.93	0.79	0.89	2.26	0.53	0.59	2.79
1574.01	5.8	0.465	5537	0.85	0.66	0.75	1.33	0.54	0.60	1.55	0.36	0.40	1.90
622.01	9.3	0.568	5171	1.17	0.80	0.91	1.65	0.65	0.73	1.91	0.45	0.49	2.33
1268.01	8.6	0.671	6064	1.06	0.97	1.10	1.91	0.79	0.88	2.24	0.53	0.59	2.76
1261.01	6.3	0.521	5760	0.9	0.75	0.85	1.50	0.61	0.68	1.75	0.41	0.46	2.15
555.02	2.3	0.376	5218	0.78	0.54	0.61	1.11	0.44	0.49	1.29	0.30	0.33	1.58
70.03	2	0.35	5342	0.7	0.51	0.58	1.04	0.41	0.46	1.21	0.28	0.31	1.48
1454.01	9.2	0.487	4015	1.66	0.71	0.79	1.53	0.58	0.64	1.76	0.40	0.44	2.12
1527.01	4.9	0.67	5470	1.31	1.00	1.13	2.01	0.81	0.90	2.34	0.55	0.61	2.87
1328.01	4.8	0.362	5425	0.72	0.54	0.61	1.09	0.44	0.49	1.27	0.30	0.33	1.56
564.02	5	0.505	5686	0.93	0.76	0.86	1.52	0.62	0.69	1.77	0.42	0.46	2.18
1355.01	2.8	0.266	5529	0.52	0.40	0.46	0.81	0.33	0.37	0.95	0.22	0.25	1.16

1478.01	3.7	0.348	5441	0.7	0.53	0.60	1.07	0.43	0.48	1.24	0.29	0.32	1.52
372.01	8.5	0.499	5638	0.95	0.77	0.86	1.53	0.62	0.69	1.79	0.42	0.47	2.19
711.03	2.6	0.494	5488	1.00	0.77	0.87	1.55	0.62	0.69	1.80	0.42	0.47	2.21
326.01	0.9	0.05	3240	0.27	0.08	0.08	0.17	0.06	0.07	0.19	0.04	0.05	0.23
1426.03	36.1	0.568	5854	1.05	0.91	1.02	1.79	0.73	0.82	2.10	0.49	0.55	2.58
415.01	7.7	0.611	5823	1.15	0.98	1.11	1.95	0.79	0.89	2.28	0.54	0.60	2.80
448.02	3.8	0.21	4264	0.71	0.34	0.38	0.73	0.28	0.31	0.84	0.19	0.21	1.01
1564.01	3.1	0.275	5709	0.56	0.46	0.52	0.92	0.37	0.42	1.07	0.25	0.28	1.32
157.05	3.2	0.481	5675	1.00	0.82	0.92	1.63	0.66	0.74	1.90	0.45	0.50	2.33
401.02	6.6	0.591	5264	1.4	0.99	1.12	2.03	0.81	0.90	2.35	0.55	0.61	2.88
374.01	3.3	0.628	5829	1.26	1.08	1.22	2.14	0.87	0.98	2.50	0.59	0.65	3.08
1192.01	4.1	0.491	5399	1.13	0.84	0.95	1.70	0.68	0.76	1.98	0.46	0.51	2.42
174.01	2.5	0.267	4654	0.8	0.45	0.51	0.95	0.37	0.41	1.09	0.25	0.28	1.33
365.01	2.3	0.368	5389	0.86	0.64	0.72	1.29	0.52	0.58	1.50	0.35	0.39	1.84
947.01	2.7	0.146	3829	0.64	0.25	0.28	0.54	0.20	0.23	0.62	0.14	0.15	0.75
1162.01	3.9	0.594	5833	1.26	1.08	1.22	2.14	0.87	0.98	2.50	0.59	0.65	3.08

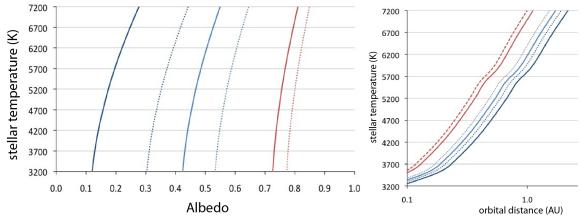


Fig.1 (left) Maximum albedo at the inner edge of the HZ and (right) the inner edge of the HZ for water loss (solid lines) and onset greenhouse (dashed lines) for 0%, 50% and 100% cloud coverage.

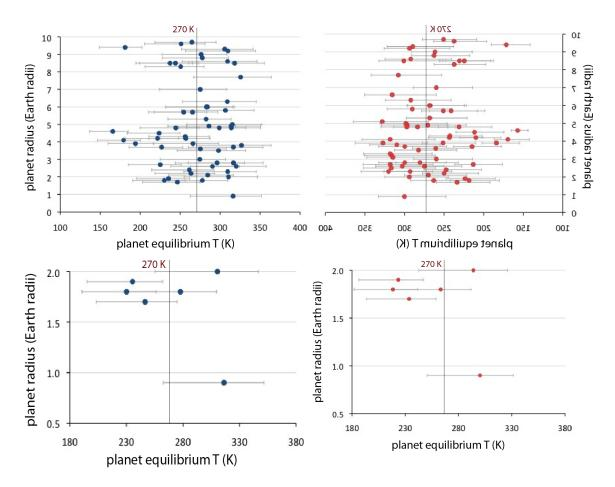


Fig. 2 Minimum equilibrium Temperature of the Kepler planets candidates (left) water loss limit and onset greenhouse (right) for 50% cloud coverage. Error bars indicate 0% and 100% cloud cover, the line indicates 270K. Detail for the 6 pot. rocky planets (lower pannel)

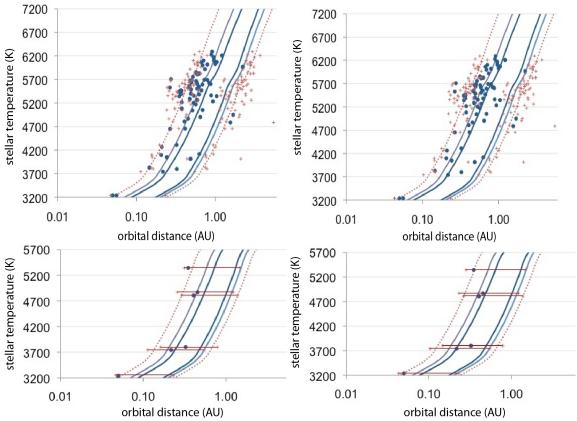


Fig. 3 Extent of the HZ for (left) water loss limit for 0% and 50% cloud coverage (inner limits) and 100% cloud coverage (outer limit dashed line), (right) runaway greenhouse onset and position of potentially habitable *Kepler* planetary candidates in the HZ, individual HZ limits are indicated with crosses (right). Detail for the 6 potentially rocky planets (lower pannel).