# Preprocessing: A Prerequisite for Discovering Patterns in Web Usage Mining Process

Ramya C, Dr. Shreedhara K S and Kavitha G M.Tech (Final Year), Professor & Chairman and Lecturer, Dept. of Studies in CS&E U.B.D.T College of Engineering, Davangere Davangere University, Karnataka, INDIA cramyac@gmail.com and ks\_shreedhara@yahoo.com

Abstract—Web log data is usually diverse and voluminous. This data must be assembled into a consistent, integrated and comprehensive view, in order to be used for pattern discovery. Without properly cleaning, transforming and structuring the data prior to the analysis, one cannot expect to find meaningful patterns. As in most data mining applications, data preprocessing involves removing and filtering redundant and irrelevant data, removing noise, transforming and resolving any inconsistencies. In this paper, a complete preprocessing methodology having merging, data cleaning, user/session identification and data formatting and summarization activities to improve the quality of data by reducing the quantity of data has been proposed. To validate the efficiency of the proposed preprocessing methodology, several experiments are conducted and the results show that the proposed methodology reduces the size of Web access log files down to 73-82% of the initial size and offers richer logs that are structured for further stages of Web Usage Mining (WUM). So preprocessing of raw data in this WUM process is the central theme of this paper.

Keywords-Data Preprocessing, Web log data, Web usage mining, User/Session identification.

## I. INTRODUCTION

The number of Web resources are available on the Internet as well as the number of Web users is continuously growing. As a result, the quantity of the usage data available for a WUM study is also increasing. The most common Web log format is CLF/ECLF shown in Fig. 3 & Fig. 4. In this paper, we describe a general methodology for preprocessing the raw web logs into a structured form. A log file is a plain text file, where requests are ordered chronologically by the time at which the user requested the resource. Usually, a data mining tool needs records as input, stored as rows in a database table or as transactions (i.e. sequences of items). Fig. 1 shows the web usage mining in which preprocessing is the first stage wherein the raw web logs are preprocessed into a structured form.

The aims of the preprocessing step in a WUM process are roughly to convert the raw log file into a set of transactions (one transaction being the list of pages visited by one user) and to discharge the non-interesting or noisy requests (e.g. implicit requests or requests made by Web robots). The main objectives of preprocessing are to reduce the quantity of data being analyzed while, at the same time, to enhance its quality. The results show that the proposed methodology reduces the size of Web access log files down to 73-82% of the initial size and offers richer logs that are structured for further stages of Web Usage Mining.

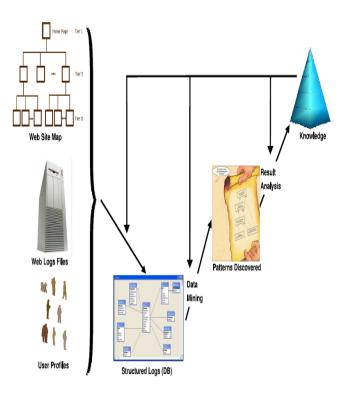


Figure 1. General Web Usage Mining Process



Figure 2. Access log of the web server

## II. PREPROCESSING

Web log data is usually diverse and voluminous. This data must be assembled into a consistent, integrated and comprehensive view, in order to be used for pattern discovery. As in most data mining, data preprocessing involves removing noise, transforming and resolving any inconsistencies. For example, requests for graphical page content and requests for any other file which might be included into a Web page or even navigation sessions performed by robots and Web spiders are removed. Without properly cleaning, transforming and structuring the data prior to the analysis one cannot expect to find the meaningful patterns. The information provided by the data sources can be used to construct a data model consisting of several data abstractions. Web servers are surely the richest and most common source of data. They can collect large amount of data from the Web site's. The data is stored in the Web access log files. A typical example of web log file is shown in Fig. 2. Each access to a Web page is recorded in the access log of the Web server that hosts it. The entries of a Web log file consist of fields that follow a predefined format such as Common Log Format (CLF), Extended Common Log Format (ECLF). A CLF file is created by the Web server to keep track of the requests that occur on a Web site. ECLF is supported by Apache and Netscape (W3C). The CLF and ECLF are shown in Fig. 3 & Fig. 4.

<ip\_addr><base\_url><date>
<method><file><protocol>
<code><bytes>



<ip\_addr><base\_url><date><method> <file><protocol><code><bytes> <referrer>

Figure 4. Extended Common Log Format (ECLF)

The Stages of Preprocessing are shown in Fig. 5. It comprises of the following steps – Merging of Log files from Different Web Servers, Data cleaning, Identification of Users, Sessions, and Visits, Data formatting and Summarization.

#### A. Merging

At the beginning of the data preprocessing, the requests from all log files in *Log*, put together into a joint log file ' $\pounds$ ' with the Web server name to distinguish between requests made to different Web servers and taking into account the synchronization of Web server clocks, including time zone differences. The merging problem is formulated as "Given the set of log files  $Log = \{L_l, L_2, L_3...L_n\}$ , merge these log files into a single log file  $\pounds$  (joint log file)". Let L<sub>i</sub> be the i<sup>th</sup> log file. Let L<sub>i.c</sub> is a cursor on L<sub>i</sub>'s requests and L<sub>i.l</sub> is the current log entry from L<sub>i</sub> indicated by L<sub>i.c</sub>. Let L<sub>i.l.time</sub> be the time t of the current log entry of L<sub>i</sub>. Let S=(w<sub>1</sub>,w<sub>2</sub>,...w<sub>n</sub>) is an array with Web server names, where S[i] is the Web server's name for the log L<sub>i.l</sub>.

#### Steps:

*1. Initialize the joint log file £ cursor* 

2. Scan the log entries from each log file  $L_i$  in Log and append to f

3. Sort the  $\pounds$  entries in ascending order based on access time

4. Return £

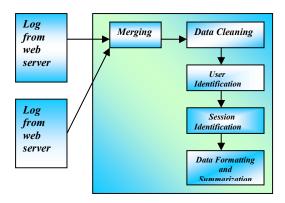


Figure 5. Stages of Preprocessing

## B. Data Cleaning

The second step of data preprocessing consists of removing useless requests from the log files. Since all the log entries are not valid, we need to eliminate the irrelevant entries. Usually, this process removes requests concerning non-analyzed resources such as images, multimedia files, and page style files. For example, requests for graphical page content (\*.jpg & \*.gif images) and requests for any other file which might be included into a web page or even navigation sessions performed by robots and web spiders. By filtering out useless data, we can reduce the log file size to use less storage space and to facilitate upcoming tasks.


## C. User Identification

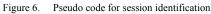
In most cases, the log file provides only the computer address (name or IP) and the user agent (for the ECLF log files). For Web sites requiring user registration, the log file also contains the user login (as the third record in a log entry) that can be used for the user identification. When the user login is not available, each IP is considered as a user, although it is a fact that an IP address can be used by several users. For Knowledge Discovery from Web Usage Data (KDWUD), to get knowledge about each user's identity is not necessary. However, a mechanism to distinguish different users is still required for analyzing user access behavior.

#### D. Session Identification

A user session is a directed list of page accesses performed by an individual user during a visit in a Web site. i.e., the group of activities performed by a user from the moment he/she entered the site to the moment he/she left it.

A user may have a single (or multiple) session(s) during a period of time. Thus the session identification problem is formulated as "Given the Web log file *Log*, capture the Web users' navigation trends, typically expressed in the form of Web users' sessions". Fig. 6 summarizes the session identification process with a pseudo code. '*Session\_Gen*' function calls the '*Distance*' function. Given a list of histories and a page file *f*, the '*Distance*' function finds the history that most recently accessed *f*.





## E. Data Formatting & Summarization

This is the last step of data preprocessing. Here, the structured file containing sessions and visits are transformed to a relational database model. Then, the data generalization method is applied at the request level and aggregated for visits and user sessions to completely fill in the database. The data summarization concerns with the computation of aggregated variables at different abstraction levels (e.g. request, visit, and user session). These aggregated variables are later used in the data mining step. They represent statistical values that characterize the objects analyzed. For instance, if the object analyzed is a **user session**, in the aggregated data computation process, the following variables are calculated.

- The number of visits for that session
- The length of the session in seconds (the difference between the last and the first date of the visit) or in pages viewed (the total number of page views)
- The number of visits for the period considered, which can be a day, a week, or a month

Similarly, other aggregated variables that can be computed are:

- The percentage of the requests made to each Web server.
- Number of unique visitors/hosts per hr/day/week/month
- Number of unique user agents per hr/day/week/month

Depending on the objective of the analysis, the analyst can decide to compute additional and more complex variables.

## III. EXPERIMENTAL RESULTS

We have conducted several experiments on log files collected from NASA Web site during July 1995. Through these experiments, we show that our preprocessing methodology reduces significantly the size of the initial log files by eliminating unnecessary requests and increases their quality through better structuring. This is shown in Table 1. It is observed from the Table 1 that, the size of the log file is reduced to 73-82% of the initial size. The Fig. 7 shows the GUI of our toolbox with preprocessor tab. The user sessions are shown in the Table 2.

ClProgram Files/Javalyamyalaccess_log_edF.log Browse Add  Cptions  VHTM(HTML _ ZIP/TAR _ EXE _ PDF _ DOC  Preprocessing Results  Session Timeout: 30 M V Access Data Save Reset  File Location : C:\Program Files\Java\ramya\access_log_eclf.log Session Time Out: 30  Filter String : [.](1)htm [.](1)html Total Number of Records : 6323 Interesting Records : 513 Information : ip: 83.77.134.184 Date: 18/Jun/2006:12:29	processor	
Options ♥ HTM/HTML ZUP/TAR EXE PDF DOC Preprocessing Results Session Timeout; 30 M ♥ Access Data Save Reset File Location : C:\Program Files\Java\ramya\access_log_eclf.log Session Time Out: 30 Filter String : [.](1)htm [.](1)html Total Number of Records : 6323 Interesting Records: 513 	Preprocess Data	
HTM/HTML       ZIP/TAR       EXE       PDF       DOC         Preprocessing Results       Save       Reset         Session Time out;       30 M ✓       Access Data       Save       Reset         File Location       : C:\Program Files\Java\ramya\access_log_eclf.log         Session Time Out:       30         Filter String       : [.](1)htm [.](1)html         Total Number of Records :       6323         Interesting Records:       513	C:\Program Files\Java\ramya\access_log_eclf.log	Browse Add
Preprocessing Results Session Timeout: 30 M Access Data Save Reset File Location : C:\Program Files\Java\ramya\access_log_eclf.log Session Time Out: 30 Filter String : [.](1)htm [.](1)html Total Number of Records : 6323 Interesting Records : 513  Information : ip: 83.77.134.184 Date: 18/Jun/2006:12:29	Options	
Session Timeout: 30 M V Access Data Save Reset File Location : C:\Program Files\Java\ramya\access_log_eclf.log Session Time Out: 30 Filter String : [.](1)htm [.](1)html Total Number of Records : 6323 Interesting Records : 513 Information : ip: 83.77.134.184 Date: 18/Jun/2006:12:29	HTM/HTML ZIP/TAR EXE	PDF DOC
ession Timeout 30 M V Access Data Save Reset File Location : C:\Program Files\Java\ramya\access_log_eclf.log Session Time Out: 30 Filter String : [.](1)htm [.](1)html Total Number of Records : 6323 Interesting Records : 513 Information : ip: 83.77.134.184 Date: 18/Jun/2006;12:29	Vervinescing Deculits	
Session Time Out: 30 Filter String : [.](1)htm [.](1)html Total Number of Records : 6323 Interesting Records: 513 		Save Reset
Filter String : [.](1)htm [.](1)html Total Number of Records : 6323 Interesting Records: 513 	File Location : C:\Program Files\	Java\ramya\access log eclf.log
Total Number of Records : 6323 Interesting Records: 513 Information : ip: 83.77.134.184 Date: 18/Jun/2006:12:29		
Interesting Records: 513 Information : ip: 83.77.134.184 Date: 18/Jun/2006:12:29	Filter String : [.]{1}htm [.]{1}h	ntml
Information : ip: 83.77.134.184 Date: 18/Jun/2006:12:29	Total Number of Records : 6323	
ip: 83.77.134.184 Date: 18/Jun/2006:12:29	Interesting Records: 513	
ip: 83.77.134.184 Date: 18/Jun/2006:12:29		
Date: 18/Jun/2006:12:29	Information :	
	ip: 83.77.134.184	
	Date: 18/Jun/2006:12:29	
(PWUD: Data preprocessed for Sequential Patterns	< <u> </u>	>
	(PWUD: Data preprocessed for Sequential Patterns	

Figure 7. WUM toolbox: Results after preprocessing (NASA Log file, Aug 1995)

TABLE I.	RES
----------	-----

RESULTS AFTER PREPROCESSING

Website	Duration	Original Size	Size after Preprocessing	% Reduction in Size	No. of Sessions	No. of Users
NASA	1-10 <sup>th</sup> Aug 95	75361 bytes (7.6MB)	20362 bytes	72.98%	6821	5421
NASA	20-24 <sup>th</sup> July 95	205532 bytes (20.6MB)	57092 bytes	72.22%	16810	12525
Academic Site	12-28 <sup>th</sup> May 2001	28972 bytes (2.9MB)	5043 bytes	82.5%	1645	936

# IV. COMPARISON OF PREPROCESSING METHODOLOGIES

After illustrating the use of our preprocessing methodology through different processes, we present in this section the main related works in this domain. In the recent years, there has been much research on Web usage mining [3,4,5,6,7,8,9,10,11,12,13,14,15,16]. However, as described below, data preprocessing in WUM has received far less attention than it deserves. Methods for user identification, sessionizing, page view identification, path completion, and episode identification are presented in [3]. However, some of the heuristics proposed are not appropriate for larger and more complex Web sites. We compared our preprocessing methodology with the preprocessing described in other general WUM research works [3, 9, 10, 11, 12, 15 and 16]. The results of this comparison are provided in Table 3. The comparison Table 3 focuses only on the data preprocessing step and it shows how different preprocessing features were implemented in the main related works.

# V. CONCLUSIONS

WUM is intended for Web site authors and administrators who want to improve the organization of their Web documents and adapt it better to the needs of the information consumers. The proposed preprocessing methodology is more complete because it offers the possibility of analyzing jointly multiple Web server logs. It employs effective heuristics for detecting and eliminating Web robot requests. It proposes a relational database model for storing the structured information about the Web site, its usage and its users with many aggregations.

## VI. FUTURE WORK

There are a number of unsolved technical problems and open issues at the stage of data collection & preprocessing. New techniques and possibly new models for acquiring data are needed. A Poll by KDnuggets (15/3/2000 - 30/3/2000) revealed that, about 70% of the users consider Web mining as a compromise of their privacy. Thus it is imperative that new Web usage mining tools are transparent to the user by providing access to the data collected and clarifying the use of these data as well as the potential benefits for the user. Preprocessing methodology can be further extended by using site maps and semantic topics of Web pages for page view and episode identification.

TABLE II. USER SESSIONS								
Session Id	IP Address	Date & Time	URL Accessed					
9	128.102.204.243	1995-07-22 01:16:58	/shuttle/missions/sts-73/mission-sts-73.html					
9	128.102.204.243	1995-07-22 01:17:25	/shuttle/missions/sts-74/mission-sts-74.html					
9	128.102.204.243	1995-07-22 01:17:38	/shuttle/missions/sts-72/mission-sts-72.html					
9	128.102.204.243	1995-07-22 01:17:45	/shuttle/missions/sts-75/mission-sts-75.html					
9	128.102.204.243	1995-07-22 01:17:52	/shuttle/missions/sts-76/mission-sts-76.html					
9	128.102.204.243	1995-07-22 01:17:58	/shuttle/missions/sts-77/mission-sts-77.html					
9	128.102.204.243	1995-07-22 01:18:05	/shuttle/missions/sts-78/mission-sts-78.html					
10	128.102.210.40	1995-07-20 23:27:49	/shuttle/countdown/countdown.html					
10	128.102.210.40	1995-07-20 23:28:11	/shuttle/technology/sts-newsref/stsref-toc.html					
10	128.102.210.40	1995-07-20 23:28:57	/shuttle/technology/sts-newsref/sts_mes.html					
10	128.102.210.40	1995-07-20 23:29:11	/shuttle/countdown/liftoff.html					
10	128.102.210.40	1995-07-20 23:30:18	/shuttle/missions/sts-69/mission-sts-69.html					
11	128.102.210.40	1995-07-21 01:58:47	/shuttle/countdown/countdown.html					
11	128.102.210.40	1995-07-21 01:59:12	/shuttle/countdown/liftoff.html					

TABLE III.	COMPARISON OF PREPROCESSING METHODOLOGIES
TADLL III.	COMINARISON OF TREE ROCESSING METHODOLOGIES

Related		Data Source			Data Cleaning			Data Formatting & Structuring				
work	Site Map	Site Semantic	Multiple Servers	Merging	Anonym -ization	Removing Images	Removing Web Robots	User ID	Session ID	Visit ID	Generalization & Aggregation	
Berendt [15]						~			P	H <sub>Visit</sub>		
Chen [12]	V											
Cooley [3]	V				V	~	~	Login	IP, Agent	H <sub>Visit</sub> H <sub>Ref</sub>		
Fu [11]						V			P	$\mathbf{H}_{\mathrm{Visit}}$	1	
Krishnapuram [9]						V			IP			
Shahabi [10]	V				V				IP, Session ID	H <sub>Visit</sub> H <sub>Page</sub>		
Becker[16]						V		Login	Login	$H_{Ref}$		
Our Method			V	V	V	V	~	IP,OS Agent	IP, Agent	H <sub>Visit</sub> H <sub>Page</sub>	$\checkmark$	

httpd,

## REFERENCES

- [1] Configuration files of W3C http://www.w3.org/Daemon/User/Config/ (1995).
- [2] W3C Extended Log File Format, http://www.w3.org/TR/WDlogfile.html (1996).
- [3] J. Srivastava, R. Cooley, M. Deshpande, P.-N. Tan, Web usage mining: discovery and applications of usage patterns from web data, SIGKDD Explorations, 1(2), 2000, 12–23
- [4] R. Kosala, H. Blockeel, Web mining research: a survey, SIGKDD: SIGKDD explorations: newsletter of the special interest group (SIG) on knowledge discovery & data mining, ACM 2 (1), 2000, 1–15
- [5] R. Kohavi, R. Parekh, Ten supplementary analyses to improve ecommerce web sites, in: Proceedings of the Fifth WEBKDD workshop, 2003.
- [6] B. Mobasher R. Cooley, and J. Srivastava, Creating Adaptive Web Sites through usage based clustering of URLs, in IEEE knowledge & Data Engg work shop (KDEX'99), 1999
- [7] Bettina Berendt, Web usage mining, site semantics, and the support of navigation, in Proceedings of the Workshop "WEBKDD'2000 -Web Mining for E-Commerce - Challenges and Opportunities", 6th ACM SIGKDD Int. Data Source Data Cleaning Data Formatting & Structuring
- [8] B. Berendt and M. Spiliopoulou. Analysis of Navigation Behaviour in Web Sites Integrating Multiple Information Systems. VLDB, 9(1), 2000, 56-75

- [9] Joshi and R. Krishnapuram. On Mining Web Access Logs. In ACM SIGMOD Workshop on Research Issues in Data Mining and Knowledge Discovery, pages 2000, 63- 69
- [10] Shahabi and F. B. Kashani. A Framework for Efficient and Anonymous Web Usage Mining Based on Client-Side Tracking, Third International Workshop.
- [11] Y. Fu, K. Sandhu, and M. Shih. A Generalization-Based Approach to Clustering of Web Usage Sessions
- [12] M. S. Chen, J. S. Park, and P. S. Yu. Efficient Data Mining for Path Traversal Patterns. Knowledge and Data Engineering, 10(2), 1998, 209-221
- [13] B. Mobasher, H. Dai, T. Luo, and M. Nakagawa. Discovery and Evaluation of Aggregate Usage Profiles for Web Personalization. Data Mining and Knowledge Discovery, 6(1), 2002, 61-82,
- [14] M. El-Sayed, C. Ruiz, and E. A. Rundensteiner. FS-Miner: Efficient and Incremental Mining of Frequent Sequence Patterns in Web Logs.
- [15] B. Berendt, B. Mobasher, M. Nakagawa, and M. Spiliopoulou. The Impactof Site Structure and User Environment on Session reconstruction in Web Usage Analysis. In Proceedings of the Forth WebKDD 2002 Workshop, at the ACM-SIGKDD Conference on Knowledge Discovery in Databases (KDD'2002), Edmonton, Alberta, Canada, 2002
- [16] C. Marquardt, K. Becker, and D. Ruiz. A Pre-Processing Tool for Web Usage Mining in the Distance Education Domain.