HIGH DEGREE VERTICES, EIGENVALUES AND DIAMETER OF RANDOM APOLLONIAN NETWORKS

ALAN FRIEZE AND CHARALAMPOS E. TSOURAKAKIS

ABSTRACT. Upon the discovery of power laws [9, 17, 31], a large body of work in complex network analysis has focused on developing generative models of graphs which mimick real-world network properties such as skewed degree distributions [31], small diameter [3] and large clustering coefficients [40, 49]. Most of these models belong either to the stochastic, e.g., [9, 14, 21, 42], or the strategic e.g., [6, 7, 15, 30], family of network formation models.

Despite the fact that planar graphs arise in numerous real-world settings, e.g., in road and railway maps, in printed circuits, in chemical molecules, in river networks [10, 43], comparably less attention has been devoted to the study of planar graph generators. In this work we analyze basic properties of Random Apollonian Networks [51, 52], a popular stochastic model which generates planar graphs with power law properties.

Specifically, let k be a constant and $\Delta_1 \geq \Delta_2 \geq ... \geq \Delta_k$ be the degrees of the k highest degree vertices. We prove that at time t, for any function f with $f(t) \to +\infty$ as $t \to +\infty$, $\frac{t^{1/2}}{f(t)} \leq \Delta_1 \leq f(t)t^{1/2}$ and for $i = 2, ..., k = O(1), \frac{t^{1/2}}{f(t)} \leq \Delta_i \leq \Delta_{i-1} - \frac{t^{1/2}}{f(t)}$ with high probability (*whp*). Then, we show that the k largest eigenvalues of the adjacency matrix of this graph satisfy $\lambda_k = (1 \pm o(1))\Delta_k^{1/2}$ whp. Furthermore, we prove a refined upper bound on the asymptotic growth of the diameter, i.e., that whp the diameter $d(G_t)$ at time t satisfies $d(G_t) \leq \rho \log t$ where $\frac{1}{\rho} = \eta$ is the unique solution greater than 1 of the equation $\eta - 1 - \log \eta = \log 3$. Finally, we investigate other properties of the model.

1. INTRODUCTION

In recent years, a considerable amount of research has focused on the study of graph structures arising from technological, biological and sociological systems. Graphs are the tool of choice in modeling such systems since the latter are typically described as a set of pairwise interactions. Important examples of such datasets are the Internet graph (vertices are routers, edges correspond to physical links), the Web graph (vertices are web pages, edges correspond to hyperlinks), social networks (vertices are humans, edges correspond to friendships), information networks like Facebook and LinkedIn (vertices are accounts, edges correspond to online friendships), biological networks (vertices are proteins, edges correspond to protein interactions), math collaboration network (vertices are mathematicians, edges correspond to collaborations) and many more.

Towards the end of the '90s, a series of papers observed that the classic models of random graphs introduced by Erdös and Rényi [28, 29] and Gilbert [35] did not explain the empirical properties of real-world networks [9, 17, 31]. Typical properties of such networks include skewed degree distributions [31], large clustering coefficients [40, 49] and small average distances [3, 49], a phenomenon typically referred to as "small worlds".

¹⁹⁹¹ Mathematics Subject Classification. 68R10, 68R05, 68P05.

Key words and phrases. Complex networks; Random Apollonian Networks/Stacked Polytopes/Planar 3-trees; Degrees; Eigenvalues; Diameter.

Skewed degree distributions have widely been modeled as power laws: the proportion of vertices of a given degree follows an approximate inverse power law, i.e., the proportion of vertices of degree k is approximately $Ck^{-\alpha}$.

Understanding the properties of real world networks has attracted considerable research interest in the recent years [19]. A large body of work has focused on finding models which generate graphs which mimick real world networks. Most of the existing work on network formation models falls into the stochastic and the strategic categories. Kronecker graphs [42], the Cooper-Frieze model for the Web graph [21], the Aiello-Chung-Lu model [1], Protean graphs [46] and numerous other models belong to the former category. The strategic approach has its origins in the work of Boorman [15], Aumann [6] and Aumann and Myerson [7] and a variety of models fall into this category, e.g., the Fabrikant-Koutsoupias-Papadimitriou model [30]. Despite the large amount of work on models which generate power law graphs, a considerably smaller amount of work has focused on generative models for planar graphs. Planar graphs have been studied mainly in the context of transportation networks and occur in numerous real-world problems: modelling city streets [27, 43], crowd simulations [37], river networks, railway and road maps printed circuits, chemical molecules, see also [10] and references therein.

In this work, we prove fundamental properties of Random Apollonian Networks (RANs) [52], a popular model of planar graphs with power law properties [38]. We use the symbol G_t to denote the random graph at time t. The details of the model are exposed in Section 2. Specifically our main results are the following theorems:

Theorem 1 (Highest k Degrees). Let $\Delta_1 \ge \Delta_2 \ge \ldots \ge \Delta_k$ be the k highest degrees of the Random Apollonian Network G_t at time t where k is a fixed positive integer. Also, let f(t) be a function such that $f(t) \to +\infty$ as $t \to +\infty$. Then whp

$$\frac{t^{1/2}}{f(t)} \le \Delta_1 \le t^{1/2} f(t)$$

and for i = 2, ..., k

$$\frac{t^{1/2}}{f(t)} \le \Delta_i \le \Delta_{i-1} - \frac{t^{1/2}}{f(t)}$$

The growing function f(t) cannot be removed, see [32]. Using Theorem 1 we relate the highest k degrees and eigevalues.

Theorem 2 (Largest k Eigenvalues). Let $\lambda_1 \ge \lambda_2 \ge \ldots \ge \lambda_k$ be the largest k eigenvalues of the adjacency matrix of G_t . Then whp $\lambda_i = (1 \pm o(1))\sqrt{\Delta_i}$.

Also, we prove the following theorem for the diameter.

Theorem 3 (Diameter). The diameter $d(G_t)$ of G_t satisfies in probability $d(G_t) \le \rho \log t$ where $\frac{1}{\rho} = \eta$ is the unique solution greater than 1 of the equation $\eta - 1 - \log \eta = \log 3$.

The outline of the paper is as follows: in Section 2 we describe the model and discuss existing work on RANs. In Sections 3 and 4 we prove Theorems 1 and 2 respectively. In Section 5 we give a simple proof for the asymptotic growth of the diameter and prove Theorem 3. Finally in Section 6 we investigate another property of the model. Finally, in Section 7 we conclude by proposing several problems for future work.

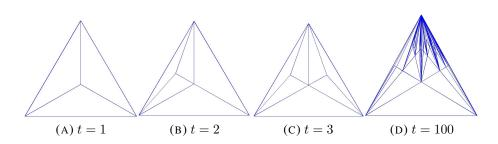


FIGURE 1. Snapshots of a Random Apollonian Network (RAN) at: (a) t = 1 (b) t = 2 (c) t = 3 (d) t = 100.

2. RANDOM APOLLONIAN NETWORKS

Apollonius of Perga was a Greek geometer and astronomer noted for his writings on conic sections. Apollonius introduced the problem of space filling packing of spheres which in its classical solution, the Apollonian packing -see [36] for remarkable properties of Apollonian circles-, exhibits a power law behavior. Specifically, the circle size distribution follows a power law with exponent of about 1.3 [16]. Apollonian Networks (ANs) were introduced in [4] and independently in [26]. Zhou et al. [52] introduced the Random Apollonian Networks (RANs) and gave formulae for their order, size, degree distribution (using heuristic arguments), clustering coefficient and diameter. High dimensional RANs were introduced in [51]. The degree distribution of RANs was shown to follow a power law in [50, 52]. Other properties have also been analyzed, e.g., average distance of two vertices [12], properties of the connectivity profile [24]. Zhou et al. [52] proposed a simple rule that generates a random two-dimensional Apollonian networks with very large clustering coefficient. RANs are planar 3-trees, a special case of random k-trees [39]. The general result of the degree distribution of random k-trees was proved by Cooper & Uehara and Gao [22, 33]. In RANs –in contrast to the general model of random k trees- the random k clique chosen at each step has never previously been selected. For example in the two dimensional case any chosen triangular face is being subdivided into three new triangular faces by connecting the incoming vertex to the vertices of the boundary. Random k-trees due to their power law properties have been proposed as a model for complex networks, see, e.g., [22, 34] and references therein. Recently, a variant of k-trees, namely ordered increasing k-trees has been proposed and analyzed in [45].

An example of a two dimensional RAN is shown in Figure 1. The RAN generator takes as input a parameter T_{max} equal to the number of iterations the algorithm will perform and runs as follows:

- Let G_0 be a triangle (1, 2, 3) embedded on the plane, e.g., as an equilateral triangle.
- for $t \leftarrow 1$ to T_{\max} :
 - Sample a face $F_t = (i, j, k)$ of the planar graph G_{t-1} uniformly at random.
 - Insert the vertex t + 3 inside this face (e.g., in the barycenter of the corresponding triangle) and draw the three edges (i, t + 3), (j, t + 3), (k, t + 3), e.g., as straight lines.

It's worth pointing out why we expect this model to yield a power law degree distribution: consider any vertex v at some time t. Vertex v sees a wheel graph around it (except for vertices 1,2,3 who see a wheel modulo one edge) as Figure 2 shows. Since we pick a face uniformly at random the probability that v increases its degree by 1 is (roughly) proportional to its degree. Therefore, we expect this process to result in a graph, which

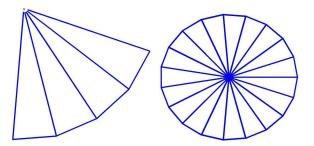


FIGURE 2. What each vertex v sees at time t: (a) Vertices 1, 2, 3 (b) The other vertices $\{4, \ldots, t+3\}$. Since we pick a face uniformly at random the probability that the degree of v increases by one is (roughly) proportional to its degree. Therefore, we expect this process to generate a planar graph with properties similar to those generated by a preferential attachment process.

is obviously planar, and which whp^{-1} has properties similar to those generated by a preferential attachment process [9]. Therefore, it should not come as a surprise that existing techniques developed in the context of preferential attachment models can be adapted to solve problems concerning the structure of Random Apollonian Networks.

Finally, we shall make use of the following formulae for the number of vertices (n_t) , edges (m_t) and faces (F_t) at time t in a RAN G_t :

$$n_t = t + 3, m_t = 3t + 3, F_t = 2t + 1.$$

Note that a RAN is a maximal planar graph since for any planar graph $m_t \leq 3n_t - 6 \leq 3t + 3$.

3. HIGHEST DEGREE VERTICES: PROOF OF THEOREM 1

We decompose the proof of Theorem 1 into several lemmas which we prove in the following. The proof of Theorem 1 follows from Lemmas 2, 3, 4, 5, 6. We partition the vertices into three sets: those added before t_0 , before t_1 and after t_1 where $t_0 = \log \log \log (f(t))$ and $t_1 = \log \log (f(t))$. We define a supernode to be a collection of vertices and the degree of the supernode the sum of the degrees of its vertices.

Lemma 1. Let $d_t(s)$ denote the degree of vertex s at time t. and let $a^{(k)} = a(a+1) \dots (a+k-1)$ denote the rising factorial function. Then, for any positive integer k

$$\mathbb{E}\left[d_t(s)^{(k)}\right] \le \frac{(k+2)!}{2} \left(\frac{2t}{s}\right)^{\frac{k}{2}}.$$
(1)

Proof. We distinguish two types of vertices² since -as it can also be seen in Figure 2– the three initial vertices 1, 2, 3 have one face less than their degree whereas all other vertices have degree equal to the number of faces.

• Case 1 $s \ge 4$:

Note that $d_s(s) = 3$ and that $\frac{2t}{s} \ge \frac{2t-1}{2s-1}$. By conditioning successively we obtain

¹A sequence of events \mathcal{E}_n occurs with high probability whp if $\lim_{n \to +\infty} \Pr[\mathcal{E}_n] = 1$.

²Despite the fact that the results don't change asymptotically, we treat both cases in Lemma 1. This analysis will be omitted in the subsequent lemmas.

$$\begin{split} \mathbb{E}\left[d_{t}(s)^{(k)}\right] &= \mathbb{E}\left[\mathbb{E}\left[d_{t}(s)^{(k)}|d_{t-1}(s)\right]\right] \\ &= \mathbb{E}\left[\left(d_{t-1}(s)\right)^{(k)}\left(1 - \frac{d_{t-1}(s)}{2t-1}\right) + \left(d_{t-1}(s) + 1\right)^{(k)}\frac{d_{t-1}(s)}{2t-1}\right] \\ &= \mathbb{E}\left[\left(d_{t-1}(s)\right)^{(k)}\left(1 - \frac{d_{t-1}(s)}{2t-1}\right) + \left(d_{t-1}(s)\right)^{(k)}\frac{d_{t-1}(s) + k}{d_{t-1}(s)}\frac{d_{t-1}(s)}{2t-1}\right] \\ &= \mathbb{E}\left[\left(d_{t-1}(s)\right)^{(k)}\right]\left(1 + \frac{k}{2t-1}\right) = \dots = 3^{(k)}\prod_{t'=s+1}^{t}\left(1 + \frac{k}{2t'-1}\right) \\ &\leq 3^{(k)}\exp\left(\sum_{t'=s+1}^{t}\frac{k}{2t'-1}\right) \leq 3^{(k)}\exp\left(k\int_{s}^{t}\frac{dx}{2x-1}\right) \\ &\leq \frac{(k+2)!}{2}\exp\left(k\log\frac{2t-1}{2s-1}\right) \leq \frac{(k+2)!}{2}\left(\frac{2t}{s}\right)^{\frac{k}{2}}. \end{split}$$

Note that initially the degree of any such vertex is 2. For any $k \ge 0$

$$\mathbb{E}\left[d_{t}(s)^{(k)}\right] = \mathbb{E}\left[\mathbb{E}\left[d_{t}(s)^{(k)}|d_{t-1}(s)\right]\right]$$
$$= \mathbb{E}\left[\left(d_{t-1}(s)\right)^{(k)}\left(1 - \frac{d_{t-1}(s) - 1}{2t - 1}\right) + \left(d_{t-1}(s) + 1\right)^{(k)}\frac{d_{t-1}(s) - 1}{2t - 1}\right]$$
$$= \mathbb{E}\left[\left(d_{t-1}(s)\right)^{(k)}\left(1 + \frac{k}{2t - 1}\right) - \left(d_{t-1}(s)\right)^{(k)}\frac{k}{(2t - 1)d_{t-1}(s)}\right]$$
$$\leq \mathbb{E}\left[\left(d_{t-1}(s)\right)^{(k)}\right]\left(1 + \frac{k}{2t - 1}\right) \leq \ldots \leq \frac{(k + 2)!}{2}\left(\frac{2t}{s}\right)^{\frac{k}{2}}.$$

Lemma 2. The degree X_t of the supernode V_{t_0} of vertices added before time t_0 is at least $t_0^{1/4}\sqrt{t}$ whp.

Proof. We consider a modified process \mathcal{Y} coupled with the RAN process, see also Figure 3. Specifically, let Y_t be the modified degree of the supernode in the modified process \mathcal{Y} which is defined as follows: for any type of insertion in the original RAN process –note there exist three types of insertions with respect to how the degree X_t of the supernode (black circle) gets affected, see also Figure 3– Y_t increases by 1. We also define $X_{t_0} = Y_{t_0}$. Note that $X_t \geq Y_t$ for all $t \geq t_0$. Let $d_0 = X_{t_0} = Y_{t_0} = 6t_0 + 6$ and $p^* = \Pr[Y_t = d_0 + r|Y_{t_0} = d_0]$.

The following technical claim is proved in the Appendix 7.

Claim 1.

$$p^* \le \binom{d_0 + r - 1}{d_0 - 1} \left(\frac{2t_0 + 3}{2t + 1}\right)^{d_0/2} e^{\frac{3}{2} + t_0 - \frac{d_0}{2} + \frac{2r}{3\sqrt{t}}}$$

Let \mathcal{A}_1 denote the event that the supernode consisting of the first t_0 vertices has degree Y_t in the modified process \mathcal{Y} less than $t_0^{1/4}\sqrt{t}$. Note that since $\{X_t \leq t_0^{1/4}\sqrt{t}\} \subseteq \{Y_t \leq t_0^{1/4}\sqrt{t}\}$ it suffices to prove that $\Pr\left[Y_t \leq t_0^{1/4}\sqrt{t}\right] = o(1)$. Using Claim 1 we obtain

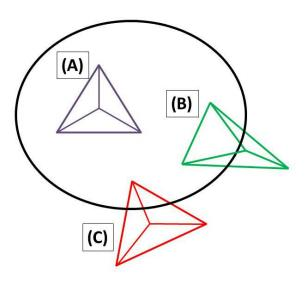


FIGURE 3. Coupling of Lemma 2.

$$\begin{aligned} \mathbf{Pr}\left[\mathcal{A}_{1}\right] &\leq \sum_{r=0}^{t_{0}^{1/4}\sqrt{t}-(6t_{0}+6)} {\binom{r+6t_{0}+5}{6t_{0}+5}} {\binom{2t_{0}+3}{2t+1}}^{3t_{0}+3} e^{-\frac{3}{2}-2t_{0}+\frac{2t_{0}^{1/4}}{3}} \\ &\leq t_{0}^{1/4} t^{1/2} \frac{\left(t_{0}^{1/4} t^{1/2}\right)^{6t_{0}+5}}{(6t_{0}+5)!} {\left(\frac{2t_{0}+3}{2t+1}\right)}^{3t_{0}+3} e^{-\frac{3}{2}-2t_{0}+\frac{2t_{0}^{1/4}}{3}} \\ &\leq \left(\frac{t}{2t+1}\right)^{3t_{0}+3} \frac{t_{0}^{3t_{0}/2+3/2} (2t_{0}+3)^{3t_{0}+3}}{(6t_{0}+5)^{6t_{0}+5}} e^{4t_{0}+7/2+2/3t_{0}^{1/4}} \\ &\leq 2^{-(3t_{0}+3)} \frac{e^{4t_{0}+7/2+2/3t_{0}^{1/4}}}{(6t_{0}+5)^{\frac{3}{2}t_{0}+\frac{1}{2}}} = o(1). \end{aligned}$$

Lemma 3. No vertex added after t_1 has degree exceeding $t_0^{-2}t^{1/2}$ whp.

Proof. Let A_2 denote the event that some vertex added after t_1 has degree exceeding $t_0^{-2}t^{1/2}$. We use a union bound, a third moment argument and Lemma 1 to prove that $\Pr[A_2] = o(1)$. Specifically

$$\begin{aligned} \mathbf{Pr}\left[\mathcal{A}_{2}\right] &\leq \sum_{s=t_{1}}^{t} \mathbf{Pr}\left[d_{t}(s) \geq t_{0}^{-2} t^{1/2}\right] = \sum_{s=t_{1}}^{t} \mathbf{Pr}\left[d_{t}(s)^{(3)} \geq (t_{0}^{-2} t^{1/2})^{(3)}\right] \\ &\leq t_{0}^{6} t^{-3/2} \sum_{s=t_{1}}^{t} \mathbb{E}\left[d_{t}(s)^{(3)}\right] \leq 5! \sqrt{2} t_{0}^{6} \sum_{s=t_{1}}^{t} s^{-3/2} \leq 5! 2\sqrt{2} t_{0}^{6} t_{1}^{-1/2} = o(1). \end{aligned}$$

Lemma 4. No vertex added before t_1 has degree exceeding $t_0^{1/6} t^{1/2}$ whp.

Proof. Let \mathcal{A}_3 denote the event that some vertex added before t_1 has degree exceeding $t_0^{1/6}t^{1/2}$. We use again a third moment argument and Lemma 1 to prove that $\Pr[\mathcal{A}_3] = o(1)$.

$$\begin{aligned} \mathbf{Pr}\left[\mathcal{A}_{3}\right] &\leq \sum_{s=1}^{t_{1}} \mathbf{Pr}\left[d_{t}(s) \geq t_{0}^{1/6} t^{1/2}\right] = \sum_{s=1}^{t_{1}} \mathbf{Pr}\left[d_{t}(s)^{(3)} \geq (t_{0}^{1/6} t^{1/2})^{(3)}\right] \\ &\leq t_{0}^{-1/2} t^{-3/2} \sum_{s=1}^{t_{1}} \mathbb{E}\left[d_{t}(s)^{(3)}\right] \leq t_{0}^{-1/2} t^{-3/2} \sum_{s=1}^{t_{1}} 5! \sqrt{2} \frac{t^{3/2}}{s^{3/2}} \\ &\leq 5! \sqrt{2} \zeta(3/2) t_{0}^{-1/2} = o(1) \end{aligned}$$

where $\zeta(3/2) = \sum_{s=1}^{+\infty} s^{-3/2} \approx 2.612.$

Lemma 5. The k highest degrees are added before t_1 and have degree Δ_i bounded by $t_0^{-1}t^{1/2} \leq \Delta_i \leq t_0^{1/6}t^{1/2}$ whp.

Proof. For the upper bound it suffices to show that $\Delta_1 \leq t_0^{1/6} t^{1/2}$. This follows immediately by Lemmas 3 and 4. The lower bound follows directly from Lemmas 2, 3 and 4. Assume that at most k - 1 vertices added before t_1 have degree exceeding the lower bound $t_0^{-1} t^{1/2}$. Then the total degree of the supernode formed by the first t_0 vertices is $O(t_0^{1/6}\sqrt{t})$. This contradicts Lemma 2. Finally, since each vertex $s \geq t_1$ has degree at most $t_0^{-2}\sqrt{t} \ll t_0^{-1} t^{1/2}$ the k highest degree vertices are added before t_1 whp.

Lemma 6. The k highest degrees satisfy $\Delta_i \leq \Delta_{i-1} - \frac{\sqrt{t}}{f(t)}$ whp.

Proof. Let \mathcal{A}_4 denote the event that there are two vertices among the first t_1 with degree $t_0^{-1}t^{1/2}$ and within $\frac{\sqrt{t}}{f(t)}$ of each other. By the definition of conditional probability and Lemma 3

$$\mathbf{Pr}\left[\mathcal{A}_{4}\right] = \mathbf{Pr}\left[\mathcal{A}_{4}|\bar{\mathcal{A}}_{3}\right]\mathbf{Pr}\left[\bar{\mathcal{A}}_{3}\right] + \mathbf{Pr}\left[\mathcal{A}_{4}|\mathcal{A}_{3}\right]\mathbf{Pr}\left[\mathcal{A}_{3}\right] \le \mathbf{Pr}\left[\mathcal{A}_{4}|\bar{\mathcal{A}}_{3}\right] + o(1)$$

it suffices to show that $\Pr \left[\mathcal{A}_4 | \bar{\mathcal{A}}_3 \right] = o(1)$. Note that by a simple union bound

$$\Pr\left[\mathcal{A}_{4}\right] \leq \sum_{1 \leq s_{1} < s_{2} \leq t_{1}} \sum_{l=-\frac{\sqrt{t}}{f(t)}}^{\frac{\sqrt{t}}{f(t)}} p_{l,s_{1},s_{2}} = O\left(t_{1}^{2} \frac{\sqrt{t}}{f(t)} \max p_{l,s_{1},s_{2}}\right)$$

where $p_{l,s_1,s_2} = \mathbf{Pr} \left[d_t(s_1) - d_t(s_2) = l | \bar{\mathcal{A}}_3 \right].$

We consider two cases and we show that in both cases $\max p_{l,s_1,s_2} = o(\frac{f(t)}{t_1^2\sqrt{t}}).$ • CASE 1 $(s_1, s_2) \notin E(G_t)$:

Note that at time t_1 there exist $m_{t_1} = 3t_1 + 3 < 4t_1$ edges in G_{t_1} .

$$p_{l,s_1,s_2} \le \sum_{r=t_0^{-1}t^{1/2}}^{t_0^{1/6}t^{1/2}} \sum_{d_1,d_2=3}^{4t_1} \mathbf{Pr}\left[d_t(s_1) = r \land d_t(s_2) = r - l | d_{t_1}(s_1) = d_1, d_{t_1}(s_2) = d_2\right]$$
(2)

$$\leq t_{0}^{1/6} t^{1/2} \sum_{d_{1},d_{2}=3}^{4t_{1}} {\binom{2t_{0}^{1/6}t^{1/2}}{d_{1}-1}} {\binom{2t_{0}^{1/6}t^{1/2}}{d_{2}-1}} {\binom{\frac{2t_{0}+3}{2t+1}}{(t_{1}+t_{2})^{2}}} e^{\frac{3}{2}+t_{1}+\frac{2t_{0}^{1/6}}{3}}$$
(3)
$$\leq t_{0}^{1/6} t^{1/2} \sum_{d_{1},d_{2}=3}^{4t_{1}} {(2t_{0}^{1/6}t^{1/2})^{d_{1}+d_{2}-2}} {\binom{2t_{0}+3}{2t+1}} {\binom{(d_{1}+d_{2})^{2}}{2t+1}}} e^{2t_{1}}$$

$$\leq t_{0}^{1/6} t^{1/2} e^{2t_{1}} t_{1}^{2} {(2t_{0}^{1/6}t^{1/2})^{8t_{1}-2}} {\binom{2t_{0}+3}{2t+1}} {\binom{4t_{1}}{2t+1}}^{4t_{1}}$$

$$= t_{0}^{4t_{1}/3+1/6} t^{-1/2} e^{2t_{1}} t_{1}^{2} 2^{8t_{1}} {(2t_{0}+3)^{4t_{1}}} {\binom{t}{2t+1}}^{4t_{1}}$$

$$= o {\binom{f(t)}{t_{1}^{2}\sqrt{t}}}$$

Note that we omitted the tedious calculation justifying the transition from (2) to (3) since calculating the upper bound of the joint probability distribution is very similar to the calculation of Lemma 2.

• Case 2 $(s_1, s_2) \in E(G_t)$:

Notice that in any case (s_1, s_2) share at most two faces (which may change over time). Note that the two connected vertices s_1, s_2 share a common face only if $s_1, s_2 \in \{1, 2, 3\}^3$. Consider the following modified process \mathcal{Y}' : whenever an incoming vertex "picks" one of the two common faces we don't insert it. We choose two other faces which are not common to s_1, s_2 and add one vertex in each of those. Notice that the number of faces increases by 1 for both s_1, s_2 as in the original process and the difference of the degrees remains the same. An algebraic manipulation similar to Case 1 gives the desired result.

4. LARGEST EIGENVALUES OF THE ADJACENCY MATRIX: PROOF OF THEOREM 2

In complex network analysis the spectrum of the adjacency matrix is an important aspect of the network or –more generally– of the network model with several applications, e.g., triangle counting [48]. To the best of our knowledge the spectrum of Random Apollonian Networks has been studied only experimentally [5]. Here, we prove Theorem 2. We decompose the proof of the main theorem in Lemmas 7, 8, 9, 10.

Having computed the highest degrees of a RAN in Section 3, eigenvalues are computed by adapting existing techniques [44, 20], see also [32] for a closely related analysis, and taking into account the special properties of the model. We decompose the proof of Theorem 2 in four lemmas. Specifically, in Lemmas 7, 8 we bound the degrees and co-degrees respectively. Having these bounds, we decompose the graph into a star forest and show in Lemmas 9 and 10 that its largest eigenvalues, which are $(1 \pm o(1))\sqrt{\Delta_i}$, dominate the eigenvalues of the remaining graph.

³We analyze the case where $s_1, s_2 \ge 4$. The other case is treated in the same manner.

We partition the vertices into three set S_1, S_2, S_3 . Specifically, let S_i be the set of vertices added after time t_{i-1} and at or before time t_i where

$$t_0 = 0, t_1 = t^{1/8}, t_2 = t^{9/16}, t_3 = t.$$

In the following we use the recursive variational characterization of eigenvalues [18]. Specifically, let A_G denote the adjacency matrix of a simple, undirected graph G and let $\lambda_i(G)$ denote the *i*-th largest eigenvalue of A_G . Then

$$\lambda_i(G) = \min_{S} \max_{x \in S, x \neq 0} \frac{x^T A_G x}{x^T x}$$

where S ranges over all (n - i + 1) dimensional subspaces of \mathbb{R}^n .

We shall use the following lemma in our proof, specifically in the proof of Lemma 9.

Lemma 7. For any $\epsilon > 0$ and any f(t) with $f(t) \to +\infty$ as $t \to +\infty$ the following holds whp : for all s with $f(t) \leq s \leq t$, for all vertices $r \leq s$, then $d_s(r) \leq s^{\frac{1}{2}+\epsilon}r^{-\frac{1}{2}}$.

Proof. Set $q = \left\lceil \frac{4}{\epsilon} \right\rceil$. We use Lemma 1, a simple union bound and Markov's inequality to obtain:

$$\begin{aligned} \mathbf{Pr}\left[\bigcup_{s=f(t)}^{t} \cup_{r=1}^{s} \{d_{s}(r) \geq s^{1/2+\epsilon} r^{-1/2}\}\right] &\leq \sum_{s=f(t)}^{t} \sum_{r=1}^{s} \mathbf{Pr}\left[d_{s}(r)^{(q)} \geq (s^{1/2+\epsilon} r^{-1/2})^{(q)}\right] \\ &\leq \sum_{s=f(t)}^{t} \sum_{r=1}^{s} \mathbf{Pr}\left[d_{s}(r)^{(q)} \geq (s^{-(q/2+q\epsilon)} r^{q/2})\right] \\ &\leq \sum_{s=f(t)}^{t} \sum_{r=1}^{s} \frac{(q+2)!}{2} \left(\frac{2s}{r}\right)^{q/2} s^{-q/2} s^{-q\epsilon} r^{q/2} \\ &= \frac{(q+2)!}{2} 2^{q/2} \sum_{s=f(t)}^{t} s^{1-q\epsilon} \\ &\leq \frac{(q+2)!}{2} 2^{q/2} \int_{f(t)-1}^{t} x^{1-q\epsilon} \, \mathrm{d}x \\ &\leq \frac{(q+2)!}{2(q\epsilon-2)} 2^{q/2} (f(t)-1)^{2-q\epsilon} = o(1). \end{aligned}$$

Lemma 8. Let S'_3 be the set of vertices in S_3 which are adjacent to more than one vertex of S_1 . Then $|S'_3| \leq t^{1/6}$ whp.

Proof. First, observe that when vertex s is inserted it becomes adjacent to more than one vertex of S_1 if the face chosen by s has at least two vertices in S_1 . We call the latter property \mathcal{A} and we write $s \in \mathcal{A}$ when s satisfies it. At time t_1 there exist $2t_1 + 1$ faces total, which consist of faces whose three vertices are all from S_1 . At time $s \ge t_2$ there can be at most $6t_1 + 3$ faces with at least two vertices in S_1 since each of the original $2t_1 + 1$ faces can give rise to at most 3 new faces with at least two vertices in s_1 . Consider a vertex $s \in S_3$, i.e., $s \ge t_2$. By the above argument, $\Pr[|N(s) \cap S_1| \ge 2] \le \frac{6t_1+3}{2t+1}$. Writing $|S'_3|$

as a sum of indicator variables, i.e., $|S'_3| = \sum_{s=t_2}^t I(s \in A)$ and taking the expectation we obtain

$$\mathbb{E}\left[|S'_{3}|\right] \leq \sum_{s=t_{2}}^{t} \frac{6t_{1}+3}{2t+1} \leq (6t_{1}+3) \int_{t_{2}}^{t} (2x+1)^{-1} dx$$
$$\leq (3t^{\frac{1}{8}}+\frac{3}{2}) \ln \frac{2t+1}{2t_{2}+1} = o(t^{1/7})$$

By Markov's inequality:

$$\mathbf{Pr}\left[|S'_3| \ge t^{1/6}\right] \le \frac{\mathbb{E}\left[|S'_3|\right]}{t^{1/6}} = o(1).$$

Therefore, we conclude that $|S'_3| \leq t^{1/6} whp$.

Lemma 9. Let $F \subseteq G$ be the star forest consisting of edges between S_1 and $S_3 - S'_3$. Let $\Delta_1 \ge \Delta_2 \ge \ldots \ge \Delta_k$ denote the k highest degrees of G. Then $\lambda_i(F) = (1 - o(1))\sqrt{\Delta_i}$ whp.

Proof. It suffices to show that $\Delta_i(F) = (1 - o(1))\Delta_i(G)$ for $i = 1, \ldots, k$. Note that since the k highest vertices are inserted before t_1 whp, the edges they lose are the edges between S_1 and the ones incident to S'_3 and S_2 and we know how to bound the cardinalities of all these sets. Specifically by Lemma 8 $|S'_3| \leq t^{1/6}$ whp and by Theorem 1 the maximum degree in G_{t_1}, G_{t_2} is less than $t_1^{1/2+\epsilon_1} = t^{1/8}, t_2^{1/2+\epsilon_2} = t^{5/16}$ for $\epsilon_1 = 1/16, \epsilon_2 = 1/32$ respectively whp. Also by Theorem 1 $\Delta_i(G) \geq \frac{\sqrt{t}}{\log t}$. Hence, we obtain

$$\Delta_i(F) \ge \Delta_i(G) - t^{1/8} - t^{5/16} - t^{1/6} = (1 - o(1))\Delta_i(G).$$

To complete the proof of Theorem 2 it suffices to prove that $\lambda_1(H)$ is $o(\lambda_k(F))$ where H = G - F. We prove this in the following lemma. The proof is based on bounding maximum degree of appropriately defined subgraphs using Lemma 7 and then using standard inequalities from Spectral Graph Theory [18].

Lemma 10. $\lambda_1(H) = o(t^{1/4})$ whp.

Proof. From Gershgorin's theorem [47] the maximum eigenvalue of any graph is bounded by the maximum degree. We bound the eigenvalues of H by bounding the maximum eigenvalues of six different induced subgraphs. Specifically, let $H_i = H[S_i]$, $H_{ij} = H(S_i, S_j)$ where H[S] is the subgraph induced by the vertex set S and H(S, T) is the subgraph containing only edges with one vertex is S and other in T. We use Lemma 9 to bound $\lambda_1(H(S_1, S_3))$ and Lemma 8 for the other eigenvalues. We set $\epsilon = 1/64$.

$$\begin{split} \lambda_1(H_1) &\leq \Delta_1(H_1) \leq t_1^{1/2+\epsilon} = t^{33/512}.\\ \lambda_1(H_2) &\leq \Delta_1(H_2) \leq t_2^{1/2+\epsilon} t_1^{-1/2} = t^{233/1024}.\\ \lambda_1(H_3) &\leq \Delta_1(H_3) \leq t_3^{1/2+\epsilon} t_2^{-1/2} = t^{15/64}.\\ \lambda_1(H_{12}) &\leq \Delta_1(H_{12}) \leq t_2^{1/2+\epsilon} = t^{297/1024}.\\ \lambda_1(H_{23}) &\leq \Delta_1(H_{23}) \leq t_3^{1/2+\epsilon} t_1^{-1/2} = t^{29/64}.\\ \lambda_1(H_{13}) &\leq \Delta_1(H_{13}) \leq t^{1/6}. \end{split}$$

Therefore *whp* we obtain

$$\lambda_1(H) \le \sum_{i=1}^3 \lambda_1(H_i) + \sum_{i < j} \lambda_1(H_{i,j}) = o(t^{1/4}).$$

5. DIAMETER

As shown in Appendix B of [52] using physicist's methodology the diameter of a RAN is asymptotically upper bounded by a logarithmic factor $\log(t)$. Similarly, Zhang et al. [51] show that the diameter scales logarithmically. In the following we give a simple proof that the diameter $d(G_t)$ of the graph G_t created t steps is $O(\log t)$ whp and in Theorem 3 we give a refined upper bound for the diameter.

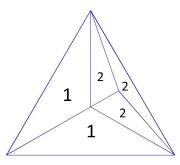


FIGURE 4. An instance of the process for t = 2. Each face is labelled with its depth.

We begin with a necessary definition for the proof of Claim 2. We define the *depth of* a face recursively. Initially we have one face α its depth is $depth(\alpha) = 1$. For each new face β created by picking a face γ , we have $depth(\beta) = depth(\gamma) + 1$. An example is shown in Figure 4, where each face is labelled with its corresponding depth.

Claim 2. The diameter $d(G_t)$ of the graph G_t created t steps is $O(\log t)$ whp.

Proof. Note that if k^* is the maximum depth of a face then $d(G_t) = O(k^*)$. Hence, we need to upper bound the depth of a given face after t rounds. Let $F_t(k)$ be the number of faces of depth k at time t, then:

$$\mathbb{E}\left[F_t(k)\right] = \sum_{1 \le t_1 < t_2 < \dots < t_k \le t} \prod_{j=1}^k \frac{1}{2t_j + 1} \le \frac{1}{k!} \left(\sum_{j=1}^t \frac{1}{2j+1}\right)^k \le \frac{1}{k!} \left(\frac{1}{2}\log t\right)^k \le \left(\frac{e\log t}{2k}\right)^{k+1}$$

By the first moment method we obtain $k^* = O(\log t)$ whp and hence $d(G_t) = O(\log t)$ whp.

The depth of a face can be formalized via a bijection between random ternary trees and RANs. Using this bijection we prove Theorem 3 which gives a refined upper bound on the asymptotic growth of the diameter.

Proof. Consider the random process which starts with a single vertex tree and at every step picks a random leaf and adds three children to it. Let T be the resulting tree after t steps. There exists a natural bijection between the RAN process and this process, see

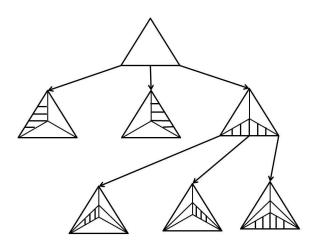


FIGURE 5. RANs as random ternary trees.

[23] and also Figure 5. The depth of T in probability is $\frac{\rho}{2} \log t$ where $\frac{1}{\rho} = \eta$ is the unique solution greater than 1 of the equation $\eta - 1 - \log \eta = \log 3$, see Broutin and Devroye [25], pp. 284-285. Note that the diameter $d(G_t)$ is at most twice the height of the tree and hence the result follows.

The above observation, i.e., the bijection between RANs and random ternary trees cannot be used to lower bound the diameter. A counterexample is shown in Figure 6 where the height of the random ternary tree can be made arbitrarily large but the diameter is 2. Albenque and Marckert proved in [2] that if v, u are two i.i.d. uniformly random internal vertices, i.e., $v, u \ge 4$, then the distance d(u, v) tends to $\frac{6}{11} \log n$ with probability 1 as the number of vertices n of the RAN grows to infinity. However, an exact expression of the asymptotic growth of the diameter to the best of our knowledge remains an open problem. Finally, it is worth mentioning that the diameter of the RAN grows faster asymptotically than the diameter of the classic preferential attachment model [9] which *whp* grows as $\frac{\log t}{\log \log t}$, see Bollobás and Riordan [13].

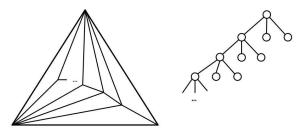


FIGURE 6. The height of the random ternary tree cannot be used to lower bound the diameter. The height of the random ternary tree can be arbitrarily large but the diameter is 2.

6. WAITING TIMES

Consider the three faces created after the insertion of the first point. Let's call the face which gets the first vertex A and the other two faces B, C, see also Figure 1(b). Also for simplicity of the notation let the configuration of Figure 1(b) correspond to time t = 0. Let X equal the number of steps until a new vertex picks face B or C. Clearly, $X \in \{1, 2, \ldots\}$. What is the expectation $\mathbb{E}[X]$? For any $t \ge 1$

$$\mathbf{Pr}[X > t] = \prod_{j=1}^{t} \frac{3 + 2(j-1)}{5 + 2(j-1)} = \frac{3}{2t+3}$$

Using now the fact that $\mathbb{E}[X] = \sum_{t=1}^{+\infty} \Pr[X \ge t] = 1 + \sum_{t=1}^{+\infty} \Pr[X > t]$ and substituting we obtain that $\mathbb{E}[X] = +\infty$.

7. CONCLUSIONS

In this work we studied several aspects of Random Apollonian Networks, namely the highest degree vertices, the spectrum, the diameter and the "waiting times". There are various research directions which we plan to address in future work. Indicatively, we report the following: (a) In contrast to the preferential attachment model, RAN have small separators. Specifically, by the Lipton-Tarjan theorem [41] we know the existence of a good separator of size $O(\sqrt{n})$. This is in accordance with the empirical observation that real world networks have good separators [11]. We plan to investigative the minimum size separator in future work. (b) Consider the natural process where an adversary with probability α at every step deletes a vertex from the network, e.g., uniformly at random or in a maliscious way. Under which conditions do we obtain a connected RAN? (c) What is the exact asymptotic expression for the diameter of G_t ?

ACKNOWLEDGMENTS

We would like to thank Luc Devroye and Alexis Darrasse for pointing out references [25] and [2, 45] respectively.

REFERENCES

- Aiello, W., Chung, F., Lu, L.: A random graph model for power law graphs Experimental Mathemathics, 10(1), 53-66, 2001
- [2] Albenque, M., Marckert, J.F.: Some families of increasing planar maps Electronic Journal of Probability, 13, pp. 1624-1671
- [3] Albert, R., Barabási, A., Jeong, H.: Diameter of the World Wide Web. Nature 401, pp. 103131, 1999
- [4] Andrade, J.S., Herrmann, H.J., Andrade, R.F.S., da Silva, L.R.: Apollonian networks: simultaneously scale-free, small world Euclidean, space filling, and with matching graphs Phys. Rev. Lett. 94 (2005) 018702.
- [5] Andrade, R.F.S., Miranda, J.G.V.: Spectral Properties of the Apollonian Network Physica A, 356, (2005)
- [6] Aumann, R.: Acceptable points in general cooperative n-person games Contributions to the theory of games IV, pp. 287-324, Princeton University Press, 1959
- [7] Aumann, R., Myerson, R.: Endogenous information of links between players and coalition: an application to the Shapley value Shapley Value, pp. 175-191, Cambridge University Press, 1988
- [8] Bala, V., Goyal, S.: A Noncooperative Model of Network Formation Econometrica, Econometric Society, vol. 68(5), pp. 1181-1230, 2000
- [9] Barabási, A., Albert, R.: Emergence of Scaling in Random Networks Science 286, pp. 509512, 1999
- [10] Barthélemy, M., Flammini, A.: Modeling Urban Street Patterns Physical Review Letters, 100(13), 138702(4), 2008
- [11] Blandford, D., Blelloch, G., Kash, I.: *Compact representations of separable graphs* Proceedings of the fourteenth annual ACM-SIAM symposium on Discrete algorithms (SODA '03), pp. 679-688, 2003
- [12] Bodini, O., Darrasse, A., Soria, M.: Distances in random Apollonian network structures Available at Arxiv http://arxiv.org/abs/0712.2129
- [13] Bollobás, B., Riordan, O.: The Diameter of a Scale-Free Random Graph Combinatorica, 2002
- [14] Bonato, A., Hadi, N, Horn, P., Pralat, P.: Models of Online Social Networks Internet Mathematics, to appear (2011)

- [15] Boorman, S.: A combinatorial optimization model of transmission of job information through contact networks Bell Journal of Economics, 6:216-249, 1975
- [16] Boyd, D.W.: The Sequence of Radii of the Apollonian Packing Mathematics of Computation, Vol. 19, pp. 249-254, 1982
- Broder, A., Kumar, R., Maghoul, F., Raghavan, P., Rajagopalan, S., Stata, R., Tomkins, A., Wiener, J.: *Graph Structure in the Web* In Proc. of the 9th Intl. World Wide Web Conference, pp. 309320. Amsterdam: North-Holland Publishing Company, 2000
- [18] Chung Graham, F.: Spectral Graph Theory American Mathematical Society 1997
- [19] Chung Graham, F., Lu, L.: Complex Graphs and Networks American Mathematical Society, No. 107 (2006)
- [20] Chung, F., Lu, L, Vu. V.H.: Spectra of random graphs with given expected degrees Proceedings of the National Academy of Sciences of the United States of America, 100, 6313–6318
- [21] Cooper, C., Frieze, A.: A general model of web graphs Random Structures & Algorithms, Volume 22 Issue 3,pp. 311–335, 2003
- [22] Cooper, C., Uehara, R.: Scale Free Properties of random k-trees Mathematics in Computer Science, 3(4), pp. 489–496, 2010
- [23] Darrasse, A., Soria, M.: *Degree distribution of random Apollonian network structures and Boltzmann sampling* 2007 Conference on Analysis of Algorithms, AofA 07, DMTCS Proceedings.
- [24] Darrasse, A., Hwang, H.-K., Bodini, O., Soria, M.: *The connectivity-profile of random increasing k-trees* Available at Arxiv: http://arxiv.org/abs/0910.3639
- [25] Broutin, N., Devroye, L.: Large Deviations for the Weighted Height of an Extended Class of Trees Algorithmica, 46, pp. 271-297, 2006
- [26] Doye, J.P.K, Massen, C.P.: Self-similar disk packings as model spatial scale-free networks Phys. Rev. E 71 (2005) 016128.
- [27] Eisenstat, D.: Random Road Networks: the quadtree model Available at Arxiv
- [28] Erdös, P., Rényi, A.: On Random Graphs I Publicationes Mathematicae Debrecen 6, pp. 290-297, 1959
- [29] Erdös, P., Rényi, A.: On the Evolution of Random Graphs Magyar Tud. Akad. Mat. Kutató Int. Közl 5, pp. 17-61, 1960
- [30] Fabrikant, A., Koutsoupias, E., Papadimitriou, C.: *Heuristically Optimized Trade-offs* Proceedings of the 29th International Colloquium on Automata, Languages, and Programming (ICALP), pp. 110–122, 2002
- [31] Faloutsos, M., Faloutsos, P., Faloutsos, C.: *On power-law relationships of the Internet topology* Proceedings of the conference on Applications, technologies, architectures, and protocols for computer communication (SIGCOMM), 1999
- [32] Flaxman, A., Frieze, A., Fenner, T.: High Degree Vertices and Eigenvalues in the Preferential Attachment Graph Internet Mathematics, 2(1), 2005
- [33] Gao, Y.: The degree distribution of random k-trees Theoretical Computer Science, 410(8-10), 2009.
- [34] Gao, Y., Hobson, C.: . *Random k-tree as a model for complex networks* In The Fourth Workshop on Algorithms and Models for the Web-Graph (WAW2006), 2006
- [35] Gilbert, E.N.: Random Graphs Annals of Mathematical Statistics, 30, pp. 1141-1144, 1959
- [36] Graham, R.L., Lagarias, J.C., Mallows, C.L., Wilks, A.R., Yan, C.H.: *Apollonian Circle Packings: Number Theory* J. Number Theory 100, No. 1, 1-45, MR1971245
- [37] Guy, S., Chhugani, J., Curtis, S., Dubey, P., Lin, M., Manocha, D.: *PLEdestrians: A Least-Effort Approach to Crowd Simulation* Eurographics/ACM SIGGRAPH Symposium on Computer Animation, 2010.
- [38] Hayashi, Y., Matsukubo, J.: A Review of Recent Studies of Geographical Scale-Free Networks Available at Arxiv: cond/physics/0512011
- [39] Kloks, T.: Treewidth: Computations and Approximations Springer-Verlag, 1994
- [40] Kolountzakis, M.N, Miller, G.L., Peng, R., Tsourakakis, C.E.: Efficient Triangle Counting in Large Graphs via Degree-based Vertex Partitioning 7th Workshop on Algorithms and Models for the Web Graph (WAW '10), 2010
- [41] Lipton, R.J., Tarjan, R.: A separator theorem for planar graphs SIAM Journal on Applied Mathematics 36: 177189, 1979

HIGH DEGREE VERTICES, EIGENVALUES AND DIAMETER OF RANDOM APOLLONIAN NETWORKS5

- [42] Leskovec, J., Faloutsos, C.: Scalable modeling of real graphs using Kronecker multiplication Machine Learning Proceedings of the Twenty-Fourth International Conference (ICML 2007), Corvalis, Oregon, USA, June 20-24, 2007
- [43] Masucci, A.P., Smith, D., Crooks, A., Batty, M.: *Random planar graphs and the London street network* European Physics Journal B (2009)
- [44] Mihail, M., Papadimitriou, C.: On the Eigenvalue Power Law RANDOM '02, pp. 254-262 (2002)
- [45] Panholzer, A., Seitz, G.: Ordered increasing k-trees: Introduction and analysis of a preferential attachment network model DMTCS proc., AofA'10, pp. 549-564, 2010
- [46] Pralat, P., Wormald, N.: Growing Protean Graphs Internet Mathematics, 4(1), pp. 1-16, 2007
- [47] Strang, G.: Linear Algebra and Its Applications Brooks Cole, 2005
- [48] Tsourakakis, C.E.: Fast Counting of Triangles in Large Real Networks without Counting: Algorithms and Laws Eighth IEEE International Conference on Data Mining (ICDM '08), 2008
- [49] Watts, D., Strogatz, S.: Collective dynamics of small-world networks Nature, 1998, 393, 440-442
- [50] Wu, Z.-X., Xu, X.-J., Wang, Y.-H.: Comment on "Maximal planar networks with large clustering coefficient and power-law degree distribution" Physical Review, E 73, 058101 (2006)
- [51] Zhang, Z.Z., Comellas, F., Fertin, G., Rong, L.L.: *High dimensional Apollonian networks* Available at ArXiv http://arxiv.org/abs/cond-mat/0503316
- [52] Zhou, T., Yan, G., Wang, B.H.: Maximal planar networks with large clustering coefficient and powerlaw degree distribution Phys. Rev. E 71 (2005) 046141.

APPENDIX

Proof of Claim 1.

Proof. Let $\tau = (t_0 \equiv \tau_0, \underbrace{\tau_1, \ldots, \tau_r}_{\text{insertion times}}, \tau_{r+1} \equiv t)$ be a vector denoting that Y_t increases by

1 at τ_i for i = 1, ..., r. We upper bound the probability p_{τ} of this event in the following.Note that we consider the case where the vertices have same degree as the number of faces around them, Figure 2(b). The other case is analyzed in exactly the same way, modulo a negligible error term.

$$p_{\tau} = \left[\prod_{k=1}^{r} \frac{d_0 + k - 1}{2\tau_k + 1}\right] \left[\prod_{k=0}^{r} \prod_{j=\tau_k+1}^{\tau_{k+1}-1} \left(1 - \frac{d_0 + k}{2j + 1}\right)\right]$$
$$= d_0(d_0 + 1) \dots (d_0 + r - 1) \left[\prod_{k=1}^{r} \frac{1}{2\tau_k + 1}\right] \exp\left(\sum_{k=0}^{r} \sum_{j=\tau_k+1}^{\tau_{k+1}-1} \log\left(1 - \frac{d_0 + k}{2j + 1}\right)\right)$$
$$= \frac{(d_0 + r - 1)!}{(d_0 - 1)!} \left[\prod_{k=1}^{r} \frac{1}{2\tau_k + 1}\right] \exp\left(\sum_{k=0}^{r} \sum_{j=\tau_k+1}^{\tau_{k+1}-1} \log\left(1 - \frac{d_0 + k}{2j + 1}\right)\right)$$

Consider now the inner sum which we upper bound using an integral:

$$\sum_{j=\tau_{k}+1}^{\tau_{k+1}-1} \log\left(1 - \frac{d_{0}+k}{2j+1}\right) \leq \int_{\tau_{k}+1}^{\tau_{k+1}} \log\left(1 - \frac{d_{0}+k}{2x+1}\right) dx$$

$$\leq -\left(\tau_{k+1} + \frac{1}{2}\right) \log\left(2\tau_{k+1} + 1\right) + \frac{2\tau_{k+1} + 1 - (d_{0}+k)}{2} \log\left(2\tau_{k+1} + 1 - (d_{0}+k)\right) + \left(\tau_{k} + \frac{3}{2}\right) \log\left(2\tau_{k} + 3\right) - \frac{2\tau_{k} + 3 - (d_{0}+k)}{2} \log\left(2\tau_{k} + 3 - (d_{0}+k)\right)$$

since

$$\int \log\left(1 - \frac{d_0 + k}{2x + 1}\right) = -\left(x + \frac{1}{2}\right) \log\left(2x + 1\right) + \frac{2x + 1 - (d_0 + k)}{2} \log\left(2x + 1 - (d_0 + k)\right)$$

Hence we obtain $\sum_{k=0}^{r} \sum_{j=\tau_k+1}^{\tau_{k+1}-1} \log \left(1 - \frac{d_0+k}{2j+1}\right) \le A + \sum_{k=1}^{r} B_k$ where

$$A = (\tau_0 + \frac{3}{2}) \log (2\tau_0 + 3) - \frac{2\tau_0 + 3 - d_0}{2} \log (2\tau_0 + 3 - d_0) - (\tau_{r+1} + \frac{1}{2}) \log (2\tau_{r+1} + 1) + \frac{2\tau_{r+1} + 1 - (d_0 + r)}{2} \log (2\tau_{r+1} + 1 - (d_0 + r))$$

and

$$B_{k} = \left(\tau_{k} + \frac{3}{2}\right)\log\left(2\tau_{k} + 3\right) - \frac{2\tau_{k} + 3 - (d_{0} + k)}{2}\log\left(2\tau_{k} + 3 - (d_{0} + k)\right) - \left(\tau_{k} + \frac{1}{2}\right)\log\left(2\tau_{k} + 1\right) + \frac{2\tau_{k} + 1 - (d_{0} + k - 1)}{2}\log\left(2\tau_{k} + 1 - (d_{0} + k - 1)\right).$$

We first upper bound the quantities B_k for k = 1, ..., r. By rearranging terms and using the identity $\log (1 + x) \le x$ we obtain

$$B_{k} = \left(\tau_{k} + \frac{1}{2}\right)\log\left(1 + \frac{1}{\tau_{k} + \frac{1}{2}}\right) + \log\left(2\tau_{k} + 3\right)$$
$$-\frac{1}{2}\log\left(2\tau_{k} + 3 - (d_{0} + k)\right) - \frac{2\tau_{k} + 2 - (d_{0} + k)}{2}\log\left(1 + \frac{1}{2\tau_{k} + 2 - (d_{0} + k)}\right)$$
$$\leq \frac{1}{2} + \frac{1}{2}\log\left(2\tau_{k} + 3\right) - \frac{1}{2}\log\left(1 - \frac{d_{0} + k}{2\tau_{k} + 3}\right)$$

First we rearrange terms and then we bound the term e^A by using the inequality $e^{-x-x^2/2} \ge 1-x$ which is valid for 0 < x < 1:

$$\begin{split} A &= -\left(\tau_{0} + \frac{3}{2}\right) \log\left(1 - \frac{d_{0}}{2\tau_{0} + 3}\right) + \left(\tau_{r+1} + \frac{1}{2}\right) \log\left(1 - \frac{d_{0} + r}{2\tau_{r+1} + 1}\right) + \frac{d_{0}}{2} \log\left(2\tau_{0} + 3 - d_{0}\right) \\ &- \frac{d_{0} + r}{2} \log\left(2\tau_{r+1} + 1 - (d_{0} + r)\right). \Rightarrow \\ e^{A} &= \left(1 - \frac{d_{0}}{2\tau_{0} + 3}\right)^{-(\tau_{0} + \frac{3}{2})} \left(1 - \frac{d_{0} + r}{2\tau_{r+1} + 1}\right)^{\tau_{r+1} + \frac{1}{2}} (2\tau_{0} + 3 - d_{0})^{\frac{d_{0}}{2}} (2\tau_{r+1} + 1 - (d_{0} + r))^{-\frac{d_{0} + r}{2}} \\ &= \left(\frac{2\tau_{0} + 3}{2\tau_{r+1} + 1}\right)^{d_{0}/2} (2\tau_{r+1} + 1)^{-r/2} \left(1 - \frac{d_{0}}{2\tau_{0} + 3}\right)^{-(\tau_{0} + \frac{3}{2}) + \frac{d_{0}}{2}} \left(1 - \frac{d_{0} + r}{2\tau_{r+1} + 1}\right)^{\tau_{r+1} + \frac{1}{2} - \frac{d_{0} + r}{2}} \\ &\leq \left(\frac{2t_{0} + 3}{2t + 1}\right)^{d_{0}/2} (2t + 1)^{-r/2} \left(1 - \frac{d_{0}}{2\tau_{0} + 3}\right)^{-(\tau_{0} + \frac{3}{2}) + \frac{d_{0}}{2}} e^{\left(-\frac{d_{0} + r}{2t + 1} - \left(-\frac{d_{0} + r}{2t + 1}\right)^{2}/2\right)(t + 1/2 - \frac{d_{0} + r}{2})} \\ &= \left(\frac{2t_{0} + 3}{2t + 1}\right)^{d_{0}/2} (2t + 1)^{-r/2} \left(1 - \frac{d_{0}}{2\tau_{0} + 3}\right)^{-(\tau_{0} + \frac{3}{2}) + \frac{d_{0}}{2}} e^{-\frac{d_{0} + r}{2} + \frac{(d_{0} + r)^{2}}{8t + 4} + \frac{(d_{0} + r)^{3}}{4(2t + 1)^{2}}} \end{split}$$

Now we upper bound the term $\exp\left(A + \sum_{k=1}^{r} B_k\right)$ using the above upper bounds:

$$e^{A+\sum_{k=1}^{r}B_{k}} \leq e^{A}e^{r/2}\prod_{i=1}^{r}\sqrt{\frac{2\tau_{k}+3}{1-\frac{d_{0}+k}{2\tau_{k}+3}}}$$
$$\leq \left(1-\frac{d_{0}}{2\tau_{0}+3}\right)^{-(\tau_{0}+\frac{3}{2})+\frac{d_{0}}{2}}e^{-\frac{d_{0}}{2}+\frac{(d_{0}+r)^{2}}{8t+4}+\frac{(d_{0}+r)^{3}}{4(2t+1)^{2}}}\left(\frac{2t_{0}+3}{2t+1}\right)^{d_{0}/2}\times$$
$$(2t+1)^{-r/2}\prod_{i=1}^{r}\sqrt{\frac{2\tau_{k}+3}{1-\frac{d_{0}+k}{2\tau_{k}+3}}}$$

Using the above upper bound we get that

$$p_{\tau} \leq C(r, d_0, t_0, t) \prod_{k=1}^{r} \left[(2\tau_k + 3 - (d_0 + k))^{-1/2} \left(1 + \frac{1}{\tau_k + 1/2} \right) \right]$$

where

$$C(r, d_0, t_0, t) = \frac{(d_0 + r - 1)!}{(d_0 - 1)!} \left(1 - \frac{d_0}{2\tau_0 + 3}\right)^{-(\tau_0 + \frac{3}{2}) + \frac{d_0}{2}} e^{-\frac{d_0}{2} + \frac{(d_0 + r)^2}{8t + 4} + \frac{(d_0 + r)^3}{4(2t + 1)^2}} \left(\frac{2t_0 + 3}{2t + 1}\right)^{d_0/2} (2t + 1)^{-r/2} e^{-\frac{d_0}{2} + \frac{d_0}{2} + \frac{d_0}{8t + 4} + \frac{d_0}{4(2t + 1)^2}} e^{-\frac{d_0}{2} + \frac{d_0}{8t + 4} + \frac{d_0}{4(2t + 1)^2}} e^{-\frac{d_0}{2} + \frac{d_0}{8t + 4} + \frac{d_0}{4(2t + 1)^2}} e^{-\frac{d_0}{2} + \frac{d_0}{8t + 4} + \frac{d_0}{4(2t + 1)^2}} e^{-\frac{d_0}{2} + \frac{d_0}{8t + 4} + \frac{d_0}{4(2t + 1)^2}} e^{-\frac{d_0}{2} + \frac{d_0}{8t + 4} + \frac{d_0}{4(2t + 1)^2}} e^{-\frac{d_0}{2} + \frac{d_0}{8t + 4} + \frac{d_0}{4(2t + 1)^2}} e^{-\frac{d_0}{2} + \frac{d_0}{8t + 4} + \frac{d_0}{4(2t + 1)^2}} e^{-\frac{d_0}{2} + \frac{d_0}{8t + 4} + \frac{d_0}{4(2t + 1)^2}} e^{-\frac{d_0}{2} + \frac{d_0}{8t + 4} + \frac{d_0}{4(2t + 1)^2}} e^{-\frac{d_0}{2} + \frac{d_0}{8t + 4} + \frac{d_0}{4(2t + 1)^2}} e^{-\frac{d_0}{8t + 4} + \frac{d_0}{8t + 4} + \frac{d_0}{8t + 4}} e^{-\frac{d_0}{8t + 4}} e^{-\frac{d_0}{8t + 4}} e^{-\frac{d_0}{8t + 4}} e^{-\frac{d_0}{8t + 4} + \frac{d_0}{8t + 4}} e^{-\frac{d_0}{8t + 4}} e^{-\frac{d_0}{8$$

We need to sum over all possible insertion times to bound the probability of interest p^* . We set $\tau'_k \leftarrow \tau_k - \lceil \frac{d_0+k}{2} \rceil$ for $k = 1, \ldots, r$. For $d = o(\sqrt{t})$ and $r = o(t^{2/3})$ we obtain:

$$\begin{split} p^* &\leq C(r, d_0, t_0, t) \sum_{t_0+1 \leq \tau_1 < \dots < \tau_r \leq t} \prod_{k=1}^r \left[(2\tau_k + 3 - (d_0 + k))^{-1/2} \left(1 + \frac{1}{\tau_k + 1/2}\right) \right] \\ &\leq C(r, d_0, t_0, t) \sum_{t_0 - \lceil \frac{d_0}{2} \rceil + 1 \leq \tau_1' \leq \dots \leq \tau_r' \leq t - \lceil \frac{d_0 + r}{2} \rceil} \prod_{k=1}^r \left[(2\tau_k' + 3)^{-1/2} \left(1 + \frac{1}{\tau_k' + \frac{d_0 + k}{2} + 1/2}\right) \right] \\ &\leq \frac{C(r, d_0, t_0, t)}{r!} \left(\sum_{t_0 - \lceil \frac{d_0}{2} \rceil}^{t - \lceil \frac{d_0 + r}{2} \rceil} (2\tau_k' + 3)^{-1/2} + \frac{1}{\sqrt{2}} (\tau_k' + 3/2)^{-3/2} \right)^r \\ &\leq \frac{C(r, d_0, t_0, t)}{r!} \left(\int_0^{t - \frac{d + r}{2}} \left[(2x + 3)^{-1/2} + \frac{1}{\sqrt{2}} (x + 3/2)^{-3/2} \right] dx \right)^r \\ &\leq \frac{C(r, d_0, t_0, t)}{r!} \left(\sqrt{2t + 3 - (d_0 + r)} + 2/3 \right)^r \\ &\leq \frac{C(r, d_0, t_0, t)}{r!} (2t)^{r/2} e^{-\frac{r}{2} \frac{d_0 + r - 3}{2t}} e^{\frac{2r}{3\sqrt{2t - (d_0 + r)^2}}} \\ &\leq \left(\frac{d_0 + r - 1}{d_0 - 1} \right) \left(\frac{2t_0 + 3}{2t + 1} \right)^{d_0/2} \left[\left(1 - \frac{d_0}{2t_0 + 3} \right)^{-(1 - \frac{d_0}{2t_0 + 3})} \right]^{t_0 + 3/2} \times \\ &\left(\frac{2t}{2t + 1} \right)^{r/2} \exp\left(- \frac{d_0}{2} + \frac{(d_0 + r)^2}{8t + 4} + \frac{(d_0 + r)^3}{4(2t + 1)^2} - \frac{r(d_0 + r - 3)}{4t} + \frac{2r}{3\sqrt{2t + 3 - (d_0 + r)}} \right) \end{split}$$

By removing the o(1) terms in the exponential and using the fact that $x^{-x} \leq e$ we obtain the following bound on the probability p^* .

$$p^* \le \binom{d_0 + r - 1}{d_0 - 1} \left(\frac{2t_0 + 3}{2t + 1}\right)^{d_0/2} e^{\frac{3}{2} + t_0 - \frac{d_0}{2} + \frac{2r}{3\sqrt{t}}}$$

Department of Mathematical Sciences, Carnegie Mellon University, 5000 Forbes Av., 15213, Pittsburgh, PA, U.S.A

E-mail address: alan@random.math.cmu.edu

Department of Mathematical Sciences, Carnegie Mellon University, 5000 Forbes Av., 15213, Pittsburgh, PA, U.S.A

E-mail address: ctsourak@math.cmu.edu