

Isolating CP-violating γZZ coupling in $e^+e^- \rightarrow \gamma Z$ with transverse beam polarizations

B. Ananthanarayan,¹ Sumit K. Garg,¹ Monalisa Patra,¹ and Saurabh D. Rindani²

¹ *Centre for High Energy Physics, Indian Institute of Science, Bangalore 560 012, India*

² *Theoretical Physics Division, Physical Research Laboratory, Navrangpura, Ahmedabad 380 009, India*

We revisit the process $e^+e^- \rightarrow \gamma Z$ at the ILC with transverse beam polarization in the presence of anomalous CP-violating γZZ coupling λ_1 and $\gamma\gamma Z$ coupling λ_2 . We point out that if the final-state spins are resolved, then it becomes possible to fingerprint the anomalous coupling $\text{Re}\lambda_1$. 90% confidence level limit on $\text{Re}\lambda_1$ achievable at ILC with center-of-mass energy of 500 GeV or 800 GeV with realistic initial beam polarization and integrated luminosity is of the order of few times of 10^{-2} when the helicity of Z is used and 10^{-3} when the helicity of γ is used. The resulting corrections at quadratic order to the cross section and its influence on these limits are also evaluated and are shown to be small. The benefits of such polarization programmes at the ILC are compared and contrasted for the process at hand. We also discuss possible methods by which one can isolate events with a definite helicity for one of the final-state particles.

PACS numbers: 13.66.-a, 12.60.-i, 13.88.+e

I. INTRODUCTION

The International Linear Collider (ILC) [1, 2] is a proposed collider that will collide electrons and positrons at high energy and luminosity and is expected to verify the predictions of the standard model (SM) at a high level of precision, and to establish interactions beyond the SM even if there is no direct production of particles that are not in the spectrum of the SM. One window to such new physics is the discovery of CP violation beyond what is predicted by the SM; for a review on basic principles of CP violation at colliders, see Ref. [3]. It has been shown that the availability of beam polarization of one or both of the beams, transverse and longitudinal, can significantly enhance the sensitivity to such beyond the SM interactions; see, e.g., Ref. [4] for a recent review.

If beyond the SM interactions are very subtle, then it is particularly important to search for deviations from the SM to linear order. Keeping these considerations in mind, the issue of sensitivity to linear order of CP-violating anomalous gauge boson couplings, denoted by λ_1 (γZZ) and λ_2 ($\gamma\gamma Z$) to be defined later, that contribute to the process $e^+e^- \rightarrow \gamma Z$ with longitudinal beam polarization was considered in Ref. [5], and with transverse beam polarization in Ref. [6] (for earlier discussions in the context of unpolarized beams see Ref. [7–9], and Ref. [10] for beam polarization effects). These couplings are absent in the SM even at loop level, and can be thought of representing some basic interactions arising from an underlying theory; for instance they can arise in some extensions of the SM at the one-loop level [11–14], and thus their nonvanishing value indicates a signature of new physics. Anomalous couplings have been investigated at the Large Electron Positron (LEP) collider, resulting in limits of the order of 0.05 (0.13) on the magnitude of $\gamma\gamma Z$ (γZZ) couplings [15]. The most stringent bounds on the absolute value of these couplings comes from the recent D0 and CDF Collaboration results of Tevatron [16, 17]. Apart from these direct limits, imposing unitarity of partial wave scattering amplitudes can give limits on the couplings [8, 18]. For an ILC operating at $\sqrt{s} = 500$ GeV, the analysis of Czyz et al. [18] gives the unitarity limits $|\lambda_{1,2}| \lesssim 2$. Other unitarity limits are expressed as of the order of $(0.1 \text{ TeV}^3)/\Lambda^3$ on dimension-6 couplings and of the order of $(2 \cdot 10^{-3} \text{ TeV}^5)/\Lambda^5$ on dimension-8 couplings, where Λ is the assumed scale of new physics [8]. A review of these results may be found in Ref. [19]. Considerations of the anomalous sector involving W bosons have also been recently studied in the context of the Large Hadron Collider, see Refs. [20, 21] and Ref. [22] for quartic couplings involving γ pairs along with W pairs as well as Z pairs and references therein.

Since, in the process at hand, t - and u -channel exchanges are present there is an additional dependence on the polar scattering angle (θ) between γ and e^- direction. A polar-angle forward-backward asymmetry is seen with longitudinally-polarized beams due to the interference of the CP-violating anomalous coupling with SM contribution [5], because the photon should be produced symmetrically if CP is conserved. Longitudinal beam polarization improves sensitivity to some of the form factors, whereas the transversely polarized beams with new combinations of polar and azimuthal asymmetries enable better measurement. This is due to the fact that with transverse beam polarization, one has an additional angle ϕ , the azimuthal angle with respect to the direction of quantization of the electron polarization, which allows one to obtain distributions that are sensitive to the real parts of the anomalous couplings. In order to obtain the fully differential cross sections in the presence of anomalous gauge couplings, one may use the helicity amplitudes listed in Ref. [18] and account for the transverse polarization using the generalized formalism of Ref. [23]. Suitable asymmetries may then be constructed which can be used to extract these anomalous couplings. Furthermore, one can obtain 90% confidence limits on these couplings if no signal is observed for realistic

beam polarization and typical integrated luminosities. It may be emphasized that the limits obtained in this work are completely based on an analytical approach and is a strength of the method and is an extension of the approach of Ref. [6] which have proven necessary for the extraction of $\text{Re } \lambda_1$. It would be a useful benchmark for future simulation studies of the same system.

As a consequence of the CPT theorem, in the absence of beam polarization and with longitudinal beam polarization, only the imaginary parts of these contribute to the cross section at linear order. It turns out that with transverse beam polarization and due to the interference of the SM amplitudes with those arising from anomalous couplings, only $\text{Re } \lambda_2$ contributes to the fully differential cross section, whereas the $\text{Re } \lambda_1$ contribution vanishes because the photon has only vectorlike couplings. Thus the question of isolating $\text{Re } \lambda_1$ to leading order remains open.

Recently, it was shown, in the context of $t\bar{t}$ production with beyond the SM interactions parametrized in terms of effective four-Fermi interactions, that the measurement of final-state helicity can help in disentangling the contributions of scalar and tensor like four-Fermi interactions when the beams are transversely polarized [24].

Inspired by the considerations in the work above, we now ask whether at leading order one can isolate $\text{Re } \lambda_1$ by the measurement of the helicity of the Z or the photon. The answer is in the affirmative. Whereas the considerations of the top-quark helicity referred to above can be extended to the Z , which we describe in a little detail later on, there is no analogous method for determining the helicity of the photon as it is a stable particle. At low energies the final-state helicity determination is a key ingredient for the determination of neutrino helicity in the well-known Goldhaber experiment [25]. However, it is conceivable that there are materials that can be used in the construction of the ILC detectors which could be used for these determinations. In particular aligned crystals could be candidates for such detectors in case of high-energy photons, as has been considered by the NA59 collaboration [26]. Leaving aside the experimental question of measurement of the final-state helicities, which would affect the sensitivity, we construct asymmetries that involve, e.g., samples of positive and negative Z helicities, and also photon helicities. These are then translated into 90% confidence limits on the anomalous couplings $\text{Re } \lambda_{1,2}$ by combining them with the previously established results. The best limits are expressed in the $\text{Re } \lambda_1$ - $\text{Re } \lambda_2$ plane. If these are set to zero one at a time, then we obtain the limit on $\text{Re } \lambda_1$ to be 0.0958 when the helicity of only the Z is resolved for a total center-of-mass energy (c.m.) of 500 GeV with an integrated luminosity of 500 fb^{-1} and realistic polarizations. An improved limit of 0.0034 is obtained when the helicity of γ is resolved. The stability of these limits when they are fed back into the expressions at quadratic order for the cross section is also addressed, by iteratively including the effects which turn out to be not of great significance in practice.

This paper is organized as follows: In Sec. II, we recall the basic vertices and present the definitions, followed by Sec. III, where we present the results of our computation of the fully differential cross section with final-state helicity resolution. In Sec. IV we define the asymmetries that we have used to obtain 90% confidence limits. In Sec. V we present a detailed discussion on the possibility of obtaining samples of definite helicities and discuss the issue of photon and Z helicity measurement. In Sec. VI we present a summary of the results and a discussion.

II. FORMALISM FOR THE PROCESS $e^+e^- \rightarrow \gamma Z$

We begin by writing down the formalism for the process closely following the treatment in Ref. [6]. We consider the process

$$e^-(p_-, s_-) + e^+(p_+, s_+) \rightarrow \gamma(k_1, h_\gamma) + Z(k_2, h_Z), \quad (1)$$

where h_γ can take values ± 1 and the value for h_Z can be ± 1 and 0. As in Ref. [6], we impose electromagnetic gauge invariance. The most general effective CP -violating Lagrangian, retaining terms upto dimension 6 can be written as [5]

$$\begin{aligned} \mathcal{L} = & e \frac{\lambda_1}{2m_Z^2} F_{\mu\nu} (\partial^\mu Z^\lambda \partial_\lambda Z^\nu - \partial^\nu Z^\lambda \partial_\lambda Z^\mu) \\ & + \frac{e}{16c_W s_W} \frac{\lambda_2}{m_Z^2} F_{\mu\nu} F^{\nu\lambda} (\partial^\mu Z_\lambda + \partial_\lambda Z^\mu), \end{aligned} \quad (2)$$

where e is the electric charge, m_Z is the mass of Z boson, $c_W = \cos \theta_W$ and $s_W = \sin \theta_W$, with θ_W as the weak mixing angle. λ_1 and λ_2 are in general complex. Terms involving divergences of the vector fields have been dropped from the Lagrangian. The SM diagrams contributing to the process (1) are shown in Figs. 1 (a) and 1 (b), which correspond to t - and a u -channel electron exchange, while the extra piece in the Lagrangian (2) introduces two s -channel diagrams with γ - and Z -exchange, respectively, shown in Figs. 1 (c) and 1 (d). Here we have used $q = k_1 + k_2$ as the momentum label for the intermediate state in the s channel, and the tensors $V^{(1)}$ and $V^{(2)}$ corresponding to the three-vector

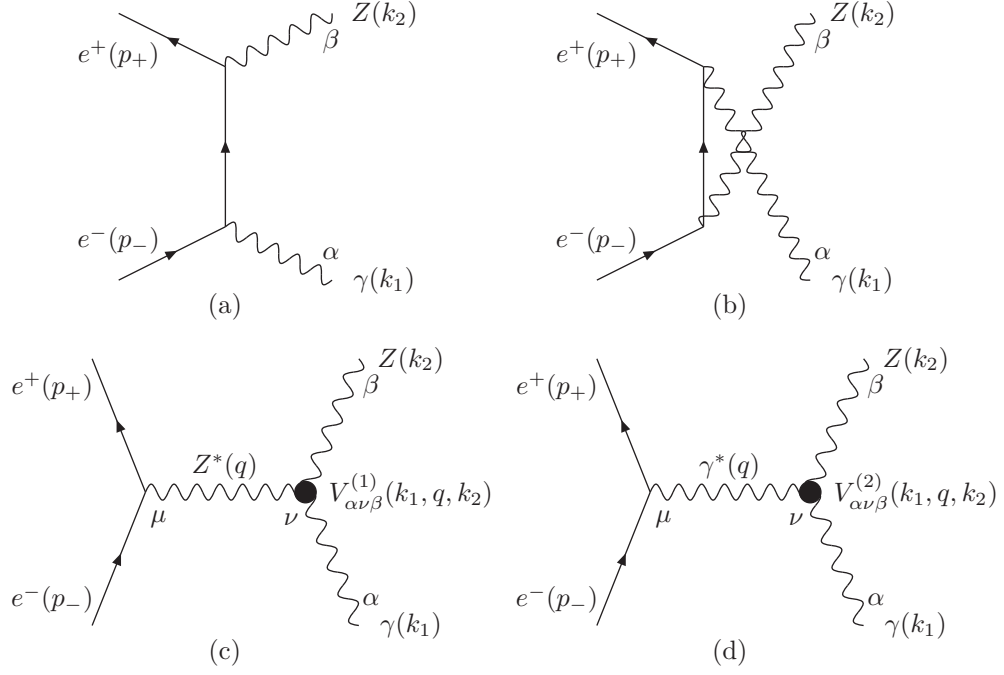


FIG. 1: Diagrams contributing to the process $e^+e^- \rightarrow \gamma Z$. Diagrams (a) and (b) are SM contributions and diagrams (c) and (d) correspond to contributions from the anomalous γZZ and $\gamma\gamma Z$ couplings.

vertices are given by

$$\begin{aligned}
 V_{\alpha\nu\beta}^{(1)}(k_1, q, k_2) &= k_1 \cdot q g_{\alpha\beta} k_{2\nu} + k_1 \cdot k_2 g_{\alpha\nu} q_\beta - k_{1\beta} q_\alpha k_{2\nu} - k_{1\nu} q_\beta k_{2\alpha} \\
 V_{\alpha\nu\beta}^{(2)}(k_1, q, k_2) &= \frac{1}{2} [g_{\alpha\beta} (k_2 \cdot q k_{1\nu} - k_1 \cdot q k_{2\nu}) - g_{\nu\alpha} (k_2 \cdot q k_{1\beta} + k_1 \cdot k_2 q_\beta) \\
 &\quad + g_{\nu\beta} (k_1 \cdot k_2 q_\alpha - k_1 \cdot q k_{2\alpha}) + q_\alpha k_{2\nu} k_{1\beta} + q_\beta k_{1\nu} k_{2\alpha}].
 \end{aligned} \tag{3}$$

We have computed the cross section incorporating transverse beam polarization using the helicity amplitudes given in [18]. Note that the parametrization of the anomalous $Z\gamma V^*$ coupling, where $V^* \rightarrow \gamma^*$ or Z^* in [18] is given in terms of f_1^γ and f_1^Z .¹

The cross section Σ for the transversely polarized state can be expressed as [23]

$$\begin{aligned}
 \Sigma &= \Sigma_{\text{unpol}} - \frac{1}{2} P_T \bar{P}_T \text{Re} [T_{++}^* T_{--}] - \frac{1}{2} P_T \bar{P}_T \text{Re} [e^{-2i\phi} T_{+-}^* T_{-+}] \\
 &\quad + \frac{1}{2} P_T \text{Re} [e^{-i\phi} (T_{+-}^* T_{--} + T_{++}^* T_{-+})] - \frac{1}{2} \bar{P}_T \text{Re} [e^{-i\phi} (T_{++}^* T_{-+} + T_{--}^* T_{-+})],
 \end{aligned}$$

where the T_{++} , T_{+-} , T_{-+} and T_{--} are helicity amplitudes for the process at hand, ϕ is the final-state azimuthal angle and Σ_{unpol} is the unpolarized cross section. In T_{ab} , the subscripts $a, b = +, -$ stand for the helicities of the e^+ and e^- respectively. In the above, beyond standard model (BSM) interactions of the chirality-conserving type contribute to the amplitudes T_{+-} and T_{-+} , while those of the chirality-violating type contribute to T_{aa} , $a = +, -$ (the SM interactions themselves contribute only to T_{+-} and T_{-+} , when m_e effects are neglected). Note also the characteristic $e^{2i\phi}$ dependence accompanying the terms bilinear in transverse polarization, and the $e^{i\phi}$ dependence accompanying the linear transverse polarization pieces when the BSM physics is worked out to leading order.

¹ They are related to λ_1 and λ_2 as, $f_1^\gamma = \frac{\lambda_2}{4}$ and $f_1^Z = -\frac{\lambda_1}{4}$.

However the process under study is of the annihilation type and contains no electron and electron neutrino in final state, so $T_{++} = T_{--} = 0$. So the above expression reduces to a much simplified form which is given below

$$\Sigma = \Sigma_{\text{unpol}} - \frac{1}{2} P_T \bar{P}_T (\cos 2\phi \text{Re } T_{+-}^* T_{-+} + \sin 2\phi \text{Im } T_{+-}^* T_{-+}). \quad (4)$$

This will be used in the following sections to evaluate the distributions of interest.

III. DISTRIBUTIONS IN THE PRESENCE OF TRANSVERSE POLARIZATION

We now give explicit expression for differential scattering cross section, for the two cases, viz., when the helicity of Z is resolved, summing over the helicity of γ , and *vice versa*.

Let us introduce the definitions :

$$\begin{aligned} \bar{s} &\equiv \frac{s}{m_Z^2} \\ \mathcal{B} &= \frac{\alpha^2}{16s_W^2 m_W^2 \bar{s}} \left(1 - \frac{1}{\bar{s}}\right) (g_V^2 + g_A^2), \end{aligned} \quad (5)$$

where s is the square of the total c. m. energy, and g_V and g_A represent the vector and the axial vector couplings of the electron with Z given by

$$g_V = -1 + 4 \sin^2 \theta_W; \quad g_A = -1. \quad (6)$$

In the equations below only terms of linear order in the anomalous couplings, are retained since they are expected to be small. So far as the CP-violating part of the differential cross section is concerned, this is not an approximation, since the only contribution is from the interference between the SM amplitude and the CP-violating amplitude, linear in the anomalous couplings. The denominator of the asymmetries which we calculate, however, would in principle receive a contribution from terms quadratic in the anomalous couplings. In principle, the validity of the linear approximation is dependent on the c. m. energy of the process, and for larger c. m. energy would require the couplings to be smaller. We will see that in our case the contribution of the quadratic terms to the cross section is negligible for $\text{Re } \lambda_1$ and $\text{Re } \lambda_2$ below about 0.01, where our limits lie, and therefore the linear approximation holds good. Expressed differently it can be said that the observables defined here are not sensitive to quadratic terms in the cross section, for the values which will be probed at the linear collider.

Resolving the polarization of Z and summing over the polarizations of γ , the differential cross sections for the production of circularly polarized Z^\pm and longitudinally polarized Z^L are given by

$$\left. \frac{d\sigma}{d\Omega} \right|_{Z^\pm} = \mathcal{B} \left(\left. \frac{d\sigma_{SM}}{d\Omega} \right|_{Z^\pm} + C_A^{Z^\pm} \cos \theta + C_B^{Z^\pm} \right) \quad (7)$$

$$\left. \frac{d\sigma}{d\Omega} \right|_{Z^L} = \mathcal{B} \left(\left. \frac{d\sigma_{SM}}{d\Omega} \right|_{Z^L} + C_A^{Z^L} \cos \theta + C_B^{Z^L} \right) \quad (8)$$

Here

$$\begin{aligned} \left. \frac{d\sigma_{SM}}{d\Omega} \right|_{Z^\pm} &= \left(1 + \frac{2\bar{s}}{(\bar{s}-1)^2}\right) \left\{ \frac{1}{4 \sin^2 \theta} \left(\pm \frac{8g_A g_V \cos \theta}{g_V^2 + g_A^2} + 2(1 + \cos^2 \theta) \right) \right. \\ &\quad \left. - \frac{1}{2} P_e P_{\bar{e}} \frac{g_V^2 - g_A^2}{g_V^2 + g_A^2} \cos 2\phi \right\} \\ \left. \frac{d\sigma_{SM}}{d\Omega} \right|_{Z^L} &= \frac{2\bar{s}}{(\bar{s}-1)^2} \left\{ 1 + P_e P_{\bar{e}} \frac{g_V^2 - g_A^2}{g_V^2 + g_A^2} \cos 2\phi \right\} \end{aligned} \quad (9)$$

are the corresponding SM differential cross sections, and we have defined

$$\begin{aligned} C_A^{Z^\pm} &= \frac{1}{8(g_V^2 + g_A^2)} ((g_A^2 - g_V^2) P_e P_{\bar{e}} \cos 2\phi - (g_A^2 + g_V^2)) \text{Im} \lambda_1 \\ &\quad + (1 + P_e P_{\bar{e}} \cos 2\phi) g_V \text{Im} \lambda_2 + g_A P_e P_{\bar{e}} \sin 2\phi \text{Re} \lambda_2 \\ C_B^{Z^\pm} &= \pm \frac{1}{8(g_V^2 + g_A^2)} (-2g_A g_V \text{Im} \lambda_1 + (g_A^2 - g_V^2) P_e P_{\bar{e}} \sin 2\phi \text{Re} \lambda_1 \\ &\quad + (1 + P_e P_{\bar{e}} \cos 2\phi) g_A \text{Im} \lambda_2 + g_V P_e P_{\bar{e}} \sin 2\phi \text{Re} \lambda_2) \end{aligned} \quad (10)$$

and

$$\begin{aligned}
C_A^{Z^L} &= \frac{-2\bar{s}}{8(g_V^2 + g_A^2)} ((g_A^2 - g_V^2)P_e P_{\bar{e}} \cos 2\phi - (g_A^2 + g_V^2))\text{Im}\lambda_1 \\
&\quad + (1 + P_e P_{\bar{e}} \cos 2\phi)g_V \text{Im}\lambda_2 + g_A P_e P_{\bar{e}} \sin 2\phi \text{Re}\lambda_2 \\
C_B^{Z^L} &= 0.
\end{aligned} \tag{11}$$

Note the appearance of $\text{Re}\lambda_1$ in $C_B^{Z^\pm}$. On summing over the Z helicities, however, the dependence on $\text{Re}\lambda_1$ disappears. In the above, as defined earlier, θ is the angle between photon and the beam direction of e^- , chosen as the z axis. ϕ is the azimuthal angle of the photon with the direction of the transverse polarization of the e^- chosen as the x axis. $d\Omega = d\cos\theta d\phi$ is the integration measure for the angular variables θ and ϕ . The e^+ polarization direction can be parallel or antiparallel to the e^- polarization direction, the polarization in the former case being taken as positive.

The cross sections for two circular polarization states of γ summing over all the Z states are given by:

$$\left. \frac{d\sigma}{d\Omega} \right|_{\gamma^\pm} = \mathcal{B} \left(\left. \frac{d\sigma_{SM}}{d\Omega} \right|_{\gamma^\pm} + C_A^{\gamma^\pm} \cos\theta + C_B^{\gamma^\pm} \right) \tag{12}$$

where

$$\begin{aligned}
\left. \frac{d\sigma_{SM}}{d\Omega} \right|_{\gamma^\pm} &= \left[\frac{1}{2\sin^2\theta} \left(1 + \cos^2\theta + \frac{4\bar{s}}{(\bar{s}-1)^2} - P_e P_{\bar{e}} \frac{g_V^2 - g_A^2}{g_V^2 + g_A^2} \sin^2\theta \cos 2\phi \right. \right. \\
&\quad \left. \left. \mp \frac{4g_A g_V}{g_V^2 + g_A^2} \left(\frac{\bar{s}+1}{\bar{s}-1} \right) \cos\theta \right) \right]
\end{aligned} \tag{13}$$

and

$$\begin{aligned}
C_A^{\gamma^\pm} &= \frac{\bar{s}-1}{8(g_V^2 + g_A^2)} ((g_V^2 + g_A^2 + (g_V^2 - g_A^2)P_e P_{\bar{e}} \cos 2\phi)\text{Im}\lambda_1 \\
&\quad - g_V(1 + P_e P_{\bar{e}} \cos 2\phi)\text{Im}\lambda_2 - P_e P_{\bar{e}} g_A \sin 2\phi \text{Re}\lambda_2) \\
C_B^{\gamma^\pm} &= \mp \frac{\bar{s}-1}{8(g_V^2 + g_A^2)} \left(2g_A g_V \left(\frac{\bar{s}+1}{\bar{s}-1} \right) \text{Im}\lambda_1 + P_e P_{\bar{e}} (g_A^2 - g_V^2) \sin 2\phi \text{Re}\lambda_1 \right. \\
&\quad \left. + g_A \left(P_e P_{\bar{e}} \cos 2\phi - \frac{\bar{s}+1}{\bar{s}-1} \right) \text{Im}\lambda_2 + g_V P_e P_{\bar{e}} \sin 2\phi \text{Re}\lambda_2 \right).
\end{aligned} \tag{14}$$

Again, $\text{Re}\lambda_1$ occurs in $C_B^{\gamma^\pm}$, but cancels on summing over the γ helicities.

Here one can easily check from Eq. (9) for Z and Eq. (13) for γ that after summing over different final helicity states we get the same result, which also agrees with one obtained in [6] for unpolarized final states.

At the ILC it is expected that about 90% electron polarization would be achievable along with a positron polarization of 60% [4]. The beams will be longitudinally polarized, but there is a possibility that spin rotators can be used to produce transversely polarized beams. P_e and $P_{\bar{e}}$ are, respectively, the degrees of polarization of the e^- and e^+ ; for our calculation we have taken a realistic value of $P_e = 0.8$ and $P_{\bar{e}} = 0.6$. In the next section we will employ these expressions to obtain 90% confidence level(CL) limits on $\text{Re}\lambda_1$.

IV. ASYMMETRIES AND NUMERICAL RESULTS

In order to make the above expressions useful for applications at the ILC, and to disentangle the anomalous couplings, we will define certain asymmetries that will isolate $\text{Re}\lambda_i$ with $i=1,2$. Since the dependence of the new couplings on the laboratory observables such as polar and azimuthal angles are different, a suitable choice of asymmetries can help in achieving this goal. For the helicity-summed case, it was observed that the contribution from $\text{Re}\lambda_1$ was zero. But the inclusion of helicity of either of the final-state results in a contribution from $\text{Re}\lambda_1$. Therefore the situation where all the spin configurations are available is explored in this section by constructing various asymmetries. A thorough numerical analysis is done to put a bound on the anomalous coupling $\text{Re}\lambda_1$ along with $\text{Re}\lambda_2$.

A. Integrated Asymmetries

We define two CP-odd asymmetries constructed from suitable partial cross sections. In all case, we assume a cut-off of θ_0 on the polar angle in the forward and backward directions, required to stay away from the beam pipe, and our asymmetries are therefore functions of θ_0 . The cut-off may be chosen to optimize the sensitivity. One of the asymmetries, $A_{\pm}^V(\theta_0)$, combines a forward-backward asymmetry along with an azimuthal symmetry. The other, $A_{\pm}'^V(\theta_0)$, is an asymmetry only in ϕ . The asymmetries are given by

$$A_{\pm}^V(\theta_0) = \frac{1}{\sigma_{SM}^V(\theta_0)} \sum_{n=0}^3 (-1)^n \left(\int_0^{\cos \theta_0} d \cos \theta - \int_{-\cos \theta_0}^0 d \cos \theta \right) \int_{\pi n/2}^{\pi(n+1)/2} d\phi \left. \frac{d\sigma'_{\pm}}{d\Omega} \right|_V \quad (15)$$

$$A_{\pm}'^V(\theta_0) = \frac{1}{\sigma_{SM}^V(\theta_0)} \sum_{n=0}^3 (-1)^n \int_{-\cos \theta_0}^{\cos \theta_0} d \cos \theta \left(\int_{\pi n/2}^{\pi(n+1)/2} d\phi \left. \frac{d\sigma'_{\pm}}{d\Omega} \right|_V \right) d \cos \theta \quad (16)$$

with the SM cross section given by

$$\sigma_{SM}^V(\theta_0) = \int_{-\cos \theta_0}^{\cos \theta_0} d \cos \theta \int_0^{2\pi} d\phi \left. \frac{d\sigma_{SM}}{d\Omega} \right|_V \quad (17)$$

where V can be γ or Z depending on whose polarization is being considered. Since we are mainly concentrating on the coupling $\text{Re}\lambda_1$, from Eq. 11 we see that longitudinal Z with $h = 0$ is not sensitive to this coupling. Therefore we will be mainly concentrating on Z^h with $h = \pm$.

Here $A_{\pm}^V(\theta_0)$ and $A_{\pm}'^V(\theta_0)$ are calculated for different combinations of $\left. \frac{d\sigma'_{\pm}}{d\Omega} \right|_V$ which is the value obtained when the two helicity states of V are summed over or the difference is taken.

$$\left. \frac{d\sigma'_+}{d\Omega} \right|_V = \left. \frac{d\sigma}{d\Omega} \right|_{V+} + \left. \frac{d\sigma}{d\Omega} \right|_{V-} \quad (18)$$

$$\left. \frac{d\sigma'_-}{d\Omega} \right|_V = \left. \frac{d\sigma}{d\Omega} \right|_{V+} - \left. \frac{d\sigma}{d\Omega} \right|_{V-}. \quad (19)$$

Here V^{\pm} refers to V with helicity ± 1 . The above choice of asymmetries is motivated by the purpose of isolating the couplings $\text{Re}\lambda_1$ and $\text{Re}\lambda_2$. Equation (18) contains a term proportional to $\cos \theta$ coming from $C_A^{V\pm}$, which with polar angle forward-backward asymmetry in $A_{\pm}^V(\theta_0)$ survives, whereas $A_{\pm}'^V(\theta_0)$ goes to zero. Similarly Eq. (19) contains term independent of $\cos \theta$ coming from $C_B^{V\pm}$, therefore the polar angle forward-backward asymmetry of $A_{\pm}^V(\theta_0)$ is equal to zero, and $A_{\pm}'^V(\theta_0)$ survives. In this case the term proportional to $\cos \theta$ coming from $\left. \frac{d\sigma_{SM}}{d\Omega} \right|_{V\pm}$ vanishes for both $A_{\pm}^V(\theta_0)$ and $A_{\pm}'^V(\theta_0)$.

1. Considering the case when the helicity of Z is kept and that of γ is summed over:

The asymmetries from Eq. (18) now evaluate to :

$$\begin{aligned} A_+^Z(\theta_0) &= \frac{\mathcal{B} g_A P_e P_{\bar{e}} \cos^2 \theta_0 \text{Re}\lambda_2}{(g_V^2 + g_A^2) \sigma_{SM}^Z(\theta_0)} \\ A_+'^Z(\theta_0) &= 0 \end{aligned} \quad (20)$$

Similarly from Eq. (19) the asymmetries are :

$$\begin{aligned} A_-^Z(\theta_0) &= 0 \\ A_-'^Z(\theta_0) &= \frac{2\mathcal{B} P_e P_{\bar{e}} ((g_A^2 - g_V^2) \text{Re}\lambda_1 + g_V \text{Re}\lambda_2) \cos \theta_0}{(g_V^2 + g_A^2) \sigma_{SM}^Z(\theta_0)} \end{aligned} \quad (21)$$

where

$$\sigma_{SM}^Z(\theta_0) = 4\pi \mathcal{B} \frac{\bar{s}^2 + 1}{(\bar{s} - 1)^2} \left[\ln \left(\frac{1 + \cos \theta_0}{1 - \cos \theta_0} \right) - \cos \theta_0 \right]. \quad (22)$$

In Eq. (21) since g_V is small compared to $g_A^2 - g_V^2$, the asymmetry will be dominated by the $\text{Re}\lambda_1$ term. We here therefore expect to obtain a more stringent limit on $\text{Re}\lambda_1$ compared to that on $\text{Re}\lambda_2$.

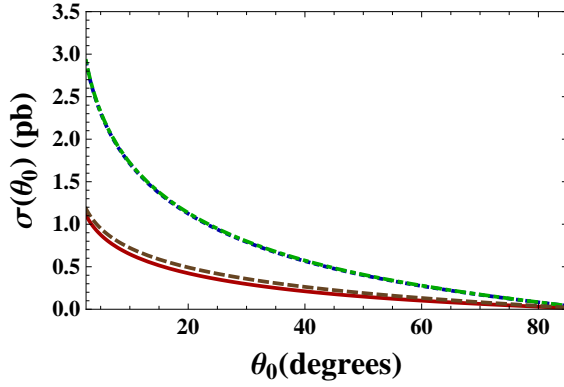


FIG. 2: The total cross section $\sigma(\theta_0)$ plotted as a function of θ_0 for $(\text{Re}\lambda_2 = 0, \text{Im}\lambda_1 = 0, \text{Im}\lambda_2 = 0)$ at $\sqrt{s} = 800$ GeV, (SM, red-solid) ($\text{Re}\lambda_1=0.01$, brown-dashed) and $\sqrt{s} = 500$ GeV (SM, blue-dotted) ($\text{Re}\lambda_1=0.01$, green-dot-dashed). green-dot-dashed is coincident with blue-dotted

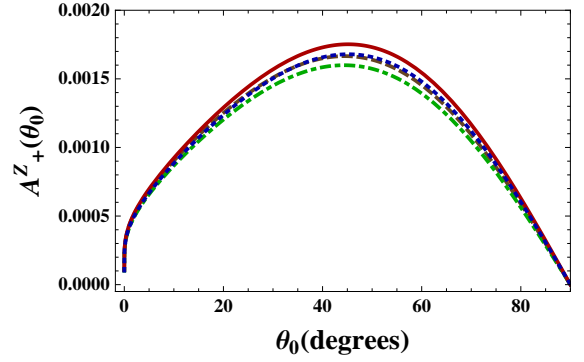


FIG. 3: The asymmetry $A_+^Z(\theta_0)$ plotted as a function of cut-off θ_0 for a value of $\text{Re}\lambda_2=0.1$ at $\sqrt{s}= 800$ GeV with (brown-dashed) and without (red-solid) quadratic terms and 500 GeV with (green-dot-dashed) and without (blue-dotted) quadratic terms. Brown-dashed is coincident with blue-dotted

2. Now considering the case that helicity of γ is measured with that of Z summed over:

The asymmetries from Eq. (18) are :

$$\begin{aligned} A_+^\gamma(\theta_0) &= -\frac{\mathcal{B}g_AP_eP_{\bar{e}}(-1+\bar{s})\cos^2\theta_0\text{Re}\lambda_2}{(g_V^2+g_A^2)\sigma_{SM}^\gamma(\theta_0)} \\ A_+^{\prime\gamma}(\theta_0) &= 0. \end{aligned} \quad (23)$$

Here from Eq. (19) the asymmetries are :

$$\begin{aligned} A_-^\gamma(\theta_0) &= 0 \\ A_-^{\prime\gamma}(\theta_0) &= -\frac{2\mathcal{B}P_eP_{\bar{e}}((g_A^2-g_V^2)\text{Re}\lambda_1+g_V\text{Re}\lambda_2)(-1+\bar{s})\cos\theta_0}{(g_V^2+g_A^2)\sigma_{SM}^\gamma(\theta_0)}, \end{aligned} \quad (24)$$

where

$$\sigma_{SM}^\gamma(\theta_0) = 4\pi\mathcal{B} \left[\frac{\bar{s}^2+1}{(\bar{s}-1)^2} \ln \left(\frac{1+\cos\theta_0}{1-\cos\theta_0} \right) - \cos\theta_0 \right]. \quad (25)$$

As before, since g_V is small compared to $g_A^2 - g_V^2$, we here expect to obtain more stringent limit on $\text{Re}\lambda_1$ compared to that on $\text{Re}\lambda_2$.

Analyzing Eqs. (20), (21), (23) and (24), it is seen that for both Z and γ , $A_+^V(\theta_0)$ is only sensitive to $\text{Re}\lambda_2$, whereas $A_-^V(\theta_0)$ depends on both $\text{Re}\lambda_i$, $i = 1, 2$, where $V = Z, \gamma$. The above is due to the polar angle dependent term in Eq. (18) surviving for $A_+^V(\theta_0)$, and the helicity dependent polar angle independent term in Eq. (19) surviving for $A_-^V(\theta_0)$. Comparing our results to the earlier work where all the three helicity states of Z are summed over [6], the same asymmetry $A_+^V(\theta_0)$ evaluated for Eq. (18), for the two transverse states of Z is smaller by a factor of $(\bar{s}-1)$. Because of this the limit on $\text{Re}\lambda_2$ is poorer in this case, whereas the additional advantage here is that we can put a limit on $\text{Re}\lambda_1$ which was not possible earlier. The analysis done for the case of γ does not encounter this problem as here we are summing over all its helicity states, unlike the case of Z .

B. Numerical Analysis

We have calculated the cross section and the asymmetries for the case when e^+ polarization is parallel to e^- . For our sensitivity analysis, we have assumed an integrated luminosity of 500 fb^{-1} .

Figure 2 shows the total cross section $\sigma(\theta_0)$, plotted as a function of cut off angle θ_0 at $\sqrt{s} = 500$ GeV and 800 GeV. The anomalous couplings contribute to the total cross section only at quadratic order [5]. We have kept these

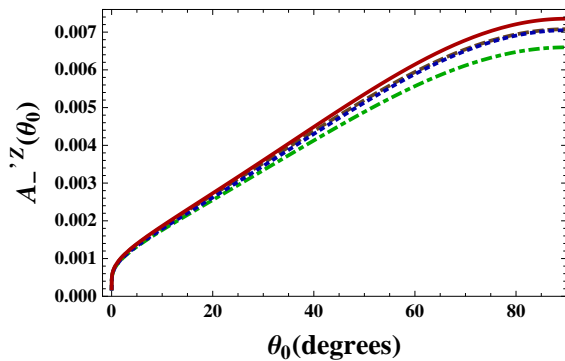


FIG. 4: The asymmetry $A_-^Z(\theta_0)$ plotted as a function of cut-off θ_0 for a value of $\text{Re}\lambda_1=0.1, \text{Re}\lambda_2=0$ for different center of mass energies of 800 GeV with (brown-dashed) and without (red-solid) quadratic terms and 500 GeV with (green-dot-dashed) and without (blue-dotted) quadratic terms. Brown-dashed is coincident with blue-dotted

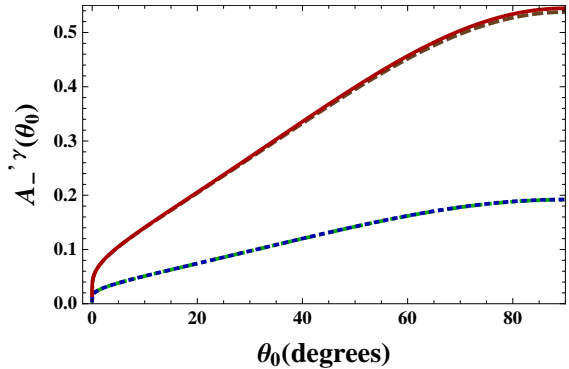


FIG. 5: The asymmetry $A_-^\gamma(\theta_0)$ plotted as a function of cut-off θ_0 for a value of $\text{Re}\lambda_1=0.1, \text{Re}\lambda_2=0$ for different center of mass energies of 800 GeV with (brown-dashed) and without (red-solid) quadratic terms and 500 GeV with (green-dot-dashed) and without (blue-dotted) quadratic terms. Green-dot-dashed is coincident with blue-dotted

terms in Fig. 2, for a particular combination. Similar behavior occurs for the case $\lambda_2 = 0.01$ and $|\lambda_1| = 0$, since the cross section is almost symmetric in $|\lambda_1|$ and $|\lambda_2|$ with $(g_V^2 + g_A^2)$ almost equal to 1. It is clear from the figure that the contribution of anomalous couplings is negligible for values below 0.01, which correspond to the limits we find from asymmetries given later. The corresponding limits on $\text{Re}\lambda_1$ are 0.0048 at $\sqrt{s} = 500$ GeV and 0.0014 at $\sqrt{s} = 800$ GeV for cut off angle $\theta_0 = 25^\circ$. The same limits will hold for $\text{Re}\lambda_2$ piece. Later in this section, we will see that these limits are more stringent than the Z case but comparable to the case when the helicity of γ is considered. The total cross section receives contribution both from CP-conserving and CP-violating anomalous couplings. Therefore, measuring deviation of the total cross section from the SM prediction would not really be a test for CP-violating couplings which we are considering here. The linear contribution from the real part of the CP-violating couplings only occur in the case of transverse polarization and has no effect on the total cross section. The imaginary parts contribute in linear order to the differential cross section, but their effect is washed out in the total cross section after the θ integration.

We have done our whole numerical analyses for two different cases at \sqrt{s} of 500 and 800 GeV. In the first case, we drop the terms quadratic in anomalous couplings from the denominator of the asymmetries Eqs. (15), (16). The best limits on the couplings obtained in this case are of the order of 10^{-3} . For the second case, we then include the terms quadratic in anomalous couplings to the denominator of Eqs. (15), (16) with the value coming from the best limit obtained in the earlier case. It is apparent from the above discussion that, this contribution of order 10^{-3} in the denominator would not much affect the asymmetries and the limits obtained from them. This is another way of putting the argument that the asymmetries and the limits obtained are not sensitive to the quadratic terms in the denominator at the level in which they can be probed. We present the results in detail for the first case, i.e., without including quadratic terms, and then show the effect on inclusion of quadratic terms.

We now consider the case when the helicity of Z is resolved. Figure 3 shows the θ integrated version of the asymmetry $A_+^Z(\theta_0)$ plotted as a function of cut-off θ_0 for different c.m. energies with a value of $\text{Re}\lambda_2=0.1$. Figure 4 shows $A_-^Z(\theta_0)$ as a function of cut-off θ_0 , when the value of the anomalous couplings are taken as $\text{Re}\lambda_1=0.1$ and $\text{Re}\lambda_2=0$ for different c.m. energies. However, as mentioned before, $\text{Re}\lambda_2$, in the case of $A_-^Z(\theta_0)$, is accompanied by the numerically small coefficient and thus we obtain a larger limit on $\text{Re}\lambda_2$ where our linear approximation is not valid. So we will drop $\text{Re}\lambda_2$ in our consideration of $A_-^Z(\theta_0)$ from here onwards. $A_+^Z(\theta_0)$ behaves differently from $A_-^Z(\theta_0)$ due to the presence of the $\cos^2\theta_0$ term in the numerator. The asymmetry in the latter case increases with the cut off due to the SM cross section in the denominator which decreases faster than the numerator. In all the above cases the asymmetry does not change much with c. m. energy as the observables above are all independent of it. We have not given the figure corresponding to $A_+^\gamma(\theta_0)$ since it has already been considered in Ref. [6]. The figures are all plotted with and without including quadratic terms in the denominator of Eq. (15), (16). It is observed that there is not much deviation, with the inclusion of quadratic terms couplings for the values, at the level probed by the linear collider.

A similar analysis follows for the case when the helicity of γ is resolved while that of Z is summed over. Figure 5 shows the θ integrated version of $A_-^\gamma(\theta_0)$ as a function of cut-off θ_0 , when the values of the anomalous couplings are taken as $\text{Re}\lambda_1=0.1$ and $\text{Re}\lambda_2=0$ for different c.m. energies. The behavior is the same as that of the case when helicity of Z is resolved except the fact that here the asymmetries are enhanced by an extra factor of about 30 at $\sqrt{s}=500$ GeV and a factor of about 75 at $\sqrt{s}=800$ GeV due to the presence of the term $(\bar{s}-1)$ in the numerator of

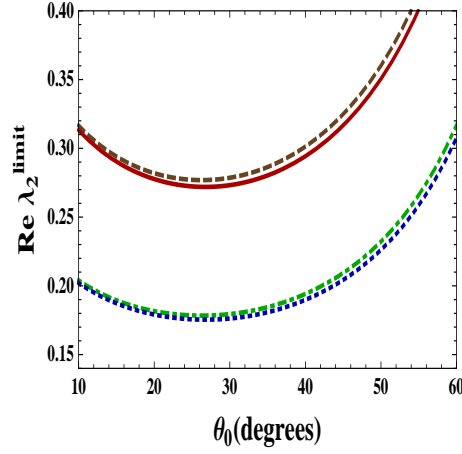


FIG. 6: 90 % CL limit possible on $\text{Re}\lambda_2$ from $A_+^Z(\theta_0)$ of Eq. (20) with an integrated luminosity of 500 fb^{-1} at $\sqrt{s} = 800 \text{ GeV}$ with (brown-dashed) and without (red-solid) quadratic terms and 500 GeV with (green-dot-dashed) and without (blue-dotted) quadratic terms plotted as a function of θ_0

Eq. (24). Because of this boost factor we get limit on $\text{Re}\lambda_2$ which is well under the ambit of linear approximation and thus we will retain it for further consideration in $A_+^{\gamma}(\theta_0)$. Moreover due to the presence of this enhancement term, the asymmetry $A_+^{\gamma}(\theta_0)$ is sensitive to c.m. energy. In this case also the asymmetries and the limits are calculated with and without including quadratic terms in the denominator.

The asymmetries are used to calculate 90% CL limits with realistic integrated luminosities in the absence of any signal at ILC. The limit on the coupling is related to the value A of the asymmetry by:

$$\lambda^{\text{lim}} = \frac{1.64}{|A|\sqrt{N_{SM}}}, \quad (26)$$

where N_{SM} is the number of SM events and A is the value of the asymmetry for unit value of the coupling. The coefficient 1.64 may be obtained from statistical tables for hypothesis testing with one estimator; see, e.g., Table 33.1 in Ref. [19].

We see from Eqs. (20) and (23) that $A_+^V(\theta_0)$ solely depends on $\text{Re}\lambda_2$, therefore an independent limit can be placed on it. Considering the helicity of Z , Fig. 6 shows that the best limit for $\text{Re}\lambda_2$ from $A_+^Z(\theta_0)$ is obtained for $\theta_0 = 25^\circ$ at $\sqrt{s} = 500 \text{ GeV}$, though any nearby values of θ_0 will give the same results. The limit corresponding to $\text{Re}\lambda_2$ is 0.1757. A poor limit is obtained for $\sqrt{s} = 800 \text{ GeV}$, as the SM cross section in the denominator of Eq. (26) decreases much faster with the c.m. energy compared to the asymmetry, which does not change. This can be understood much more clearly from Eqs. (20) and (21), where the anomalous couplings are not sensitive to the c.m. energies for the transversely polarized Z . Similar analysis is carried out for $A_-^Z(\theta_0)$. Since $A_-^Z(\theta_0)$ depends on $\text{Re}\lambda_1$, Fig. 7 shows that the best limit on $\text{Re}\lambda_1$ is obtained for $\theta_0 = 50^\circ$ at $\sqrt{s} = 500 \text{ GeV}$. The limit on for $\text{Re}\lambda_1$ is 0.0958. The limits obtained do not change much with the inclusion of quadratic terms.

The results obtained on repeating the earlier analysis for the case when the helicity of the γ is resolved, for different c. m. energies, is shown in Figure 8. In this case the sensitivity improves with c. m. energy. This is in contrast to the case where the helicity of Z is resolved, as from Eq. (26), the SM cross section, which decreases with the c.m. energy, is compensated by the asymmetry $|A|$, which increases much more rapidly with energy, due to the term $(\bar{s} - 1)$. This also explains the better limits obtained on the couplings in this case. The best limit is obtained for $\theta_0 = 50^\circ$ with $\text{Re}\lambda_1 = 0.0033$ at $\sqrt{s} = 500 \text{ GeV}$ whereas for $\sqrt{s} = 800 \text{ GeV}$, the limits improve to $\text{Re}\lambda_1 = 0.0020$ for $\theta_0 = 45^\circ$.

We have also evaluated the simultaneous 90% CL limits that can be obtained on $\text{Re}\lambda_2$ and $\text{Re}\lambda_1$ from $A_+^V(\theta_0)$ and $A_-^V(\theta_0)$ for the case $V = \gamma$. In case of γ , the numerator in Eq. 24 is accompanied by a factor $(-1 + \bar{s})$, resulting in an enhancement. The region enclosed by the contours obtained by equating the asymmetry with $\text{Re}\lambda_2$ as well as $\text{Re}\lambda_1$ simultaneously nonzero to $\frac{2.15}{\sqrt{N_{SM}}}$ corresponds to the region allowed at the 90 % CL. The coefficient 2.15 may be obtained from statistical tables for hypothesis testing with two estimators, see, e.g., Table 33.2 in Ref. [19]. The above equation is solved for the value of θ_0 giving the best limit for the couplings, which for $A_+^{\gamma}(\theta_0)$ is 25° , and similarly for $A_-^{\gamma}(\theta_0)$ we take θ_0 as 45° at $\sqrt{s} = 500 \text{ GeV}$. Whereas at $\sqrt{s} = 800 \text{ GeV}$, the best limits for the couplings are obtained at 27° for $A_+^{\gamma}(\theta_0)$ and 45° for $A_-^{\gamma}(\theta_0)$. Figure 9 shows the simultaneous limit obtained on $\text{Re}\lambda_i$ taking the helicity of γ , for $\sqrt{s} = 500 \text{ GeV}$ and 800 GeV . The individual limits obtained by taking one coupling to be nonzero at a time

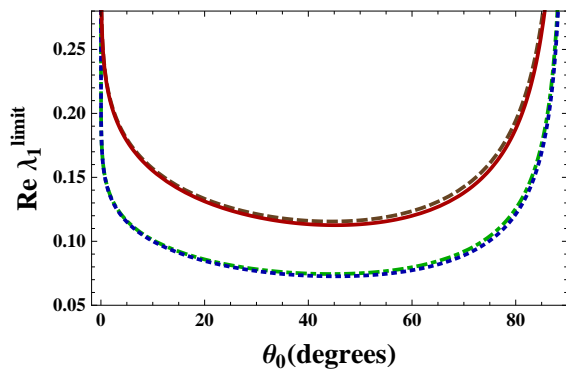


FIG. 7: 90 % CL limit on $\text{Re}\lambda_1$ from $A'^{-}(\theta_0)$ with an integrated luminosity of 500 fb^{-1} at $\sqrt{s} = 800 \text{ GeV}$ with (brown-dashed) and without (red-solid) quadratic terms and 500 GeV with (green-dot-dashed) and without (blue-dotted) quadratic terms plotted as a function of θ_0 . Green-dot-dashed is coincident with blue-dotted

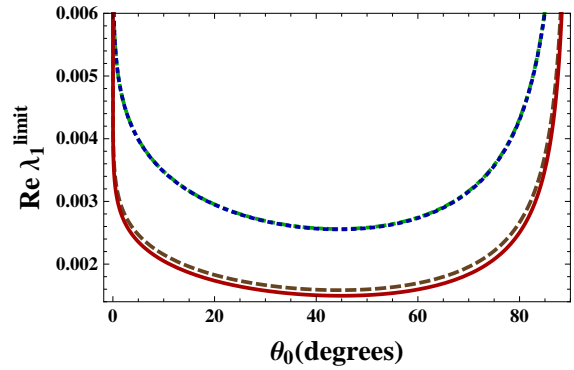


FIG. 8: 90 % CL limit on $\text{Re}\lambda_1$ from $A'^{-}(\theta_0)$ with an integrated luminosity of 500 fb^{-1} at $\sqrt{s} = 800 \text{ GeV}$ with (brown-dashed) and without (red-solid) quadratic terms and 500 GeV with (green-dot-dashed) and without (blue-dotted) quadratic terms plotted as a function of θ_0 . Green-dot-dashed is coincident with blue-dotted

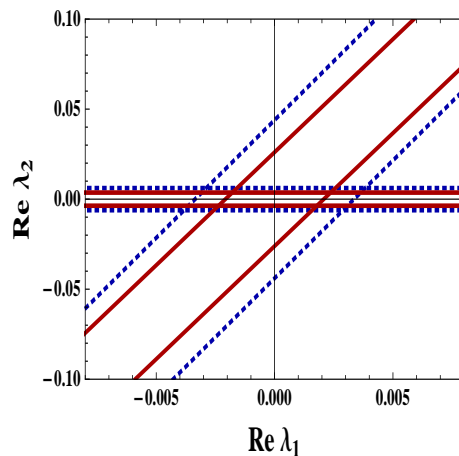


FIG. 9: 90 % CL contours for the simultaneous determination of $\text{Re}\lambda_2$ and $\text{Re}\lambda_1$ from $A'_+(\theta_0)$ and $A'^{-}(\theta_0)$ with an integrated luminosity of 500 fb^{-1} at $\sqrt{s} = 800 \text{ GeV}$ (red-solid) and $\sqrt{s} = 500 \text{ GeV}$ (blue-dotted) by including quadratic corrections. The area inside the parallelogram is the allowed region.

as well as the simultaneous limit on the anomalous couplings from the asymmetries for different c.m. energies are shown in Tables. I and II. It is seen that a better individual limit is obtained on $\text{Re}\lambda_1$, compared to the simultaneous limit. On the other hand, the simultaneous limit on $\text{Re}\lambda_2$ is better than the individual limit obtained on it from the asymmetry $A'^{-}(\theta_0)$. This is due to the fact that the coefficient g_V accompanying $\text{Re}\lambda_2$ is too small, Eq. (24), to give a deviation from standard model results. But $A'_+(\theta_0)$ gives a better individual limit on $\text{Re}\lambda_2$ compared to the simultaneous case as here the accompanying term is g_A much larger compared to g_V , Eq. (23).

Coupling	Individual limit from		Simultaneous limits
	$A'_+(\theta_0)$	$A'^{-}(\theta_0)$	
$\text{Re}\lambda_1$		3.36×10^{-3}	3.83×10^{-3}
$\text{Re}\lambda_2$	6.14×10^{-3}	4.39×10^{-2}	6.14×10^{-3}

TABLE I: 90 % CL limits on the couplings from asymmetries $A'_+(\theta_0)$ for a cut-off angle of 25° , and $A'^{-}(\theta_0)$ for a cut-off angle of 45° at $\sqrt{s} = 500 \text{ GeV}$, and integrated luminosity of 500 fb^{-1} when the helicity of γ is considered with the helicity of Z summed over, by including quadratic coupling terms in the cross section

Coupling	Individual limit from		Simultaneous limits
	$A_+^\gamma(\theta_0)$	$A_-^{\prime\gamma}(\theta_0)$	
Re λ_1		2.08×10^{-3}	2.37×10^{-3}
Re λ_2	3.65×10^{-3}	2.61×10^{-2}	3.65×10^{-3}

TABLE II: 90 % CL limits on the couplings from asymmetries $A_+^\gamma(\theta_0)$ for a cut-off angle of 27° , and $A_-^{\prime\gamma}(\theta_0)$ for a cut-off angle of 45° at $\sqrt{s} = 800$ GeV, and integrated luminosity of 500 fb^{-1} when the helicity of γ is considered with the helicity of Z summed over, by including quadratic coupling terms in the cross section

V. UTILIZING FINAL-STATE Z AND γ HELICITIES

In this section we discuss how the final-state helicities of the Z and the γ can be utilized in practice. We begin by discussing the case of the helicity of the Z . The discussion closely parallels the discussion that was recently provided for measuring the helicity of the top-quark in $t\bar{t}$ production given in Ref. [24]. So far we have assumed that it would be possible to isolate a sample of events where the Z has a definite helicity, which in practice is not possible as one can only measure polarization at a statistical level. Unlike an incoming beam of particles, which can be prepared in a pure spin state, an outgoing particle is not available in a pure state, but only a mixed state, yielding only an average polarization. In order to be able to make use of the definitions of various asymmetries which we discuss, we propose a practical method which would serve to provide a sample with predominantly positive or negative Z helicities, which would lead to a depletion of the efficiency, but would be able to achieve the main objective.

The spin of an unstable particle like the Z can be analyzed by looking at the distribution of its decay products. The decay distribution of a lepton produced from a Z with a definite helicity in the rest frame of the Z is given by

$$\frac{1}{\Gamma(Z \rightarrow \ell^+ \ell^-)} \frac{d\Gamma(Z^\pm \rightarrow \ell^+ \ell^-)}{d\cos\theta_\ell} = \frac{3}{8} \left[1 + \cos^2\theta_\ell \mp \frac{2g_V g_A}{g_V^2 + g_A^2} \cos\theta_\ell \right], \quad (27)$$

$$\frac{1}{\Gamma(Z \rightarrow \ell^+ \ell^-)} \frac{d\Gamma(Z^L \rightarrow \ell^+ \ell^-)}{d\cos\theta_\ell} = \frac{3}{4} \sin^2\theta_\ell, \quad (28)$$

where θ_ℓ is the angle made by the momentum of the ℓ^+ with the spin quantization axis of the Z . The quantity which differentiates between the positive and negative helicity Z distributions is

$$\frac{2g_V g_A}{g_V^2 + g_A^2} \approx 0.147. \quad (29)$$

For an elementary derivation of this result, see Sec. 10.2 in ref. [27].

It is thus seen from Eqs. (27), (28) that the ℓ^+ tends to be emitted dominantly in the backward direction relative to the spin of the Z for transverse polarization, and peaks at $\theta_\ell = \pi/2$ for longitudinal polarization. Thus, by applying a cut keeping dominant emission of the fermions in the direction of the boost of the Z , one can obtain a sample which is enriched in events with negative helicity. Similarly, a cut keeping dominantly backward emission will yield a sample enriched in events with positive helicity. Finally, keeping leptons emitted mostly in the transverse direction will give a sample with dominantly zero helicity.

Thus, one has to actually generate events including Z decay and use the formulas to make predictions, and then compare the expected number of events for a given set of anomalous couplings with experiment and then place a limit. Such a procedure would give limits which are less stringent than obtained in our analysis. Strictly speaking, we should include full spin density matrices for Z production as well as decay into a certain final state, and consider asymmetries constructed out of the momenta of the decay products. However, we expect that the procedure described here will approximate such a complete description, with some reduction of efficiency.

To get some quantitative idea of the efficiency, we note that if we use the three charged-lepton channels for Z decay, with a combined branching ratio of about 10%, with the simplifying assumption that the τ -pair detection efficiency is 1, the sensitivity is a factor of $\sqrt{10} \approx 3$ of less. The inclusion of a $b\bar{b}$ channel would improve the sensitivity somewhat. A full analysis including Z decay entails a more complicated analysis with a different final state, and is beyond the scope of this work.

For projecting the final-state γ helicity, there is no analogous method, as it is stable. In the context of the Goldhaber neutrino helicity experiment [25], photons of a particular helicity were filtered out by the means of a magnetic material. Depending on the helicity state, photons are either absorbed in the material or not. Thus, by counting the events in the photopeaks observed with the scintillation detector for two different polarizations of the magnet, they determined

the photon helicity. Here also one can conceive of using such a material in the construction of the ILC detector which could be used for polarization determination. We note here that, in the context of photon polarimetry measurements, it has been demonstrated by the CERN NA59 collaboration[26] that an aligned-crystal technology can be used for an accurate measurement of the polarization of initial-state photons in polarized photon collisions at high energies typical of the photon-photon collision mode of the ILC. Thus, it is conceivable that such technology could be extended to the needs of a detector that would seek to resolve the final-state photon helicity. We therefore advocate the construction of such photon helicity filtering detectors at the ILC that can open up the possibility of further improving the bound on $\text{Re}\lambda_1$.

VI. SUMMARY AND DISCUSSION

In this paper, we have studied the process $e^+e^- \rightarrow \gamma Z$ at the ILC at $\sqrt{s} = 500$ GeV and 800 GeV with a realistic integrated luminosity. We have pointed out the benefits of the resolution of final-state spin for studying the effects of couplings which were otherwise invisible with initial longitudinal as well as transverse states. Inspired by the work of final-state top-spin measurement we have shown that one can isolate $\text{Re}\lambda_1$ (γZZ) in the above process with initial transverse states by the measurement of the helicity of the Z or the photon.

We have also made a numerical study of the limits on various couplings that could be obtained at a future linear collider assuming realistic transverse polarizations of 80% and 60% respectively for e^- and e^+ , respectively. We have also given the contour plot for allowed region in $\text{Re}\lambda_1$ - $\text{Re}\lambda_2$ plane. We see that with final-state spin resolution, transverse polarization can provide a sensitive test of the anomalous coupling, $\text{Re}\lambda_1$. Overall it is seen that the resolution of helicity of γ gives better limits on the couplings compared to the case when the helicity of Z is resolved. The above is due to the fact that only transversely polarized Z is sensitive to $\text{Re}\lambda_1$, but its contribution is smaller by a factor of $(\bar{s} - 1)$. Moreover the contribution of $\text{Re}\lambda_1$ and $\text{Re}\lambda_2$ to the asymmetries $A_+^Z(\theta_0)$ and $A_-^Z(\theta_0)$ is inversely proportional to \sqrt{s} . Therefore in the case $\sqrt{s} = 800$ GeV the resolving power of asymmetries using the helicity of the Z is suppressed compared to the case when the helicity of γ is resolved. Since the anomalous couplings $\text{Re}\lambda_1$ and $\text{Re}\lambda_2$ cannot be completely disentangled through helicity measurements we present both simultaneous and individual limits where the latter is obtained by setting one of the couplings to zero at a time. These limits are found to be stable, when fed back into the expressions to quadratic order for the cross section. The asymmetries and the limits on the couplings are also calculated with the inclusion of quadratic terms for the cross section. The new limits obtained are summarized in Tables I and II.

It must, however, be mentioned that one cannot directly isolate events with Z helicities of $+1$ or -1 . Hence to measure the asymmetries we discuss, one would have to carry out a subtraction of events in two kinematic regions of the decay products corresponding to positive and negative polarizations of the Z . Doing so would entail a loss of efficiency to a certain extent. We have not taken this into account. It may be possible to consider the cases when the helicities of Z as well as γ can be resolved. Indeed, the technology with aligned crystals, see Ref. [26] could be adapted for the final-state photon helicity resolution. It may be possible to carry out a study based on this, but is beyond the scope of the present work, as the features that we wish to study are already apparent when we sum over the helicity of one of the other. Furthermore, measuring both spins would lead to a loss in statistics thereby making this option less attractive. Additional studies beyond the scope of the present work are related to polarimetry.

We conclude by discussing some further approaches of value to the process at hand. It has been proposed that the hard radiative decay of the Z can also be used to place bounds on the magnitude of anomalous CP-violating couplings [28]. Of special significance is the construction presented in Refs. [29, 30] of the formalism of a general spin-1 density matrix for the Z -boson spin orientation introduced in the context of CP-conserving anomalous couplings. It would be of interest to see if this can be extended to the case of CP-violating anomalous couplings and so explore the possibility of using this formalism to obtain bounds on such couplings as we have done here. In Refs. [31, 32], the process has been studied with BSM interactions given by most general contact interactions with the helicities of the γ and Z summed over. It may be of interest to apply the present considerations to this scenario as well.

Acknowledgements: BA thanks the Department of Science and Technology, Government of India, and the Homi Bhabha Fellowships Council for support. SDR thanks the Department of Science and Technology, Government of India, for support under the J.C. Bose National Fellowship program, grant no. SR/SB/JCB-42/2009.

[1] J. Brau *et al.* [ILC Collaboration], arXiv:0712.1950 [physics.acc-ph].

- [2] G. Aarons *et al.* [ILC Collaboration], arXiv:0709.1893 [hep-ph].
- [3] S. D. Rindani, *Pramana* **45**, S263 (1995) [arXiv:hep-ph/9411398].
- [4] G. Moortgat-Pick *et al.*, *Phys. Rept.* **460**, 131 (2008) [arXiv:hep-ph/0507011].
- [5] D. Choudhury and S. D. Rindani, *Phys. Lett. B* **335**, 198 (1994) [arXiv:hep-ph/9405242].
- [6] B. Ananthanarayan, S. D. Rindani, R. K. Singh and A. Bartl, *Phys. Lett. B* **593**, 95 (2004) [Erratum-ibid. B **608**, 274 (2005)] [arXiv:hep-ph/0404106].
- [7] K. Hagiwara, R. D. Peccei, D. Zeppenfeld and K. Hikasa, *Nucl. Phys. B* **282**, 253 (1987).
- [8] U. Baur and E. L. Berger, *Phys. Rev. D* **47**, 4889 (1993).
- [9] G. J. Gounaris, J. Layssac and F. M. Renard, *Phys. Rev. D* **61**, 073013 (2000) [arXiv:hep-ph/9910395].
- [10] F. M. Renard, *Nucl. Phys. B* **196**, 93 (1982).
- [11] D. Choudhury, S. Dutta, S. Rakshit and S. Rindani, *Int. J. Mod. Phys. A* **16**, 4891 (2001) [arXiv:hep-ph/0011205].
- [12] G. J. Gounaris, J. Layssac and F. M. Renard, *Phys. Rev. D* **67**, 013012 (2003) [arXiv:hep-ph/0211327].
- [13] G. J. Gounaris, J. Layssac and F. M. Renard, arXiv:hep-ph/0207273.
- [14] G. J. Gounaris, J. Layssac and F. M. Renard, *Phys. Rev. D* **62**, 073013 (2000) [arXiv:hep-ph/0003143].
- [15] J. Alcaraz *et al.* [ALEPH, DELPHI and L3 Collaborations], arXiv:hep-ex/0612034.
- [16] V. M. Abazov *et al.* [D0 Collaboration], *Phys. Rev. Lett.* **102**, 201802 (2009) [arXiv:0902.2157 [hep-ex]].
- [17] T. Aaltonen *et al.* [CDF Collaboration], *Phys. Rev. D* **82**, 031103 (2010) [arXiv:1004.1140 [hep-ex]].
- [18] H. Czyz, K. Kolodziej and M. Zralek, *Z. Phys. C* **43**, 97 (1989).
- [19] K. Nakamura *et al.* [Particle Data Group], *J. Phys. G* **37**, 075021 (2010).
- [20] O. Kepka, C. Royon, *Phys. Rev. D* **78**, 073005 (2008). [arXiv:0808.0322 [hep-ph]].
- [21] E. Chapon, C. Royon, O. Kepka, *Phys. Rev. D* **81**, 074003 (2010). [arXiv:0912.5161 [hep-ph]].
- [22] J. de Favereau de Jeneret, V. Lemaitre, Y. Liu, S. Oryn, T. Pierzchala, K. Piotrkowski, X. Roubly, N. Schul *et al.*, [arXiv:0908.2020 [hep-ph]].
- [23] K. i. Hikasa, *Phys. Rev. D* **33**, 3203 (1986).
- [24] B. Ananthanarayan, M. Patra and S. D. Rindani, *Phys. Rev. D* **83**, 016010 (2011) [arXiv:1007.5183 [hep-ph]].
- [25] M. Goldhaber, L. Grodzins and A. W. Sunyar, *Phys. Rev.* **109**, 1015 (1958).
- [26] See talk by G. Ünél, 2010 at U. California, Irvine
<http://thm.ankara.edu.tr/uphuk/4/s-pdf/unel-na59.pdf>
- [27] P. Renton, *Electroweak Interactions: An Introduction to the Physics of Quarks and Leptons*, Cambridge University Press, 1990
- [28] M. A. Perez and F. Ramirez-Zavaleta, *Phys. Lett. B* **609**, 68 (2005) [arXiv:hep-ph/0410212].
- [29] I. Ots, H. Uiho, H. Liivat, R. Saar and R. K. Loide, *Nucl. Phys. B* **702**, 346 (2004).
- [30] I. Ots, H. Uiho, H. Liivat, R. Saar and R. K. Loide, *Nucl. Phys. B* **740**, 212 (2006).
- [31] B. Ananthanarayan and S. D. Rindani, *Phys. Lett. B* **606**, 107 (2005) [arXiv:hep-ph/0410084].
- [32] B. Ananthanarayan and S. D. Rindani, *JHEP* **0510**, 077 (2005) [arXiv:hep-ph/0507037].