Upper Limit on Gravitational Wave Backgrounds at 0.2 Hz with Torsion-bar Antenna

Koji Ishidoshiro,^{1,*} Masaki Ando,² Akiteru Takamori,³ Hirotaka Takahashi,^{3,4} Kenshi Okada,¹ Nobuyuki Matsumoto,¹ Wataru Kokuyama,¹ Nobuyuki Kanda,⁵ Yoichi Aso,¹ and Kimio Tsubono¹

¹Department of Physics, University of Tokyo, 7-3-1 Hongo, Bunkyo-ku, Tokyo 113-0033, Japan
²Department of Physics, Kyoto University, Kyoto 606-8502, Japan
³Earthquake Research Institute, University of Tokyo, Bunkyo-Ku, Tokyo 113-0032, Japan
⁴Department of Humanities, Yamanashi Eiwa College, Kofu, Yamanashi 400-8555, Japan
⁵Department of Physics, Osaka City University, Osaka 558-8585, Japan
(Dated: October 16, 2018)

We present the first upper limit on gravitational wave (GW) backgrounds at an unexplored frequency of 0.2 Hz using a torsion-bar antenna (TOBA). A TOBA was proposed to search for low-frequency GWs. We have developed a small-scaled TOBA and successfully found $\Omega_{\rm gw}(f) < 4.3 \times 10^{17}$ at 0.2 Hz as demonstration of the TOBA's capabilities, where $\Omega_{\rm gw}(f)$ is the GW energy density per logarithmic frequency interval in units of the closure density. Our result is the first nonintegrated limit to bridge the gap between the LIGO band (around 100 Hz) and the Cassini band $(10^{-6} - 10^{-4} \text{ Hz})$.

PACS numbers: 04.30.Tv, 04.80.Nn, 95.55.Ym

Introduction.-

The standard cosmology predicts not only the cosmic microwave background (CMB) from the last scattering surface, but also gravitational wave backgrounds (GWBs) as the result of processes that take place very shortly after the big bang [1]. Astrophysical GWBs could also emerge from the superposition of a large number of unresolved sources [2]. The proper frequency characteristic of the cosmological GWBs is determined by their generation mechanisms and the state of the Universe when the wavelength of the GWBs crossed the Hubble horizon. The frequency characteristic of the astrophysical GWBs depends on the motion scale of GW sources. Measurements of GWBs in various frequency bands enable us to separate the GWBs according to their origins, and then reveal how the Universe evolved from its very early epoch. Therefore, GWB detection and characterization is one of the greatest challenges in not only GW experiments, but also cosmology and astronomy.

A number of experiments have been performed to detect GWBs or constrain $\Omega_{\rm gw}(f)$ at several frequencies, where $\Omega_{\rm gw}(f)$ is the cumulative energy density of GWBs per unit logarithmic frequency, divided by the critical energy density to close the Universe. At around 100 Hz, the Laser Interferometer Gravitational Wave Observatory (LIGO) has found $\Omega_{\rm gw}(f) < 6.9 \times 10^{-6}$ at the 95% confidence level [3]. A pair of synchronous recycling interferometers has set $\Omega_{\rm gw}(f) < 1.2 \times 10^{26}$ for 100 MHz GWBs [4]. At 907 Hz, a cross-correlation measurement between the Explorer and Nautilus cryogenic bar detectors has placed $\Omega_{\rm gw}(f) < 120$ [5]. At $10^{-6} - 10^{-3}$ Hz, the Cassini spacecraft has established an upper limit by using spacecraft Doppler tracking [6]. Based on the fluctuations in the pulse arrival times from PSR B1855+09, an upper limit has been found in the frequency band $10^{-9} - 10^{-7}$ Hz [1]. Measurement of the CMB at large

angular scales indicates an upper limit at very low frequencies $(10^{-18} - 10^{-16} \text{ Hz})$ [7]. In addition, the integrated $\Omega_{\rm gw} = \int \Omega_{\rm gw}(f) d(\ln f)$ is indirectly constrained by the helium-4 abundance resulting from big-bang nucleosynthesis (BBN) [1] and measurements of the CMB and matter power spectra [8].

Currently, the low-frequency band at the range of 0.01-1 Hz is still unexplored, although several low-frequency GW antennas are being proposed and developed, -e.g., the Laser Interferometer Space Antenna [9], DECi-hertz Interferometer Gravitational wave Observatory [10], and Atomic Gravitational wave Interferometric Sensor [11].

In the previous Letter, we have proposed a torsion-bar antenna (TOBA) to search for GWs at 0.01 - 1 Hz [12]. For example, it is realistic to achieve a GW strain-equivalent noise level of $\sim 10^{-18}~{\rm Hz^{-1/2}}$ at 0.1 Hz, even with a ground-based configuration. In this configuration, the observable range reaches about 10 Gpc for $10^5~{\rm M_{SUN}}$ black hole events. To evaluate TOBA's capabilities for low-frequency GW observations, we developed a small-scaled TOBA and performed a short observational run. This Letter presents the first upper limit on GWBs at 0.2 Hz obtained from the small-scaled TOBA as demonstration of the capabilities, and discusses the future strategy of a TOBA.

TOBA.-

A TOBA differs from conventional ground-based GW antennas in its fundamental sensitivity to GWs below 1 Hz. A TOBA consists of two rotational sensors and two barshaped test masses arranged parallel to the x-y plane and orthogonal to each other (see Fig. 1). Each test mass is suspended from its center; therefore, it behaves as a free mass in the rotational degree of freedom around the z axis. When \times -polarized GWs of $h_{ij}(t)$ ($h_{12}(t) = h_{21}(t) = h_{\times}(t)$ and $h_{ij} = 0$ ($(i, j) \neq (1, 2), (2, 1)$)) pass through a

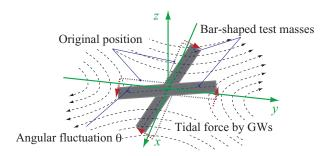


FIG. 1: Principle of a TOBA. Two orthogonal test masses feel the tidal forces by incident GWs.

TOBA, tidal forces by the GWs will appear as angular fluctuations of the two test masses.

The angular fluctuation θ of a test mass from its original position obeys the equation of motion [12]:

$$\tilde{\theta}(f) = \frac{q_{12}}{2I}\tilde{h}_{\times}(f) \quad \left(f_{\text{res}} \ll f \ll \frac{I}{2\pi}\gamma\right),$$
 (1)

where I, q_{12} and $f_{\rm res} = 1/(2\pi)\sqrt{I/\kappa}$ are the moment of inertia of the test mass, the dynamical quadrupole moment ($q_{12} = q_{21}$ and $q_{11} = -q_{22}$, see [13]), and the rotational resonance frequency, respectively. Here, γ and κ are the damping constant and the spring constant around the z axis, respectively. A tilde ($\tilde{}$) denotes the Fourier transformation.

The equation of the motion of another test mass is also written as $\tilde{\theta}' = -q_{12}/(2I)\tilde{h}_{\times}(f)$, where θ' is the angular fluctuation of the test mass. The differential fluctuation $\Delta\theta(t) \ (= \theta(t) - \theta'(t))$ is expressed as,

$$\Delta\theta(f) = \frac{q_{12}}{I}\tilde{h}_{\times}(f) \quad \left(f_{\text{res}} \ll f \ll \frac{I}{2\pi}\gamma\right).$$
 (2)

GWs can be detected from θ with the single-mass configuration or $\Delta\theta$ with the differential-measurement configuration at $f_{\rm res} \ll f \ll I/(2\pi)\gamma$. In general, the resonance frequency $f_{\rm res}$ in a torsion pendulum is as low as a few mHz [14]. Thus, a TOBA can have a fundamental sensitivity in low frequency band (0.01 - 1 Hz).

Small-Scaled TOBA.-

We developed a small-scaled TOBA as shown in Fig. 2. The small-scaled TOBA mainly consists of a single test mass and a interferometric rotational sensor. As the first step, we applied the single-mass configuration, though we had to abandon the common mode noise rejection obtained from the differential measurement. Other unique equipment is a magnetic suspension based on the pinning effect of a type-II superconductor. This suspension can potentially provide large suspension forces with the low spring constant κ and the low damping constant γ without the drawbacks of contact [15].

Our test mass has an inverted T-shape with a horizontal length of 22.5 cm, a vertical length of 19 cm, and a mass of 131 g. On the top of the test mass, a symmetric neodymium (Nd) magnet (ϕ 22 mm, t10 mm) is

attached. The superconductor, which is made of a Gd-Ba-Cu-O compound and has a critical temperature of 92 K, is placed above the Nd magnet. When the superconductor is cooled to about 65 K by a low-vibration pulse-tube cryocooler, the test mass is suspended by the magnetic forces between the Nd magnet and the superconductor. The shape of the test mass was chosen to bring the Nd magnet close to the superconductor and elongate the arms as much as possible. The spring constant and the damping constant of our suspension system are $\kappa = 3.6 \pm 2.1 \times 10^{-7}$ Nm/rad and $\gamma = 1.2 \pm 0.7 \times 10^{-8} \text{ Nms/rad}$ (a rotational resonance frequency of about 5 mHz and a quality factor of about 1000), respectively. These values are similar to those of a typical tungsten-based torsion pendulum. The current damping constant is limited by the random collision of residual gas under 10^{-3} Pa condition.

We implement a laser Michelson interferometer using two mirrors attached on each end of the test mass. The angular fluctuation θ then is measured from the optical pass difference Δl in the interferometer. The fluctuation θ is fed back to the test mass using coil-magnet actuators for the operation of the interferometer in its linear range. In this configuration, GW signals are read out from the feedback signal, just like the conventional antennas [16].

As a laser source, a Nd:YAG laser is used with a wavelength of 1064 nm and an output power of 40 mW. To compose the actuators with external coils, the test mass houses two samarium-cobalt (SmCo) magnets (ϕ 1 mm, t0.5 mm) at each end of the horizontal arm. The test mass and most of the readout interferometer are located in a vacuum chamber, magnetic and thermal shields to avoid the effects of external disturbances.

We find a GW strain-equivalent noise level h(f) of $2 \times 10^{-9} \ \mathrm{Hz^{-1/2}}$ around 0.2 Hz (Fig. 3). Current noise level is limited by environmental disturbances: seismic noise above 0.2 Hz and magnetic noise below 0.2 Hz. The seismic noise is from the unexpected coupling between the translation of the test mass induced by seismic motion and Δl in the interferometer. The magnetic noise is introduced by the coupling between the residual nonaxial symmetry of the Nd magnet and the fluctuation of external magnetic fields. Little differences of the structure between the measured noise level and the estimated environmental noises shown in Fig. 3 are due to measurement conditions. The peaks at 0.3 Hz, 1.2 Hz, 3.5 Hz and 7 Hz are identified as the effect of microseismic disturbances, the resonance of the rigid-body-pendulum of the test mass, the resonance of the platform of the chamber and the resonance of the lab's floor, respectively. Compression of the cryocooler also induces peaks at 3.9 Hz and 7.8 Hz.

More details of instrumental status, including noise analysis and performance of the magnetic suspension, are published as individual papers [17–19].

Upper limit on GWBs.-

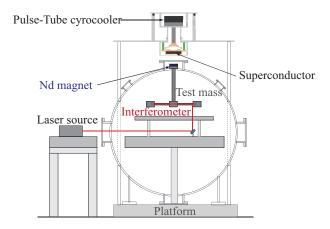


FIG. 2: Conceptual design of small-scaled TOBA.

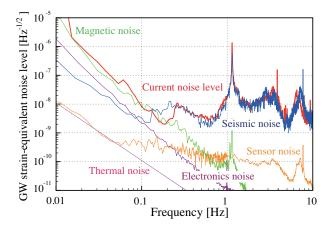


FIG. 3: Measured GW strain-equivalent noise level. Estimated environmental noises (seismic noise and magnetic noise), technical noises (sensor noise and electronics noise) and thermal noise are also described.

On August 15, 2009, we performed a one-night observational run using the small-scaled TOBA. The total length of the data was about 7.5 hr.

Using approximately $T_{\rm eff}=3.5$ hr of stable low-noise data, we place an upper limit on $\Omega_{\rm gw}(f_0)$ at $f_0=0.2$ Hz with a bandwidth of 10 mHz. Such arbitrary data selection is acceptable, since we assume stationary GWBs in this Letter.

The data analysis pipeline consists of estimating a GW energy-equivalent spectral density $\Omega_{\rm eq}(f_0)$ and determining the upper limit $\Omega_{\rm gw}^{\rm UL}(f_0)$. Supposing that GWBs are isotropic and unpolarized, the $\Omega_{\rm eq}(f_0)$ can be related to $h(f_0)$:

$$\Omega_{\rm eq}(f_0) = \frac{10\pi^2}{3H_0^2} f_0^3 h^2(f_0). \tag{3}$$

Here, H_0 is the Hubble constant, and its value is $70.4^{+1.3}_{-1.4}$ km/s/Mpc [20].

To obtain the estimator of $\Omega_{\rm eq}(f_0)$, the data are divided into $t_{\rm s}=102.4\,{\rm sec}$ segments. The length of the seg-

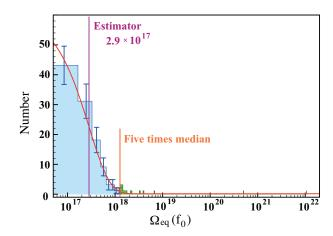


FIG. 4: Distribution of $\Omega_{eq}(f_0)$. Green boxes are rejected segments. Red curve is the result of the exponential fitting. Blue bars are Poisson errors of the distribution.

ment is selected such that the bandwidth is much smaller than the target frequency $(1/t_s \ll f_0)$ to obtain better frequency resolution and reduce the statistical error. We then have $120 = T_{\rm eff}/t_s$ $\Omega_{\rm eq}(f_0)$ using Eq. (3). Then, the estimator $\bar{\Omega}_{\rm eq}(f_0)$ is $2.9^{+0.22}_{-0.24} \times 10^{17}$ from the exponential fitting of the $\Omega_{\rm eq}(f_0)$ distribution, rejecting the segments whose $\Omega_{\rm eq}(f_0)$ are five times larger than the median calculated from all segments (see Fig.4). The addition term is the statistical (fitting) error.

The upper limit on GWBs, $\Omega_{\text{gw}}^{\text{UL}}(f_0)$, can be described using a confidence level C defined by,

$$C = \int_{\bar{\Omega}_{eq}(f_0)}^{\infty} P(\Omega_{es}(f_0)|\Omega_{gw}^{UL}(f_0)) d\Omega_{es}(f_0), \qquad (4)$$

where $P(\Omega_{\rm es}(f_0)|\Omega_{\rm gw}^{\rm UL}(f_0))$ is a conditional probability distribution and obeys the Gaussian distribution:

$$P(\Omega_{\rm es}(f_0)|\Omega_{\rm gw}(f_0)) \propto \exp\left[-\frac{(\Omega_{\rm es}(f_0) - \Omega_{\rm gw}(f_0))^2}{2\Omega_{\rm gw}(f_0)^2/N}\right].$$
(5)

Here, $\Omega_{\rm es}(f_0)$ is the estimator of $\Omega_{\rm gw}(f_0)$ using the N(=109) samples. As a result we found $\Omega_{\rm gw}^{\rm UL}(f_0)=3.4^{+0.26}_{-0.29}\times 10^{17}$ at C=0.95.

The biggest systematic error is the sensitivity from Δl to θ . It arises from the uncertainty of the beam spot positions in the end mirrors. From the size of the mirrors, we find that the maximum error is about 10%. For $\Omega_{\rm gw}^{\rm UL}(f_0)$, this error is about 20%, since $\Omega_{\rm eq}(f_0)$ is proportional to $\tilde{\theta}^2(f_0)$. Considering the statistical error and the systematic error, we finally obtain a conservative upper limit of $\Omega_{\rm gw}^{\rm UL}=4.3\times 10^{17}$ at C=0.95.

Discussion.-

Comparison with the other experiments is shown in Fig. 5. Using the small-scaled TOBA, we successfully found the first nonintegrated upper limit on GWBs at the unexplored frequency that bridges the gap between

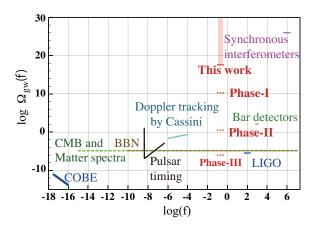


FIG. 5: Upper limits $\Omega_{\rm gw}^{\rm UL}(f)$. Red line is our new upper limit. Red dotted lines are our expected limits in next three phases. Current upper limits are also described as solid lines [1, 3–7]. Dashed lines are the frequency-integrated upper limits [1, 8].

the LIGO band (around 100 Hz) and the Cassini band $(10^{-6}-10^{-4} \text{ Hz})$. Considering integrated upper limits, the energy density $\Omega_{\rm gw}(f)$ at 0.2 Hz is already constrained by the BBN [1] or the CMB measurements [8]. However, astrophysical GWBs would be generated at much later times and, thus, would not be subject to the above limits. On the other hand, our limit can constrain such GWBs at 0.2 Hz. Therefore, our result complements other nonintegrated upper limits at different frequencies and integrated upper limits at 0.2 Hz.

To built the TOBA with the final configuration [12], we will have three phases. Applying well designed magnetic shields to the small-scaled TOBA, the initial phase (phase-I) aims at the thermal noise limited noise level $(h \sim 10^{-12} \, \text{Hz}^{-1/2} \text{ at } 0.1 \, \text{Hz}) \text{ under } 10^{-7} \, \text{Pa. Remember}$ that the current thermal noise is limited by the residual gas noise. In this phase-I, we will move the small-scaled TOBA environmentally quieter site (Kamioka mine) and install the second test mass to obtain the common mode noise rejection for the seismic noise. The next phase (phase-II) is a middle-scaled TOBA using two 2 m scaled test masses. From the increase of the moment of inertia and the optimization of the mass-shape, force noises will be suppressed by a factor about 500. Target noise level is about $10^{-15} \text{ Hz}^{-1/2}$ at 0.1 Hz using locked Fabry-Perot interferometers as the rotational sensors. After that, we will be in final phase (phase-III). A major change from the previous phase is 10 m scaled and cryogenically cooled test masses. The cooling aims to suppress the thermal noises of the test masses and the suspensions. The TOBA with the final configuration will have

 $h\sim 10^{-18}~{\rm Hz^{-1/2}}$ at 0.1 Hz. Estimated upper limits at each phases are described in Fig. 5 with a one-year observation by a pair of two TOBAs.

Conclusion.-

A TOBA has been proposed to search low-frequency GWs even with a ground-based configuration. We have developed a small-scaled TOBA and placed the first non-integrated upper limit on GWBs at 0.2 Hz. The new constraint is $\Omega_{\rm gw}(f) < 4.3 \times 10^{17}$ at 0.2 Hz with a bandwidth of 10 mHz. We experimentally demonstrated TOBA's capabilities and successfully opened the unexplored frequency band that the current GW antennas can not access.

This work was supported by a Grant-in-Aid for JSPS Fellows, Young Scientists (A), GCOE for Phys. Sci. Frontier, MEXT, Japan. The authors thank I. Buder for carefully reading the manuscript.

- * Present address: High Energy Accelerator Research Organization, Tsukuba, Ibaraki 305-0801, Japan; Electronic address: koji@post.kek.jp
- M. Maggiore, Phys. Rep. 331, 283 (2000).
- [2] T. Regimbau, arXiv:1101.2762.
- [3] The LIGO Scientific Collaboration and The VIRGO Collaboration, Nature, **460**, 990 (2009).
- [4] T. Akutsu et al., Phys. Rev. Lett. 101, 101101 (2008).
- P. Astone et al., Astron, Astrophys. 351, 811 (1999).
- [6] J. W. Armstrong et al., Astrophys. J. **599**, 806 (2003).
- [7] B. Allen, gr-qc/9604033.
- [8] T. L. Smith, E. Pierpaoli, M. Kamionkowski, Phys. Rev. Lett. 97, 021301 (2006).
- [9] K. Danzmann and A. Rudiger, Class. Quantum Grav. 20. S1 (2003).
- [10] S. Kawamura et al., Class. Quantum Grav. 23. S125 (2006).
- [11] S. Dimopoulos, P. W. Graham, J. M. Hogan, M. A. Kasevich, and S. Rajendran, Phys. Rev. D 78, 122002 (2008).
- [12] M. Ando et al., Phys. Rev. Lett. 105, 161101 (2010).
- [13] K. Narihara and H. Hirakawa, Jap. J. Appl. Phys. 15, 833 (1976).
- [14] G. T. Gillies and R. C. Ritter, Rev. Sci. Instrum, 64, 283 (1993).
- [15] K. B. Ma, Y. V. Postrekhin and W. K. Chu, Rev. Sci. Instrum, 74, 4989 (2003).
- [16] P. R. Saulson, Fundamentals of Interferometric Gravitational Wave Detectors (World Scientific, Singapore, 1994).
- [17] K. Ishidoshiro et al., Physica C, 470, 1841 (2010).
- [18] A. Takamori *et al.*, Bull. Seism. Soc. America, **99**, 1174 (2009).
- [19] K. Ishidoshiro et al., Preparing.
- [20] E. Komatsu et al., arXiv:1001.4538.