Fast optical source for quantum key distribution based on semiconductor optical amplifiers

M. Jofre, A. Gardelein, G. Anzolin, W. Amaya,

J. Capmany, R. Ursin, L. Peñate, D. Lopez,

J.L. San Juan, J.A. Carrasco, F. Garcia, F.J. Torcal-Milla,

L.M. Sanchez-Brea, E. Bernabeu, J.M. Perdigues, T. Jennewein,

J.P. Torres, M.W. Mitchell and V. Pruneri

Abstract

A novel integrated optical source capable of emitting faint pulses with different polarization states and with different intensity levels at 100 MHz has been developed. The source relies on a single laser diode followed by four semiconductor optical amplifiers and thin film polarizers, connected through a fiber network. The use of a single laser ensures high level of indistinguishability in time and spectrum of the pulses for the four different polarizations and three different levels of intensity. The applicability of the source is demonstrated in the lab through a free space quantum key distribution experiment which makes use of the decoy state BB84 protocol. We achieved a lower bound secure key rate of the order of 3.64 Mbps and a quantum bit error ratio as low as 1.14×10^{-2} while the lower bound secure key rate became 187 bps for an equivalent attenuation of 35 dB. To our knowledge, this is the fastest polarization encoded QKD system which has been reported so far. The performance, reduced size, low power consumption and the fact that the components used can be space qualified make the source particularly suitable for secure satellite communication.

1 Introduction

Quantum key Distribution (QKD), guarantees absolutely secure key distribution, since making use of the principles of quantum physics [1], using the fact that it is not possible to measure or copy an unknown quantum state without being detected [2]. A cryptographic key is generated out from the measurement of the information encoded into specific quantum states of a photon (e.g. polarization or phase). The first QKD scheme, proposed by Bennett and Brassard [3], employed single photons sent through a quantum channel, plus classical communications over a public channel to generate a secure shared key. This scheme is commonly known as the BB84 protocol. Attenuated laser pulses or *faint pulse sources* (FPS), which in average emit less than one photon per pulse, are often used as signals in practical QKD devices. With the introduction of the decoy state protocol [4–6], faint pulse systems can offer comparable QKD security with respect to single photon sources, in particular for high loss situations [7].

Current photon-detector technology and optical guiding media losses limit QKD on Earth to 250 km in optical fibers [8] and 144 km in free-space links [9]. The unique features of space can potentially offer extremely long propagation paths, essential for the realization of a global QKD network [10, 11]. Nevertheless, many components of the system, besides the source, require special attention for the implementation of QKD. The development of a source suitable for space, apart from the optical design, requires a demanding opto-mechanical engineering as well as high level of integration with the electronics.

In this paper, we report the development of a novel, compact and reliable FPS-based semiconductor optical amplifiers (SOAs) which emits pulses at a repetition rate of 100 MHz, suitable for free-space QKD applications. It has been measured that the source achieves a Lower Bound Secure Key Rate of 3.64 Mbps implementing the decoy state BB84 protocol. The source is capable of generating pulses with at least three different intensity levels (i.e. number of photons per pulse) and four different polarization states. The demonstrated FPS ensures high level of indistinguishability among the different intensity and polarization pulses and ensures phase incoherence of consecutive generated states. It is based on a single diode emitting a continuous optical train of pulses externally modulated in intensity and polarization by using a combination of four SOAs and polarizing optical elements. The wavelength, reduced power consumption, compactness and space qualifiable optoelectronic components constituting the source make it very suitable for space-based QKD transmission. Although the proposed source has been conceived for free space QKD at around 850 nm, the concept can be extended to other wavelengths (e.g. 1550 nm) and other media. including optical fibers.

2 The compact faint pulse source

In order to use it for space applications, the proposed integrated FPS source consists of space-qualified discrete components (Figure 1): a single semiconductor laser diode emits a continuous train of optical pulses at 100 MHz, equally split to four outputs using three in-fiber single-mode $1x^2$ couplers. Each fiber output is followed by an integrated (waveguide) SOA. The four bare fibers to the coupling tube are accurately positioned on a custom opto-mechanical mount to simultaneously achieve the correct launching to the polarizers substrate sheet as well as to introduce a desired 70 dB coupling-loss to work in the single-photon regime at the end of the output bare fiber. Each polarizer is accurately oriented to produce one of the four polarizations (0°, 90°,45° and -45°) required for BB84 protocol. Finally, the output fiber can be connected to the corresponding optical link interface (e.g. a telescope for free-space communication or optical fiber for terrestrial links).

The distributed feedback (DFB) laser diode (LD) source is directly modulated

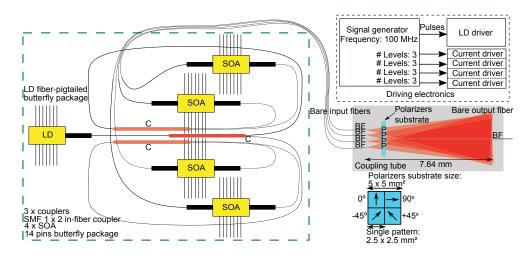


Figure 1: Schematic of the QKD source. [LD] denotes a laser diode, [C] a single-mode in-fiber 1x2 coupler, [SOA] a semiconductor optical amplifier, [P] a free-space thin-film polarizer and [BF] a single-mode bare fiber.

at 100 MHz by a train of electrical pulses of about 1 ns duration. The generated optical pulses do not have any phase coherence among them due to the fact that the laser is set below and above threshold from one pulse to the subsequent one, thus producing a random phase for each pulse [12]. In this way phase coherence of consecutive generated states is absent, which otherwise would be detrimental for the link security. Single-mode $1x^2$ in-fiber couplers perform the task of passively splitting the continuous optical pulse train into four equal outputs, while sufficiently preserving the polarization state linearity generated by the LD, before entering the SOAs.

For the implementation of a QKD system using decoy state protocol, besides four different polarization states $(0^{\circ}, 90^{\circ}, 45^{\circ} \text{ and } -45^{\circ})$, the FPS source should generate three intensity levels (optimally 1/2, 1/8 and 0 photons in average per pulse [13, 14]) in order to operate in the single photon regime while optimizing the decoy state protocol. Each SOA performs the double task of spatial switching and amplitude modulation; it selects a specific fiber output while, by changing the driving voltage, it generates the three intensity levels needed for the decoy state protocol. Note that the spatial switching among the four fiber outputs is then transformed in polarization modulation, according to the scheme described above, by going through different polarizing patterns of the polarizers substrate. In this way intensity and polarization modulation can be achieved with high extinction ratio (ER), without the need of using Polarization Maintaining Fibers (PMFs) and PMF couplers or the complexity of having to maintain a specific input polarization state or high Degree of Polarization (DOP) along the whole optical assembly. Usually, the common parameter of interest for a SOA is the gain. However in this case the frequency response to an electrical signal is equally important, in particular for the time and spectral indistinguishability of the pulses with different polarizations and energy levels.

A single LD outperforms, as commented in Section 4, the achievable security of the qubits sent by the source compared to using more than one LD, while using a DFB LD generates short optical pulses close to transform limited pulses which ensures the correct functionality and minimum additional distortion of any subsequent optical devices and components. The time duration and spectral bandwidth product of the generated pulses is 0.56, very close to the theoretical value for transform limited Gaussian pulses (0.44). The main reason of using SOAs as active switching and intensity selection devices is their high ER (> 20 dB) which is highly desirable when implementing 3-state decoy protocol. SOAs outperform other solutions such as Mach-Zehnder or Electro-absorptive modulators which have lower ER when operated with optical pulses as input signal. Finally, thin-film polarizers achieve high DOP of the order of 99.68%, being a remarkable specification in order to ensure an adequate quantum bit error ratio and thus high efficiency of secure key generation rate. Polarization modulators can not achieve such high values of DOP.

3 Experimental measurements

Figure 2 shows the train of optical pulses generated by the laser diode when driven by electrical pulses of 1 ns at 100 MHz. The resulting optical pulse duration is about 400 ps. Since all optical pulses are generated in the same way, by direct modulation of the laser diode, they can be assumed to be indistinguishable. The laser diode is driven in direct modulation with a strong RF driving pulse with 24 mA DC bias current (below threshold, 36 mA). Furthermore, the short optical pulse duration of 400 ps has the advantage of increasing the signal-to-noise ratio, since the measurement window (detection time) in the receiver side can small.

In Figure 3, the pulses with different intensities required to implement the decoy state protocol are shown for all the four SOAs, together with the driving signals, loaded with a 50Ω resistance for monitoring purposes. Notice that the modulation time window of the driving signals is much larger (> 5 ns) than the optical pulse thus minimum distortion is produced. A continuous periodic sequence, driving the four SOAs at the same time, is used to set the intensity level of a single SOA while the other three SOAs remaining in the OFF state. In particular, the three intensity levels correspond to: a high intensity level state which is set to 1/2 average photon per pulse by adjusting the coupling efficiency to the output bare fiber; then a second lower intensity level and the third level is set as vacuum (the SOA is not switched ON).

It is clear that the optical pulses from the SOAs have Amplified Spontaneous Emission (ASE) noise reducing the indistinguishability of the different states, this can be mitigated by using proper filters, as shown in Figure 4, and/or selection of SOAs. In fact, SOAs 2 and 3 produce nearly identical pulses without the use of any filter.

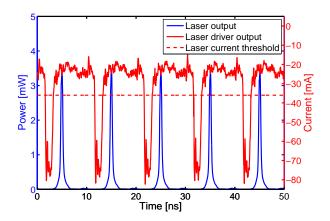


Figure 2: Optical pulse train generation. Laser driver output (upper curve, right axis) produces few-ns, negative-going pulses which drive the DFB laser briefly above threshold (dashed-line, right axis). The laser output (lower curve, left axis), shows pulses with 100 MHz repetition rate and sub-ns duration.

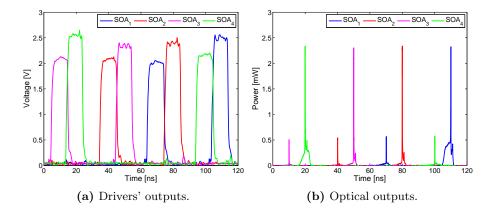


Figure 3: Driving signals to the four SOAs (a) and corresponding generated optical pulses (b), as required for the implementation of the decoy state BB84 protocol. Note that the driving voltages are such that the peak optical intensities from the four SOAs are similar.

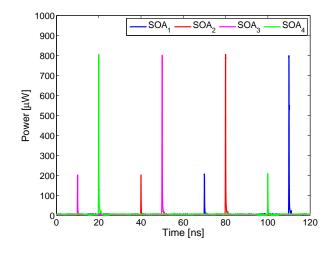


Figure 4: Generated optical pulses after extensively removing ASE using a 3nm interference filter with central peak wavelength of 852nm.

4 Source security analysis

In all QKD implementations it is important to assess the actual security of the system, considering the imperfections of the different devices assembled. In this section the security of the presented source is computed with time and frequency resolution higher than the temporal and spectral shape widths of the generated optical pulses. Figure 5 shows the temporal and spectral shapes of pulses with same intensity level and four different polarization states, filtered ASE, where an offset has been introduced in the vertical axis only for visualization purposes otherwise the pulses would highly overlap in intensity. A 8 GHz amplified photodiode and a 4 MHz resolution Fabry-Perot interferometer were used for the temporal and spectral measurements on indistinguishability, respectively, showing a high degree of similarity of the generated optical pulses.

Mutual information is the information shared by two random variables, X and Y: it measures how much knowing one of these variables reduces the uncertainty on the other. For example, if X and Y are independent, then knowing X does not give any information about Y and vice versa, so their mutual information is zero. On the other extreme, if X and Y are identical then all information conveyed by X is shared with Y: knowing X determines the value of Y and vice versa. Formally, the mutual information of two continuous random variables X and Y is defined as

$$I(X;Y) = \int_{Y} \int_{X} p(x,y) \log\left(\frac{p(x,y)}{p(x)p(y)}\right) dx \, dy \tag{1}$$

where I(X; Y) is the mutual information and p(x, y) is the joint probability distribution between X and Y variables, p(x) and p(y) are the probability distributions of X and Y variables, respectively.

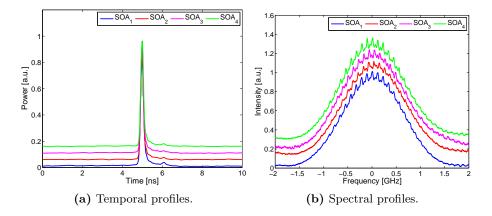


Figure 5: Temporal (a) and spectral (b) profiles for pulses with same intensity level (high) and four different polarization states, where an offset has been introduced in the vertical axis only for visualization purposes. As expected, these show a high degree of similarity, indicating minimal distortion of the pulses.

In particular, in FPS sources it is interesting to compute the average mutual information between the different bits sent B and the physical parameters that could lead to side-channels, thus leaking information of the generated secure key to Eve if not accounted for. For the presented source, with filtered ASE, the mutual information for the relevant physical parameters with respect to the bit value B are computed below:

- Spatial: The coupling output fiber also serves as a spatial filter, removing higher order modes. Because of the short length of the output SMF fiber (few centimeters) there might be still information transmitted by the fiber cladding. However this information leakage I(S:B) is of the order of 10^{-5} bits per pulse.
- Spectral: The mutual information between the bit value B and the spectra $F: I(F:B) = 1.75 \times 10^{-3}$ bits per pulse.
- Temporal: The mutual information between the bit value B and the temporal shape $T: I(T:B) = 1.92 \times 10^{-3}$ bits per pulse, when removing the ASE. If the ASE is not removed, considering the generated optical pulses from the four particular SOAs available, the mutual information computes to $I(T:B) = 7.25 \times 10^{-2}$ bits per pulse, mainly because of high levels of ASE in SOAs 1 and 4. If SOAs were pre-selected to have low ASE the I(T:B) could achieve the 10^{-3} bits per pulse order again.

Notice that in Figure 5(a) different pulses are superimposed achieving a good temporal overlap by careful matching the fiber's length with an accuracy

of 1mm, not being necessary to further temporally adjust the overlap of the different optical pulses by using extra delay-adjustment hardware. Furthermore, it is clear that not perfect transform limited optical pulses are generated thus even similar optical pulses in their temporal and spectral envelopes could have distinguishing features in their phases. Using a single initial laser diode, considering that the distortion due to subsequent optical components is negligible (e.g. no significant chirp is introduced) because they are operated over a time scale much larger than the actual optical pulse duration, it ensures no distinguishing features in particular in the phases of the different optical pulses. While using initially different laser diodes, distinguishing features can be present in the phase of the different optical pulses which can not be avoided by proper filtering.

5 QKD free-space transmission

Figure 6 shows the setup used for the decoy state BB84 transmission measurement. The output bare fiber was connected to a free-space collimator pointing to the polarization-sensitive detection module, a.k.a. "Bob module" commonly used for polarization-encoded QKD. The polarization detection fidelity, defined as the ratio between erroneous detected polarization states to total detected polarization states which defines the capability to correctly resolve the received polarization states, of the receiver module used in the experiment was 7.9×10^{-3} . Alice and Bob time references were synchronized using a classical channel providing a 10 MHz clock signal. The detections from the single-photon detectors (SAPD) were recorded by a timetagging unit and then transferred to a computer to derive the relevant parameters (e.g. Lower Bound Secure Key Rate (LBSKR), Raw Key Rate (RKR) and Quantum Bit Error Ratio (QBER)). The parameters of interest were extrapolated using enough accumulated detections in a burst mode operation, which for high RKR it accounted for about 100 ms while for the lowest RKR it accounted for 16.6 minutes. The timetagging unit allows 10 Mcps transmission to the computer, by *direct memory access* (DMA), and also it has a timestamp resolution of 78.125 ps. Accounting for 500 ps jitter of SAPD (Perkin Elmer SPCM-AQ4C), 100 ps jitter and 400 ps of the width of the generated optical pulses, a 1 ns time window was implemented by software, allowing to reduce the background noise.

The free-space link was emulated in the laboratory by placing different neutral density attenuators along the propagation path from Alice (the source) to Bob (the receiver). We then measured the rates and performances of the QKD decoy state BB84 protocol using the presented source. In the implementation of the BB84 protocol, only single-photon pulses contribute to the secure key, while in the 3-state decoy state protocol the full range of intensities should be considered.

All but privacy amplification was implemented, were the lower bound for the

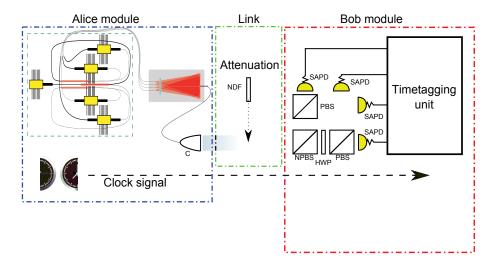


Figure 6: Schematic of the QKD measurement setup. Alice module is composed of the FPS also providing a common clock signal of 10 MHz in order to synchronize Alice and Bob modules. [C] denotes a fiber to free-space collimator, [NDF] a neutral density filter, [NPBS] a non-polarizing beamsplitter, [HWP] a half-wave plate, [PBS] a polarizing beamsplitter and [SAPD] a single-photon detector.

secure key generation rate can be obtained as (security proof derived in [5, 6])

$$R \ge q \frac{N_{\mu}}{t} \left\{ -Q_{\mu} f\left(E_{\mu}\right) H_{2}\left(E_{\mu}\right) + Q_{1} \left[1 - H_{2}\left(e_{1}\right)\right] \right\}$$
(2)

where q depends on the implementation (1/2 for the BB84 protocol), N_{μ} is the total number of signal pulses sent, t is the time duration of the QKD transmission, μ represents the intensity of the signal states, Q_{μ} is the gain of the signal states, E_{μ} is the signal pulses QBER, Q_1 is the gain of single photon states, e_1 is the error rate of single photon states, f(x) is the bi-direction error correction efficiency (taken as 1.16 [15], for an error ratio of 1%) and $H_2(x)$ is the binary Shannon information function, given by

$$H_2(x) = -x \log_2(x) - (1-x) \log_2(1-x)$$
(3)

6 Results and discussion

Figure 3 shows the SOAs' capability to be driven at 100 MHz while achieving spatial switching operation and intensity level generation, suitable for decoy state BB84 protocol. In addition low driving voltages are needed, making the design suitable for electronic integration with low electrical power consumption drivers. Furthermore, by design, the phase of each pulse varies at random between pulses due to the fact that, as it was already mentioned, pulses are

Table 1: Summary of the QKD results for a BB84 transmission, implementing the decoy state protocol. The obtained values are for a 6 dB attenuation, where μ , ν_1 and ν_2 are the signal, decoy 1 and decoy 2 (ideally vacuum) states. The computed values are the gains for the signal Q_{μ} , decoy 1 Q_{ν_1} , decoy 2 Q_{ν_2} states and the QBER for the signal states e_{μ} . Finally the lower bound of the secure key rate R_{secure} , for the presented source, is 3.64 Mbps with a QBER as low as 1.14×10^{-2} while a R_{secure} of 187 bps for an attenuation as high as 35 dB.

Parameter	Value	Parameter	Value
Attenuation	6 dB	Q_{μ}	1.18×10^{-1}
μ	0.5	Q_{v_1}	1.8×10^{-2}
$ u_1 $	$6.6 imes 10^{-2}$	Q_{v_2}	3×10^{-3}
ν_2	2×10^{-3}	e_{μ}	1.14×10^{-2}
R_{secure}	$3.64 \mathrm{~Mbps}$	$f(E_{\mu})$	1.16

generated by taking continuously the laser diode above and below threshold, as explained in [12].

The level of indistinguishability is directly reflected on the amount of Secure Key Rate (SKR) that has to be removed in the privacy amplification step, in order to ensure security. The amount of bits to be removed when filtering with interference filters $(10^{-3}$ bits per pulse) can be achieved without using an interference filter but pre-selecting four SOAs with similar low ASE values. Considering the above values for I(S:B), I(F:B) and I(T:B) the corresponding information leakage is small compared to the information leakage indicated by the QBER of the contribution of pulses with more than one photon.

Figure 7 shows the detected RKR and QBER, and the resulting LBSKR, for different link attenuations. In the transmission measurement the detectors' efficiency was set to 50%, 2 dB were accounted for losses due to the transmitting and receiving optical setup with a background yield of 5.58×10^{-4} . The background yield Y_0 includes the detectors' dark count and other background contributions from stray light [14] being for larger distances the major cause of secure key rate drop. As expected, for signal rates well above the noise floor the RKR decreases exponentially as the attenuation increases, so does the LB-SKR. When the signal rate decreases the noise starts to dominate, so the QBER increases rapidly as well as the LBSKR, until the QBER is > 0.11 when the LBSKR drops completely to zero. In particular, results for the emulated decoy state BB84 protocol transmission, for a particular attenuation of 6 dB, are shown in Table 1. We have achieved a LBSKR of 3.64 Mbps with a QBER as low as 1.14×10^{-2} for an attenuation of 6 dB while the achieved LBSKR became 187 bps for an attenuation as high as 35 dB.

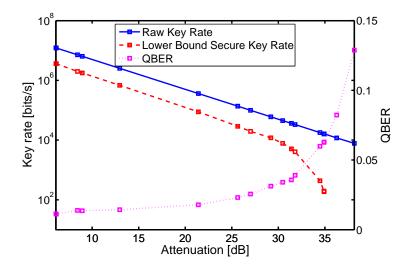


Figure 7: QKD BB84 implementing decoy states transmission results. Raw Key Rate (blue solid line), Lower Bound Secure Key Rate (red dashed line) and QBER (magenta dotted line). The detectors' efficiency was set to 50%, background yield 5.58×10^{-4} , 2 dB were accounted for losses due to the transmitting and receiving optical systems.

7 Conclusions

We have shown that a single photon source based on an attenuated laser diode for QKD applications can be built based on a novel scheme including semiconductor optical amplifiers. The source is capable of generating pulses of random polarization distributed over four states and three intensity levels required for decoy state BB84 protocol. A lower bound secure key rate of 3.64 Mbps with a quantum bit error ratio as low as 1.14×10^{-2} for an attenuation of 6 dB. To our knowledge, this is the fastest polarization encoded QKD system which has been reported so far. Given the relatively low driving voltages of the SOAs, the laser diode and the other integrated optical components, the proposed transmitter is potentially low power consumption, highly integrable and stable. The experimental demonstration has been carried out at 850 nm, for the implementation in free-space links, with 100 MHz generation rates. However, taking into consideration that the SOA's bandwidth can go well beyond 10 GHz and operate also at other wavelengths (e.g. 1310 nm and 1550 nm for fiber transmission), the source can be easily scalable to higher bit rates, the upper limit probably being set by the laser diode itself.

Acknowledgments

This work was carried out with the financial support of the Ministerio de Educación y Ciencia (Spain) through grants TEC2010-14832, FIS2007-60179, FIS2008-01051 and Consolider Ingenio CSD2006-00019, and also by the European Space Agency under ARTES-5 telecom programme Contract No. 21460/08/NL/IA.

References

- C. H. Bennett and G. Brassard, "Quantum cryptography: Public-key distribution and coin tossing," Proceedings of IEEE International Conference on Computers, Systems and Signal Processing, pp. 175–179, December 1984.
- [2] V. Scarani, S. Iblisdir, N. Gisin, and A. Acín, "Quantum cloning," Rev. Mod. Phys., vol. 77, no. 4, pp. 1225–1256, Nov 2005.
- [3] C. H. Bennett, F. Bessette, G. Brassard, L. Salvail, and J. Smolin, "Experimental quantum cryptography," *Journal of Cryptology*, vol. 5, no. 1, pp. 3–28, 1992.
- [4] W.-Y. Hwang, "Quantum key distribution with high loss: Toward global secure communication," *Phys. Rev. Lett.*, vol. 91, 057901, no. 5, p. 057901, Aug 2003.
- [5] X.-B. Wang, "Beating the photon-number-splitting attack in practical quantum cryptography," *Phys. Rev. Lett.*, vol. 94, 230503, no. 23, p. 4, Jun 2005.
- [6] H.-K. Lo, X. Ma, and K. Chen, "Decoy State Quantum Key Distribution," *Phys. Rev. Lett.*, vol. 94, 230504, no. 23, p. 4, Jun 2005.
- [7] S. Nauerth, M. Fürst, T. Schmitt-Manderbach, H. Weier, and H. Weinfurter, "Information leakage via side channels in freespace BB84 quantum cryptography," *New Journal of Physics*, vol. 11, 065001, no. 6, p. 8, 2009.
- [8] D. Stucki, N. Walenta, F. Vannel, R. T. Thew, N. Gisin, H. Zbinden, S. Gray, C. R. Towery, and S. Ten, "High rate, long-distance quantum key distribution over 250 km of ultra low loss fibres," *New Journal of Physics*, vol. 11, 075003, no. 7, p. 9, 2009.
- [9] T. Schmitt-Manderbach, H. Weier, M. Fürst, R. Ursin, F. Tiefenbacher, T. Scheidl, J. Perdigues, Z. Sodnik, C. Kurtsiefer, A. Rarity, J. G. Zeilinger, and H. Weinfurter, "Experimental Demonstration of Free-Space Decoy-State Quantum Key Distribution over 144 km," *Phys. Rev. Lett.*, vol. 98, 010504, no. 1, 2007.
- [10] J. M. Perdigues, B. Furch, C. J. Matos, O. Minster, L. Cacciapuoti, M. Pfennigbauer, M. Aspelmeyer, T. Jennewein, R. Ursin, T. Schmitt-Manderbach, G. Baister, J. Rarity, W. Leeb, C. Barbieri, H. Weinfurter,

and A. Zeilinger, "Quantum communications at ESA: Towards a space experiment on the ISS," *Acta Astronautica*, vol. 63, no. 1-4, pp. 165–178, March 2008.

- [11] R. Ursin, T. Jennewein, J. Kofler, J. M. Perdigues, L. Cacciapuoti, C. J. de Matos, M. Aspelmeyer, A. Valencia, T. Scheidl, A. Fedrizzi, A. Acin, C. Barbieri, G. Bianco, C. Brukner, J. Capmany, S. Cova, D. Giggenbach, W. Leeb, R. H. Hadfield, R. Laflamme, N. Lutkenhaus, G. Milburn, M. Peev, T. Ralph, J. Rarity, R. Renner, E. Samain, N. Solomos, W. Tittel, J. P. Torres, M. Toyoshima, A. Ortigosa-Blanch, V. Pruneri, P. Villoresi, I. Walmsley, G. Weihs, H. Weinfurter, M. Zukowski, and A. Zeilinger, "Space-quest: Experiments with quantum entanglement in space," *Europhysics News*, vol. 40, no. 3, pp. 26–29, 2009.
- [12] M. Jofre, A. Gardelein, G. Anzolin, G. Molina-Terriza, J. P. Torres, M. W. Mitchell, and V. Pruneri, "100 MHz Amplitude and Polarization Modulated Optical Source for Free-Space Quantum Key Distribution at 850 nm," *IEEE Journal of Lightwave Technology*, vol. 28, no. 17, pp. 2572–2578, Sept. 2010.
- [13] X.-B. Wang, "Decoy-state protocol for quantum cryptography with four different intensities of coherent light," *Phys. Rev. A*, vol. 72, 012322, no. 1, p. 6, Jul 2005.
- [14] X. Ma, B. Qi, Y. Zhao, and H.-K. Lo, "Practical decoy state for quantum key distribution," *Phys. Rev. A*, vol. 72, 012326, no. 1, p. 15, Jul 2005.
- [15] G. Brassard and L. Salvail, "Secret Key Reconciliation by Public Discussion," Advances in Cryptology - EUROCRYPT '93, vol. 765/1994, pp. 410– 423, 1994.