Modified Orthogonal Matching Pursuit Algorithm for Cognitive Radio Wideband Spectrum Sensing

Peng Zhang, Robert C. Qiu Department of Electrical and Computer Engineering Cookeville, TN 38505 Tennessee Technological University Email: {pzhang21,rqiu}@tntech.edu

Abstract—Sampling rate is the bottleneck for spectrum sensing over multi-GHz bandwidth. Recent progress in compressed sensing (CS) initialized several sub-Nyquist rate approaches to overcome the problem. However, efforts to design CS reconstruction algorithms for wideband spectrum sensing are very limited. It is possible to further reduce the sampling rate requirement and improve reconstruction performance via algorithms considering prior knowledge of cognitive radio spectrum usages. In this paper, we group the usages of cognitive radio spectrum into three categories and propose a modified orthogonal matching pursuit (OMP) algorithm for wideband spectrum sensing. Simulation results show that this modified OMP algorithm outperforms two modified basis pursuit de-noising (BPDN) algorithms in terms of reconstruction performance and computation time.

I. INTRODUCTION

Although the spectrum is almost fully allocated to various radio frequency (RF) technologies, it is not fully utilized. The spectrum measurement result in Fig. 1 [1] shows that most of time, the utilization of the spectrum over 2.5 GHz bandwidth can be as low as 10%. This utilization is even lower in rural areas. Cognitive radio is the idea to increase the utilization. Spectrum sensing, the operation to find the unused spectrum holes in the whole spectrum, is essential to cognitive radio. Spectrum sensing for bandwidth over multi-GHz, however, posed a challenge to today's sampling technology. According to Nyquist sampling theorem, the sampling rate should be at least twice of the signal bandwidth in order to reconstruct the original signal. Current analog-to-digital converter (ADC) to reach multi-GHz sampling rate is hardly affordable.

To reduce the sampling rate requirement, compressed sensing (CS) [2], [3] seems to be a natural approach. According to encouraging results from CS theory, the lowest sampling rate for perfect reconstruction is related to the sparsity, a.k.a. number of non-zeros, of the original signal. The sampling rate can therefore be reduced greatly compared with Nyquist rate. The CS theory has been successfully applied in many aspects of communications to reduce sampling rate [4], [5], [6]. In cognitive radio, the spectrum is sparse in the frequency domain and CS has been applied to overcome the sampling rate problem. Several sampling structures have been proposed [7], [8], [9]. These sampling structures have made CS based spectrum sensing possible, even in hardware prototypes [10], [11]. In this paper, however, we focus on reconstruction algorithms.

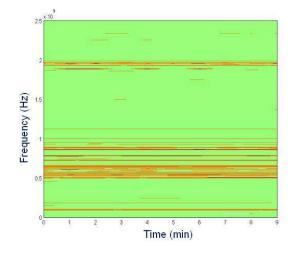


Fig. 1. Spectrum utilization measured at Berkeley wireless research center.

Standard CS algorithms have been used to reconstruct the original spectrum, such as basis pursuit (BP) [12], orthogonal matching pursuit (OMP) [13], etc. We propose to modify the standard OMP algorithm by using prior knowledge of cognitive radio spectrum usages to improve the reconstruction performance, thus further reducing the sampling rate requirement. There are some cooperative wideband spectrum sensing algorithms modified upon standard CS algorithms [14], [15], using shared knowledge of secondary users, under the assumption that there is channel to share information. In this paper, we do not assume secondary users to have channel for shared knowledge, and only prior knowledge for each individual secondary user is available. Very limited efforts have been made in modifying CS algorithms with prior knowledge for wideband spectrum sensing. An obvious prior knowledge of cognitive radio spectrum usages is fixed spectrum boundaries set by FCC for primary users. Such structural information can be used in CS algorithms as prior knowledge to improve the reconstruction performance. 'Mixed l_2/l_1 norm denoising operator' (MNDO) [16] is an algorithm that modifies the BP problem formulation using such prior knowledge. Another BP based algorithm developed for magnetic resonance imaging (MRI), called modified BPDN [17], has similar idea, and is introduced by us in wideband spectrum sensing for comparison

TABLE I

THREE CATEGORIES OF COGNITIVE RADIO SPECTRUM USAGE

1. Spectrum bands with fixed boundaries which are always accessed by primary users. Example: Local radio station signals, local TV signals, etc.

2. Spectrum bands with fixed boundaries which are accessed by primary users not very often. Example: TV spectrum available for white space device access [19].

3. Spectrum bands with fixed boundaries which are partially and randomly accessed. Example: Cellphone signals.

purpose.

In this paper, we re-examine the prior knowledge of cognitive radio spectrum usages and propose a modified OMP algorithm. Similar to [18], the spectrum usages in a cognitive radio network can be grouped into three categories as listed in Table I. The modified OMP algorithm considers all three categories. We will show by simulation that the modified OMP algorithm has much better reconstruction performance in mean square error (MSE) than MNDO and modified BPDN, given the same amount of spectrum utilization. Moreover, our algorithm takes much less computation time compared with MNDO and modified BPDN. Such improvements are benefited from proper use of prior knowledge and the greedy nature of OMP algorithm.

This paper is organized as follows. Section II states the wideband spectrum sensing model under the CS framework. Section III introduces the MNDO, modified BPDN and our proposed modified OMP algorithm. Simulation results are shown in Section IV and conclusions are made in Section V.

II. WIDEBAND SPECTRUM SENSING MODEL VIA COMPRESSED SENSING

A. Discrete Spectrum Model

Suppose that the spectrum available for cognitive radio network has total bandwidth of B Hz. It is convenient to describe the spectrum in discrete domain using an $N \times 1$ frequency domain sample vector **f**:

$$\mathbf{f} = \begin{bmatrix} f_1 & f_2 & \dots & f_N \end{bmatrix}^T \tag{1}$$

where T is transpose, $\{f_i\}$ are signal values in frequency domain uniformly sampled over B with spacing B/N, and indices $\{i\}$ are related to frequency locations. In noiseless case, if $|f_i|^2 \neq 0$, then the spectrum is occupied at the *i*-th frequency location. Otherwise, *i* represents the unused frequency location that is accessible to secondary users. The frequency sample vector **f** can be projected onto Nyquist rate time domain sample vector **r** via an inverse $N \times N$ Fourier projection matrix \mathbf{F}^{-1} :

$$\mathbf{r} = \mathbf{F}^{-1}\mathbf{f} \tag{2}$$

According to the three categories mentioned in Table I, fixed spectrum boundaries are known in prior. Indices $\{b_i\}$ denote frequency boundaries and they can separate the whole spectrum into K consecutive subsections:

$$u_{1} = \{1, 2, ..., b_{1}\}$$

$$u_{2} = \{b_{1} + 1, b_{1} + 2, ..., b_{2}\}$$

$$...$$

$$u_{K} = \{b_{K-1} + 1, b_{K-1} + 2, ..., N\}$$
(3)

Now, we define three category sets $\{S_n\}$ according to the following conditions:

$$S_n = \{u_i | i \in \text{Category } n\}, n = 1, 2, 3$$

$$\Omega = \bigcup_n S_n \quad (S_i \cap S_j = \emptyset, \text{ for } i \neq j)$$
(4)

where Ω is the universal set.

According to the measurement results of spectrum utilization, we assume the following relation is valid

$$|{\bf f}|/N \le 10\%$$

where $|\mathbf{f}|$ is the number of non-zeros in \mathbf{f} .

B. Compressed Sensing Based Spectrum Sensing Approach

In the framework of CS [20], [2], consider the sampling of an $N \times 1$ signal vector $\mathbf{x} = \boldsymbol{\Psi} \mathbf{s}$, where $\boldsymbol{\Psi}$ is an $N \times N$ dictionary matrix and \mathbf{s} is an $N \times 1$ vector with $L \ll N$ non-zero entries s_i . It has been shown that \mathbf{x} can be recovered with M samples by projecting \mathbf{x} via an $M \times N$ measurement matrix $\boldsymbol{\Phi}$, where L < M < N, and $\boldsymbol{\Phi}$ is incoherent with $\boldsymbol{\Psi}$. The $M \times 1$ measurement vector \mathbf{y} and the projection process can be represented as

$$\mathbf{y} = \mathbf{\Phi}\mathbf{x} = \mathbf{\Phi}\mathbf{\Psi}\mathbf{s} \tag{5}$$

s can be reconstructed by BP [12], which solves the following l_1 norm convex optimization problem:

$$\hat{\mathbf{s}} = \underset{\mathbf{s}}{\operatorname{arg\,min}} \|\mathbf{s}\|_{1}$$
s.t. $\Phi \Psi \mathbf{s} = \mathbf{v}$
(6)

where l_p norm of s for $p \ge 1$ is defined as:

$$\left\|\mathbf{s}\right\|_{p} = \left(\sum |\mathbf{s}_{i}|^{p}\right)^{\frac{1}{p}}$$

The signal can also be reconstructed by greedy algorithm like OMP [13], which will be described in detail.

If we compare the system model in Equation (2) and Equation (5), received time domain sample vector \mathbf{r} can be considered as the signal vector \mathbf{x} , inverse Fourier projection matrix \mathbf{F}^{-1} can be considered as the dictionary matrix $\boldsymbol{\Psi}$ and frequency domain sample vector \mathbf{f} can be considered as the sparse signal vector \mathbf{s} . If a proper implementable measurement matrix $\boldsymbol{\Phi}$ is designed to be incoherent with \mathbf{F}^{-1} , then the spectrum sensing problem can be modeled as the CS reconstruction problem, and sub-Nyquist rate sampling rate reconstruction can be possible via CS algorithms. As mentioned in Section I, several efforts have been made for implementable measurement approaches in real world. In this paper, we focus on the reconstruction algorithm that can be applied to any of the sub-Nyquist rate measurement approaches. To emphasize the performance of reconstruction algorithms, we simply use an $M \times N$ Gaussian random matrix Φ to represent the measurement process together with inverse Fourier projection matrix \mathbf{F}^{-1} . The use of Gaussian random matrix can guarantee reconstruction performance [21]. The simplified spectrum sensing model is:

$$\mathbf{y} = \mathbf{\Phi} \mathbf{f} \tag{7}$$

As a result, f can be reconstructed by solving the problem

$$\hat{\mathbf{f}} = \underset{\mathbf{f}}{\operatorname{arg\,min}} \|\mathbf{f}\|_{1}$$
s.t. $\Phi \mathbf{f} = \mathbf{y}$

$$(8)$$

For a more general model with additive white Gaussian noise (AWGN), we have

$$\mathbf{y} = \mathbf{\Phi}\mathbf{f} + \mathbf{w} \tag{9}$$

where w is $M \times 1$ noise vector with normal distribution. The CS problem in (8) can be modeled using BPDN [12]:

$$\hat{\mathbf{f}} = \arg\min_{\mathbf{f}} \frac{1}{2} \left\| \mathbf{y} - \mathbf{\Phi} \mathbf{f} \right\|_{2} + \gamma \left\| \mathbf{f} \right\|_{1}$$
(10)

where γ is determined by noise level. (8) is a special case of (10) by setting γ to 0.

In the following sections, we will compare different reconstruction algorithm performance using the simplified model in Equation (9).

III. MODIFIED ORTHOGONAL MATCHING PURSUIT

A. BP Based Reconstruction Algorithms Considering Prior Knowledge of Cognitive Radio Spectrum

In order to consider the prior knowledge described in Table I, we need to re-formulate the l_1 norm problem in Equation (10).

MNDO [16] considered spectrum allocation boundaries as prior knowledge. The frequency domain sample vector \mathbf{f} is divided into 'blocks' according to boundary information $\{b_i\}$:

$$\mathbf{f} = \begin{bmatrix} \underbrace{f_1, \dots, f_{b_1}, f_{b_1+1}, \dots, f_{b_2},}_{\mathbf{f}_1, \dots, f_{b_{K-1}+1}, \dots, f_{b_K},} \\ \dots \underbrace{f_{b_{K-1}+1}, \dots, f_{b_K},}_{\mathbf{f}_K} \end{bmatrix}^T$$
(11)

MNDO re-formulates BP to a new convex optimization problem with boundary information:

$$\hat{\mathbf{f}} = \arg\min_{\mathbf{f}} \left(\|\mathbf{f}_1\|_2 + \|\mathbf{f}_2\|_2 + \dots + \|\mathbf{f}_K\|_2 \right)$$
s.t.
$$\|\mathbf{y} - \mathbf{\Phi}\mathbf{f}\|_2 \le \eta$$
(12)

where η is determined according to the noise variance. In this problem formulation, all values in the same block are correlated. They are prone to be zeros or non-zeros simultaneously. All blocks are treated evenly, without considering the categories in Table I. As will be shown in simulation in Section IV, noisy signal will be reconstructed over multiple blocks even in noise-free scenario. Another reconstruction algorithm 'modified BPDN' has similar idea, and we propose it for cognitive radio spectrum sensing for comparison purpose. It groups the indices into two sets:

- 'Dense' index set $T = \{i\}$ where non-zeros are likely to exist.
- 'Sparse' index set T^c where non-zeros are not likely to exist and T^c denotes the complement set of T.

The modified BPDN algorithm models a convex optimization problem using the above prior knowledge is as follows.

$$\hat{\mathbf{f}} = \arg\min_{\mathbf{f}} \frac{1}{2} \|\mathbf{y} - \mathbf{\Phi}\mathbf{f}\|_{2}^{2} + \gamma \|\mathbf{f}_{T^{c}}\|_{1}$$
(13)

where γ is determined by noise variance, \mathbf{f}_{T^c} denotes a subvector containing the elements of \mathbf{f} with indices in T^c . In the solution of this convex problem, index sets in T are prone to have non-zero values, and index sets in T^c are prone to have zeros values.

We can use modified BPDN for wideband spectrum sensing. From Table I, indices in S_1 are prone to have non-zeros while indices in S_2 and S_3 are prone to have non-zeros. Therefore, it is straightforward to put S_1 into dense index set T, while S_2 and S_3 into sparse index set T^c . However, if S_2 and/or S_3 have jointed subsets, some boundary indices will be invalid, resulting in invalid prior knowledge. Here we give a simple example of such invalid prior knowledge. Assume we have $u_n = \{b_{n-1} + 1, b_{n-1} + 2..., b_n\} \subset S_2$ or $S_3, u_m = \{b_{m-1} + 1, b_{m-1} + 2..., b_m\} \subset S_2$ or S_3 , with four boundary indices b_{n-1} , b_n , b_{m-1} and b_m . If $b_n = b_{m-1}$, then there should be three valid boundary indices b_{n-1} , b_n and b_{n+1} . However, in the modified BPDN model, $u_n \cup u_m =$ $\{b_{n-1}+1, ..., b_n, b_n+1, ..., b_{n+1}\} \subset T^c$, and boundary index b_n becomes invalid. As a result, the modified BPDN will reconstruct signal without considering the boundary index b_n separating u_n and u_m .

B. Modifying the OMP Algorithm

We have introduced two BP based reconstruction algorithms considering prior knowledge and their limitations. To overcome these, we propose a modified OMP algorithm, which will be able to deal with the three categories separately.

OMP is a greedy algorithm. It reconstructs original signal by iterative search for non-zero indices and performs leastsquares estimation of the values on the non-zero indices. The original OMP algorithm [13] is as follows:

The iteration operation gives us the freedom to consider three categories separately. Since there must be non-zeros in S_1 , we can initialize the original Λ_0 with S_1 . This modification benefits the reconstruction accuracy because occupied indices will always be counted. Then, during each iteration, if index λ_t is found and if $\lambda_t \in u_i \subset S_2$ as well, all elements in u_i will be added to Λ_t . This modification benefits the reconstruction accuracy because only selected $\{u_i\}$ are counted. If index $\lambda_t \in$ $u_i \subset S_3$, only λ_t will be added, similar to the original OMP process. As a result, all three categories are treated separately. The modified OMP algorithm is summarized as:

TABLE II The Original OMP Algorithm.

INPUT:

- An $M \times N$ matrix $\boldsymbol{\Theta} = \boldsymbol{\Phi}$
- An $M \times 1$ sample vector \mathbf{y}
- Maximum number of iterations m
- Error tolerance η

OUTPUT:

- An estimate $N \times 1$ vector $\hat{\mathbf{f}}$ for the ideal signal
- An index set Λ_t containing t elements from $\{1, ..., N\}$
- An $M \times 1$ residual vector \mathbf{res}_t

PROCEDURE:

- 1) Initialize the residual $res_0 = y$, the index set $\Lambda_0 = \emptyset$ and the iteration counter t = 1.
- 2) Find the index λ_t that satisfies the following equation

$$\lambda_t = \arg \max_{i=1}^{N} |\langle \mathbf{res}_{t-1}, \theta_j \rangle| \tag{14}$$

where θ_j denotes the *j*-th column vector of Θ , $\langle \mathbf{a}, \mathbf{b} \rangle$ denotes the inner product of two vectors \mathbf{a} and \mathbf{b} . If the maximum occurs for multiple indices, break the tie deterministically.

- Augment the index set Λ_t = Λ_{t-1} U{λ_t} and the matrix of chosen atoms Θ_t = Θ_{Λt}, where Θ_{Λt} is a sub-matrix of Θ containing columns with indices in Λ_t.
- 4) Solve the least-squares problem to obtain a new signal estimate:

$$\mathbf{x}_t = \arg\min_{\mathbf{x}} \|\mathbf{\Theta}_t \mathbf{x} - \mathbf{y}\|_2 \tag{15}$$

5) Calculate the new residual:

$$\mathbf{res}_t = \mathbf{y} - \mathbf{\Theta}_t \mathbf{x}_t \tag{16}$$

- 6) If t < m or ||res_t||₂ > η, increment t, and return to Step 2.
 7) x_t is the estimated signal f̂, with non-zero indices at compo-
- nents listed in Λ_t .

TABLE III The Modified OMP Algorithm.

INPUT:

- An $M \times N$ matrix $\boldsymbol{\Theta} = \boldsymbol{\Phi}$
- An M × 1 sample vector y
- Boundary information $\{b_1,b_2,...,b_K\},$ $\{u_1,u_2,...,u_K\}$ and $\{S_1,S_2,S_3\}$
- Maximum number of iterations m
- Error tolerance η

OUTPUT:

- An estimate $N \times 1$ vector $\hat{\mathbf{f}}$ for the ideal signal
- An index set Λ_t containing t elements from $\{1, ..., N\}$
- An $M \times 1$ residual vector \mathbf{res}_t

PROCEDURE:

- 1) Initialize the residual $\mathbf{res}_0 = \mathbf{y}$, the index set $\Lambda_0 = S_1$, the matrix of chosen atoms $\Theta_1 = \Theta_{S_1}$ and the iteration counter t = 1.
- 2) Solve the least-squares problem in Equation (15) to obtain a new signal estimate.
- 3) Calculate the new residual using Equation (16).
- 4) Increment t.
- 5) Find the index λ_t that satisfies Equation (14).
- 6) Augment the index set $\Lambda_t = \Lambda_{t-1} \bigcup \{\lambda_t\}$. If $\lambda_t \in u_i \subset S_2$, let $\Lambda_t = \Lambda_t \bigcup u_i$.
- 7) Set the matrix of chosen atoms $\Theta_t = \Theta_{\Lambda_t}$.
- Solve the least-squares problem in Equation (15) to obtain a new signal estimate.
- 9) Calculate the new residual using Equation (16).
- 10) Return to Step 4 if t < m or $\|\mathbf{res}_t\|_2 > \eta$.
- 11) \mathbf{x}_t is the estimated signal $\hat{\mathbf{f}}$, with non-zero indices at components listed in $\mathbf{\Lambda}_t$.

IV. SIMULATION RESULTS

In the simulation, we use a spectrum from 1 MHz to 1000 MHz with approximately 10% utilization to test the performances of the reconstruction algorithms. There are 1000 discrete frequency locations with 1 MHz resolution. Number of original signal samples is N = 1000. Assume boundary information and category information as prior knowledge. Using Equation (3) and (4), we define three categories S_1, S_2, S_3 for demonstration purpose:

$$\mathbf{\Omega} = \{1, 2, \dots, 1000\} = S_1 \cup S_2 \cup S_3$$
$$S_1 = \{k_1, k_2, \dots, k_5\}$$

where

$$S_2 = \{l_1, l_2, \dots, l_{15}, l_{18}, l_{19}, \dots, l_{40}\}$$

where

$$\begin{split} &l_i = \left\{ \begin{array}{l} 100 + 11 \left(i - 1 \right), 100 + 11 \left(i - 1 \right) + 1, ..., 100 + 11i - 1 \end{array} \right\} \\ &i = 1, 2, ..., 40 \\ &S_3 = \mathbf{\Omega} / \left\{ S_1 \cup S_2 \right\} \end{split}$$

Note that this setup is just one example. It can be changed according to specific frequency ranges and frequency allocations.

When building up the spectrum utilization, all frequency locations in S_1 are occupied, 10% frequency locations in S_2 are randomly occupied, and 2% frequency locations in S_3 are randomly occupied. The total number of non-zeros is controled around 100. Fig. 2 illustrates one realization of the spectrum. We set the non-zero values to 1 for better illustration. The reconstruction algorithms can deal with arbitrary values.

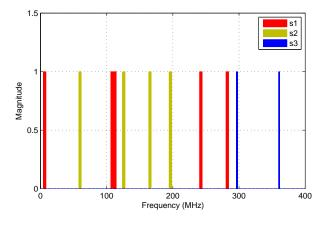


Fig. 2. One realization of the spectrum utilization.

We first demonstrate the sub-Nyquist rate reconstruction performance using Fig. 2. Let number of measurements M = 25% N = 250 and let Φ be 250×1000 Gaussian random matrix. Fig. 3 shows the results from modified OMP, MNDO and modified BPDN, under the noiseless case. We use normalized MSE as a metric to evaluate their performances:

$$MSE = \frac{\left\| \mathbf{\hat{f}} - \mathbf{f} \right\|_2}{\left\| \mathbf{f} \right\|_2}$$

MNDO has MSE ≈ 1.8908 . From Fig. 3, we can see that noisy spikes are generated over multiple frequency blocks within 50 - 200 MHz and 1100 - 2000 MHz. Modified BPDN has MSE ≈ 0.3331 . Since boundary indices of jointed subsets become invalid, non-zero spikes can be found throughout the spectrum. Modified OMP, however, is able to reconstruct the original signal almost perfectly with MSE $\approx 10^{-30}$.

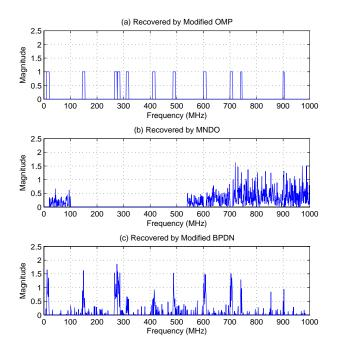


Fig. 3. (a) Recovered spectrum by modified OMP. (b) Recovered spectrum by MNDO. (c) Recovered spectrum by modified BPDN

Now we use Monte Carlo simulation to compare the reconstruction performance for noiseless signal with M = 250 and M = 500.500 different spectrum realizations are generated for the simulations. The averaged MSE performances for modified OMP, MNDO and Modified BPDN are in Table IV. It can be seen that when M = 250, only modified OMP can provide almost perfect reconstruction with MSE $\approx 1^{30}$. When M = 500, modified BPDN can reach almost perfect reconstruction with MSE $\approx 10^{-20}$, while MNDO still has a few errors with MSE ≈ 0.081 .

Next we show the example of the algorithms' reconstruction ability under AWGN. The original noisy spectrum is shown in Fig. 4, with signal-to-noise ratio (SNR) set to 15 dB. With M = 250, the reconstructed spectrum using these algorithms are shown in Fig. 5. Obviously, modified OMP has

TABLE IV Averaged MSE for Noiseless Spectrum Realizations

	M = 250	M = 500
MNDO	1.9975	0.0810
Modified BPDN	0.1438	7.920×10^{-20}
Modified OMP	10^{-30}	7×10^{-31}

best performance among all of them, with MSE ≈ 0.0386 . The non-zero positions are perfectly found and errors are made from the fluctuation of the non-zero frequency values. Other algorithms have similar noisy signal reconstructed as the noiseless example. MNDO has MSE ≈ 2.0007 and modified BPDN has MSE ≈ 0.4248 .

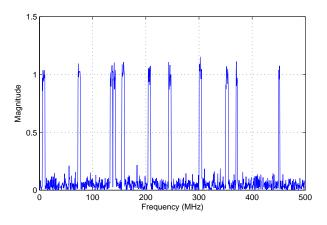


Fig. 4. One realization of the noisy spectrum utilization. SNR = 15 dB.

Monte Carlo simulation is performed in the noisy signal reconstruction. We use M = 250 and M = 500 for simulations. SNR is changed from 5 dB to 20 dB with 5 dB increments. Fig. 6 and Fig. 7 show the simulation results. For each SNR plot, 500 noisy signal realizations are used. Obviously, modified OMP outperforms other two BP based algorithms in AWGN as well. Better MSE performance for all algorithms can be achieved by increasing SNR or M.

The final test of the reconstruction algorithms is the computation time. All algorithms are written in Matlab and run on a computer with 2.8 GHz Pentium 4 CPU. The code for modified OMP is written in basic Matlab functions. The codes for MNDO in (12) and modified BPDN in (13) are written based on cvx, a package for specifying and solving convex programs [22], [23]. To get the results in Fig. 3, modified OMP takes about 0.05 seconds, MNDO takes about 12.83 seconds, and modified BPDN takes about 5.89 seconds. Obviously, modified OMP is much faster.

V. CONCLUSION

By grouping cognitive radio spectrum usages into three categories, we propose a modified OMP for cognitive radio wideband spectrum sensing. For comparison purpose, we introduce modified BPDN for wideband spectrum sensing as well. The modified OMP is compared with MNDO and modified BPDN, which are BP based. We show by simulation

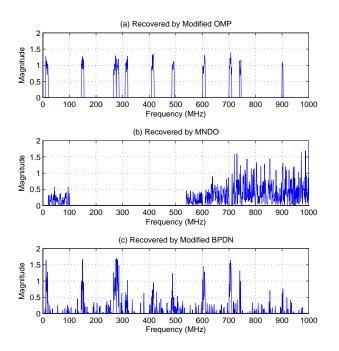


Fig. 5. (a) Recovered spectrum by modified OMP. (b) Recovered spectrum by MNDO. (c) Recovered spectrum by modified BPDN.

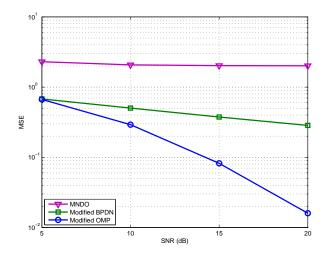


Fig. 6. M = 250, MSE performances for all algorithms under AWGN.

and conclude that, by grouping cognitive radio spectrum usages into three categories, the proposed modified OMP outperforms other two BP based algorithms in both accuracy and computation efficiency. The improvements in accuracy and speed lie in the proper use of prior knowledge and the greedy aspects of the OMP.

Based on the OMP framework, more work is encouraged to be done to explore new algorithms in cooperative spectrum sensing, using reasonable prior knowledge to further improve the performance of CS based wideband spectrum sensing.

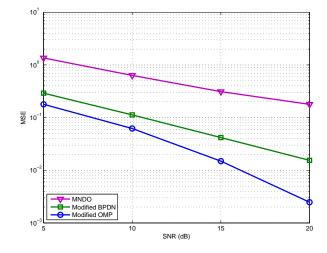


Fig. 7. M = 500, MSE performances for all algorithms under AWGN.

ACKNOWLEDGMENT

This work is funded by National Science Foundation through grants (ECCS-0901420), (ECCS-0821658) and Office of Naval Research through two contracts (N00014-07-1-0529, N00014-11-1-0006).

REFERENCES

- [1] S. Mishra, D. Cabric, C. Chang, D. Willkomm, B. van Schewick, S. Wolisz, and B. Brodersen, "A real time cognitive radio testbed for physical and link layer experiments," in *First IEEE International Symposium on New Frontiers in Dynamic Spectrum Access Networks*, pp. 562 –567, 8-11 2005.
- [2] D. Donoho, "Compressed sensing," IEEE Transactions on Information Theory, vol. 52, no. 4, pp. 1289–1306, 2006.
- [3] E. Candes, "Compressive sampling," in Proceedings of the International Congress of Mathematicians, vol. 3, pp. 1433–1452, 2006.
- [4] P. Zhang, Z. Hu, R. Qiu, and B. Sadler, "A compressed sensing based ultra-wideband communication system," in *Proc. IEEE International Conference on Communications ICC '09*, pp. 1–5, 2009.
- [5] Z. Wang, G. R. Arce, J. L. Paredes, and B. M. Sadler, "Compressed detection for ultra-wideband impulse radio," in *IEEE Sig. Proc. Adv. Wireless Comm. (SPAWC)*, 2007.
- [6] J. Paredes, G. R. Arce, and Z. Wang, "Ultra-wideband compressed sensing: Channel estimation," *IEEE J. Select. Topics Signal Proc.*, vol. 1, pp. 383–395, Oct. 2007.
- [7] Z. Tian and G. Giannakis, "Compressed sensing for wideband cognitive radios," in *IEEE International Conference on Acoustics, Speech and Signal Processing*, vol. 4, pp. 1357–1360, 2007.
- [8] Y. Polo, Y. Wang, A. Pandharipande, and G. Leus, "Compressive wideband spectrum sensing," in *IEEE International Conference on Acoustics*, *Speech and Signal Processing*, pp. 2337 –2340, 19-24 2009.
- [9] M. Mishali and Y. Eldar, "From theory to practice: Sub-nyquist sampling of sparse wideband analog signals," *IEEE Journal of Selected Topics on Signal Process*, vol. 4, pp. 375–391, Apr. 2009.
- [10] T. Ragheb, J. Laska, H. Nejati, S. Kirolos, R. Baraniuk, and Y. Massoud, "A prototype hardware for random demodulation based compressive analog-to-digital conversion," in *51st Midwest Symposium on Circuits* and Systems, 2008, pp. 37–40, IEEE, 2008.
- [11] M. Mishali, Y. Eldar, O. Dounaevsky, and E. Shoshan, "Xampling: Analog to digital at sub-nyquist rates," *IET Journal of Circuits, Devices* and Systems, 2009. to appear.
- [12] S. Chen, D. Donoho, and M. Saunders, "Atomic decomposition by basis pursuit," *SIAM review*, vol. 43, no. 1, pp. 129–159, 2001.
- [13] J. Tropp and A. Gilbert, "Signal recovery from random measurements via orthogonal matching pursuit," *IEEE Transactions on Information Theory*, vol. 53, no. 12, pp. 4655–4666, 2007.

- [14] Z. Zhang, H. Li, D. Yang, and C. Pei, "Space-time bayesian compressed spectrum sensing for wideband cognitive radio networks," in 2010 IEEE Symposium on New Frontiers in Dynamic Spectrum, pp. 1–11, 6-9 2010.
- [15] Y. Wang, A. Pandharipande, Y. Polo, and G. Leus, "Distributed compressive wide-band spectrum sensing," in *Information Theory and Applications Workshop*, pp. 178 –183, 8-13 2009.
- [16] Y. Liu and Q. Wan, "Compressive wideband spectrum sensing for fixed frequency spectrum allocation." Arxiv preprint arXiv:1005.1804, 2010.
- [17] N. Vaswani and W. Lu, "Modified basis pursuit denoising (modifiedbpdn) for noisy compressive sensing with partially known support," in *IEEE International Conference on Acoustics, Speech and Signal Processing*, 2010.
- [18] S. Haykin, "Cognitive radio: brain-empowered wireless communications," *IEEE Journal on selected areas in communications*, vol. 23, no. 2, pp. 201–220, 2005.
- [19] S. Jones, T. Phillips, H. Tuyl, and R. Weller, "Evaluation of the performance of prototype TV-Band white space devices, phase II," tech. rep., FCC OET Report 08-TR-1005, Oct. 15 2008.
- [20] E. Candes and T. Tao, "Near-optimal signal recovery from random projections: Universal encoding strategies?," *IEEE Transactions on Information Theory*, vol. 52, no. 12, pp. 5406–5425, 2006.
- [21] E. Candes, J. Romberg, and T. Tao, "Robust uncertainty principles: Exact signal reconstruction from highly incomplete frequency information," *IEEE Transactions on Information Theory*, vol. 52, no. 2, pp. 489–509, 2006.
- [22] M. Grant and S. Boyd, "CVX: Matlab software for disciplined convex programming, version 1.21." http://cvxr.com/cvx, Jul. 2010.
- [23] M. Grant and S. Boyd, "Graph implementations for nonsmooth convex programs," in *Recent Advances in Learning and Control* (V. Blondel, S. Boyd, and H. Kimura, eds.), Lecture Notes in Control and Information Sciences, pp. 95–110, Springer-Verlag Limited, 2008. http://stanford.edu/`boyd/graph_dcp.html.