First *Kepler* results on compact pulsators VI. Targets in the final half of the survey phase

R. H. Østensen,^{1*} R. Silvotti,² S. Charpinet,³ R. Oreiro,^{1,4} S. Bloemen,¹ A. S. Baran,^{5,7}
M. D. Reed,⁶ S. D. Kawaler,⁷ J. H. Telting,⁸ E. M. Green,⁹ S. J. O'Toole,¹⁰ C. Aerts,^{1,11}
B. T. Gänsicke,¹² T. R. Marsh,¹² E. Breedt,¹² U. Heber,¹³ D. Koester,¹⁴ A. C. Quint,⁶
D. W. Kurtz,¹⁵ C. Rodríguez-López,^{16,17} M. Vučković,^{1,18} T. A. Ottosen,^{8,19}
S. Frimann,^{8,19} A. Somero,^{8,20} P. A. Wilson,^{8,21} A. O. Thygesen,⁸ J. E. Lindberg,^{8,22}
H. Kjeldsen,¹⁹ J. Christensen-Dalsgaard,¹⁹ C. Allen,²³ S. McCauliff²³

¹Instituut voor Sterrenkunde, K. U. Leuven, Celestijnenlaan 200D, 3001 Leuven, Belgium

²INAF-Osservatorio Astronomico di Torino, Strada dell'Osservatorio 20, 10025 Pino Torinese, Italy

³Laboratoire d'Astrophysique de Toulouse-Tarbes, Univ. de Toulouse, 14 Av. Edouard Belin, Toulouse 31400, France

⁴Instituto de Astrofísica de Andalucía, Glorieta de la Astronomía s/n, 18008 Granada, Spain

⁵Mt. Suhora Observatory, Cracow Pedagogical University, Podchorazych 2, 30-084 Krakow, Poland

⁶Department of Physics, Astronomy, and Materials Science, Missouri State University, Springfield, MO 65804, USA

⁷Department of Physics and Astronomy, Iowa State University, Ames, IA 50011, USA

⁸Nordic Optical Telescope, 38700 Santa Cruz de La Palma, Spain

⁹Steward Observatory, University of Arizona, 933 N. Cherry Ave., Tucson, AZ 85721, USA

¹⁰Australian Astronomical Observatory, PO Box 296, Epping NSW 1710, Australia

¹¹Department of Astrophysics, IMAPP, Radboud University Nijmegen, 6500 GL Nijmegen, The Netherlands

¹²Department of Physics, University of Warwick, Coventry CV4 7AL, UK

¹³Dr. Karl Remeis-Observatory & ECAP, Astronomical Inst., FAU Erlangen-Nuremberg, Sternwartstr. 7, 96049 Bamberg, Germany

 14 Institut für Theoretische Physik und Astrophysik, Universität Kiel, 24098 Kiel, Germany

¹⁵ Jeremiah Horrocks Institute of Astrophysics, University of Central Lancashire, Preston PR1 2HE, UK

¹⁶Departamento de Física Aplicada, Univ. de Vigo, Campus Lagoas-Marcosende s/n, 36310 Vigo, Spain

¹⁷University of Delaware, Department of Physics and Astronomy, 217 Sharp Lab, Newark, DE 19716, USA

¹⁸European Southern Observatory, Alonso de Córdova 3107, Vitacura, Casilla 19001, Santiago, Chile

¹⁹Department of Physics and Astronomy, Aarhus University, 8000 Aarhus C, Denmark

²⁰Tuorla Observatory, Department of Physics and Astronomy, University of Turku, Väisäläntie 20, FI-21500, Piikkiö, Finland

²¹Astrophysics Group, School of Physics, University of Exeter, Stocker Road, Exeter EX4 4QL, UK

²²Centre for Star and Planet Formation, Nat. Hist. Museum of Denmark, Univ. of Copenhagen, Ø. Voldgade 5-7, Copenhagen DK-1350, Denmark

²³Orbital Sciences Corporation/NASA Ames Research Center, Moffett Field, CA 94035, USA

Released 2010 Xxxxx XX

ABSTRACT

We present results from the final six months of a survey to search for pulsations in white dwarfs and hot subdwarf stars with the *Kepler* spacecraft. Spectroscopic observations are used to separate the objects into accurate classes, and we explore the physical parameters of the subdwarf B (sdB) stars and white dwarfs in the sample. From the *Kepler* photometry and our spectroscopic data, we find that the sample contains 5 new pulsators of the V1093 Her type, one AM CVn type cataclysmic variable, and a number of other binary systems.

This completes the survey for compact pulsators with *Kepler*. No V361 Hya type of short-period pulsating sdB stars were found in this half, leaving us with a total of one single multiperiodic V361 Hya and 13 V1093 Her pulsators for the full survey. Except for the sdB pulsators, no other clearly pulsating hot subdwarfs or white dwarfs were found, although a few low-amplitude candidates still remain. The most interesting targets discovered in this survey will be observed throughout the remainder of the *Kepler Mission*, providing the most long-term photometric datasets ever made on such compact, evolved stars. Asteroseismic investigations of these datasets will be invaluable in revealing the interior structure of these stars, and will boost our understanding of their evolutionary history.

Key words: surveys – stars: oscillations – binaries: close – subdwarfs – white dwarfs – Kepler.

2 *R. H. Østensen et al.*

1 INTRODUCTION

The *Kepler* spacecraft was launched in March 2009, with the primary aim to find Earth-sized planets within the habitable zone around solar-like stars using the transit method (Borucki et al. 2010). In order to have a high probability of finding such planets, the spacecraft continuously monitors the brightness of $\sim 100\,000$ stars with close to micromagnitude precision. As a byproduct of the planet hunt, high quality photometric data of variable stars are obtained, an incredibly valuable input for the study of binary stars (Prsa et al. 2010) and asteroseismology (Gilliland et al. 2010a).

The first four quarters of the Kepler Mission were dedicated to a survey phase, and a substantial number of target slots for short cadence observations were made available to the Kepler Asteroseismic Science Consortium (KASC); 512 slots in the initial roll position (Q1) and 140 in the following quarters. The series of papers of which this is the sixth, deals with the search for compact pulsators ¹, and the results from the first half of the survey are described in Paper I (Østensen et al. 2010c). Paper II (Kawaler et al. 2010a) describes KIC 10139564, a short-period subdwarf B pulsator (V361 Hya star). Five long-period sdB pulsators (V1093 Her stars) are described in Paper III (Reed et al. 2010), and one of them, KPD 1943+4058, is given a detailed asteroseismic analysis in Paper IV (Van Grootel et al. 2010). An asteroseismic analysis on another of the stars in Paper III, KIC 2697388, is given by Charpinet et al. (2011). Two more V1093 Her pulsators that appear to be in short-period binary systems with M-dwarf companions are described in Paper V (Kawaler et al. 2010b).

The first half of the survey also revealed that the eclipsing sdB+dM binary, 2M1938+4603 (KIC 9472174), is a low amplitude pulsator with an exceptionally rich frequency spectrum (Østensen et al. 2010a), and the sdB+WD binary, KPD 1946+4340 (KIC 7975824), was found to show eclipses, ellipsoidal modulation and Doppler beaming effects (Bloemen et al. 2010). The current paper describes the content of the compact pulsator sample observed in the second half of the survey phase.

The *Kepler* field of view covers 105 square degrees, and is being observed in a broad bandpass (4200–9000 Å) using 42 CCDs mounted in pairs on 21 modules. Although the *Kepler* photometer samples the field every 6.54 s, telemetry restrictions do not permit the imaging data to be downloaded. Instead, pixel masks of targets deemed to be of interest must be uploaded to the spacecraft, and these pixels are averaged into samples of either approximately one minute (short cadence; SC) or half an hour (long cadence; LC).

The primary goal of the asteroseismology survey phase is therefore to identify the most interesting pulsators in the sample, so that these objects can then be followed throughout the remaining years of the mission. The primary goals for the compact pulsator survey were set out in Paper I, and for the subdwarf B pulsators a substantial list of targets for further study were identified. However, no clearly pulsating white dwarf was found in the first part of the sample, and it was hoped that the second part would bring more luck. This did not happen, so we are still without any confirmed white dwarf pulsators to follow for the specific target part of the *Kepler Mission*. Analysis of the five unambiguous V1093 Her pulsators found in this second half of the survey are presented by Baran et al. (2011, Paper VII). A study of the period spacings observed in many of the V1093 Her stars from the survey has been given by Reed et al. (2011, Paper VIII).

 Table 2. Log of spectroscopic observations.

| Run | Dates | Telescope | P.I., Observer |
|-----|----------------------|-----------|----------------|
| N1 | 2008 September 20-21 | NOT | JHT, AS |
| N2 | 2008 September 22-26 | NOT | RO |
| W1 | 2009 April 11-12 | WHT | CA, RHØ |
| W2 | 2009 July 14-16 | WHT | CA, TAO |
| N3 | 2009 September 7 | NOT | JHT, JL |
| N4 | 2010 June 9 | NOT | JHT, AT |
| W3 | 2010 July 2-6 | WHT | CA, RHØ |
| N5 | 2010 September 27 | NOT | JHT, SF, PW |

For an introduction to the pulsating subdwarf B stars, we refer the reader to the earlier papers in this series. In the present article we will provide photometric variability limits on all the stars from the second half of the sample and physical parameters for the hot subdwarf stars, as we did in Paper I. Moreover, we will also provide physical data from our spectroscopy on the white dwarf stars.

We will also present analysis of the *Kepler* photometry for a number of objects that display long-period variability features, and for many of these we conclude that they are most likely to be binary systems composed of a hot subdwarf and a white dwarf or main sequence star.

2 SURVEY SAMPLE

The methods used to select the sample stars were described in detail in Paper I. In brief, three groups submitted targets based on six different selection methods, which we designate a - f in Table 1. Only two stars in the current half of the sample were already classified as compact stars from earlier surveys (sample a), FBS 1907+425 and FBS 1903+432 (Abrahamian et al. 1990). The first one of these also appears in the 2MASS color-selected sample (b), but was dropped as a candidate after follow-up spectroscopy demonstrated that the star was a normal B-star. It did, however, reenter the survey sample through the KIC color selected sample (f). Eight stars appear in the SEGUE extension (Yanny et al. 2009) of the Sloan Digital Sky Survey (SDSS, Stoughton et al. 2002) (c), and all these are compact objects. Seventeen of the stars were selected based on UV-excess from Galex satellite data (Martin et al. 2005) (d), and these are also all hot subdwarfs or white dwarfs. Seven stars were chosen based on their position in the reduced proper motion (RPM) diagram (e), but only five of these turned out to be compact objects. As many as 22 stars were selected based only on KIC gri colors (f), and of these, 14 were not included in any of the other samples. Of the latter, 9 were compact stars and five normal B - F stars. In total, four B- and four F-stars contaminate our sample of 47 targets, and will not be discussed further here. The remaining compact pulsator candidates have been spectroscopically classified as WDs or WD composites (6 objects), and hot subdwarfs or subdwarf composites (33 objects), as described in the following section.

One target in the final sample, KIC 10784623, was scheduled for observations but was not observed, as it happens to be located on module 3 which suffered a technical fault early in the fourth quarter (see Section 4), and is no longer in use. Since the spacecraft is rotated every quarter in order to keep its sunshade facing in the right direction, it could be possible to observe it at some time later in the mission.

 $^{^1\;}$ The term 'compact pulsators' is used to encompass all the various groups of pulsating white dwarfs and hot subdwarf stars.

Table 1. Compact pulsator candidates observed with Kepler in Q3 and Q4.

| KIC | Name | Run | RA(J2000) | Dec(J2000) | Kp | $F_{\rm cont}$ | Sample | Class |
|----------|-------------|--------------|------------|------------|-------|----------------|-----------------|---------|
| 2020175 | J19308+3728 | Q3.1 | 19:30:48.5 | +37:28:19 | 15.49 | 0.722 | ce [†] | sdB |
| 2303576 | J19263+3738 | Q3.3 | 19:26:18.9 | +37:38:15 | 17.45 | 0.928 | c | He-sdO |
| 2304943 | J19275+3738 | Q3.3 | 19:27:33.8 | +37:38:55 | 16.18 | 0.692 | c | sdB |
| 2850093 | J19237+3801 | Q3.2 | 19:23:47.2 | +38:01:44 | 14.73 | 0.298 | f | F |
| 3343613 | J19272+3827 | Q3.2 Q3.2 | 19:27:15.0 | +38:27:19 | 14.73 | 0.258 | df | He-sdOB |
| 3353239 | J19367+3825 | Q4.1 | 19:36:46.3 | +38:25:27 | 15.15 | 0.099 | f | sdB |
| 3527028 | J19024+3840 | Q4.2 | 19:02:25.7 | +38:40:20 | 17.09 | 0.465 | c | sdB |
| 3938195 | J19048+3903 | Q4.1 | 19:02:25:7 | +39:03:16 | 15.30 | 0.405 | f | F |
| 4547333 | J19082+3940 | Q3.3 | 19:08:17.1 | +39:40:36 | 16.32 | 0.253 | c‡ | AMCVn |
| 5340370 | J18535+4035 | Q3.3 Q4.2 | 18:53:31.1 | +40:35:19 | 17.08 | 0.128 | с+ с | sdB |
| 5557961 | J19514+4043 | Q4.3 | 19:51:26.2 | +40:43:36 | 15.82 | 0.647 | f | F |
| 5769827 | J18547+4105 | Q4.1 | 18:54:45.0 | +41:05:15 | 16.62 | 0.952 | c | DA0 |
| 5938349 | J18521+4115 | Q3.2 | 18:52:10.1 | +41:15:15 | 16.05 | 0.079 | c | sdB |
| 6371916 | J19370+4145 | Q3.2 Q3.3 | 19:37:01.1 | +41:45:39 | 14.97 | 0.361 | e | B |
| 6522967 | J19279+4159 | Q3.2 | 19:27:58.7 | +41:59:03 | 16.91 | 0.622 | d | sdB |
| 6614501 | J19368+4201 | Q3.2 Q3.3 | 19:36:50.0 | +42:01:44 | 16.09 | 0.600 | f | sdB |
| 6878288 | J19436+4220 | Q3.1 | 19:43:37.0 | +42:20:58 | 16.67 | 0.686 | f | He-sdOB |
| 7104168 | FBS1907+425 | Q3.1 | 19:08:45.7 | +42:38:32 | 15.48 | 0.189 | af | sdB |
| 7129927 | J19409+4240 | Q3.1 | 19:40:59.4 | +42:40:31 | 16.59 | 0.585 | e [†] | DA+DA |
| 7335517 | J18431+4259 | Q3.2 | 18:43:06.7 | +42:59:18 | 15.75 | 0.295 | df | sdO+dM |
| 7668647 | FBS1903+432 | Q3.1 | 19:05:06.2 | +43:18:31 | 15.40 | 0.225 | af | sdBV |
| 7799884 | J18456+4335 | 04.1 | 19:05:00:2 | +43:35:25 | 16.87 | 0.220 | d | sdB v |
| 8054179 | J19569+4350 | Q3.1 | 19:56:55.6 | +43:50:17 | 14.43 | 0.093 | f | He-sdOB |
| 8302197 | J19310+4413 | Q3.3 | 19:31:03.4 | +44:13:26 | 16.43 | 0.256 | f | sdBV |
| 8874184 | J19084+4508 | Q4.1 | 19:08:24.7 | +45:08:32 | 16.52 | 0.091 | d | sdB v |
| 9095594 | J19369+4526 | Q3.2 | 19:36:59.4 | +45:26:27 | 17.69 | 0.434 | d | sdB |
| 9211123 | J19144+4539 | Q3.3 | 19:14:27.7 | +45:39:10 | 16.10 | 0.447 | d | sdB |
| 9637292 | J19030+4619 | Q3.1 | 19:03:02.0 | +46:19:55 | 16.68 | 0.513 | f | B |
| 10001893 | J19095+4659 | Q3.2 | 19:09:33.5 | +46:59:04 | 15.85 | 0.710 | df | sdBV |
| 10149211 | J19393+4708 | Q4.2 | 19:39:18.3 | +47:08:55 | 15.52 | 0.240 | f | sdB |
| 10198116 | J19099+4717 | Q4.1 | 19:09:59.4 | +47:17:10 | 16.41 | 0.238 | de | DA |
| 10207025 | J19260+4716 | Q3.3 | 19:26:05.9 | +47:16:31 | 15.04 | 0.068 | f | He-sdO |
| 10449976 | J18472+4741 | Q3.2 | 18:47:14.1 | +47:41:47 | 14.86 | 0.006 | df | He-sdOB |
| 10462707 | J19144+4737 | Q4.1 | 19:14:29.1 | +47:37:41 | 16.89 | 0.072 | d | sdB |
| 10553698 | J19531+4743 | Q4.1 | 19:53:08.4 | +47:43:00 | 15.13 | 0.385 | f | sdB |
| 10579536 | J18465+4751 | Q3.1 | 18:46:33.9 | +47:51:08 | 17.10 | 0.800 | e [†] | B |
| 10784623 | J19045+4810 | Q4.2 | 19:04:34.9 | +48:10:22 | 16.95 | 0.065 | d | sdB |
| 10789011 | J19136+4808 | Q3.2 | 19:13:36.3 | +48:08:24 | 15.50 | 0.031 | df | sdOB |
| 10961070 | J18534+4827 | Q4.2 | 18:53:29.5 | +48:27:52 | 16.99 | 0.970 | d | sdOB |
| 10966623 | 2M1908+4829 | Q3.2 | 19:08:12.8 | +48:29:35 | 14.87 | 0.030 | bf | В |
| 11337598 | J18577+4909 | Q3.3 | 18:57:47.3 | +49:09:38 | 16.11 | 0.225 | d | DA |
| 11350152 | J19268+4908 | Q3.1 | 19:26:51.5 | +49:08:49 | 15.49 | 0.023 | d | sdB+F/G |
| 11400959 | J19232+4917 | Q4.1 | 19:23:17.2 | +49:17:31 | 16.89 | 0.577 | d | sdB |
| 11558725 | J19265+4930 | Q3.3 | 19:26:34.1 | +49:30:30 | 14.95 | 0.028 | f | sdBV |
| 11604781 | J19141+4936 | Q3.1 | 19:14:09.0 | +49:36:41 | 16.72 | 0.026 | e [†] | DA |
| 12021724 | J19442+5029 | Q4.2 | 19:44:12.7 | +50:29:39 | 15.59 | 0.558 | e [†] | sdB |
| 12069500 | J19419+5031 | Q4.1 | 19:41:58.6 | +50:31:09 | 13.63 | 0.654 | f | F |
| - | | ` | | | | | | |

Notes.—The decimal point to the run numbers indicates the relevant month of the mission quarter.

Kp is the magnitude in the *Kepler* bandpass. F_{cont} is the contamination factor from the KIC (zero is no contamination). The samples are: a: Literature, b: 2MASS, c: SDSS, d: GALEX, e: Reduced proper motion (RPM), f: KIC color.

A[†] marks targets with TNG photometry. ‡: Described in Fontaine et al. (2010).

3 SPECTROSCOPY

not been used for this work. All data were reduced with the standard IRAF procedures for long-slit spectra.

All the targets in Table 1 were observed with low resolution spectrographs at various telescopes, as listed in Table 2. The observations at the *Nordic Optical Telescope* (NOT) were done with the AL-FOSC spectrograph, with grism #6 in 2008, and grism #14 in after that. Both give $R \approx 600$ for the $\sim 1''$ slit we used, and $\lambda = 3300 - 6200$ Å. On the *William Herschel Telescope* (WHT) we used the ISIS spectrograph with grating R300B on the blue arm (R ≈ 1600 , $\lambda = 3100 - 5300$ Å). Red arm spectra were also obtained, but have

3.1 The white dwarfs

There are only five white dwarfs contained in the second half of the survey sample, and all show Balmer line dominated spectra typical of DA white dwarfs. One object was initially classified as a DB star in our survey, and caused quite some excitement when the *Kepler* light curve was released displaying clear variability with periods

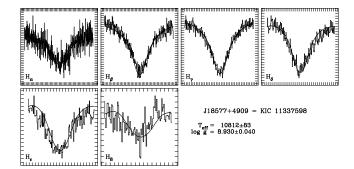


Figure 1. Spectrum and line-profile fit to KIC 11337598, assuming a rotational broadening of 1500 km/s. The spectrum, in particular the higher-resolution red-arm part, is rather noisy, but the extraordinary broad cores are clearly evident. The ticks mark 5 Å on the X-axis, and 2 percent of the continuum level on the Y-axis. The uncertainties stated on the figure are the formal fitting errors. The real errors are much larger since the RV and $v \sin i$ are not fitted simultaneously.

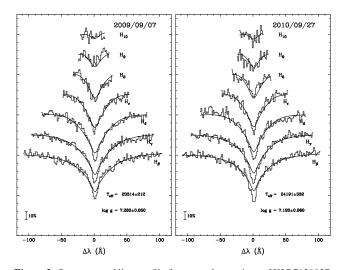


Figure 2. Spectrum and line-profile fit to two observations of KIC 7129927, taken a year apart. Both spectra show that the target has unusually narrow Balmer line cores superimposed on a normal broad DA profile. The uncertainties stated on the figure are the formal fitting errors, but as the fit is obviously far from adequate and the object most likely composite, the best fit solution can be quite far from the the true parameters of the brightest system component.

resembling a V777 Her pulsator. However, after several efforts to fit the broad helium lines with DB model atmospheres failed, it was realised that the object is actually an AM CVn type of cataclysmic variable, in which helium is accreted onto a white dwarf. This object, KIC 4547333, cannot be analysed with the model spectra used for this paper. A suitable grid of model spectra developed especially for the analysis of this interesting system is described in Fontaine et al. (2010). Since all details of KIC 4547333 are provided in that paper, we will not discuss it further here.

In Table 3 we list the five WDs of the current sample together with the seven DAs and the DB from Paper I. We have attempted to fit model grid spectra to these WDs, using the same procedure as for the sdBs and the grids described in Koester (2010).

One of the five DAs, KIC 11337598, appears to be an unusually rapid rotator (Fig. 1). A rotational velocity of $v \sin i =$ 1500 km s⁻¹ had to be imposed on the model in order to get a reasonable fit. This very substantial velocity corresponds to a rotation

Table 3. Spectroscopic properties of the white dwarfs, including the 8 from Paper I (marked with †).

| | Comment | T | lama | | |
|----------------------|----------------|-----------------------|----------------|-------|-------|
| KIC | Survey name | $T_{\rm eff}$ (kK) | log g (dex) | Class | Run |
| | munit | () | (ueii) | enuos | 11011 |
| 3427482† | J19053+3831 | Poor | r fit | DA | W2 |
| 4829241† | J19194+3958 | 19.4(5) | 7.8(3) | DA2 | W1 |
| 5769827 | J18547+4105 | 66(2) | 8.2(3) | DA0 | W1 |
| 6669882^{\dagger} | J18557+4207 | 30.5(5) | 7.4(3) | DA1 | W2 |
| 7129927 | J19409+4240 | Compos | site DA2 | +DA3 | N3,N5 |
| 8682822^{\dagger} | J19173+4452 | 23.1(5) | 8.5(3) | DA2 | W1 |
| 9139775† | J18577+4532 | 24.6(5) | 8.6(3) | DA2 | W2 |
| 10198116 | J19099+4717 | 14.2(5) | 7.9(3) | DA3 | W1 |
| 10420021† | J19492+4734 | 16.2(5) | 7.8(3) | DA3 | W3 |
| 11337598 | J18577+4909 | 22.8(5) | 8.6(3) | DA2 | N1,W3 |
| 11514682† | J19412+4925 | 32.2(5) | 7.5(3) | DA1 | W1 |
| 11604781 | J19141+4936 | 9.1(5) | 8.3(3) | DA5 | W2 |
| 11822535† | WDJ1943+500 | 36.0(5) | 7.9(3) | DA1 | N2 |
| 6862653 [†] | J19267+4219 | Poor | r fit | DB | W2 |

period of about 40 s for a typical WD, which is about half of the breakup velocity (higher if seen at low inclination angle). While the spin period is higher than the *Kepler* SC sampling frequency, if a modulation with this period were present in the light curve, it might still show up in the Fourier transform, as the high sensitivity of *Kepler* photometry would have permitted us to see such high frequencies as reflections across the Nyquist frequency. Although the fit shown in Fig. 1 looks reasonable considering the noise, we cannot completely rule out a weak magnetic field as a possible alternative, or contributing effect to the Balmer line broadening. A much higher S/N spectrum would be required to clearly distinguish these possibilities. The Kepler light curve shows no high-frequency signal, but does show a low-amplitude long-period peak (see section 4.3).

In three cases the spectra do not provide acceptable fits. When fitting KIC 7129927, the solution converges to about $T_{\rm eff} = 23\,000\,{\rm K}$ and $\log g = 7.3$, but the cores are clearly not well fitted (Fig. 2). A new spectrum was recently obtained, and it was confirmed that the strange features in the cores of the DA2 spectrum were real. We conclude that these features can be explained by a composite DA+DA binary, with the fainter component having somewhat narrower Balmer lines than the hotter component. There may be a small shift between the cores of the broad and narrow components, but this is hard to quantify from the low S/N spectra currently available. The low S/N also prevents a reliable decomposition, so deeper spectroscopy of this object is encouraged.

The two cases marked with 'Poor fit' in Table 3 are of faint targets obtained in bright sky conditions, and the background subtraction appears to be inadequate. The intention when the spectra were made was only to provide a spectroscopic class for all the targets in the sample, and in these cases the quality turned out to be too poor to obtain reliable physical parameters. However, there is no doubt about the classification. The star listed as a DA white dwarf shows the broad and deep Balmer lines typical for DAs not too far from the ZZ Ceti instability strip. The DB is most likely around 16 000 K, much too cool to be a V777 Her pulsator. At Kp = 18.2 it is also the faintest star in our sample. As none of these stars show any sign of variability above the 4-sigma limit, we have not attempted to obtain higher quality spectra.

Table 4. Properties of the sdB stars with no significant pulsations.

| | | 100 |)-500 L | ιHz | 500 | -2000 | uHz | 2000 |)-8488 | uHz | | Spectrosco | pic data | |
|----------|-------------|----------|----------|----------|----------|----------|----------|----------|----------|----------|---------------|------------|----------|-----|
| | | σ | A_+ | f_+ | σ | A_+ | f_+ | σ | A_+ | f_+ | $T_{\rm eff}$ | $\log g$ | $\log y$ | |
| KIC | Name | ppm | σ | μHz | ppm | σ | μHz | ppm | σ | μHz | (kK) | (dex) | (dex) | Run |
| 2020175 | J19308+3728 | 30 | 3.4 | 482 | 29 | 3.5 | 1345 | 29 | 3.7 | 4432 | 33.0(9) | 5.90(5) | -1.5(1) | N1 |
| 2304943 | J19275+3738 | 53 | 4.8 | 365 | 50 | 3.2 | 655 | 51 | 3.8 | 2290 | 31.2(5) | 5.82(7) | -1.7(1) | N2 |
| 3353239 | J19367+3825 | 20 | 3.0 | 497 | 20 | 3.3 | 835 | 19 | 3.4 | 4658 | 32.4(2) | 5.75(5) | -2.7(2) | W1 |
| 3527028 | J19024+3840 | 96 | 2.9 | 376 | 93 | 3.5 | 1899 | 94 | 3.7 | 3116 | 30.1(3) | 5.58(5) | -2.7(4) | W2 |
| 5340370 | J18535+4035 | 96 | 3.0 | 107 | 94 | 3.3 | 1832 | 94 | 3.5 | 4244 | 30.2(2) | 5.61(4) | -2.4(1) | W2 |
| 5938349 | J18521+4115 | 54 | 2.9 | 457 | 54 | 3.8 | 1422 | 54 | 4.4 | 6517 | 31.9(5) | 5.83(6) | -2.6(2) | W1 |
| 6522967 | J19279+4159 | 65 | 3.5 | 217 | 63 | 3.4 | 1228 | 63 | 4.4 | 8082 | 34.3(6) | 5.27(9) | -2.7(4) | W1 |
| 6614501 | J19368+4201 | 28 | 5.3 | 365 | 27 | 3.4 | 1179 | 27 | 4.1 | 4381 | 23.1(4) | 5.50(5) | -3.0(1) | W1 |
| 7104168 | FBS1907+425 | 18 | 3.1 | 448 | 18 | 3.6 | 732 | 18 | 3.8 | 3557 | 36.5(5) | 5.67(10) | -0.7(1) | N1 |
| 7799884 | J18456+4335 | 57 | 3.1 | 368 | 56 | 4.0 | 564 | 56 | 3.6 | 7327 | 31.8(4) | 5.68(6) | -2.0(1) | N1 |
| 8874184 | J19084+4508 | 50 | 3.1 | 316 | 46 | 4.1 | 1813 | 46 | 3.8 | 8361 | 32.4(9) | 5.84(6) | -1.8(1) | N2 |
| 9095594 | J19369+4526 | 74 | 3.3 | 297 | 71 | 3.4 | 1254 | 71 | 3.7 | 8010 | 29.3(4) | 5.19(6) | -3.0(1) | W1 |
| 9211123 | J19144+4539 | 28 | 3.0 | 283 | 27 | 3.4 | 1658 | 26 | 3.8 | 2033 | 34.7(4) | 5.11(6) | -2.9(1) | N2 |
| 10149211 | J19393+4708 | 22 | 6.9 | 370 | 22 | 3.4 | 1434 | 21 | 3.6 | 6124 | 27.6(4) | 5.42(5) | -2.7(1) | W1 |
| 10462707 | J19144+4737 | 57 | 3.6 | 368 | 57 | 3.9 | 561 | 57 | 4.1 | 8206 | 28.6(4) | 5.25(6) | -3.0(1) | W1 |
| 10784623 | J19045+4810 | | | | Not | observe | d yet | | | | 29.4(5) | 5.44(8) | -2.9(1) | N2 |
| 10789011 | J19136+4808 | 23 | 3.9 | 364 | 22 | 3.2 | 1513 | 22 | 3.9 | 6243 | 34.1(2) | 5.69(5) | -1.4(1) | N2 |
| 10961070 | J18534+4827 | 108 | 3.1 | 421 | 107 | 3.7 | 587 | 109 | 4.1 | 4623 | 37.4(3) | 6.05(5) | -1.0(1) | W2 |
| 11350152 | J19268+4908 | 24 | 3.6 | 253 | 20 | 4.2 | 630 | 19 | 3.6 | 5958 | 35.6(3) | 5.57(5) | -1.7(1) | N2 |
| 11400959 | J19232+4917 | 51 | 3.4 | 477 | 49 | 3.4 | 688 | 49 | 3.9 | 5568 | 39.5(4) | 6.12(4) | -2.9(1) | W2 |
| 12021724 | J19442+5029 | 30 | 3.3 | 436 | 29 | 3.5 | 531 | 29 | 3.7 | 7527 | 26.2(3) | 5.40(4) | -2.3(1) | W1 |

Notes. $-\sigma$ is the mean of the amplitude spectrum in the region stated. A_+ and f_+ give the amplitude and frequency of the highest peak.

3.2 The hot subdwarf stars

The majority of the stars constituting the current half of our survey sample are normal sdB or sdOB stars (26 objects), out of which one is clearly composite with an F/G type companion. Of the remaining subdwarfs, one is a helium poor sdO star, and six are He-rich sdO or sdOB stars. Note that we distinguish between the common He-sdOB stars that show He I and He II lines with almost equal depth, and the hotter and rarer He-sdO stars that show predominantly He II lines. The former are seen in various surveys to form a narrow band at around 40 000 K (e.g. Stroeer et al. 2007), while the latter do not cluster in the $T_{\rm eff}/\log g$ -plane (Østensen 2009). As in Paper I, we have fitted the spectra of the sdB and sdOB stars to model grids, in order to determine effective temperature (T_{eff}) , surface gravity $(\log g)$, and photospheric helium abundance $(\log y = \log N_{\text{H}e}/N_{\text{H}})$. The fitting procedure used was the same as that of Edelmann et al. (2003), using the metal-line blanketed LTE models of solar composition described in Heber et al. (2000). The usual caution about systematic effects, when comparing parameters derived from fitting upon grids created using different methodologies, obviously applies. For the non-pulsators we list the physical parameters in Table 4 together with the variability limits from the frequency analysis discussed in the next section. The parameters of the pulsators are given in Table 6, together with their variability data. For the He-rich subdwarfs and the hot sdO we do not provide physical parameters, as they are beyond the range of our LTE grid.

4 Kepler PHOTOMETRY

The *Kepler* photometer operates with an intrinsic exposure cycle consisting of 6.02-s integrations followed by 0.52-s readouts. The SC photometry is a sum of 9 such integrations, and LC photometry are a sum of 270 (Gilliland et al. 2010b). The LC cycle produces artefacts in the SC light curve, not just at the LC frequency, $f_{\rm LC} = 566.391 \,\mu\text{Hz}$, but at all harmonics of this frequency up to the Nyquist frequency, which is $f_{\rm Nyq} = 15 f_{\rm LC} = 0.5 f_{\rm SC} = 8496.356 \,\mu\text{Hz}$. In most short-cadence light curves, this artefact comb has its strongest peak at $9 f_{\rm LC} = 5098 \,\mu\text{Hz}$. For details on the *Kepler* data processing pipeline, see Jenkins et al. (2010).

The Kepler spacecraft performs a roll every quarter, in order to keep its solar panels and sunshield facing the sun. The mission therefore naturally breaks down into quarterly cycles, and the two quarters of data analysed here are referred to as Q3 and Q4. Each quarter is then split into monthly thirds, and the collected photometric data are downloaded after each such run. When this happens, the spacecraft must change its attitude to point its main antenna at the Earth. During these events, observations cease and the change in pointing causes a thermal transient in the spacecraft and its instrument. Afterwards, the spacecraft takes some days to reach an equilibrium state, and light curves of many targets show deviations, as shifts in the focal plane slightly changes the contamination from nearby objects. Similar thermal transients are seen after unforeseen events cause the spacecraft to enter safe mode and switch off its detector electronics, which then takes some time to warm up after resumption of normal operations. Pointing tweaks also produce discontinuities in faint objects due to changes in the contamination from nearby objects, but during Q3 and Q4 no pointing tweaks were required, leaving fewer corrections necessary than in the earlier quarters. All datasets could be corrected by one or two continuous curves, consisting of a leading exponential decay followed by a polynomial of no more than third order.

Only four events are significant enough to require corrections to the Q3 and Q4 light curves. There is a 1-d gap in Q3.1 data, between MJD 55113.55 and 55114.34, caused by a loss of fine pointing control.² *Kepler* entered safe mode at the very end of Q3.2, so

² The times used here are modified Julian dates (MJD = JD - 2500000.5).

Table 5. Properties of the non-sdB stars with no significant pulsations.

| | | $100-500 \ \mu Hz$ | | | $500-2000\mu Hz$ | | | $2000-8488\mu Hz$ | | | |
|----------|-------------|--------------------|-----------------------|-------------|------------------|-----------------------|-------------|-------------------|-----------------------|-------------|---------------------------------|
| KIC | Survey name | σ (ppm) | A_+ (σ) | f_+ (µHz) | σ (ppm) | A_+ (σ) | f_+ (µHz) | σ (ppm) | A_+ (σ) | f_+ (µHz) | Spectroscopic classification |
| | • | | () | N 7 | | . , | N / | | . , | | |
| 2303576 | J19263+3738 | 102 | 2.9 | 345 | 101 | 3.3 | 788 | 100 | 3.9 | 2160 | He-sdO |
| 3343613 | J19272+3827 | 43 | 3.9 | 364 | 40 | 3.4 | 1441 | 39 | 3.7 | 7517 | He-sdOB |
| 5769827 | J18547+4105 | 59 | 3.1 | 236 | 56 | 3.5 | 577 | 55 | 3.6 | 6507 | DA0 |
| 6878288 | J19436+4220 | 42 | 3.6 | 148 | 42 | 3.4 | 1664 | 42 | 3.9 | 4311 | He-sdOB |
| 7129927 | J19409+4240 | 39 | 3.2 | 418 | 38 | 3.4 | 960 | 38 | 3.9 | 5495 | DA+DA |
| 7335517 | J18431+4259 | 31 | 3.6 | 187 | 33 | 3.7 | 801 | 32 | 3.9 | 5533 | sdO |
| 8054179 | J19569+4350 | 14 | 3.4 | 236 | 12 | 3.3 | 1499 | 12 | 3.8 | 2108 | He-sdOB |
| 10198116 | J19099+4717 | 32 | 5.5 | 369 | 31 | 4.0 | 1485 | 31 | 3.8 | 5541 | DA3 |
| 10207025 | J19260+4716 | 40 | 3.4 | 107 | 35 | 3.3 | 591 | 35 | 4.0 | 7486 | He-sdO |
| 10449976 | J18472+4741 | 15 | 3.1 | 459 | 16 | 3.3 | 1200 | 16 | 4.1 | 4569 | He-sdOB |
| 11337598 | J18577+4909 | 67 | 2.9 | 288 | 64 | 3.6 | 817 | 64 | 3.7 | 7858 | DA1 (rot) |
| 11604781 | J19141+4936 | 59 | 3.1 | 350 | 59 | 3.7 | 1405 | 59 | 3.9 | 5677 | DA5 |

Notes. — σ is the mean of the amplitude spectrum in the region stated. A_+ and f_+ give the amplitude and frequency of the highest peak.

the event did not affect those light curves significantly, but Q3.3 light curves are slightly shorter than intended, after the two days of downtime, and the first few days of these suffer from a more severe thermal excursion than usual. In Q4.1, on MJD 55205, CCD-module 3 failed. The loss of the module produced temperature drops within the photometer and telescope structure (Van Cleve 2010), and these affect the light curves in a minor way, similar to a pointing tweak. The most significant event happened in the middle of Q4.2, when the spacecraft entered safe mode for 4 full days between MJD 55229.35 and 55233.31, the longest downtime of the first mission year.

4.1 Pulsation limits

In Table 4 and Table 5 we list the limits from our Fourier analysis of the *Kepler* light curves where no clear pulsations were found, for the non-sdB and sdB stars respectively. As in Paper I we provide, for three different frequency ranges, the arithmetic mean (which we consider to be the standard deviation, σ) of the amplitude spectrum in each frequency range, and the amplitude (A_+) and frequency (f_+) of the highest peak. A_+ is given as the ratio of the peak amplitude and the σ level. Frequencies associated with binary and other types of long-period variability are discussed in Section 4.3.

As noted in Paper I, peaks with amplitudes as high as 4.1σ are seen in many of the light curves, and we do not consider these to be significant. Frequencies associated with binary and other types of long-period variability are discussed in Section 4.3.

For the binaries with harmonics that have significant amplitudes above 100 μ Hz, we fitted the main period (and harmonic) with sines as part of the detrending process. The residual light curves were then sigma-clipped at 4- σ to remove outliers before beginning the Fourier analysis. Only for the relatively high amplitude binary, KIC 7335517, did this procedure leave any significant residuals. For this case, the A_+ listed in Table 5 ignores the first three harmonics of $f_{\rm orb} = 84.33 \,\mu$ Hz.

For the non-sdB stars, the only marginally significant period (5.5σ) is seen in KIC 10198116, at 369 µHz. However, structure between 360 and 370 µHz is seen in many other stars of a wide range of spectral types and observed in various quarters, and has now been flagged as most likely instrumental in origin.

The limits for the sdB stars that were not found to show clear pulsations are given in Table 4. Here we see three stars that show significant peaks between 364 and 372 μ Hz, which we consider to be spurious. Excluding this frequency range would drop A_+ for the low-frequency range to below 3.3σ for all three stars. Two stars show peaks at 4.4σ in the high-frequency domain, but these peaks are too low to be significant if the light curve is split into halves, and we therefore consider the evidence of pulsations in these stars to be too weak to claim detection. None of the stars show any other peaks higher than 4σ in the high frequency region, either in the full light curve, or in the individual halves.

As mentioned above, the LC artefacts introduced at nf_{LC} up to the Nyquist frequency makes us effectively blind to pulsators with periods at these frequencies. However, due to the 30 d length of the runs, the resolution is sufficiently high that these blind spots are quite insignificant. A second cause of concern is the Nyquist limit itself, which at 120 s represents a period typically seen in sdB stars. Of the 49 sdBV stars listed in Østensen et al. (2010b), 13 have periods at or shorter than 120 s. The shortest period reported to date is 78 s in EC 01541–1409 (Kilkenny et al. 2009). The sdO pulsator, J16007+0748 (Woudt et al. 2006), is a particular case of concern since all the 13 periods detected in this star lie between 57 and 119 s (Rodríguez-López et al. 2010). However, periods shorter than the Nyquist limit are still detectable, with a smearing penalty factor given by $\sin(x)/x$, where $x = \pi f \Delta t_{exp}$ (Kawaler et al. 1994). The smearing drives all amplitudes to zero as the sampling frequency is approached, but for most frequencies between f_{Nyq} and the sampling frequency the recovered amplitudes are still significant. For Kepler, we should recover 30 percent of the amplitude for pulsation periods of 80 s. The corresponding frequencies will appear in the FT reflected around $f_{\rm Nyq}$, as was seen for the first harmonic of the main pulsation mode in KIC 10139564 (Paper II).

4.2 The new pulsators

Five clear V1093 Her pulsators were detected in the second half of the survey phase (Table 6). The noise level (σ) was measured in the region 1000 – 2500 µHz. In addition to the number of significant pulsation modes detected in the *Kepler* photometry (N_f), and the minimum and maximum pulsation frequencies, we also provide the power-weighted mean frequency, f_{med} . The spectroscopic parameters as determined from our fits are also listed, and all stars are seen to cluster at the hot end of the *g*-mode region between 26 000 and 28 000 K.

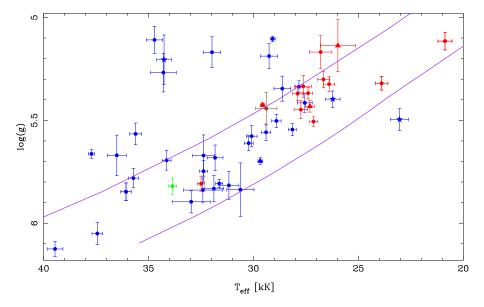


Figure 3. The $T_{\rm eff}$ /log g plane for the sdB stars in our sample. Red symbols indicate the pulsators, blue symbols the non-pulsators, with the transient pulsator of Paper I marked with a green bullet and the as yet unobserved sdB with a brown symbol. The apparently single sdBs are marked with bullets, the sdB+dM reflection binaries with triangles, and the sdB+WDs with stars. The curves indicate the approximate location of the zero-age and terminal-age EHB for a canonical sdB model.

Table 6. Properties of the sdBV stars.

| | | | | Kepler da | ata | Spectroscopic data | | | | |
|----------|-------------|----------------|-------|---------------------------------|------------------------|------------------------|-------------------|----------------|----------------|-----|
| KIC | Name | σ (ppm) | N_f | $f_{ m med}$ ($\mu m Hz$) | $f_{\rm min}$ (µHz) | $f_{\rm max}$ (µHz) | $T_{ m eff}$ (kK) | $\log g$ (dex) | $\log y$ (dex) | Run |
| 7668647 | FBS1903+432 | 22 | 15 | 173.3 | 115.9 | 345.8 | 27.7(3) | 5.45(4) | -2.5(1) | N1 |
| 8302197 | J19310+4413 | 41 | 6 | 183.3 | 126.3 | 305.8 | 26.4(3) | 5.32(4) | -2.7(1) | W2 |
| 10001893 | J19095+4659 | 23 | 24 | 262.9 | 77.5 | 391.4 | 26.7(3) | 5.30(4) | -2.9(1) | N2 |
| 10553698 | J19531+4743 | 19 | 30 | 228.1 | 104.3 | 492.9 | 27.6(4) | 5.33(5) | -2.9(2) | W1 |
| 11558725 | J19265+4930 | 17 | 36 | 260.5 | 78.2 | 390.9 | 27.4(2) | 5.37(3) | -2.8(1) | W1 |

Of the 5 V1093 Her pulsators described in Paper III, 3 were found to show low-amplitude short-period pulsations in the frequency range typical for V361 Hya stars. Recently, Charpinet et al. (2011) have concluded that the single short period peak found in KIC 2697388 is consistent with a predicted p-mode in their model that fits the observed g-mode spectrum, thereby making the case that these objects represent a new kind of hybrid sdBV.

In the current sample, KIC 7668647 shows two peaks at 4738 and 4739 μ Hz, at around 5 σ . The peaks are most significant in the first half of the run, and drop below the 4- σ limit in the second half of the run. KIC 8302197 shows no significant peaks (higher than 4.1 σ) in the short-period pulsation range. KIC 10001893 shows a single 5.7- σ peak at 2925.8 μ Hz. KIC 10553698 shows a pair of 4.5- σ peaks at 3073 μ Hz, and also some structure at 4070 μ Hz. KIC 11558725 also shows peaks at 3073 μ Hz, the highest at 8.7 σ . It is suspicious that two stars show the same frequency, but the former was observed in Q4.1 and the latter in Q3.3. Thus, it is not obvious that these are artefacts, and none of the frequencies found in these stars have been associated with artefacts before. Thus, it appears that four of the five long-period pulsators might be hybrid pulsators, but the amplitudes are low so the hybrid nature needs to be confirmed. See Paper VII for more details.

Fig. 3 is identical to Fig. 3 in Paper I, but with the new pulsators and non-pulsators added. Unlike in the first half of the sam-

ple, we here clearly have non-pulsators at $T_{\rm eff}$ lower than the transition region between the p- and $g\text{-mode pulsators (at <math display="inline">{\sim}28\,000\,\text{K}).$

KIC 6614501 at $T_{\rm eff}$ = 23 100 K is unusual as it lies well below the extreme horizontal branch (EHB) in Fig. 3. It also shows a light curve signature that we interpret as binary, as discussed in Section 4.3, below. This could indicate that this sdB is another example of the rare post-RGB white dwarf progenitors that are evolving directly from an RGB evolution interrupted by a common envelope ejection and towards the white dwarf cooling curve, such as HD 188112 (Heber et al. 2003). Unlike the EHB stars, for which the core managed to reach sufficient mass for helium ignition before the envelope was ejected, these stars are much less massive and will become low mass He-core WDs. The current temperature and gravity of KIC 6614501 is consistent with the evolutionary tracks of Driebe et al. (1999) for a mass of the primary of ~0.24 M_☉. Its FT does show some weak peaks around 365 µHz, but as mentioned earlier, these are most likely artefacts.

KIC 12021724 is located at 26 200 K and has absolutely no significant peaks in the FT above $35 \,\mu$ Hz. However, like KIC 6614501, it shows a likely binary period.

Table 7. Binaries and other long-period variables.

| KIC | Period (d) | Amp. (%) | Class | Main variability |
|--|--|--|--|---|
| 2303576 3527028 5340370 6614501 6878288 8874184 7335517 8054179 10149211 10462707 11337598 | 0.19206 2.10540 0.20-0.72 0.15746 3.04065 2.63670 0.13725 0.60513 0.78880 0.09326 | 0.8 0.5 0.12 1.0 0.8 6.0 0.02 0.5 0.08 0.04 | He-sdO+? sdB+? sdB+? sdB+WD? He-sdOB+? sdO+dM He-sdOB sdB+? sdB+WD? DA1 (rot) | bin/cont unknown binary unknown var.comp reflection aperiodic var.comp binary spin period? |
| 11350152 11604781 12021724 | 3.3 4.87988 0.67490 | 1.5 0.5 0.07 | sdB+F/G DA5 sdB+WD? | var.comp unknown binary |

4.3 Binaries and other long-period variables

In Table 7 we list the 14 binaries and other long-period variables that we have detected in the current half of the sample. The periods range from 3.3 hours to almost five days, and the peak-to-peak amplitudes range from a few per cent to a few hundred ppm.

The sdO star KIC 7335517 is the clearest binary candidate, with the maxima slightly sharper than the minima (Fig. 4, upper left panel), as is typical for the temperature effects that are seen when a hot subdwarf irradiates one hemisphere of a cool companion. The folded light curve is similar to that of KBS 13, observed in Q1, and the semi-amplitude is about the same. We judge the temperature of the primary to be above 40 000 K, so the reflection effect should be much higher than what is seen, if the system is seen at high inclination. Thus, the system is most likely seen at low inclination, as for KBS 13, or else the companion is substellar.

The remaining 9 objects shown in Fig. 4 all display very low level photometric modulations that may be due to orbital effects, but we do not consider any of these as being likely to have Mdwarf companions. A more likely companion would be a white dwarf, in which case the light curve should display a combination of ellipsoidal deformation and Doppler beaming, such as seen for KPD 1946+4340 (Bloemen et al. 2010). In particular, KIC 6614501 has the double-peaked structure, with alternating maxima and minima of roughly equal depth, that characterises such beaming binaries. Splitting the light curve in halves reveals a consistent shape, as expected for an orbital effect. KIC 10462707 and KIC 12021724 are also likely to be sdB+WD binaries, and a WD companion is a possible interpretation for the He-sdO KIC 2303576 as well.

KIC 6878288, 11604781 and 3527028, all show monoperiodic light curve variations that range between two and five days, and does not change between the first and second halves of the run. The He-sdOB KIC 6878288 and the regular sdB KIC 3527028 are unlikely to show such long periods intrinsically. But both have contamination factors, $F_{\rm cont}$, indicating that around half the light comes from other sources near the intended target. This makes it rather futile to speculate about whether the modulation comes from the the subdwarfs, close companions, or nearby objects. KIC 11604781 is the only regular white dwarf star in the current sample that shows any long-period modulations. With $F_{\rm cont} = 0.006$, any reasonable effect from a contaminating object is effectively ruled out. The spectrum is also void of any features indicating a cool companion, even in the region around H α . For

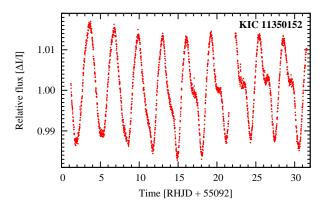


Figure 5. The light curve of KIC 11350152 is dominated by a period of 3.16 d, but the shape of the light curve is changing from cycle to cycle. The light curve was binned so that each point represents 20 SC exposures, in order to reduce the noise.

such a cool DA, the companion would have to be substellar not to contribute to the optical spectrum. There are no features in our classification spectrum that can offer clues to the origin of the photometric variability, such as trace of a companion or magnetic field, so we have at present no theory that could explain the 4.88 d signal.

KIC 10149211 and 8874184 show variations with a main period and a strong first harmonic, and small but significant changes in the shape of the modulation between the first and the second halves. Such variations are unlikely to originate from the hot subdwarf star itself, and with $F_{\rm cont}$ between 9 and 24% they are most likely from a contaminating object. A possible interpretation is that the contaminating star is heavily spotted, and has more spots on one hemisphere than on the other (see e.g. Siwak et al. 2010).

The FT of KIC 11350152 is dominated by a strong 3.16-d period, and its first harmonic. There are no other significant peaks in the FT. As shown in Fig. 5, there are substantial variations from cycle to cycle. Also here the most likely interpretation is that the main period seen is the rotation period of a spotted companion, but a pulsating companion can not be ruled out. Our blue spectrum shows clear signatures of an F–G companion, with K and H lines too broad to be interstellar, and a clear g-band. The 2MASS IR photometry indicates a rising IR flux, and the object appears single in images, so the the cool star is likely to be the accretor responsible for stripping the envelope off the sdB progenitor when it was on the red giant branch. Also, $F_{\rm cont}$ is insignificant so the variations can not be ascribed to any nearby objects.

KIC 5340370 shows unusual behaviour below 100 μ Hz. The periods appear to change completely between the first half of the run and the second, so we have computed a wavelet transform (WFT) rather than the regular Fourier transform, using the WWZ algorithm of Foster (1996). The WFT is shown in Fig. 6, and in the first half two clear peaks are found at 0.55 and 0.73 d (16 and 20 μ Hz). In the second half, these peaks are barely detectable, but have been replaced by broad features in the region between between 0.2 and 0.4 d (~30 and 60 μ Hz).

KIC 8054179 shows a light curve with considerable power in the FT at frequencies below $100 \,\mu\text{Hz}$, but no clear peaks. The amplitude of the variability is only at the 200 ppm level, and can easily be caused by a contaminating star. However, it is interesting to note that in the first half of the survey, we also saw aperiodic variability in another He-sdOB star, KIC 9408967, but then at a somewhat higher amplitude than here.

The WD which we suspected to be an extremely rapid rota-

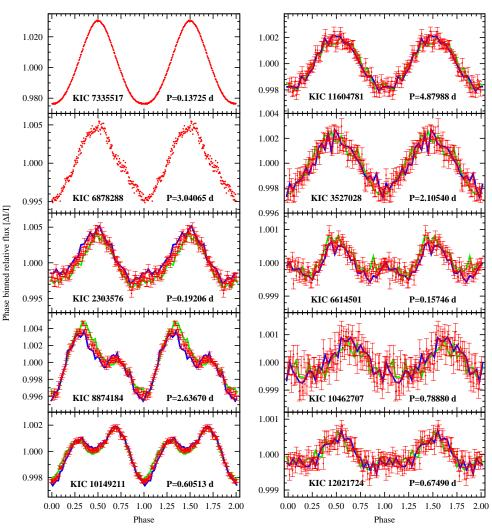


Figure 4. Data of ten binary candidates folded on the main period. The light curves were folded on the periods given in Table 7 and repeated on each panel. For the first two we used 250 bins, and the data are plotted as points. For the rest we used either 100 bins or 30 bins, due to the lower signal, and the error bars shown are the rms values for the points in each bin. We also subdivided the 8 last observation runs into two halves, and folded these separately. The resulting curves are shown as continuous green and blue lines. Two cycles are shown for clarity.

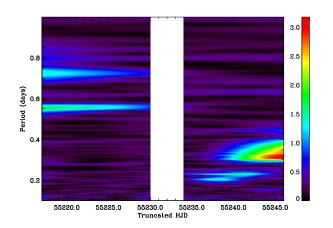


Figure 6. The wavelet transform of KIC 5340370 shows clear periodicities at about 0.55 and 0.72 d in the first part of the light curve. These apparently disappear completely and are replaced briefly by peaks at 0.2 and 0.23 d, which are quickly replaced by a strong and broad structure between 0.31 and 0.39 d. The gap corresponds to the 4 d safing event in Q4.2.

tor in section 3.1, KIC 11337598, shows no significant peaks in the FT, except a single low amplitude peak at $124 \,\mu\text{Hz}$, (=0.093 d). With an amplitude of only 360 ppm this is far too low to be a binary signal for such a short period orbit, unless the system is seen improbably close to pole on. If the 0.093 d period is instead the spin period of the WD, then the spectroscopic broadening cannot be caused by rotation. A possible explanation could involve a relatively weak magnetic field causing Zeeman splitting of the Balmer lines, being sufficiently strong to produce the observed broadening without producing resolved splitting at our low S/N. The 0.093 d photometric period could then be the spin period of the WD, made visible by weak spots on the surface of the WD, as observed in WD 1953-011 (Brinkworth et al. 2005). A similar period of 0.0803 d was observed in GD 356, although at ten times the amplitude, and interpreted in a similar way by Brinkworth et al. (2004). With $F_{\text{cont}} = 0.225$ the signal can also be from a contaminating object, so no firm conclusions can be made. But better spectroscopy could easily be invoked to detect any Zeeman splitting of the Balmer lines, or confirm our original hypothesis of rapid rotation. In either case, KIC 11337598 is an intriguing WD.

5 DISCUSSION AND CONCLUSIONS

We have completed a survey for compact pulsators with *Kepler*, and as far as the subdwarf B stars are concerned the survey has been a great success. Unfortunately, no pulsating white dwarfs were found in the survey sample. This is not entirely surprising as the number of DA white dwarfs surveyed is only 13, and of those only a couple are anywhere close to the ZZ Ceti instability strip. One star that sits slightly above the instability region is KIC 10420021, observed in Q2.2. As we noted in Paper I, it does have a 4.5- σ peak in the FT at 196.4 µHz. It was reobserved for three months in Q5, but a quick analysis of this recently released light curve reveals no trace of any significant signals at periods shorter than a few days.

The spectroscopic survey used to describe the targets in Paper I and in this paper was conducted mostly after the deadline for submitting targets for the *Kepler* survey phase had passed. If such a survey had been made earlier, it would have been evident that the WD sample was too small to have a significant chance of containing WD pulsators. But if more stars fainter than Kp=17.5 had been retained in the sample, the chance of finding WD pulsators would have been much higher, since at such faint magnitudes hot subdwarfs will have to be located beyond the Galactic disk, and no longer dominate UV-selected samples. As we have seen from the few stars in our sample that have magnitudes close to Kp=18, the *Kepler* photometry is still excellent with 4-sigma detection limits around the millimagnitude level, even after taking into account substantial contamination factors.

That the survey did not reveal any sdO pulsators was not a surprise, since only one such object have been revealed to date, implying that these objects are exceedingly rare. Of the two objects in the survey classified as sdO+F/G binaries, similar to the prototype J16007+0748 (Woudt et al. 2006), one (KIC 9822180) did show a marginal peak and will be reobserved for three months in Q6. In the current half of the sample only one sdO star is not helium rich, and that object, KIC 7335517, is the clearest photometric binary in the sample. This object is most likely much cooler than J16007+0748, and more similar to the eclipsing sdO+dM binary AA Dor, but seen at a low inclination angle.

During the first year of the Kepler Mission, we have surveyed 32 sdB pulsator candidates hotter than 28000 K, and found only one clear and unambiguous V361 Hya pulsator (Paper II). One other sdB star shows a single significant short-period frequency that drops systematically in amplitude until it is below the detection limit (Paper I). A third pulsator, 2M1938+4603, was found in an eclipsing binary, and shows an exceptionally rich pulsation spectrum, that includes short, long and intermediate periods. However, it has no strong (above 500 ppm) pulsation modes, which makes it quite an exceptional hybrid pulsator. All these stars were discovered in the first half of the survey sample, and the current sample of 17 stars above 28 000 K contains no further V361 Hya pulsators. This means that the number of short-period pulsators found in the Kepler sample is actually less than the 10 percent fraction that has been found in ground-based surveys (Østensen et al. 2010b), at least when considering that 2M1938+4603 would have been almost impossible to recognise as a pulsator from the ground.

For the V1093 Her pulsators, in the first half of the survey we found only one star below 28 000 K that was not pulsating, and that one was less than one σ below this temperature limit. That led us to the preliminary conclusion that all sdBs below 28 000 K may be pulsators. However, in the current sample we find that only 5 out of 8 stars below 28 000 K are pulsators. Only one of these are within 1- σ of the temperature boundary. The remaining

two appear to be sdB+WD short-period binaries, judging from the long-period variations in their light curves. These are also the only two short-period sdB+WD binaries we have been able to identify in the current sample. We do not see any reason why pulsations should be systematically suppressed in sdB+WD binaries. After all, the well-studied V361 Hya star KL UMa is known to be in a $P = 0.376 \,\mathrm{d}$ binary with a WD companion (O'Toole et al. 2004), and V2214 Cyg in a P = 0.095 d binary (Geier et al. 2007). However, as pointed out by Østensen (2009), KL UMa is the only wellstudied sdBV of those known to be located in the boundary region between the V361 Hya and the V1093 Her pulsators for which hybrid pulsations has not been detected. One may speculate that g-modes can be suppressed somehow in sdB+WD binaries, but this is not the case. Of the 9 V1093 Her stars described in the literature, 3 have been published as sdB+WD binaries; HZ Cnc (P = 27.81 d, Morales-Rueda et al. 2003), V2579 Oph (P = 0.83 d, opt)For et al. 2006) and PG 0101+039 (P = 0.57 d, Geier et al. 2008). However, in the case of KIC 6614501, its position below the canonical EHB is unexpected for an sdB that has evolved through common-envelope ejection. The absence of pulsations in this star can therefore be explained if it is a low-mass post-RGB star that has not ignited helium in its core rather than a regular EHB star, as such stars would evolve too rapidly to build up a Z-bump that can drive pulsations.

The total fraction of pulsators below 28 000 K ended up to be 12 out of 16, or 75 percent, the same number as the rough estimate given by Green et al. (2003). We are still puzzled by the large fraction of sdB stars that show no trace of pulsations in spite of the unprecedented duration and low noise level provided by *Kepler*. We had expected that the fraction of pulsators would increase with increasing precision, but evidently this has not happened.

Thanks to the exceptional precision of the *Kepler* measurements, we can now conclude that there certainly are sdB stars, both on the hot and cold end of the EHB, that show no trace of pulsations. Possible explanations for the non-pulsators would have to answer why the pulsation driving mechanism is suppressed in some EHB stars and not others. They may represent a low-metalicity population that either started out being low in iron-group elements, or evolved to have low metalicity envelopes, as may be the case in merger models. Time dependent changes in the iron profiles as discussed by Fontaine et al. (2006a,b) can also explain non-pulsators; They may be the youngest among the EHB population, for which an iron opacity bump in the driving region has yet to accumulate, or they can be the oldest EHB stars for which low-level winds have depleted the iron reservoir.

Another significant result of our survey is that many of the V1093 Her pulsators show signs of hybrid behaviour, with single low-amplitude modes in the high frequency region. The V361 Hya pulsator we found also displays a single mode in the long-period region. This indicates that hybrid behaviour is not unusual for sdBV stars regardless of their position on the EHB, and not confined to the DW Lyn stars that sits on the boundary between the short- and long-period pulsators in the $T_{\rm eff}/\log g$ plane. With *Kepler* targeting these pulsators at regular intervals throughout its mission, we will soon know if these low level hybrid modes are transient or persistent features of the pulsation spectra of these stars.

ACKNOWLEDGMENTS

The authors gratefully acknowledge the *Kepler* team and all who have contributed to enabling the mission. Funding for the *Kepler Mission* is provided by NASA's Science Mission Directorate.

The research leading to these results has received funding from the European Research Council under the European Community's Seventh Framework Programme (FP7/2007–2013)/ERC grant agreement № 227224 (PROSPERITY), as well as from the Research Council of K.U.Leuven grant agreement GOA/2008/04. AB gratefully appreciates funding from Polish Ministry of Science and Higher Education under project № 554/MOB/2009/0. SC thanks the Programme National de Physique Stellaire (PNPS, CNRS/INSU, France) for financial support. ACQ is supported by the Missouri Space Grant funded by NASA.

For the spectroscopic observations presented here we acknowledge the Nordic Optical Telescope at the Observatorio del Roque de los Muchachos (ORM) on La Palma, operated jointly by Denmark, Finland, Iceland, Norway, and Sweden, and the William Herschel and Isaac Newton telescopes also at ORM, operated by the Isaac Newton Group.

REFERENCES

- Abrahamian H. V., Lipovetski V. A., Mickaelian A. M., Stepanian J. A. 1990, Astrofizika, 33, 213
- Baran A. et al., 2011, MNRAS, accepted (Paper VII)
- Bloemen S. et al., 2011, MNRAS, 410, 1787, arXiv:1010.2747
- Borucki W. J. et al., 2010, Science, 327, 977
- Brinkworth C. S., Burleigh M. R., Wynn G. A., Marsh T. R. 2004, MNRAS, 348, L33, arXiv:astro-ph/0312311
- Brinkworth C. S., Marsh T. R., Morales-Rueda L., Maxted P. F. L., Burleigh M. R., Good S. A. 2005, MNRAS, 357, 333, arXiv:astro-ph/0411570
- Charpinet S. et al., 2011, A&A, submitted
- Driebe T., Blöcker T., Schönberner D., Herwig F. 1999, A&A, 350, 89
- Edelmann H., Heber U., Hagen H.-J., Lemke M., Dreizler S., Napiwotzki R., Engels D. 2003, A&A, 400, 939, arXiv:astroph/0301602
- Fontane G., Green E. M., Chayer P., Brassard P. Charpinet S., Randall S. K. 2006a, Baltic Astronomy, 15, 211
- Fontane G., Brassard P. Charpinet S., Chayer P. 2006b, Mem. Soc. Astron. It., 77, 49
- Fontaine G. et al., 2011, ApJ, 726, 92
- For B. et al., 2006, ApJ, 642, 111, arXiv:astro-ph/0601636
- Foster G. 1996, AJ, 112, 1709
- Geier S., Nesslinger S., Heber U., Przybilla N., Napiwotzki R., Kudritzki R.-P. 2007, A&A, 464, 299, arXiv:astro-ph/0612532
- Geier S., Nesslinger S., Heber U., Randall S. K., Edelmann H., Green E. M. 2008, A&A, 477, L13, arXiv:0710.5836
- Gilliland R. L. et al., 2010a, PASP, 122, 131, arXiv:1001.0139
- Gilliland R. L. et al., 2010b, ApJ, 713, L160, arXiv:1001.0142
- Green E. M. et al., 2003, ApJ, 583, L31, arXiv:astro-ph/0210285 Heber U., Edelmann H., Lisker T., Napiwotzki R. 2003, A&A, 411, L477
- Heber U., Reid I. N., Werner K. 2000, A&A, 363, 198, arXiv:astro-ph/0009159
- Jenkins J. M. et al., 2010, ApJ, 713, L87, arXiv:1001.0258
- Kawaler S. D., Bond H. E., Sherbert L. E., Watson T. K. 1994, AJ, 107, 298

- Kawaler S. D. et al., 2010a, MNRAS, 409, 1487, arXiv:1008.2356 (Paper II)
- Kawaler S. D. et al., 2010b, MNRAS, 409, 1509, arXiv:1008.0553 (Paper V)
- Kilkenny D., O'Donoghue D., Crause L., Engelbrecht C., Hambly N., MacGillivray H. 2009, MNRAS, 396, 548
- Koester D. 2010, Mem. Soc. Astron. It., 81, 921
- Martin D. C. et al., 2005, ApJ, 619, L1, arXiv:astro-ph/0411302
- Morales-Rueda L., Maxted P. F. L., Marsh T. R., North R. C., Heber U. 2003, MNRAS, 338, 752, arXiv:astro-ph/0209472
- Østensen R. H. 2009, Communications in Asteroseismology, 159, 75, arXiv:0901.1618
- Østensen R. H. et al., 2010a, MNRAS, 408, L51, arXiv:1006.4267
- Østensen R. H. et al., 2010b, A&A, 513, A6, arXiv:1001.3657
- Østensen R. H. et al., 2010c, MNRAS, 409, 1470, arXiv:1007.3170 (Paper I)
- O'Toole S. J., Heber U., Benjamin R. A. 2004, A&A, 422, 1053, arXiv:astro-ph/0405082
- Prsa A. et al., 2010, AJ, submitted, arXiv:1006.2815
- Reed M. et al., 2010, MNRAS, 409, 1496, arXiv:1008.0582, (Paper III)
- Reed M. D. et al., 2011, MNRAS, submitted (Paper VIII)
- Rodríguez-López C. et al., 2010, MNRAS, 401, 23, arXiv:0909.0930
- Siwak M., Rucinski S. M., Matthews J. M., Kuschnig R., Guenther D. B., Moffat A. F. J., Sasselov D., Weiss W. W. 2010, MN-RAS, 408, 314, arXiv:1009.1171
- Stoughton C. et al., 2002, AJ, 123, 485
- Stroeer A., Heber U., Lisker T., Napiwotzki R., Dreizler S., Christlieb N., Reimers D. 2007, A&A, 462, 269, arXiv:astroph/0609718
- Van Cleve J. E. 2010, Kepler Data Release Notes 6,
- http://archive.stsci.edu/kepler/release_notes/release_notes6/ Data_Release_06_Notes_2010072313.pdf
- Van Grootel V. et al., 2010, ApJ, 718, L97 (Paper IV)
- Woudt P. A. et al., 2006, MNRAS, 371, 1497, arXiv:astroph/0607171
- Yanny B. et al., 2009, AJ, 137, 4377, arXiv:0902.1781