

Available online at www.sciencedirect.com



Nuclear Physics B Proceedings Supplement 00 (2018) 1-5

Nuclear Physics B Proceedings Supplement

Modeling neutrino-nucleus interactions. Do we need a new paradigm?

Omar Benhar

INFN, Sezione di Roma Dipartimento di Fisica, "Sapienza" Università di Roma I-00185 Roma, Italy

Abstract

The availability of the double-differential charged-current neutrino cross section, measured by the MiniBooNE collaboration using a carbon target, allows for a systematic comparison of nuclear effects in quasi-elastic electron and neutrino scattering. The results of theoretical studies based on the impulse approximation scheme and state-of-the-art models of the nuclear spectral functions suggest that the electron cross section and the flux averaged neutrino cross sections corresponding to the same target and seemingly comparable kinematical conditions can not be described within the same theoretical scheme using the value of the nucleon axial mass obtained from deuterium measurements. I analyze the assumptions underlying the treatment of electron scattering data, and argue that the development of a new *paradigm*, suitable for application to processes in which the lepton kinematics is not fully determined, will be required.

Keywords: Lepton-nucleus interaction, Charged current neutrino interactions, Nucleon axial form factor

1. Introduction

The data set of Charged Current Quasi Elastic (CCQE) events recently released by the MiniBooNE collaboration [1] provides an unprecedented opportunity to carry out a systematic study of the double differential cross section of the process,

$$\nu_{\mu} + {}^{12}C \to \mu^- + X , \qquad (1)$$

averaged over the neutrino flux.

The charged current elastic neutrino-nucleon process is described in terms of three form factors. The proton (p) and neutron (n) vector form factors, $F_1^{p,n}(Q^2)$ and $F_2^{p,n}(Q^2)$ $(Q^2 = -q^2, q)$ being the four-momentum transfer), have been precisely measured up to large values of Q^2 in electron-proton and electron-deuteron scattering experiments, respectively (for a recent review, see, e.g., Ref.[2]). The Q^2 -dependence of the nucleon axial form factor $F_A(Q^2)$, whose value at $Q^2 = 0$ can be extracted from neutron β -decay measurements, is generally assumed to be of dipole form and parametrized in terms of the so called axial mass M_A :

$$F_A(Q^2) = g_A \left(1 + Q^2 / M_A^2\right)^{-2} .$$
 (2)

The world average of the measured values of the axial mass, mainly obtained from low statistics experiments carried out using deuterium targets, turns out to be $M_A = 1.03 \pm 0.02$ GeV [3, 4, 5], while the analyses performed by the K2K [6] and MiniBooNE [7] collaborations using oxygen and carbon targets, respectively, yield $M_A \sim 1.2 \div 1.35$ GeV.

It would be tempting to interpret the large value of M_A reported by MiniBoonNE and K2K as an *effective* axial mass, modified by nuclear effects not included in the oversimplified Fermi gas model employed in data analysis. However, most existing models of nuclear effects (for recent reviews see Ref.[8]) fail to support this explanation, suggested by the authors of Ref.[7], a prominent exception being the model of Ref.[9].

Obviously, a fully quantitative description of the electron-scattering cross section, driven by the known

vector form factors, is a prerequisite for the understanding of the axial vector contribution to the CCQE neutrino-nucleus cross section.

Over the past two decades, the availability of a large body of experimental data has triggered the development of advanced theoretical descriptions of the nuclear electromagnetic response. The underlying scheme, based on nuclear many-body theory and realistic nuclear hamiltonians, relies on the premises that i) the lepton kinematics is fully determined and ii) the elementary interaction vertex can be extracted from measured proton and deuteron cross sections.

The above *paradigm* has been successfully applied to explain the electron-nucleus cross section in a variety of kinematical regimes (for a recent review of the quasielastic sector see Ref.[10]). However, in view of the uncertainties associated with the energy of the incoming beam, the identification of the reaction mechanisms and the determination of the interaction vertex, its extension to the case of neutrino scattering may not be straightforward.

The comparison between theoretical calculations and data, presented in Section 2, suggests that the measured electron- and neutrino-nucleus cross sections can not be explained within the same scheme. The difficulties associated with the description of the flux unfolded to-tal cross section are discussed in Section 3. Finally, in Section 4 I argue that the the *paradigm* succesfully employed to analyze electron-nucleus scattering is not suitable for application to processes in which the lepton kinematics is not fully determined, and must be significantly modified.

2. Electron- and neutrino-nucleus interactions

Electron-nucleus scattering cross sections are usually analyzed at fixed beam energy, E_e , and electron scattering angle, θ_e , as a function of the electron energy loss ω . As an example, Fig. 1 shows the double differential cross section of the process

$$e^{+12}C \to e' + X \,, \tag{3}$$

at $E_e = 730$ MeV and $\theta_e = 37^\circ$, measured at MIT-Bates [11]. The peak corresponding to quasielastic (QE) scattering, the bump at larger ω , associated with excitation of the Δ -resonance, and the region inbetween, where the cross section is mainly arising from processes involving meson exchange currents (MEC), are clearly recognizable. The three-momentum transfer |**q**| turns out to be nearly constant, its variation over the range shown in the figure being $\lesssim 5\%$. As a consequence, the cross section of Fig.1 can be readily related to the linear response of the target nucleus to a probe delivering momentum \mathbf{q} and energy ω , defined as

$$S(\mathbf{q},\omega) = \sum_{n} |\langle n| \sum_{\mathbf{k}} a_{\mathbf{k}+\mathbf{q}}^{\dagger} a_{\mathbf{k}} |0\rangle|^2 \delta(\omega + E_0 - E_n) . (4)$$

In the above equation, $|0\rangle$ and $|n\rangle$ represent the target initial and final states, with energies E_0 and E_n , respectively, while $a_{\mathbf{k}+\mathbf{q}}^{\dagger}$ and $a_{\mathbf{k}}$ are the nucleon creation and annihilation operators.

The magnitude of the momentum transfer, $|\mathbf{q}| \sim 450$ MeV, is large enough to make the impulse approximation (IA) scheme, in which the nuclear response of Eq.(4) reduces to [12]

$$S_{IA}(\mathbf{q},\omega) = \int d^3k \, dE P_h(\mathbf{k},E) P_p(\mathbf{k}+\mathbf{q},\omega-E) \,, (5)$$

safely applicable [13]. In Eq.(5), the hole and particle spectral functions, $P_h(\mathbf{k}, E)$ and $P_p(\mathbf{k} + \mathbf{q}, \omega - E)$, describe the energy and momentum distributions of the struck nucleon in the initial (hole) and final (particle) states, respectively.

The solid line of Fig. 1 represents the results of a theoretical calculation of the QE contribution [14], carried out within the approach described in Refs.[15, 16] using the hole spectral function of Ref.[17] and the recent parametrization of the vector form factors of Ref.[4]. Final state interactions (FSI) between the struck nucleon and the recoiling spectator system [15], whose main effect is a ~ 10 MeV shift of the QE peak, have been also taken into account.

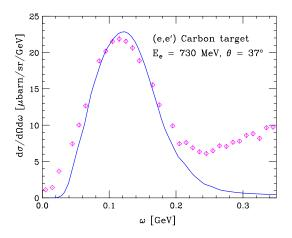


Figure 1: Inclusive electron-carbon cross section at beam energy $E_e = 730$ MeV and electron scattering angle $\theta_e = 37^\circ$, plotted as a function of the energy loss ω [14]. The data points are taken from Ref.[11].

It is apparent that height, position and width of the QE peak, mostly driven by the energy and momentum

dependence of the hole spectral function, are well reproduced.

Applying the same scheme employed to obtain the solid line of Fig. 1 to neutrino scattering leads to the results shown in Fig. 2 [14]. The data points represent the double differential CCQE cross section averaged over the MiniBooNE neutrino flux, whose mean energy is $\langle E_{\nu} \rangle = 788$ MeV, plotted as a function of the kinetic energy of the outgoing muon, T_{μ} , at different values of the muon scattering angle θ_{μ} . The solid lines show the results (integrated over the $\cos \theta_{\mu}$ bins) obtained using the same spectral functions and vector form factors employed in the calculation of the electron scattering cross section of Fig. 1, and a dipole parametrization of the axial form factor with $M_A = 1.03$ MeV.

Comparison of Figs. 1 and 2 indicates that the electron and neutrino cross sections corresponding to the same target and *seemingly* comparable kinematical conditions (the position of the QE peak in Fig. 1 corresponds to kinetic energy of the scattered electron ~ 610 MeV) can not be explained using the same theoretical approach and the value of the axial mass resulting from deuterium measurements. In this instance, the paradigm of electron scattering appears to conspicuously fail.

The above conclusion, while being based on a calculation carried out within the scheme of Refs.[15, 16], is largely model independent. Theoretical approaches providing a quantitative description of the electron-nucleus cross section in the QE channel, are bound to predict CCQE neutrino-nucleus cross sections significantly below the MiniBooNE data if the value of the axial mass is set to 1.03 GeV. As a matter of fact, within the approach of Refs.[15, 16], the axial mass yelding the best χ^2 -fit to the flux integrated MiniBooNE Q^2 distribution, $M_A = 1.6$ GeV, turns out to be even larger than that reported in Ref.[1]. The authors of Ref.[14] have shown that this value of M_A also explains the muon energy spectrum and angular distribution obtained from integration of the double differential cross seciton of Ref.[1].

In Fig. 3 the theoretical results obtained using $M_A = 1.6$ GeV are compared to the distribution of the flux-averaged MiniBooNE events, plotted as a function of the *reconstructed Q*², defined as

$$Q^{2} = 2E_{\nu}E_{\mu}\left(1 - \frac{p_{\mu}}{E_{\mu}}\cos\theta_{\mu}\right) - m_{\mu}^{2}, \qquad (6)$$

where $E_{\mu} = T_{\mu} + m_{\mu}$, $p_{\mu} = (E_{\mu}^2 - m_{\mu}^2)^{1/2}$ and m_{μ} is the muon mass. Note that the definition of Q^2 , besides the measured kinematical variables T_{μ} and θ_{μ} , involves

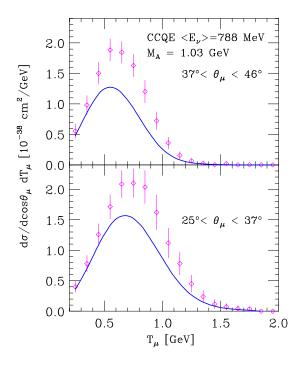


Figure 2: Flux averaged double differential CCQE cross section measured by the MiniBooNE collaboration [1], shown as a function of kinetic energy of the outgoing muon. The upper and lower panels correspond to to different values of the muon scattering angle. Theoretical results have been obtained using the same spectral functions and vector form factors employed in the calculation of the electron scattering cross section of Fig. 1, and a dipole parametrizaition of the axial form factor with $M_A = 1.03$ MeV [14].

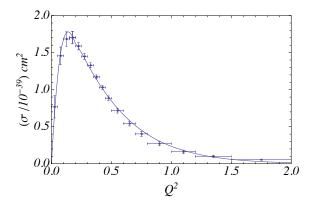


Figure 3: Flux averaged Q^2 -distribution obtained from the approach of Refs.[15, 16] using M_A =1.6 GeV, compared to the data of Ref.[1].

the incoming neutrino energy E_{ν} , whose determination necessarily implies some assumptions.

3. Flux unfolded total cross section

Figure 4 shows a comparison between the the Mini-BooNE *flux unfolded* total cross section and the results of the calculations of of Ref.[14]. It is apparent that in this case using $M_A = 1.6$ GeV leads to overestimating the data in the region of high energy ($E_v > 800$ MeV), where the choice $M_A = 1.35$ GeV, resulting from he analysis of Ref.[1], provides a better fit. The different pattern emerging from Fig. 4, compared to Fig. 3, clearly points to the uncertainty associated with the interpretation of flux averaged and flux unfolded data.

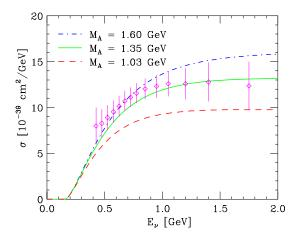


Figure 4: Flux unfolded total CCQE cross section, as a function of neutrino energy. The dot-dash, solid and dashed lines have been obtained setting the value of the axial mass to $M_A = 1.03$, 1.35 and 1.6 GeV, respectively. The data are taken from Ref.[1].

A different scenario is suggested by the results of Ref. [9], whose authors obtain a quantitative account of the MiniBooNE flux unfolded total cross section without increasing M_A . Within the model of Ref. [9], the main mechanism responsible for the enhancement that brings the theoretical cross section into agreement with the data is multi-nucleon knock out, leading to nparticle-*n* hole (*n*p-*n*h) nuclear final states (n = 2, 3, ...). Within the approach of Refs.[15, 16], the occurrence of 2p-2h final states is described by the continuum part of the spectral function, arising from nucleon-nucleon correlations [17]. It gives rise to the tail extending to large ω , clearly visible in Fig. 1. However, its contribution turns out to be quite small (less than 10% of the integrated spectrum). The analysis of the momentum distribution sum rule indicates that the contributions of np-nh final states with $n \ge 3$ are negligibly small [20].

According to the philosophy outlined in this paper, in order to firmly establish the role of multi-nucleon knock

out in CCQE neutrino interactions the model of Ref. [9] should be thoroughly tested against electron scattering data.

4. Summary and outlook

The theoretical and experimental results discussed in this paper suggest that the main difference involved in the analysis of neutrino-nucleus scattering, as compared to electron-nucleus scattering, lies in the flux average.

Unlike the electron cross section shown in Fig. 1, the flux averaged CCQE neutrino cross section at fixed energy and scattering angle of the outgoing lepton picks up contributions from different kinematical regions, where different reaction mechanisms dominate.

Consider, as an example, the cross section at $\cos \theta_{\mu} = 0.75$, the central value of the bin considered in the upper panel of Fig. 2, and $T_{\mu} = 545$ MeV, corresponding to the maximum of the measured cross section. Figure 5 displays the behavior of the Bjorken scaling variable x in these kinematical conditions and the MiniBooNe flux as a function of the neutrino energy E_{ν} .

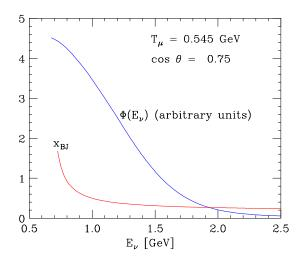


Figure 5: Bjorken scaling variable x in the kinematical conditions corresponding to maximum of the cross section displayed in the upper panel of Fig. 2, plotted as a function of the neutrino energy E_{y} . For comparison, the MiniBooNE neutrino flux is also shown.

It turns out that x = 1, corresponding to quasielastic kinematics, and x = 0.5, corresponding to the dip region, are associated with neutrino energies $E_v = 788$ MeV (the mean energy of the MiniBooNE flux) and 975 MeV, respectively, and that

$$\frac{\Phi(E_{\nu} = 975 \text{ MeV})}{\Phi(E_{\nu} = 788 \text{ MeV})} \approx 0.83$$
(7)

It follows that the flux averaged cross section picks up the contributions of quasi-elastic scattering and MEC with about the same probability. Hence, it can not be described according to the paradigm successfully applied to electron scattering, based on the tenet that the lepton kinematics is fully determined.

A *new paradigm*, suitable for studies of neutrino interactions, should be based on a more flexible model of nuclear effects, yielding a realistic description of the broad kinematical range associated with the relevant neutrino energies.

Nuclear many-body theory provides a consistent framework for the development of such a model. Besides single- and multi-nucleon knock out, it should include the contributions of processes involving MEC, which are long known to provide a significant enhancement of the electromagnetic nuclear response in the transverse channel [21]. It has to be emphasized that quasielastic scattering and processes involving MEC lead to the same final state, and can not be distinguished in the MiniBooNE analysis. The occurrence of inelastic processes, leading to excitation of nucleon resonances and pion production should also be taken into account.

As a final remark, it has to be emphasized that a great deal of information could be obtained applying the new paradigm to the analysis of *inclusive* neutrinonucleus cross sections, preferably, although not necessarily, through direct implementation of the resulting nuclear model in the Monte Carlo simulation codes. This kind of analysis, which has been succesfully carried out for electron-nucleus scattering, may help to reconcile the different values of the axial mass obtained by different experiments, and would be largely unaffected by the problems associated with the possible misidentification of CCQE events, recently discussed in Ref. [22].

Acknowledgements

This work is based on results obtained in collaboration with P. Coletti and D. Meloni. A number of discussions with A.M. Ankowski and C. Mariani on issues related to the subject of this paper, are also gratefully acknowledged.

References

- A.A. Aguilar-Arevalo *et al.* (MiniBooNE Collaboration), Phys. Rev. D 81 (2010) 092005.
- [2] C.F. Perdrisat, V. Punjabi and M. Vanderhaeghen, Prog. Part. Nucl. Phys. 59 (2007) 694.
- [3] V. Bernard et al., J. Phys. G 28 (2002) R1.

- [4] A. Bodek, S. Avvakumov, R. Bradford, and H. Budd, Eur. Phys J. C 53 (2008) 349.
- [5] V. Lyubushkin et al. (NOMAD Collaboration), Eur. Phys. J. C 63 (2009) 355.
- [6] R. Gran *et al.* (K2K Collaboration), Phys. Rev. D 74 (2006) 052002.
- [7] A.A. Aguilar Arevalo *et al.* (MiniBooNE Collaboration), Phys. Rev. Lett. **100** (2008) 032301.
- [8] Proceedings of the Sixth International Workshop on Neutrino-Nucleus Interactions in the Few-GeV Region (NUINT-09). Eds. F. Sanchez, M. Sorel and L. Alvarez-Ruso. AIP Conference Proceedings, Vol. 1189 (2010).
- [9] M. Martini, M. Ericson, G. Chanfray and J. Marteau, Phys. Rev.C 80 (2009) 065501; *ibidem* 81 (2010) 045502.
- [10] O. Benhar, D. Day and I. Sick, Rev. Mod. Phys. 80 (2008) 189.
- [11] J. S. O'Connell et al., Phys. Rev. C 35 (1987) 1063.
- [12] O. Benhar, AIP Conference Proceedings, 967 (2007) 111.
- [13] A. Ankowski, O. Benhar and N. Farina, Phys. Rev D 82 (2010) 013002.
- [14] O. Benhar, P. Coletti and D. Meloni, Phys. Rev. Lett. 105 (2010) 132301.
- [15] O. Benhar, N. Farina, H. Nakamura, M. Sakuda and R. Seki, Phys. Rev. D 72 (2005) 053005.
- [16] O. Benhar and D. Meloni, Nucl. Phys. A789 (2007) 379.
- [17] O. Benhar, A. Fabrocini, S. Fantoni and I. Sick, Nucl. Phys. A579 (1994) 493.
- [18] O. Benhar and D. Meloni, Phys. Rev. D 80 (2009) 073003.
- [19] A. V. Butkevich, Phys. Rev. C 82 (2010) 055501.
- [20] O. Benhar, A. Fabrocini and S. Fantoni, Nucl. Phys. A505 (1989) 267.
- [21] J. Carlson and R. Schiavilla, Rev. Mod. Phys. 70 (1998) 743.
- [22] T. Leitner and U. Mosel, Phys. Rev. C 81 (2010) 064614.