Philosometrics

Renato Fabbri,^{1, a)} Osvaldo N. Oliveira Jr.,^{b)} and Luciano da Fontoura Costa^{c)} Instituto de Física de São Carlos, Universidade de São Paulo (IFSC/USP)

(Dated: 8 October 2018)

The hypothesis that philosophy is driven by difference/innovation is checked in a quantitative manner. This was performed by assigning grades to eight main philosophical features with respect to seven prominent philosophers, which allowed sound concepts from multivariate statistics and pattern recognition to be applied. A number of insights could then be inferred about the way in which philosophy has been developed. For instance, the evolution of philosophy can be represented as a trajectory on a plane (two instead of the eight original dimensions) whose axes are defined by a linear combination of the philosophical characteristics considered. In addition, all the philosophical moves have been verified to oppose the prevailing philosophical state. We also identified an intense and progressive trend toward dialectics.

PACS numbers: 89.75.Fb,05.65.+b Keywords: philosophy, pattern recognition, statistics

'One cannot conceive anything so strange and so implausible that it has not already been said by one philosopher or another.'

- R. Descartes

I. INTRODUCTION

We wished to start this work in a different way. So, we chose to begin it by stating this objective. By doing so, we immediately incurred into a paradox, for most authors want to be different from the outset and that objective would ultimately imply in being no different at all. In other ways, many authors have tried to distinguish themselves by being different. We believe philosophers are no different in this respect, i.e. they inherently want not to be equal and therefore tend to develop new philosophical views and paradigms. This was the original motivation for the present work.

The emphasis on the quest for difference in philosophy has been expressed by Gilles Deleuze¹, but can also be immediately related to other previous approaches such as Ferdinand de Saussurre's principle², in which concepts (words) tend to be different in the sense of meaning distinct things. The paradigm of difference is particularly promising because it is immediately related to the own dynamics of philosophical evolution along time. In other words, what are the forces that drive philosophical changes and innovation? Could dialectics account for some of the main philosophical moves?

In order to try and answer these questions in a more objective way, we resorted to a quantitative approach

which turned out to provide a number of remarkable spin-offs and insights. More specifically, we started by identifying prominent philosophers along the history of western philosophy, a set of main philosophical issues, and then assign grades to each of these issues for the chosen philosophers. It should be stressed that we chose a reduced set of philosophers for the sake of simplicity and clarity. Though limited by the arbitrary procedure with which the grades were assigned, the quantification of the main philosophers (and consequently of their views) characteristics paved the way to the application of sound concepts and methods from multivariate statistics³⁻⁵ and pattern recognition^{6,7}. We checked for correlations between the characteristics, and then applied principal component analysis $(PCA)^7$ to investigate the dispersion of the philosophical principles. We also considered the time sequence of the philosophers, which allowed us to define respective trajectories of philosophical evolution. By proposing indices to quantify the degree of opposition, skewness and dialectics along the dynamics of philosophical evolution, we observed surprising results.

This work starts by presenting the methodology adopted and then presents the definition of the eight philosophical characteristics chosen, followed by the description of the results and discussion.

II. MATHEMATICAL DESCRIPTION

The choice of philosophers is inherently important for the time-evolution analysis, as each philosophical move and its characteristics (i.e. opposition and skewness) are defined by each pair of subsequent philosophers along time. We decided to choose the philosophers taking into account their historical importance and visibility. A sequence S of P philosophers along a given period of time would incorporate the P most prominent and visible philosophers in that interval. The use of such a criterion to build the time-sequence for the philosophers implies in not necessarily uniform time-intervals between each pair

^{a)}www.estudiolivre.org/el-user.php?view_user=gk; Electronic mail: renato.fabbri@gmail.com

^{b)}www.polimeros.ifsc.usp.br/professors/professor.php?id=4; Electronic mail: chu@ifsc.usp.br; Also at IFSC-USP

^{c)}http://cyvision.ifsc.usp.br/~luciano/; Electronic mail: ldfcosta@gmail.com; Also at IFSC-USP

of subsequent entries.

The set of C measurements used to characterize the philosophers define a C-dimensional feature space which will be henceforth referred to as the *philosophical space*. The characteristic vector $\vec{v_i}$ of each philosopher *i* defines a respective *philosophical state* in the philosophical space. Given a set of P philosophers, the *average state at time* $i, i \leq P$, is defined as

$$\vec{a_i} = \frac{1}{i} \sum_{k=1}^{i} \vec{v_k}.$$
 (1)

The *opposite state* of a given philosophical state $\vec{v_i}$ is defined as:

$$\vec{r_i} = \vec{v_i} + 2(\vec{a_i} - \vec{v_i}) = 2\vec{a_i} - \vec{v_i} \tag{2}$$

The opposition vector of philosophical state $\vec{v_i}$ is given us by $\vec{D_i} = \vec{r_i} - \vec{v_i}$. The opposition amplitude of that same state is defined as $||\vec{D_i}||$.

An emphasis move taking place from the philosophical state $\vec{v_i}$ is any displacement from $\vec{v_i}$ along the direction $-\vec{r_i}$. A contrary move from the philosophical state $\vec{v_i}$ is any displacement from $\vec{v_i}$ along the direction $\vec{r_i}$.

Given a time-sequence S of P philosophers, the philosophical move implied by two successive philosophers iand j corresponds to the $\vec{M_{i,j}}$ vector extending from $\vec{v_i}$ to $\vec{v_j}$, i.e.

$$\vec{M_{i,j}} = \vec{v_j} - \vec{v_i} \tag{3}$$

In principle, an innovative or differentiated philosophical move would be such that it departs substantially from the current philosophical state $\vec{v_i}$. We decided to decompose innovation moves into two main subtypes: opposition and skewness.

The opposition index $W_{i,j}$ of a given philosophical move $M_{(i,j)}$ is defined as

$$W_{i,j} = \frac{\left\langle \vec{M_{i,j}}, \vec{D_i} \right\rangle}{||\vec{D_i}||^2}.$$
(4)

This index quantifies the intensity of opposition of that respective philosophical move, in the sense of having a large projection along the vector $\vec{D_i}$. It should also be noticed that the repetition of opposition moves lead to little innovation, as it would imply in an oscillation around the average state.

The skewness index $s_{i,j}$ of that same philosophical move is the distance betwen $\vec{v_j}$ and the line L_i defined by the vector $\vec{D_i}$, and therefore quantifies how much the new philosophical state departs from the respective opposition move. Actually, a sequence of moves with zero

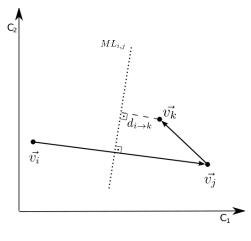


FIG. 1. Graphical representation of the quantification of dialectics.

skewness would represent more trivial oscillations within the opposition line L_i .

We also suggest an index to quantify the dialectics between a triple of successive philosophers i, j and k. More specifically, the philosophical state $\vec{v_i}$ is understood as the *thesis*, the state j is taken as the *antithesis*, with the synthesis being associated to the state $\vec{v_k}^8$. The hypothesis that k is the consequence, among other forces, of a dialectics between the views $\vec{v_i}$ and $\vec{v_j}$ can be expressed by the fact that the philosophical state $\vec{v_k}$ be located near the middle line $ML_{i,j}$ defined by the thesis and antithesis (i.e. the points which are at an equal distance to both $\vec{v_i}$ and $\vec{v_j}$) relatively to the opposition amplitude $||\vec{D_i}||$.

Therefore, the *counter-dialectic index* is defined as

$$\rho_{i \to k} = d_{i \to k} / ||\vec{M_{i,j}}||, \tag{5}$$

where $d_{i\to k}$ is the distance between the philosophical state $\vec{v_k}$ and the middle-line $ML_{i,j}$ between $\vec{v_i}$ and $\vec{v_j}^9$. Note that $0 \leq d_{i\to k} \leq 1$. The choice of counter-dialectics instead of dialectics is justified to maintain compatibility with the use of a distance from point to line as adopted for the definition of skewness.

III. PHILOSOPHICAL AXES

We derived eight variables corresponding to some of the most recurrent philosophical issues^{8,10,11}. Each of these variables, which define a respective axis in the philosophical space, are briefly described in the following.

Rationalism - Empirism (R-E): the rationalists claim that the human acquaintance of knowledge/concepts is significantly independent of sense experience. Empiricists understand sense experience as the main way to gain knowledge/concepts. Frequently, rationalists take the view that the world is affected by intrinsic

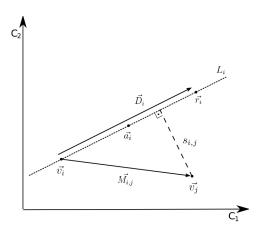


FIG. 2. Graphical representation of the measures derived from a philosophical move.

properties of the human brain, in contrast to the empiricist approach where the world would imprint itself onto our minds.

Essence - Existence (E-E): An existence-based understanding of the world has its basis on the fact that things are as an existent unit. Essence focuses on a substance (e.g. intellectual) that precedes existence itself.

Monism - Dualism (M-D): Dualism requires the division of the human person into two or more domains, such as matter and soul. Monism is based on a unique "category of being".

Theocentrism - Anthropocentrism (T-A): In theocentrism, God is the most important thing in the universe. The anthropocentric view has man as prevalent.

Holism - **Reductionism** (H-R): Reductionism attempts to explain the world in terms of simple components and its emerging properties. Holists focus on the fact that the whole is more than its constitutive parts.

Deductionism - **Phenomenology** (D-P): Phenomenology relies on systematic reflection of consciousness and what happens in conscious acts. Deductionism is based on deriving conclusions from axiomatic systems. **Determinism** - **Free Will** (D-F): Free will assumes that humans make choices and these are not predetermined. Determinism understands that every event is fatidic, e.g., perfectly determined by prior states.

Naturalism - Mechanism (N-M): Methodological naturalism is the thinking basis of modern science, i.e. hypotheses must be argued and tested in terms of natural laws. Mechanism attempts to build explanation using logic-mathematical processes.

IV. RESULTS AND DISCUSSION

A set of seven philosophers were chosen spanning the period from Classical Greece until contemporary times, and ordered chronologically as: Plato, Aristotle, Descartes, Espinoza, Kant, Nietzsche, and Deleuze. The

TABLE I. Quantification of the eight philosophical characteristics for each of the seven philosophers.

Philosophers	R-E	E-E	M-D	T-A	H-R	D-P	D-F	N-M
Plato	3.0	3.5	9.0	5.	4.5	3.5	5.0	4.5
Aristotle	8.0	7.5	7.0	5.5	7.5	8.0	2.5	2.5
Descartes	1.5	2.5	9.0	6.5	7.0	2.5	7.5	7.5
Espinoza	8.0	2.0	1.0	5.0	2.0	3.0	1.0	1.0
Kant	7.0	2.5	8.5	6.5	4.5	3.5	7.5	5.0
Nietzsche	7.5	9.0	1.0	9.0	5.0	8.0	1.0	1.5
Deleuze	5.5	7.5	1.0	8.	2.5	5.5	5.0	6.0

TABLE II. Pearson correlation coefficients between the eight philosophical characteristics. The entries with absolute value larger or equal than 0.35 have been emphasized.

-	R-E	E-E	M-D	T-A	H-R	D-P	D-F	N-M
R-E	1.00	0.37	-0.55	0.11	-0.26	0.56	-0.67	-0.80
E-E	-	1.00	-0.48	0.67	0.16	0.94	-0.47	-0.27
M-D	-	-	1.00	-0.49	0.64	-0.37	0.70	0.53
T-A	-	-	-	1.00	-0.05	0.49	-0.06	0.09
H-R	-	-	-	-	1.00	0.29	0.23	0.22
D-P	-	-	-	-	-	1.00	-0.57	-0.47
D-F	-	-	-	-	-	-	1.00	0.92
N-M	-	-	-	-	-	-	-	1.00

quantification of the eight philosophical characteristics was performed jointly by two of the authors of this article and is shown in Table I.

This dataset defines an 8-dimensional philosophical space. The Pearson correlation coefficients between the eight philosophical characteristics chosen are presented in Table II. The coefficients with absolute value larger than 0.35 are emphasized. Strong positive or negative correlations can be observed for several pairs of characteristics. For instance, the fact that a Pearson correlation coefficient of -0.80 was obtained for the pair of characteristics R-E and N-M indicates that philosophers who are rationalists strongly tend to be also mechanicists. An even stronger correlation of 0.94, now positive, is observed between E-E and D-P, suggesting that existentialists also tend to be phenomenologists, as could be expected. Other strong correlations were observed, including a Pearson coefficient of 0.92 between D-F and *N-M.* Also interesting is the relatively high correlation between M-D and D-F, which seems to be directly implied by religious background.

PCA was applied to this set of data, yielding the new variances given in Table III in terms of the percentages of the total variance. It is clear that the two first PCA axes account for as much as 75% of the total variance of the dataset in the original philosophical space. It is therefore reasonable to say that the properties of the philosophers can be well described and analysed while considering just two dimensions, yielding a planar philosophical space.

In order to investigate the effect from the unavoidable errors in the quantification of the philosophical characteristics, we performed 1000 perturbations of the origi-

TABLE III. New variances after PCA, in percentages.

Eigenvalue	Value
λ_1	51.26~%
λ_2	23.57~%
λ_3	16.70~%
λ_4	4.76~%
λ_5	2.64~%
λ_6	1.08~%
λ_7	0. %
λ_8	0. %

TABLE IV. Average and standard deviation of the deviations for each philosopher and for the first 4 eigenvalues.

*		
Philosophers	μ_{Δ}	σ_{Δ}
Plato	0.9688	0.5707
Aristotle	1.7975	1.0990
Descartes	1.0106	0.6179
Espinoza	2.3583	1.9020
Kant	0.8970	0.5071
Nietzsche	1.2220	0.8562
Deleuze	1.3474	0.7541
Eigenvalues	μ_{Δ}	σ_{Δ}
λ_1	0.0449	0.0533
λ_2	0.0163	0.0372
λ_3	0.0129	0.0301
λ_4	0.0323	0.0231

nal scores by adding the values -2, -1, 0, 1, and 2 with uniform probability. Table IV shows the average and standard deviation of the deviations obtained for each philosopher considering the original and perturbed positions, as well as the average and standard deviation of the first 4 eigenvalues (i.e. the variances of the perturbed configurations). Interestingly, these results show relatively small effects of the perturbations on the PCA projections and variances. In other words, the assignment of the original measurements does not seem to be too critical for the results.

It is particularly striking that the seeming complexity of the philosophical traits quantified in terms of the eight characteristics boiled down to no more than two dimensions for their representation. This is a direct consequence of the high Pearson correlation coefficients between several of those characteristics, meaning that most of them tend to be related.

Also shown in Table V are the normalized weights (as percentages) of the contributions of each original property on the two new main axes. Most of the characteristics contribute almost equally in defining the two main axes. Consequently, we now have two possibilities for representing the philosophical space: to consider almost equally all these characteristics or to define two new philosophical features as given by the PCA.

The 2-dimensional projected space is presented in Figure 3, where the arrows follow the time sequence along with the chosen philosophers. Recall that each of these arrows corresponds to a philosophical move. Interest-

TABLE V. Percentages of the contributions from each philosophical characteristic on the two new main axes.

Philosophical Characteristics	C_1	C_2
R-E	14.60	7.30
E-E	13.44	17.25
M-D	14.67	6.31
T-A	7.87	16.46
H-R	4.57	18.48
D-P	14.37	14.87
D-F	15.96	7.76
N-M	14.48	11.59

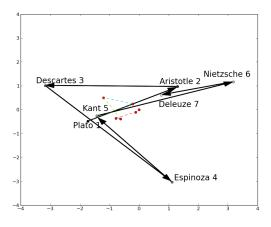


FIG. 3. 2-dimensional projected philosophical space.

ingly, the time-averages, also shown in this figure, exhibit relatively small displacements. Figure 4 shows the two principal components in terms of time-slot. The first component seems to have a period which is twice as small as that of the second component. It is also clear from this figure that the philosophical states seem to have a period characterized by nearly the same values at the 1 and 6 time-slots.

Table VI gives the opposition and skewness indices for each of the six philosophical moves.

All the philosophical moves tend to take place according to a well-defined and intense opposition from the average state. Also surprisingly, rather small skewness

TABLE VI. Opposition and skewness indices for each of the six philosophical moves.

Philosophical Move	$W_{i,j}$	$s_{i,j}$
$Plato \rightarrow Aristotle$	1.0	0
$\text{Aristotle} \rightarrow \text{Descartes}$		
$\mathrm{Descartes} \to \mathrm{Espinoza}$	0.9803	1.4930
Espinoza \rightarrow Kant	0.5693	0.4715
$Kant \rightarrow Nietzsche$	0.8021	0.8726
Nietzsche \rightarrow Deleuze	0.3647	0.3148

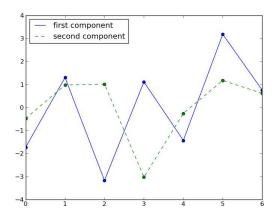


FIG. 4. Time evolution of the two principal components.

TABLE VII. Counter-dialectics index for each of the five subsequent pairs of philosophical moves.

Philosophical Triple	$d_{i \to k}$
	0.700
Aristotle \rightarrow Descartes \rightarrow Espinoza	0.466
$Descartes \rightarrow Espinoza \rightarrow Kant$	0.137
Espinoza \rightarrow Kant \rightarrow Nietzsche	0.048
$\mathrm{Kant} \to \mathrm{Nietzsche} \to \mathrm{Deleuze}$	0.015

has been found to underlie most philosophical moves, meaning that most philosophical moves are driven almost exclusively by opposition to the current philosophical state. Remarkable results have been obtained also for dialectics. We identified progressively stronger dialectics trends among subsequent pairs of philosophical moves.

In order to complement our analysis of the relationship between the philosophers, we applied Wards hierarchical clustering algorithm^{6,7} considering the eight original features. This methodology clusters the individuals progressively taking into account their intra-cluster dispersion, so that the obtained dendrogram reflects the similarity between the philosophers. Two main groups can be identified, one including Plato, Descartes and Kant, and the other containing the remainder philosophers. The former group, which can also be identified in the left-hand side of the PCA diagram in Figure 3.

V. CONCLUDING REMARKS

Though science and philosophy share the same objective of explaining, modeling, understanding and predicting nature, an essential difference between them remains in that the latter has not relied systematically on quantification of the natural world. Several of the ambiguities of the philosophical debate can be ultimately identified as consequences of such a lack of quantitative rigour.

In this work, we reported a quantitative approach to

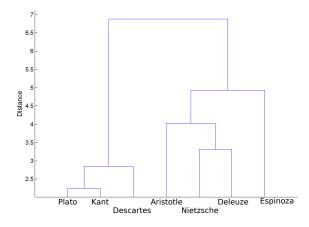


FIG. 5. Wards hierarchical clustering of the seven philosophers considering all the eight features.

characterize and analyze philosophical thought based on the assignment of scores to several philosophers regarding eight principal attributes that have characterized philosophical thought. In doing so, it became possible to apply several concepts from multivariate statistics and pattern recognition areas, and derive insights on the nature of philosophical thinking along its historical evolution. The high Pearson correlation coefficients between the eight selected philosophical features revealed strong interrelationships among them, which means that they tend to go together, possibly even implying one another. Further studies would be however required to try to identify causality relationships between these characteristics.

The application of Principal Components Analysis vielded additional insights. Confirming the high level of correlations between the chosen philosophical characteristics, we found that the dispersion of the philosophical states can be effectively projected into a 2-dimensional space, with several implications. The apparent complexity of philosophy as suggested by the eight original axes seems to be largely illusory, being a consequence of the intense correlations between the quantified philosophical characteristics. Furthermore, the evolution of philosophy appears to be constrained as a consequence of this mainly planar organization of the philosophical space, in the sense that the philosophical moves are mostly restricted to a plane region. Therefore, the hypothesis that philosophers seek difference and innovation seems to be fundamentally constrained by the relatively narrow space where philosophical moves have taken place.

Special attention was also given to formalizing the analysis of the time evolution of philosophy, which was performed thanks to the proposal of the opposition, skewness and counter-dialectics indices. We believe these indices can be used to quantify innovation along the development of philosophy. To our great surprise, we found that innovation in most philosophical moves have been mostly a consequence of opposition to the current philosophical state, with rather small skewness. Also surprising was the identification of strongly dialectics component in most pairs of subsequent philosophical moves. This suggests that dialectics has played indeed a key role in the development of philosophical thought.

It should be acknowledged that the scores and choice of main philosophical characteristics adopted in the current work are largely arbitrary and could be substantially improved. However, the perturbation analysis performed in this work suggests that the effect of non-systematic errors in assigning the scores does not seem to be critical and has little overall impact on the conclusions we have derived. In addition, whatever the effects of the scores and choice of main features, it should be emphasized that the proposed methodology can be readily applied to expanded and enhanced sets of scores or philosophical characteristics. As a matter of fact, this is perhaps the main contribution of this work, i.e. the proposal of a sound, formal quantitative methodology which can lead to comprehensive, objective insights about how philosophy has evolved since its earliest origins. It is also worth observing that this methodology is not restricted to individual philosophers, and it can be adapted to the investigation of philosophical schools, individual pieces (e.g. books), or even of the works of the same philosophers along distinct periods of time. It is also possible to apply this methodology to other areas such as arts and science.

Going back to the beginning of this work, we conclude that innovation/difference in philosophical development, at least as represented by the chosen eight measurements and seven philosophers, may have been driven mostly by opposition moves and dialectics in a rather narrow effective philosophical space. These results beg the question of how the philosophical space could be expanded, so as to favor innovations. We are hopeful that quantitative approaches such as the one reported here may represent some first steps in that direction.

ACKNOWLEDGMENTS

Luciano da F. Costa thanks CNPq (308231/03-1) and FAPESP (05/00587-5) for sponsorship. Renato Fabbri is

grateful to CAPES and the Postgrad Committee of the IFSC. The authors thanks Debora Correa for providing the Ward's hierarchical clustering of the philosophers.

Appendix A: A Brief Explanantion of Principal Component Analysis (PCA)

In plain words, PCA is a dimensionality reduction procedure performed through axes rotation. It operates by concentrating dispersion/variance along the first new axes, which are denominated the principal components.

The technique consists in finding the eigenvectors and eigenvalues of the covariance matrix of the respective random vectors (i.e. the vectors associated with each philosophical state). The eigenvalues correspond to the variances of the new variables. When multiplied by the original feature matrix, the eigenvectors yield the new random variables which are fully uncorrelated.

For a more extensive explanation of PCA, please refer to^7 and references therein.

- ¹G. Deleuze, *Difference and Repetition* (Continuum, 1968).
- ²F. de Saussure, *Course in General Linguistics* (Books LLC, 1916).
- ³A. Papoulis and S. U. Pillai, *Probability, Random Variables and Stochastic Processes*, (McGraw Hill Higher Education, 2002).
- ⁴R. A. Johnson and D. W. Wichern, Applied Multivariate Statistical Analysis (Prentice Hall, 2007).
- ⁵C. W. Therrien, Discrete Random Signals and Statistical Signal Processing (Prentice Hall, 1992).
- ⁶R. O. Duda, P. E. Hart, and D. G. Stork, *Pattern Classification* (Wiley-Interscience, 2000).
- ⁷L. da F. Costa and R. M. C. Jr., *Shape Analysis and Classification: Theory and Practice (Image Processing Series)* (CRC Press, 2000).
- ⁸D. Papineau, *Philosophy* (Oxford University Press, 2009).
- ⁹In higher dimensional philosophical spaces, the middlehyperplane defined by the points which are at equal distances to both $\vec{v_i}$ and $\vec{v_j}$ should be used instead of the middle-line.
- ¹⁰B. Russel, A History of Western Philosophy (Simon and Schuster Touchstone, 1967).
- ¹¹F. G. G. Deleuze, What Is Philosophy? (Simon and Schuster Touchstone, 1991).