Lévy Fluctuations and Tracer Diffusion in Dilute Suspensions of Algae and Bacteria

Irwin M. Zaid, Jörn Dunkel, and Julia M. Yeomans

Rudolf Peierls Centre for Theoretical Physics, University of Oxford,

1 Keble Road, Oxford OX1 3NP, United Kingdom

Abstract

Swimming microorganisms rely on effective mixing strategies to achieve efficient nutrient influx. Recent experiments, probing the mixing capability of unicellular biflagellates, revealed that passive tracer particles exhibit anomalous non-Gaussian diffusion when immersed in a dilute suspension of self-motile *Chlamydomonas reinhardtii* algae. Qualitatively, this observation can be explained by the fact that the algae induce a fluid flow that may occasionally accelerate the colloidal tracers to relatively large velocities. A satisfactory quantitative theory of enhanced mixing in dilute active suspensions, however, is lacking at present. In particular, it is unclear how non-Gaussian signatures in the tracers' position distribution are linked to the self-propulsion mechanism of a microorganism. Here, we develop a systematic theoretical description of anomalous tracer diffusion in active suspensions, based on a simplified tracer-swimmer interaction model that captures the typical distance scaling of a microswimmer's flow field. We show that the experimentally observed non-Gaussian tails are generic and arise due to a combination of truncated Lévy statistics for the velocity field and algebraically decaying time correlations in the fluid. Our analytical considerations are illustrated through extensive simulations, implemented on graphics processing units to achieve the large sample sizes required for analyzing the tails of the tracer distributions. Brownian motion presents one of the most beautiful manifestations of the central limit theorem in Nature [1]. Reported as early as 1784 by the Dutch scientist Jan van Ingenhousz [2], the seemingly unspectacular random motion of mesoscopic particles in a liquid environment made an unforeseeable impact when Perrin's seminal experiments of 1909 [3] yielded convincing evidence for the atomistic structure of liquids. This major progress in our understanding of non-living matter – which happened long before direct observations of atoms and molecules came within experimental reach – would not have been possible without the works of Sutherland [4] and Einstein [5], who were able to link the microscopic properties of liquids to a macroscopic observable, namely the mean square displacement of a colloidal test particle.

Caused by many quasi-independent random collisions with surrounding molecules, Brownian motion in a passive liquid is quintessentially Gaussian, as predicted by the central limit theorem. Remarkably, however, recent experiments by Leptos *et al.* [6] revealed notable non-Gaussian features in the probability distribution of a tracer particle, when a small concentration of microscale swimmers, in their case unicellular biflagellate *Chlamydomonas reinhardtii* algae, was added to the fluid. Understanding this apparent violation of the central limit theorem presents a challenging unsolved problem, whose solution promises new insights into the mixing strategies of microorganisms [7]. Here, we shall combine extensive analytic and large-scale numerical calculations to elucidate the intimate connection between the flow field of an individual microorganism and the anomalous (non-Gaussian) diffusion of tracer particles in a dilute swimmer suspension.

Modern high-speed microscopy techniques resolve the stochastic dynamics of micron-sized tracer particles to an ever increasing accuracy [8, 9]. This opens the exciting possibility of using highprecision tracking experiments to probe the statistics of the flow fields created by active swimmers, and hence their connection to physical properties and evolutionary strategies of microorganisms that live in liquid environments [6, 10, 11]. Furthermore, a novel class of micromechanical devices [12, 13] use nonequilibrium fluctuations generated by bacteria as a fundamental ingredient of their operation. To explain and exploit the nonequilibrium conditions in active suspensions, it is important to fully understand the relation between the experimentally observed features of tracer displacements and the characteristics (such as self-propulsion mechanisms) of the algae or bacteria.

The observations of Leptos *et al.* [6] demonstrate that the time-dependent probability distributions of tracer displacements in dilute algae suspensions exhibit tails that decay much more slowly than would be expected if the tracers obeyed purely Gaussian statistics. At high swimmer concentrations, enhanced transport might be expected [14–17], as collective behavior emerges from swimmer interactions, which can lead to the formation of large-scale vortices and jets. In dilute

suspensions, however, where swimmer-swimmer interactions can be neglected, a satisfactory quantitative understanding of the underlying velocity statistics is still lacking. Below, we are going to show that the velocity distribution produced by the swimmers takes a tempered (or regularized) Lévy form [18, 19], and that the long-time behavior of the tracers' positional probability distribution function can be understood in terms of correlated truncated Lévy flights [20].

If a microswimmer is self-propelled, with no external forces acting, its flow field scales with distance as r^{-n} for an exponent $n \ge 2$ [21]. We will demonstrate that it is this form of the power-law decay that is responsible for the anomalous diffusion of tracer particles [6]. Remarkably, qualitatively different behavior can be expected in suspensions of sedimenting swimmers: If gravity plays an important role for the swimmer dynamics, the far field flow decays as r^{-1} and tracers will diffuse normally. Finally, our results suggest that, on sufficiently long times scales, anomalous tracer diffusion in dilute active suspensions can be viewed as a natural example of a stochastic process described by a fractional diffusion equation.

I. MODEL

Given an advecting flow $\boldsymbol{u}_N(t, \boldsymbol{r})$, generated by a dilute suspension of N self-swimming microorganisms, we model the dynamics $\boldsymbol{x}(t)$ of a passive, colloidal tracer particle (radius a) by an overdamped Langevin equation of the form

$$\frac{d}{dt}\boldsymbol{x}(t) = \boldsymbol{u}_N(t, \boldsymbol{x}(t)) + \sqrt{2D_0}\boldsymbol{\xi}(t).$$
(1)

The random function $\boldsymbol{\xi}(t) = (\xi_i(t))_{i=1,2,3}$ represents uncorrelated Gaussian white noise with $\langle \xi_i(t) \rangle = 0$ and $\langle \xi_i(t) \xi_j(t') \rangle = \delta_{ij} \delta(t - t')$, describing stochastic collisions between the tracer and surrounding liquid molecules. The thermal diffusion coefficient D_0 in a fluid of viscosity η is determined by the Stokes-Einstein relation $D_0 = k_{\rm B}T/(6\pi\eta a)$.

If the Reynolds number is very small, the net flow due to $\sigma = 1, ..., N$ active swimmers, located at positions $X^{\sigma}(t)$ and moving at velocity $V^{\sigma}(t)$, is, in good approximation, the sum of their individual flow fields u,

$$\boldsymbol{u}_N(t,\boldsymbol{x}) = \sum_{\sigma=1}^N \boldsymbol{u}(\boldsymbol{x}|\Gamma^{\sigma}(t)) , \qquad \Gamma^{\sigma}(t) := (\boldsymbol{X}^{\sigma}(t), \boldsymbol{V}^{\sigma}(t)).$$
(2)

Since we are interested in physical conditions similar to those in the experiments of Leptos *et al.* [6], our analysis will focus on a dilute suspension of active particles, corresponding to the limit of a small volume filling fraction $\varphi \ll 1$. In this case, binary encounters between swimmers are negligible perturbations. Moreover, we can ignore random reorientation of swimmers caused by rotational diffusion (due to thermal fluctuations) and search behavior (like chemotaxis or phototaxis), since these effects take place on the order of several seconds and thus are not relevant to the tracer dynamics. Indeed, in dilute homogeneous solutions, it is irrelevant for the tracer statistics (even on longer time scales) whether a tracer experiences two successive scatterings from the same tumbling swimmer or from two different non-tumbling swimmers. It is therefore sufficient to assume that each swimmer moves ballistically,

$$\boldsymbol{X}^{\sigma}(t) = \boldsymbol{X}_{0}^{\sigma} + t \boldsymbol{V}_{0}^{\sigma}.$$
(3)

For dilute suspensions, the initial swimmer coordinates $\Gamma^{\sigma}(0) = (\mathbf{X}_{0}^{\sigma}, \mathbf{V}_{0}^{\sigma})$ are independent and identically distributed random variables with one-particle PDF $\Phi_{1}(\Gamma_{0}^{\sigma})$. More specifically, we assume that the distribution of the initial positions \mathbf{X}_{0}^{σ} is spatially uniform and that the swimmers have approximately the same speed V, that is $\Phi_{1}(\Gamma_{0}^{\sigma}) \propto \delta(V - |\mathbf{V}_{0}^{\sigma}|)$.

To complete the definition of the model, we need to specify the flow field $u(x|\Gamma^{\sigma}(t))$ generated by a single swimmer. There are various strategies for achieving directed propulsion at the microscale [22]. Small organisms, like algae and bacteria, can swim by moving slender filaments in a manner not the same under time reversal. Self-motile colloids, a class of miniature artificial swimmers, are powered with interfacial forces induced from the environment [23]. Although both of these are active particles, microscopic details of their geometry and self-propulsion can lead to different velocity fields. This, in turn, affects how a tracer migrates in their flow. In the Stokes regime, if external force are absent, self-propelled particles or microorganisms generate velocity fields decaying as r^{-2} or faster [21, 23]. Since we are interested in the general features of mixing by active suspensions, and there is no universal description of the flow around an active object, it is helpful to consider simplified velocity field models that capture generic features of real microflows.

We shall focus on two simplified models (see Fig. 1) that can be interpreted as contributions in a general multipole expansion of a flow field. Specifically, we will compare a co-oriented model [24] with trivial angular dependence

$$\boldsymbol{u}(\boldsymbol{x}|\Gamma^{\sigma}) = (\kappa V) \left(\frac{\epsilon^{n}}{|\boldsymbol{R}^{\sigma}|^{n} + \lambda^{n}}\right) \hat{\boldsymbol{\Omega}}^{\sigma}, \qquad n \ge 1$$
(4a)

to a more realistic dipolar (or stresslet) flow field [25]

$$\boldsymbol{u}(\boldsymbol{x}|\Gamma^{\sigma}) = (\kappa V) \left(\frac{\epsilon^2}{|\boldsymbol{R}^{\sigma}|^2 + \lambda^2}\right) \left[3\left(\hat{\boldsymbol{\Omega}}^{\sigma}\hat{\boldsymbol{R}}^{\sigma}\right)^2 - 1\right]\hat{\boldsymbol{R}}^{\sigma}.$$
 (4b)

In Eqs. (4), the vector $\mathbf{R}^{\sigma}(t) := \mathbf{X}^{\sigma}(t) - \mathbf{x}$ connects the swimmer and tracer position at time t, $\hat{\mathbf{R}}^{\sigma}(t) := \mathbf{R}^{\sigma}/|\mathbf{R}^{\sigma}|$ is the associated unit vector, and $\hat{\mathbf{\Omega}}^{\sigma} := \hat{\mathbf{V}}^{\sigma}/V$ defines the swimmer's

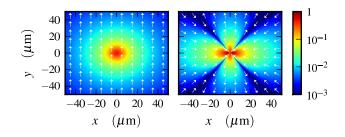


FIG. 1: Flow fields of the model swimmers considered in our analytical and numerical calculations. In both plots, the swimmer is oriented upwards and the flow is normalized by the swimming speed. The arrows indicate velocity direction and the colors represent magnitude. (Left) Co-oriented model with r^{-2} decay and (Right) stroke-averaged flow generated by a dipolar "pusher". Parameters are those of Fig. 2.

orientation and swimming direction. The parameter ϵ characterizes the swimmer length scale, κ is a dimensionless constant that relates the amplitude of the flow field to the swimmer speed, and λ regularizes the singularity of the flow field at small distances. The co-oriented model (4a), due to its minimal angular dependence, is useful for pinpointing how the tracer statistics depend on the distance scaling of the flow field. For n = 1, the scaling is equivalent to that of an "active" colloid or forced swimmer, whereas for $n \geq 2$ the scaling resembles that of various natural swimmers not subjected to an external force. In particular, the case n = 2 allows us to ascertain the effects of the angular dependence of the flow field structure on tracer diffusion, by comparing against the more realistic dipolar model (4b). The latter is commonly considered as a simple stroke-averaged description for natural microswimmers [26, 27]. As shown in Ref. [24], stroke-averaged models are able to capture the most important aspects of the tracer dynamics on time scales longer than the swimming stroke of a microorganism.

II. RESULTS

We are interested in computing experimentally accessible, statistical properties of the tracer particles, such as their velocity PDF, correlation functions, and position PDF. These quantities are obtained by averaging suitably defined functions with respect to the *N*-swimmer distribution $\Phi_N = \prod_{\sigma} \Phi_1(\Gamma_0^{\sigma})$. A detailed description of the averaging procedure and a number of exact analytical results are given in the Supplementary Material, below we shall restrict ourselves to discussing the main results and their implications.

We begin by considering the equal-time velocity PDF and velocity autocorrelation function at a fixed point in the fluid. Since we are primarily interested in the swimmer contributions, we will focus on the deterministic limit $D_0 = 0$ first. The additive effect of thermal Brownian motion will be taken into account later, when we discuss the position statistics of the tracer. Considering a suspension of N swimmers, confined by a spherical volume of radius Λ , the equal-time velocity PDF $\phi_{N,\Lambda}(\boldsymbol{v})$ and velocity autocorrelation function $C_{N,\Lambda}(t)$ of the flow field near the center of the container are formally defined by

$$\phi_{N,\Lambda}(\boldsymbol{v}) := \langle \delta(\boldsymbol{v} - \boldsymbol{u}_N(0, \boldsymbol{0})) \rangle, \tag{5a}$$

$$C_{N,\Lambda}(t) := \langle \boldsymbol{u}_N(t, \boldsymbol{0}) \boldsymbol{u}_N(0, \boldsymbol{0}) \rangle,$$
(5b)

where the average $\langle \cdot \rangle$ is taken with respect to the spatially uniform initial distribution of the swimmers. For the models (4), it is possible to determine $\phi_{N,\Lambda}$ and $C_{N,\Lambda}$ analytically.

A. Velocity PDF: Slow convergence of the central limit theorem for $n \ge 2$

To elucidate the origin of the unusual velocity statistics in an active suspension, let us consider the tracer velocity PDF when there is a single swimmer present, $\phi_{1,\Lambda}(\boldsymbol{v})$. The tail of this function reflects large tracer velocities generated by close encounters with the swimmer. It is instructive to start with the (unphysical) limit $\lambda = 0$, where the interaction diverges at short distances and there is no cutoff for large velocities. In this case, one readily finds from (5a) that asymptotically $\phi_{1,\Lambda}(0, \boldsymbol{v}) \propto |\boldsymbol{v}|^{-(3+3/n)}$. This means that the variance of the probability distribution is finite for n = 1, but infinite for $n \geq 2$. According to Eq. (2), the flow field due to N swimmers is the sum of N independent and identically distributed random variables. Hence, the central limit theorem predicts that, for $\lambda = 0$ and n = 1, the velocity distribution $\phi_{N,\Lambda}$ converges to a Gaussian in the large N limit, whereas for $\lambda = 0$ and $n \geq 2$ one expects non-Gaussian behavior due to the infinite variance of $\phi_{1,\Lambda}$.

For a real swimmer, the flow field is strongly increasing in the vicinity of the swimmer [21, 28], but remains finite due to lubrication effects and nonzero swimmer size. This corresponds in our model to a positive value of λ . For $\lambda > 0$, the variance of the one-swimmer PDF $\phi_{1,\Lambda}$ remains finite and, formally, the conditions for the central limit theorem are satisfied for all $n \geq 1$. However, for $n \geq 2$ the variance of $\phi_{1,\Lambda}$ remains very large and the convergence to a Gaussian limiting distribution is very slow. Our subsequent analysis demonstrates that the velocity PDF is more accurately described by a tempered Lévy-type distribution.

These statements are illustrated by Fig. 2, which shows velocity PDFs obtained numerically (symbols) and from analytical approximations (solid curves) for the co-oriented model with n = 1

(A) and n = 2 (B), and the dipolar model (C) at different swimmer volume fractions $\varphi := N(\epsilon/\Lambda)^3$. As evident from Fig. 2 A, for n = 1 the velocity PDF indeed converges rapidly to the Gaussian shape, in accordance with the central limit theorem. By contrast, for velocity fields decaying as r^{-n} with $n \ge 2$, the convergence is surprisingly slow and one observes strongly non-Gaussian features at small filling fractions φ . The arrows highlight this regime, which shows a power-law dependence of the velocity distribution on the magnitude of the velocity, a signature of a Lévy distribution.

The remarkably slow convergence to the Gaussian central limit theorem prediction can be understood quantitatively by considering the characteristic function

$$\chi_{\phi}(\boldsymbol{q}) := \int \mathrm{d}^{3} v \, \exp(-i\boldsymbol{q}\boldsymbol{v}) \, \phi(\boldsymbol{v}) \tag{6}$$

of the velocity PDF (5a). A detailed analytical calculation (see Supplementary Material) shows that the exact result for $\chi_{\phi}(\boldsymbol{q})$ can be approximated by

$$\tilde{\chi}_{\phi}(|\boldsymbol{q}|) = \exp\{-[(c |\boldsymbol{q}|^2 + \mu^2)^{\alpha/2} - \mu^{\alpha}]\}.$$
(7)

This expression, which reduces to a Gaussian for $\alpha = 2$, is of the tempered Lévy form, and gives rise to the following tracer velocity moments

$$\langle |\boldsymbol{v}|^2 \rangle = 3\alpha c \ \mu^{\alpha-2},$$
 (8a)

$$\langle |\boldsymbol{v}|^4 \rangle = 15\alpha c^2 \mu^{\alpha-4} \left[2 + \alpha \left(\mu^{\alpha} - 1 \right) \right].$$
(8b)

By studying asymptotic behavior in the small cutoff limit $\lambda \to 0$ one finds that, for velocity fields \boldsymbol{u} decaying as r^{-n} ,

$$n = 1 \quad \Rightarrow \quad \alpha = 2 , \qquad n \ge 2 \quad \Rightarrow \quad \alpha = 3/n.$$
 (9)

This result confirms that for colloidal-type interactions with n = 1 the velocity PDF is Gaussian, whereas for $n \ge 2$ deviations from Gaussianity occur in agreement with our numerical results of Fig. 2. In the limit $\mu = 0$, Eq. (7) describes the family of Lévy stable distributions. These distributions arise from a generalized central limit theorem [29] relevant to random variables having an infinite variance. Specifically for n = 2, one recovers the Holtsmark distribution that describes the statistics of the gravitational force acting on a star in a cluster [30] and of the velocity field created by point vortices in turbulent flows [31].

However, for realistic non-singular flow fields, corresponding to finite values of λ , we generally have $\mu > 0$. Specifically, by matching the exact velocity moments to those in Eq. (8), one finds that for the co-oriented model (4a) with n = 1

$$c = \frac{1}{2}N\left(\frac{\epsilon}{\Lambda}\right)^2 \ (\kappa V)^2 \ [1 + \ell + 2\ell\log(\ell)] \tag{10}$$

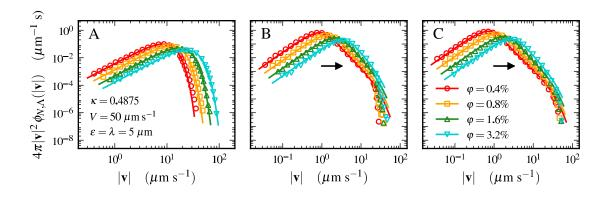


FIG. 2: Velocity PDF of a tracer particle in the flow generated by different concentrations of swimmers. The solid curves are based on approximation (7), using the exact second and fourth moments of the velocity PDFs, as shown in the Supplementary Material. (A) For the co-oriented model (4a) with long-range hydrodynamics n = 1, the velocity PDFs from simulations (symbols) converge rapidly to the Gaussian distribution predicted by the central limit theorem (solid curves), even at low volume fractions $\varphi \simeq 0.4\%$. (B) In contrast, for the co-oriented model with n = 2, the central limit theorem convergence is very slow and the velocity distribution exhibits strongly non-Gaussian features at volume fractions similar to those realized by recent experiments [6]. (C) The velocity PDF for the dipolar swimmer model looks very similar to that of our co-oriented model (B), which means the angular dependence does not play an important role for the velocity distribution. Simulation parameters are given in A, the sample size is 4×10^6 throughout.

at leading order in $\ell := \lambda / \Lambda$, whereas for n = 2

$$c = \frac{1}{3} \left(\frac{5\pi^4}{12}\right)^{1/3} (\kappa V)^2 \varphi^{4/3}, \tag{11a}$$

$$\mu = \left(\frac{10\pi}{3}\right)^{2/3} \left(\frac{\lambda}{\epsilon}\right)^2 \varphi^{2/3}.$$
 (11b)

For the dipolar model (4b), one obtains the same scaling of (c, μ) with (φ, λ) as in Eq. (11) but with a slightly different numerical prefactor, yielding in the small cutoff limit $\lambda \to 0$

$$\langle |\boldsymbol{v}|^2 \rangle = \frac{3\pi}{5} (\kappa V)^2 \varphi\left(\frac{\epsilon}{\lambda}\right),$$
 (12a)

$$\langle |\boldsymbol{v}|^4 \rangle = \frac{9\pi}{70} (\kappa V)^4 \varphi \left(\frac{\epsilon}{\lambda}\right)^5.$$
 (12b)

Note that Eq. (10) suggests for colloidal-type flow fields with $\boldsymbol{u} \propto r^{-1}$ the appropriate thermodynamic limit is given by $N, \Lambda \to \infty$ such that $N/\Lambda^2 = const.$, whereas we must fix $\varphi = const.$ if $\boldsymbol{u} \propto r^{-n}, n \geq 2$. Furthermore, Eqs. (11b) and (12a) imply that $\mu \to 0$ and $\langle |\boldsymbol{v}|^2 \rangle \to \infty$ for a vanishing regularization parameter $\lambda \to 0$. This illustrates that Lévy-type behavior becomes more prominent the more "singular" the velocity field in the vicinity of the swimmer. The solid curves in Fig. 2 are based on approximation (7), using the exact second and fourth moments of the velocity PDFs, as given in the Supplementary Material. For $\boldsymbol{u} \propto r^{-2}$, the Gaussian prediction of the central limit theorem becomes accurate only at large volume fractions ($\varphi \gtrsim 25\%$). In the dilute regime $\varphi \ll 1$, the bulk of the probability comes from a Lévy stable distribution before it crosses over to quasi-Gaussian decay, reflected by the (truncated) power-law tails in Fig. 2 B and C. We may thus conclude that the fluid velocity in a dilute swimmer suspension is a biophysical realization of truncated Lévy-type random variables [20].

B. Flow field autocorrelation

The similarity of Figs. 2 B and C suggests that the angular flow field structure is not important for the equal-time velocity distribution. By contrast, the velocity autocorrelation function $C_{N,\Lambda}(t)$ depends sensitively on the angular details, as illustrated in Fig. 3. For both our co-oriented model (4a) with n = 1, 2 and the dipolar model (4b), the function $C_{N,\Lambda}(t)$ can be determined analytically (see Supplementary Material). From the exact results, one finds that for n = 2 in the thermodynamic limit at long times $t \gg \tau_{\epsilon} := \epsilon/V$

$$C_{N,\Lambda}(t) \simeq \frac{3\pi^2}{4} \varphi \left(\kappa V\right)^2 \left(\frac{\tau_{\epsilon}}{t}\right).$$
(13)

For comparison, the velocity autocorrelation function for dipolar swimmers can be approximated by

$$C_{N,\Lambda}(t) \simeq \varphi \ (\kappa V)^2 \left(\frac{\epsilon}{\Lambda}\right) \frac{12}{5} \begin{cases} -1 + \frac{1}{\ell_*} + \frac{3s^2}{7} - \frac{3s^2}{7\ell_*^3}, & \ell_* \ge s, \\ -1 - \frac{3\ell_*^4}{7s^5} + \frac{\ell_*^2}{s^3} + \frac{3s^2}{7}, & \ell_* < s, \end{cases}$$
(14a)

where $\ell_* := 4\ell/\pi$ and $s := tV/\Lambda < 1$. The approximation (14a), shown as the dotted line in Fig. 3, becomes exact at long times. In the thermodynamic limit, it reduces to

$$C_{N,\Lambda}(t) \simeq \varphi \,(\kappa V)^2 \left(\frac{\epsilon}{\lambda}\right) \frac{3\pi}{5} \begin{cases} 1 - \frac{3t^2}{7\tau_\lambda^2}, & t \le \tau_\lambda, \\ \frac{\tau_\lambda^3}{t^3} - \frac{3\tau_\lambda^5}{7t^5}, & t > \tau_\lambda, \end{cases}$$
(14b)

where $\tau_{\lambda} := 4\lambda/(\pi V)$. Note that Eq. (14b) predicts an asymptotic t^{-3} decay, which is considerably faster than the t^{-1} decay for the co-oriented model, cf. Eq. (13). This is due to the different angular structure of their respective flow fields. The excellent agreement between simulation data and the exact analytic curves (solid) in Fig. 3 also confirms the validity of our simulation scheme (see Numerical Methods in Supplementary Material).

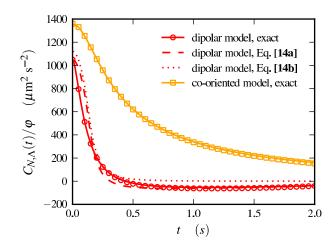


FIG. 3: Due to the different flow topologies, the velocity autocorrelation function for dipolar swimmers (4b) decays faster than that for the co-oriented model (4a) with n = 2. Solid curves indicate the exact analytic solution and symbols correspond to simulation data. Dotted and dashed curves illustrate respectively the long time approximation and its behavior in the thermodynamic limit. Parameters are those of Fig. 2.

C. Mean square displacement

Having discussed the velocity statistics, we next analyze the tracer displacements. To that end, we will focus on the practically more relevant dipolar swimmer case, and include the effects of thermal Brownian motion (so $D_0 > 0$). A first quantifier, that can be directly measured in experiments, is the mean square displacement $\langle \Delta[\boldsymbol{x}(t)]^2 \rangle \simeq \langle \Delta[\boldsymbol{x}(t)]^2 \rangle_N + 6D_0t$. Assuming spatial homogeneity and spatially decaying correlations, the velocity autocorrelation function can be used to obtain an upper bound for the swimmer contribution

$$\langle \Delta[\boldsymbol{x}(t)]^2 \rangle_N = \int_0^t \mathrm{d}\tau' \int_0^t \mathrm{d}\tau \, \langle \boldsymbol{u}_N(\tau', \boldsymbol{x}(\tau')) \boldsymbol{u}_N(\tau, \boldsymbol{x}(\tau)) \rangle$$

$$\leq \int_0^t \mathrm{d}\tau' \int_0^t \mathrm{d}\tau \, \langle \boldsymbol{u}_N(\tau', \boldsymbol{0}) \boldsymbol{u}_N(\tau, \boldsymbol{0}) \rangle.$$
 (15)

Inserting the approximate result (14b), we find

$$\langle \Delta[\boldsymbol{x}(t)]^2 \rangle_N \le 6\,\varphi\,\kappa^2 V\epsilon\,t \begin{cases} \frac{2t}{5\tau_\lambda} - \frac{t^3}{35\tau_\lambda^3}, & t < \tau_\lambda, \\ 1 - \frac{\tau_\lambda}{t} + \frac{2\tau_\lambda^2}{5t^2} - \frac{\tau_\lambda^4}{35t^4}, & t \ge \tau_\lambda. \end{cases}$$
(16)

Equation (16) implies that tracer diffusion due to the presence of dipolar swimmers is ballistic at short times $t \ll \tau_{\lambda}$ and normal at large times $t \gg \tau_{\lambda}$ (see Fig. 4). Qualitatively, the predicted linear growth $\langle \Delta[\boldsymbol{x}(t)]^2 \rangle \propto t$ agrees with the experimental results of Leptos et al. [6]. Generally, the asymptotic diffusion constant will be of the form $D \simeq D_0 + \nu \varphi \kappa^2 V \epsilon$, where ν is a numerical prefactor of order unity that encodes spatial correlations neglected in Eq. (15).

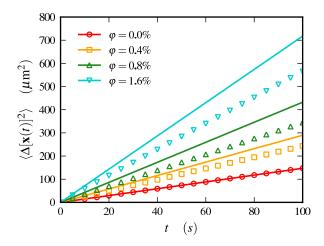


FIG. 4: Mean square displacement at different volume fractions. Solid lines are analytic upper bounds, $6(D_0 + \varphi \kappa^2 V \epsilon)t \ge \langle \Delta[\mathbf{x}(t)]^2 \rangle$, and symbols display the ensemble average from simulations. Parameters are those of Fig. 2.

D. Evolution of the position PDF

The spatial motion of a passive tracer in a fluctuating flow $\boldsymbol{u}(t, \boldsymbol{r})$ is described by the position PDF $P(t, \boldsymbol{r}) = \langle \delta(\boldsymbol{r} - \boldsymbol{x}(t)) \rangle$. For Gaussian fields, uniquely defined by the two-point correlation function $\langle u_i(t, \boldsymbol{r})u_j(t', \boldsymbol{r}') \rangle$, it is possible to characterize $P(t, \boldsymbol{r})$ analytically for some classes of trajectories $\boldsymbol{x}(t)$ [32]. However, our analysis above indicates that the statistics in an active suspension are neither δ -correlated nor Gaussian, exhibiting features of Lévy processes.

Generally, the hierarchy of correlations in Lévy random fields is poorly understood [33]. It is therefore unclear how to adapt successful models of random advection by a Gaussian field [34] or, more generally, extend the understanding of colored Gaussian noise [32] to colored Lévy processes. These theoretical challenges make it very difficult, if not impossible, to construct an effective diffusion model that bridges the dynamics of $P(t, \mathbf{r})$ on all of the time scales. Partial theoretical insight can be gained, however, by considering the asymptotic short and long time behavior.

At short times $t \ll \tau_{\lambda}$, the position PDF combines ballistic transport from constant swimmer advection and diffusive spreading from thermal Brownian effects. For experimentally-relevant parameters [6], normal diffusion is much stronger than the advection and, at these times, the dynamics of $P(t, \mathbf{r})$ are captured by the normal diffusion equation. If Brownian motion is neglected, we have $P(t, \mathbf{r}) = t^{-3}\phi_{N,\Lambda}(\mathbf{r}/t)$ with $\phi_{N,\Lambda}(\mathbf{v})$ as the tempered Lévy velocity PDF. The resulting "ballistic" Lévy distribution is in good agreement with simulation data for $D_0 = 0$ at short times, see inset of Fig. 5 A. For long times $t \gg \tau_{\lambda}$, after the correlations of the velocity field have vanished (typically after several seconds), we may interpret a tracer diffusing in an active suspension as a realization of an uncorrelated tempered Lévy process. Effectively, this corresponds to replacing $\boldsymbol{u}_N(t, \boldsymbol{r})$ from Eq. (1) with a δ -correlated but non-Gaussian random function $\boldsymbol{\zeta}(t)$. To characterize the statistical properties of the swimmer-induced noise $\boldsymbol{\zeta}(t)$, we need to specify its characteristic functional $\mathcal{F}[t; \boldsymbol{k}(s)]$ [35]. Our earlier findings, that the asymptotic mean square displacement grows linearly in time and that the velocity field amplitudes follow a tempered Lévy stable distribution, suggest the functional form

$$\mathcal{F}[t;\boldsymbol{k}(s)] = \exp\left\{D_{\alpha}K^{\alpha}t - D_{\alpha}\int_{0}^{t} \mathrm{d}s\left[K^{2} + |\boldsymbol{k}(s)|^{2}\right]^{\alpha/2}\right\}.$$
(17)

Here, D_{α} is an anomalous diffusion coefficient of dimensions $m^{\alpha}s^{-1}$ and the regularization parameter K has dimensions m^{-1} . For $\alpha = 2$, $\zeta(t)$ reduces to Gaussian white noise. Using an approach similar to that of Ref. [36], the Fokker-Planck equation corresponding to Eq. (17) is found to be

$$\frac{\partial}{\partial t}P = \left\{ D_{\alpha} \left[K^{\alpha} - (K^2 - \nabla^2)^{\alpha/2} \right] + D_0 \nabla^2 \right\} P, \tag{18}$$

where we also included the contribution from normal diffusion. In Fourier space, the solution of Eq. (18) reads

$$\hat{P}(t, \mathbf{k}) = e^{D_{\alpha} \left[K^{\alpha} - (K^2 + |\mathbf{k}|^2)^{\alpha/2} \right] t - D_0 |\mathbf{k}|^2 t}.$$
(19)

Eq. (19) provides a good fit to the long time simulation data in Figs. 5 C and 6, especially in the asymptotic regime. It is worth emphasizing that, although the motion of the tracers at long times is non-Gaussian and described by a fractional diffusion equation, the asymptotic mean square displacement exhibits normal growth, $\langle \Delta [\boldsymbol{x}(t)]^2 \rangle \propto t$.

On intermediate time scales, when the velocity autocorrelations are already decaying, but still non-neglible due to their t^{-3} scaling (see Fig. 3), the transient behavior of the position PDF can interpreted as a superposition of two distinct components: i) Quasi-ballistic tracer displacements, which are remnants of the short time dynamics and may dominate the tails of the tracer position distribution, and ii) fractional diffusive behavior due to the onset of tracer scattering by multiple swimmers. A quantitative comparison suggests that the measurements of tracer diffusion in *Chlamydomonas* suspensions by Leptos *et al.* [6], who focused on the range $t \leq 2$ s, are exploring this intermediate regime.

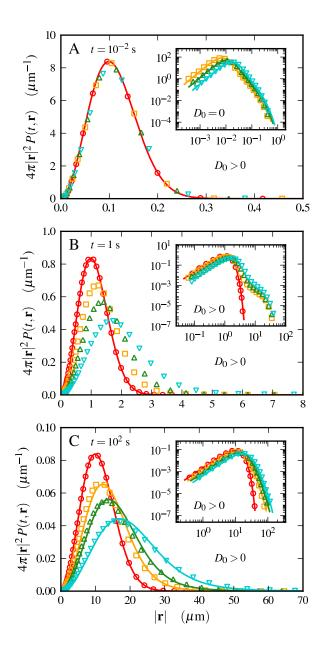


FIG. 5: Radial position PDF of a tracer in a dilute suspension of dipolar swimmers at various times. Solid curves represent analytic forms of $P(t, \mathbf{r})$ and symbols illustrate histograms determined from simulations. Insets B and C show the same quantities on a log-log scale. Volume fractions and symbols are those of Fig. 4. Parameters are those of Fig. 2 with $D_0 = 0.245 \ \mu \text{m}^2 \text{ s}^{-1}$. (A) Short time regime. At these times, Brownian motion effectively dominates constant advection for our choice of parameters. In the limit of no thermal noise (inset), the position PDF is the tempered Lévy velocity PDF $\phi_{N,\Lambda}(\mathbf{v})$ after a rescaling with t. (B) Transient behavior. This period corresponds to an intermediate decay of the velocity autocorrelation. (C) Asymptotic long time regime. Eventually, random advection from many low Reynolds number swimmers becomes equivalent to a tempered Lévy flight. The solution to the fractional diffusion equation (18) is matched against simulations by fitting its coefficients D_{α} and K, see also Fig. 6.

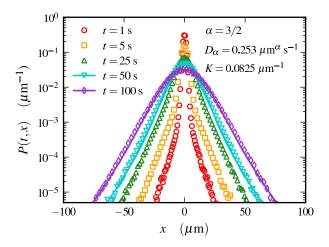


FIG. 6: Time evolution of the marginal position PDF at a volume fraction $\varphi = 1.6\%$. Solid curves represent Eq. (19) with fitted coefficients (shown only at long times) and symbols illustrate histograms determined from simulations. Parameters are those of Fig. 2 with $D_0 = 0.245 \ \mu m^2 s^{-1}$. At intermediate times $t \simeq 1$ s, our data resemble the measurements from Ref. [6].

III. CONCLUSIONS

Understanding the mixing and swimming strategies of algae and bacteria is essential for deciphering the driving factors behind evolution from unicellular to multicellular life [11]. Recent experiments on tracer diffusion in dilute suspensions of unicellular biflagellate *Chlamydomonas reinhardtii* algae [6] have shown that microorganisms are able to significantly alter the flow statistics of the surrounding fluid, which may result in anomalous (non-Gaussian) diffusive transport of nutrients throughout the flow.

Here, we have developed a systematic theoretical description of anomalous tracer diffusion in dilute, active suspension. We demonstrated analytically and by means of GPU-based simulations that, depending on the distance scaling of microflows, qualitatively different flow field statistics can be expected. For colloidal-type flow fields that scale as r^{-1} (due to the presence of an external force), the local velocity fluctuations in the fluid are predominantly Gaussian even at very small volume filling fraction, as expected from the classical central limit theorem. By contrast, flow fields that rise as r^{-2} or faster in the vicinity of the swimmer will exhibit Lévy signatures. Very recent measurements by Rushkin *et al.* [37] appear to confirm this prediction. When the statistics are non-Gaussian, our results show that the asymptotic convergence properties of velocity fluctuations in active swimmer suspensions are well-approximated by truncated Lévy random variables [20].

With regard to experimental measurements, it is important to note that the tracer velocity is a

well-defined observable only if thermal Brownian is negligible (corresponding to the limit $D_0 = 0$). Otherwise, the associated displacements over a time-interval Δt contain a component that scales as $\sqrt{\Delta t}$. This fact must be taken into account, when one attempts to reconstruct velocity distributions from discretized trajectories: If thermal Brownian motion is a relevant contribution in the tracer dynamics, the measured distributions will vary depending on the choice of the discretization interval.

Our analysis further illustrates that, for homogeneous suspensions, the angular shape of the swimmer flow field is not important for the local velocity distribution, which is dominated by the radial flow structure. By contrast, the temporal decay of the velocity correlations sensitively depends on the angular topology of the individual swimmer flow fields. Specifically, our analytic calculations predicts that velocity autocorrelations in a dipolar swimmer suspension vanish algebraically as t^{-3} . This prediction could in principle be tested experimentally by monitoring the flow field at a fixed point in the fluid, using a setup similar to that in Ref. [37].

Finally, we propose that the asymptotic tracer dynamics can be approximated by a fractional diffusion equation with linearly growing asymptotic mean square displacement. It would be interesting to learn whether the fractional evolution of the tracer position distributions at long times can be confirmed experimentally. This, however, will require observational time spans that go substantially beyond those considered in Ref. [6].

In conclusion, the correct and complete interpretation of experimental data requires an extension of Brownian motion beyond the currently existing approaches [18, 19, 32]. Although many challenging questions remain – in particular, regarding the consistent formulation of a generalized diffusion theory that combines Lévy-type fluctuations with time correlations – we hope that the present work provides a first step towards a better understanding of present and future experiments.

- [3] Perrin, J. (1909) Mouvement Brownien et réalité moléculaire. Ann. Chim. Phys. 18, 5–114.
- [4] Sutherland, W. (1905) A dynamical theory of diffusion for non-electrolytes and the molecular mass of albumin. *Philos. Mag* 9, 781–785.
- [5] Einstein, A. (1905) Uber die von der molekularkinetischen Theorie der Wärme geforderten Bewegung von in ruhenden Flüssigkeiten suspendierten Teilchen. Annalen der Physik und Chemie 17, 549–560.

^[1] Hänggi, P & Marchesoni, F. (2005) 100 Years of Brownian Motion. Chaos 15, 026101.

 ^[2] Ingen-Housz, J. (1784) in Vermischte Schriften physisch-medicinischen Inhalts, ed. Molitor, N. C. (Christian Friderich Wappler, Wien).

- [6] Leptos, K. C, Guasto, J. S, Gollub, J. P, Pesci, A. I, & Goldstein, R. E. (2009) Dynamics of enhanced tracer diffusion in suspensions of swimming eukaryotic microorganisms. *Phys. Rev. Lett.* 103, 198103.
- [7] Purcell, E. M. (1977) Life at low Reynolds number. Am. J. Phys. 45, 3–11.
- [8] Han, Y, Alsayed, A. M, Nobili, M, Zhang, J, Lubensky, T. C, & Yodh, A. G. (2006) Brownian motion of an ellipsoid. *Science* **314**, 626–630.
- [9] Li, T, Kheifets, S, Medellin, D, & Raizen, M. G. (2010) Measurement of the instantaneous velocity of a Brownian particle. *Science* **328**, 1673–1675.
- [10] Polin, M, Tuval, I, Drescher, K, Gollub, J. P, & Goldstein, R. E. (2009) Chlamydomonas swims with two "gears" in a eukaryotic version of run-and-tumble motion. *Science* **325**, 487–490.
- [11] Drescher, K, Goldstein, R. E, & Tuval, I. (2010) Fidelity of adaptive phototaxis. *Proc. Nat. Acad. Sci.* 107, 11171–11176.
- [12] Sokolov, A, Apodacac, M. M, Grzybowskic, B. A, & Aranson, I. S. (2009) Swimming bacteria power microscopic gears. Proc. Nat. Acad. Sci. 107, 969–974.
- [13] Leonardo, R. D, Angelani, L, Dell'Arciprete, D, Ruocco, G, Iebba, V, Schippa, S, Conte, M. P, Mecarini, F, Angelis, F. D, & Fabrizio, E. D. (2010) Bacterial ratchet motors. *Proc. Nat. Acad. Sci.* 107, 9541– 9545.
- [14] Wu, X.-L & Libchaber, A. (2000) Particle diffusion in a quasi-two-dimensional bacterial bath. Phys. Rev. Lett. 84, 3017.
- [15] Chen, D. T. N, Lau, A. W. C, Hough, L. A, Islam, M. F, Goulian, M, Lubensky, T. C, & Yodh, A. G. (2007) Fluctuations and rheology in active bacterial suspensions. *Phys. Rev. Lett.* **99**, 148302.
- [16] Hernandez-Ortiz, J. P. Stoltz, C. G. & Graham, M. D. (2005) Transport and collective dynamics in suspensions of confined swimming particles. *Phys. Rev. Lett.* **95**, 204501.
- [17] Underhill, P. T, Hernandez-Ortiz, J. P, & Graham, M. D. (2008) Diffusion and spatial correlations in suspensions of swimming particles. *Phys. Rev. Lett.* **100**, 248101.
- [18] Metzler, R & Klafter, J. (2000) The random walk's guide to anomalous diffusion: A fractional dynamics approach. *Phys. Rep.* 339, 1–77.
- [19] Metzler, R & Klafter, J. (2004) The restaurant at the end of the random walk: Recent developments in fractional dynamics descriptions of anomalous dynamical processes. J. Phys. A. 37, R161–R208.
- [20] Mantegna, R. N & Stanley, H. E. (1994) Stochastic process with ultraslow convergence to a Gaussian: The truncated Lévy flight. *Phys. Rev. Lett.* **73**, 2947–2949.
- [21] Drescher, K, Goldstein, R. E, Michel, N, Polin, M, & Tuval, I. (2010) Direct measurement of the flow field around swimming microorganisms. *Phys. Rev. Lett.* to appear.
- [22] Lauga, E & Powers, T. R. (2009) The hydrodynamics of swimming microorganisms. *Rep. Prog. Phys.* 72, 1–36.
- [23] Anderson, J. L. (1989) Colloid transport by interfacial forces. Ann. Rev. Fluid Mech. 21, 61–99.
- [24] Dunkel, J, Putz, V. B, Zaid, I. M, & Yeomans, J. M. (2010) Swimmer-tracer scattering at low Reynolds number. Soft Matter 6, 4268–4276.

- [25] Pedley, T. J & Kessler, J. O. (1990) A new continuum model for suspensions of gyrotactic microorganisms. J. Fluid Mech. 212, 155–182.
- [26] Baskaran, A & Marchetti, M. C. (2009) Statistical mechanics and hydrodynamics of bacterial suspensions. Proc. Nat. Acad. Sci. 106, 15567–15572.
- [27] Simha, R. A & Ramaswamy, S. (2002) Hydrodynamic fluctuations and instabilities in ordered suspensions of self-propelled particles. *Phys. Rev. Lett.* 89, 058101.
- [28] Guasto, J. S, Johnson, K. A, & Gollub, J. P. (2010) Oscillatory flows induced by microorganisms swimming in two-dimensions. arXiv:1008.2535.
- [29] Gnedenko, B. V & Kolmogorov, A. N. (1954) Limit Distributions for Sums of Independent Random Variables. (Addison-Wesley, Cambridge, MA).
- [30] Chandrasekhar, S. (1943) Stochastic problems in physics and astronomy. Rev. Mod. Phys. 15, 1–89.
- [31] Takayasu, H. (1984) Stable distribution and Lévy process in fractal turbulence. Prog. Theor. Phys. 72, 471–479.
- [32] Hänggi, P & Jung, P. (1995) Colored Noise in Dynamical Systems. Adv. Chem. Phys. 89, 239–326.
- [33] Samorodnitsky, G & Taqqu, M. S. (1994) Stable Non-Gaussian Random Processes: Stochastic Models with Infinite Variance. (Chapman & Hall, New York, NY).
- [34] Shraiman, B. I & Siggia, E. D. (1994) Lagrangian path-integrals and fluctuations in random flow. *Phys. Rev. E* 49, 2912–2927.
- [35] Touchette, H & Cohen, E. G. D. (2009) Anomalous fluctuation properties. Phys. Rev. E 80, 011114.
- [36] Budini, A. A & Cáceres, M. (2004) Functional characterization of generalized Langevin equations. J. Phys. A: Math. Gen. 37, 5959–5981.
- [37] Rushkin, I, Kantsler, V, & Goldstein, R. E. (2010) Fluid velocity fluctuations in a suspension of swimming protists. arXiv:1008.2770.

Supplementary material

Irwin M. Zaid,^{*} Jörn Dunkel,[†] and Julia M. Yeomans[‡]

Rudolf Peierls Centre for Theoretical Physics, University of Oxford,

1 Keble Road, Oxford OX1 3NP, United Kingdom

(Dated: November 9, 2018)

These supplementary notes summarize analytical calculations for the local velocity distributions, the velocity autocorrelation functions and the mean square displacement of tracer particles in dilute suspensions of active swimmers. Section I introduces the model and briefly summarizes a few well-known facts on characteristic functions required for the subsequent parts. Section II discusses details and steps that are essential for the derivation of analytical results for the velocity statistics. To illustrate the general procedure, we will consider a simplified swimmer model that is helpful for understanding how the distance scaling of effective swimmer flow fields is reflected in the velocity statistics of tracers. Section III provides an analogous analysis for a more realistic (regularized) dipolar swimmer model. Section IV summarizes details of the numerical simulations.

I. SUMMARY OF MODEL ASSUMPTIONS

A. Tracer dynamics

We consider the 3D motion $\mathbf{x}(t) = (x_i(t))$ of a passive tracer particle in a fluid that contains $\sigma = 1, \ldots, N$ active particles (such as algae or bacteria), which are described by phase space coordinates $\Gamma := \{\Gamma^{\sigma}\} = \{(\mathbf{X}^{\sigma}(t), \dot{\mathbf{X}}^{\sigma}(t))\}$. We assume that, in good approximation, the tracer particle does not affect the swimmers, so that $\Gamma(t)$ is approximately independent of $\mathbf{x}(t)$. Neglecting Brownian motion effects (corresponding to $D_0 = 0$ in Eq. [1] of the main text), the tracer motion can be described by the overdamped equation (low Reynolds number or Stokes regime)

$$\dot{\boldsymbol{x}}(t) = \boldsymbol{u}_N(t, \boldsymbol{x}), \qquad \boldsymbol{u}_N(t, \boldsymbol{x}) = \sum_{\sigma=1}^N \boldsymbol{u}(\boldsymbol{x} | \Gamma^{\sigma}(t)).$$
(1)

Here, \boldsymbol{u}_N denotes the velocity field generated by N swimmers and $\boldsymbol{u}(\boldsymbol{x}|\Gamma^{\sigma})$ the contribution of an individual swimmer σ to the fluid flow at position \boldsymbol{x} . In Sections II and III below, we shall study two different models for $\boldsymbol{u}(\boldsymbol{x}|\Gamma^{\sigma})$.

B. Swimmer dynamics and statistics

We restrict our considerations to the dilute limit of small swimmer concentrations. In this case, we may assume that the swimmers move approximately on straight lines at constant velocity $\dot{\boldsymbol{X}}^{\sigma}(t) \equiv \boldsymbol{V}_{0}^{\sigma}$. Then, $\Gamma^{\sigma}(t)$ is uniquely determined by its initial condition $\Gamma_{0}^{\sigma} := \Gamma^{\sigma}(0) = (\boldsymbol{X}_{0}^{\sigma}, \boldsymbol{V}_{0}^{\sigma})$, and we have

$$\boldsymbol{X}^{\sigma}(t) = \boldsymbol{X}_{0}^{\sigma} + t \boldsymbol{V}_{0}^{\sigma}.$$
(2)

Throughout, it is assumed that the swimmer speed is roughly the same and equal to V and that, initially, the swimmers are uniformly distributed in a large spherical container (radius Λ), i.e., the initial conditions $\Gamma_0^{\sigma} = (\mathbf{X}_0^{\sigma}, \mathbf{V}_0^{\sigma})$ are i.i.d. random variables with joint probability density function (PDF)

$$\Phi_N(\Gamma_0) = \prod_{\sigma=1}^N \Phi_1(\Gamma_0^{\sigma}) , \qquad \Phi_1(\Gamma_0^{\sigma}) = \frac{\mathfrak{I}(\boldsymbol{X}_0^{\sigma}|\mathbb{V})}{(4\pi/3)\Lambda^3} \, \frac{\delta(|\boldsymbol{V}_0^{\sigma}| - V)}{4\pi V^2}, \tag{3}$$

^{*}Electronic address: irwin.zaid@physics.ox.ac.uk

[†]Electronic address: jorn.dunkel@physics.ox.ac.uk

[‡]Electronic address: j.yeomans1@physics.ox.ac.uk

where $\mathcal{I}(\boldsymbol{y}|\mathbb{V})$ is the indicator function of the spherical container volume $\mathbb{V} = \{\boldsymbol{x} : |\boldsymbol{x}| \leq \Lambda\},\$

$$\mathfrak{I}(\boldsymbol{y}|\mathbb{V}) := \begin{cases} 1, & \boldsymbol{y} \in \mathbb{V}, \\ 0, & \boldsymbol{y} \notin \mathbb{V}. \end{cases}$$
(4)

We are interested the velocity distribution at the center of the volume, formally defined by

$$\phi_{N,\Lambda}(\boldsymbol{v}) := \langle \delta(\boldsymbol{v} - \boldsymbol{u}_N(0, \boldsymbol{0})) \rangle, \tag{5a}$$

and, moreover, in the flow field autocorrelation function at a fixed point in the fluid far from the boundaries,

$$C_{N,\Lambda}(t,) := \langle \boldsymbol{u}_N(t, \boldsymbol{0}) \boldsymbol{u}_N(0, \boldsymbol{0}) \rangle, \tag{5b}$$

where $\langle \cdot \rangle$ indicates an average with respect to the initial swimmer distribution (3). Generally, we are interested in evaluating these quantities in some suitably defined thermodynamic limit $N, \Lambda \to \infty$.

C. Characteristic function

Consider the characteristic function χ_{ϕ} of some velocity PDF $\phi(\boldsymbol{v})$, defined by

$$\chi_{\phi}(\boldsymbol{q}) := \int \mathrm{d}^{d} v \, \exp(-i\boldsymbol{q}\boldsymbol{v}) \, \phi(\boldsymbol{v}). \tag{6}$$

Then, by inverse Fourier transformation, we have

$$\phi(\boldsymbol{v}) = \frac{1}{(2\pi)^d} \int \mathrm{d}^d q \, \exp(i\boldsymbol{q}\boldsymbol{v}) \, \chi_\phi(\boldsymbol{q}). \tag{7}$$

Given $\chi_{\phi}(\boldsymbol{q})$, the second and fourth velocity moment can be obtained by differentiation

$$\langle |\boldsymbol{v}|^2 \rangle_{\phi} = - \bigtriangleup_{\boldsymbol{q}} \chi_{\phi}(\boldsymbol{0}) , \qquad \langle |\boldsymbol{v}|^4 \rangle_{\phi} = \bigtriangleup_{\boldsymbol{q}}^2 \chi_{\phi}(\boldsymbol{0}).$$
(8)

In particular, for 3D spherically symmetric velocity PDF $\phi(\boldsymbol{v}) = \tilde{\phi}(v)$ with $v = |\boldsymbol{v}|$, we have $\chi_{\phi}(\boldsymbol{q}) = \tilde{\chi}_{\phi}(q)$, where $q = |\boldsymbol{q}|$. In this case, the differential operators simplify to

$$\Delta_{\boldsymbol{q}} = \left(\partial_q^2 + \frac{2}{q}\partial_q\right) , \qquad \Delta_{\boldsymbol{q}}^2 = \left(\partial_q^2 + \frac{2}{q}\partial_q\right)^2 = \partial_q^4 + \frac{4}{q}\partial_q^3. \tag{9a}$$

Below, we shall show that the velocity PDF of a tracer in the presence of active swimmers can be approximated by a tempered Lévy stable distribution with characteristic function

$$\tilde{\chi}_{\phi}(q) = \exp\{-[(c \ q^2 + \mu^2)^{\alpha/2} - \mu^{\alpha}]\},\tag{10}$$

which yields for the second and fourth velocity moment

$$\langle |\boldsymbol{v}|^2 \rangle = 3\alpha c \,\mu^{\alpha-2},\tag{11a}$$

$$\langle |\mathbf{v}|^4 \rangle = 15\alpha c^2 \mu^{\alpha-4} [2 + \alpha (\mu^{\alpha} - 1)].$$
 (11b)

The tempered Lévy distribution in Eq. (10) reduces to either the Gaussian prediction from the central limit theorem as μ becomes large (many swimmers) or the Lévy stable distribution from the generalized central limit theorem [1] as $\mu \to 0$ (unregularized swimmers).

II. FIRST EXAMPLE: REGULARIZED CO-ORIENTED MODEL

We first consider the model interaction

$$\boldsymbol{u}(\boldsymbol{x}|\Gamma_0^{\sigma}) = (\kappa \boldsymbol{V}_0^{\sigma}) \; \frac{\epsilon^n}{|\boldsymbol{r}^{\sigma}(t)|^n + \lambda^n},\tag{12a}$$

where ϵ can be interpreted as the swimmer radius, $0 < \kappa < 1$ is a dimensionless coupling constant, λ a regularization parameter, V_0^{σ} the swimmer velocity (assumed to be constant), and

$$\boldsymbol{r}^{\sigma}(t) := \boldsymbol{X}^{\sigma}(t) - \boldsymbol{x},\tag{12b}$$

is the vector connecting the swimmer position at time t, $\mathbf{X}^{\sigma}(t) = \mathbf{X}_{0}^{\sigma} + t\mathbf{V}_{0}^{\sigma}$, with the space point \mathbf{x} .

A. Velocity PDF of the tracer particle

Inserting the Fourier representation of the δ -function, we can rewrite (5a) as

$$\phi_{N,\Lambda}(\boldsymbol{v}) := \frac{1}{(2\pi)^3} \int d^3q \int d\Gamma_0 \,\Phi_N(\Gamma_0) \,\exp\left\{i\boldsymbol{q}\left[\boldsymbol{v} - \sum_{\rho} \boldsymbol{u}(\boldsymbol{0}|\Gamma_0^{\rho})\right]\right\}.$$
(13)

Using spherical variables, $\mathbf{X}_0^{\sigma} = R\mathbf{\Omega}$ and $\mathbf{V}_0^{\sigma} = V\hat{\mathbf{\Omega}}$ for both the initial swimmer positions and velocities, we find

$$\phi_{N,\Lambda}(\boldsymbol{v}) = \left[\frac{(4\pi/3)^{-1}}{\Lambda^3}\right]^N \frac{1}{(2\pi)^3} \int \mathrm{d}^3 q \exp(i\boldsymbol{q}\boldsymbol{v}) \left[\int_0^\Lambda \mathrm{d}R \ R^2 \int \mathrm{d}^2\hat{\Omega} \ \exp\left(-i \ \kappa V \frac{\epsilon^n}{R^n + \lambda^n} \boldsymbol{q}\hat{\Omega}\right)\right]^N. \tag{14}$$

Introducing a rescaled radial position variable $y = R/\Lambda$, and performing the angular integral over $d^2\hat{\Omega}$, we obtain

$$\phi_{N,\Lambda}(\boldsymbol{v}) = \frac{1}{(2\pi)^3} \int \mathrm{d}^3 q \exp(i\boldsymbol{q}\boldsymbol{v}) \ K_n^N(\boldsymbol{q}),\tag{15a}$$

where

$$K_{n}^{N}(\boldsymbol{q}) = \left[3\int_{0}^{1} \mathrm{d}y \ y^{2} \ \frac{\sin\left[A_{n}(y)|\boldsymbol{q}|\right]}{A_{n}(y)|\boldsymbol{q}|}\right]^{N}$$
(15b)

is the characteristic function of $\phi_{N,\Lambda}$ with

$$A_n(y) := \frac{(\epsilon/\Lambda)^n}{y^n + (\lambda/\Lambda)^n} \kappa V.$$
(15c)

It is useful to rewrite ${\cal K}_n^N$ in the equivalent form

$$K_n^N(\boldsymbol{q}) = \left[3\int_0^1 \mathrm{d}\xi \int_0^1 \mathrm{d}y \ y^2 \ \cos(A_n |\boldsymbol{q}| \ \xi)\right]^N =: [K_n(q)]^N, \tag{16}$$

where $K_n(q)$ is the characteristic function for the one-swimmer case.

1. Exact second and fourth velocity moments

We note that, for $m \in \mathbb{N}$,

$$K_n(0) = 1, (17a)$$

$$\partial_q^{2m} K_n(0) = (-1)^m \frac{3}{2m+1} \int_0^1 \mathrm{d}y \ y^2 \ A^{2m}, \tag{17b}$$

$$\partial_q^{(2m-1)} K_n(0) = 0,$$
 (17c)

$$\lim_{q \to 0} \frac{1}{q} \partial_q^{(2m-1)} K_n(q) = (-1)^m \frac{3}{2m+1} \int_0^1 \mathrm{d}y \ y^2 \ A^{2m} = \partial_q^{2m} K_n(0).$$
(17d)

From these expressions, one finds

$$\partial_q K_n^N(\mathbf{0}) = 0, \tag{18a}$$

$$\partial_q^2 K_n^N(\mathbf{0}) = N[\partial_q^2 K_n(0)], \tag{18b}$$

$$\partial_q^3 K_n^N(\mathbf{0}) = 0, \tag{18c}$$

$$\partial_q^4 K_n^N(\mathbf{0}) = 3(N-1)N[\partial_q^2 K_n(0)]^2 + N[\partial_q^4 K_n(0)], \qquad (18d)$$

and, therefore,

$$\Delta K_n^N(0) = 3N[\partial_q^2 K_n(0)], \tag{19a}$$

$$\Delta^2 K_n^N(0) = 15N(N-1)[\partial_q^2 K_n(0)]^2 + 5N\partial_q^4 K_n(0).$$
(19b)

Equations (19) hold for any spherically symmetric distribution in 3D.

From the above expressions, one finds the following exact formulas for the velocity moments in this model:

$$\langle |\boldsymbol{v}|^2 \rangle_{\phi} = 3N \int_0^1 \mathrm{d}y \ y^2 \left[A_n(y) \right]^2,$$
(20a)

$$\langle |\boldsymbol{v}|^{4} \rangle_{\phi} = \frac{5(N-1)}{3N} \left[\langle |\boldsymbol{v}|^{2} \rangle_{\phi} \right]^{2} + 3N \int_{0}^{1} \mathrm{d}y \ y^{2} \left[A_{n}(y) \right]^{4}, \tag{20b}$$

where, using the abbreviation $\ell := \lambda / \Lambda$,

$$\int_{0}^{1} dy \ y^{2} \left[A_{n}(y)\right]^{2} = \frac{(\kappa V)^{2}}{n} \left(\frac{\epsilon}{\lambda}\right)^{2n} \left\{\frac{\ell^{n}}{1+\ell^{n}} + \frac{1}{3}(n-3) \text{HypGeom2F1}\left[1,\frac{3}{n},\frac{3+n}{n},-\ell^{-n}\right]\right\}, \quad (20c)$$

$$\int_{0}^{1} dy \ y^{2} \left[A_{n}(y)\right]^{4} = \frac{(\kappa V)^{4}}{6n^{3}} \left(\frac{\epsilon}{\lambda}\right)^{4n} \quad \left\{\frac{3(n-1)}{(1+\ell^{n})^{3}}\left[(2n-3)\ell^{n}+(5n-6)\ell^{2n}+\frac{9-18n+11n^{2}}{3(n-1)}\ell^{3n}\right] + (n-1)(n-3)(2n-3) \text{HypGeom2F1}\left[1,\frac{3}{n},\frac{3+n}{n},-\ell^{-n}\right]\right\}. \quad (20d)$$

For example, for the (n = 2) model, these expressions simplify to

$$\int_{0}^{1} \mathrm{d}y \ y^{2} \left[A_{n}(y)\right]^{2} = \frac{1}{2} \left(\frac{\epsilon}{\Lambda}\right)^{4} \left[\left(\frac{1}{\ell}\right) \arctan\left(\frac{1}{\ell}\right) - \frac{1}{1+\ell^{2}}\right],\tag{21a}$$

$$\int_0^1 \mathrm{d}y \ y^2 \left[A_n(y)\right]^4 = \frac{1}{16} \left(\frac{\epsilon}{\Lambda}\right)^4 \left(\frac{\epsilon}{\lambda}\right)^4 \left\{ \left(\frac{1}{\ell}\right) \arctan\left(\frac{1}{\ell}\right) + \frac{1-\ell^2}{\left(1+\ell^2\right)^2} + \frac{8}{3} \frac{\ell^2}{\left(1+\ell^2\right)^3} \right\}.$$
 (21b)

The first integral, and hence $\langle |\boldsymbol{v}|^2 \rangle_{\phi}$, diverges as $1/\lambda$ if one lets the cut-off $\lambda \to 0$ (which is equivalent to $\ell \to 0$). More precisely, in this limit, Eqs. (20) reduce in leading order of (Λ/λ) to

$$\langle |\boldsymbol{v}|^2 \rangle_{\phi} \simeq \frac{3\pi}{4} (\kappa V)^2 \varphi\left(\frac{\epsilon}{\lambda}\right),$$
 (22a)

$$\langle |\boldsymbol{v}|^4 \rangle_{\phi} \simeq \frac{3\pi}{32} (\kappa V)^4 \varphi \left(\frac{\epsilon}{\lambda}\right)^5,$$
 (22b)

where $\varphi := N(\epsilon/\Lambda)^3$ is the volume filling fraction.

2. Approximation by a tempered Lévy distribution

We would like to approximate the exact characteristic function K_n^N from Eq. (16) by the tempered Lévy law

$$\tilde{\chi}_{\phi}(q) = \exp\{-[(c \ q^2 + \mu^2)^{\alpha/2} - \mu^{\alpha}]\},\tag{23}$$

which exhibits quasi-Gaussian behavior for small q, corresponding to large velocities,

$$\tilde{\chi}_{\phi}(q) \simeq \exp\left(-\alpha \mu^{\alpha-2} c \, \frac{q^2}{2}\right).$$
(24)

To motivate the ansatz (23), we write (15b) as

$$K_n^N(q) = \exp\{-N\ln[K_n(q)]\},$$
(25)

and consider the limit $\lambda = 0$. In this case, the double integral for the one-swimmer characteristic function $K_n(q)$ from Eq. (16) can be calculated exactly for n = 1, 2, 3 in terms of trigonometric, hypergeometric, and sine integral functions. By expanding the resulting expressions $\ln[K_n(q)]$ for a large volume $\Lambda \gg \epsilon$, one obtains for n = 1 a Gaussian limiting distribution

$$K_1^N(\boldsymbol{q}) \simeq \exp\left(-T_1 q^2\right) , \qquad T_1 = \frac{1}{2} N\left(\frac{\epsilon}{\Lambda}\right)^2 (\kappa V)^2.$$
 (26a)

By contrast, for $n \ge 2$ the limiting distribution is found to be of the Holtsmark type, i.e.,

$$K_n^N(\boldsymbol{q}) \simeq \exp\left(-T_n q^{3/n}\right), \qquad T_n = t_n N \left(\frac{\epsilon}{\Lambda}\right)^3 (\kappa V)^{3/n}$$
 (26b)

where t_n is a constant of order unity; specifically, $t_2 = \sqrt{8\pi}/5$ and $t_3 = \pi/4$. For comparison, if we let $\mu \to 0$ in Eq. (23), we obtain

$$\tilde{\chi}_{\phi}(q) = \exp\left(-c^{\alpha/2} q^{\alpha}\right),\tag{26c}$$

Thus, by comparing with (26) and (26c), we can identify

$$n = 1 \quad \Rightarrow \quad \alpha = 2,$$
 (27a)

$$n \ge 2 \quad \Rightarrow \quad \alpha = \frac{3}{n}.$$
 (27b)

Before determining the remaining parameters (c, μ) , it is worthwhile to note that the effective temperature scales differently with volume and swimmer number for n = 1 and $n \ge 2$, respectively: In the case of a colloidal-type velocity field with n = 1, the effective temperature T_1 is proportional to the *area* filling fraction $N(\epsilon/\Lambda)^2$, see Eq. (26a), whereas for swimmer-type flow fields with $n \ge 2$ the effective temperature T_n scales with the *volume* filling fraction

$$\varphi := N(\epsilon/\Lambda)^3,\tag{28}$$

see Eq. (26b). This suggest that, for n = 1, the appropriate thermodynamic limit corresponds to $N, \Lambda \to \infty$ while keeping the ratio N/Λ^2 fixed, whereas for $n \ge 2$ one should let $N, \Lambda \to \infty$ such that N/Λ^3 remains constant.

It remains to discuss how to identify the parameters (c, μ) , which we shall do next for the cases n = 1, 2, 3. For n = 1 the procedure is rather straightforward; in the case of n = 2, 3, we are going to determine (c, μ) by matching the second and fourth velocity moments of the tempered Lévy ansatz (23), which were given in Eq. (11), to the exact moments (20).

n = 1.- In this case, according to Eq. (27), we have $\alpha = 2$, and the ansatz (23) reduces to the Gaussian

$$\tilde{\chi}_{\phi}(q) = \exp(-c \ q^2). \tag{29a}$$

By comparing with (26a), we see the $c = T_1$, i.e.,

$$c = \frac{1}{2}N\left(\frac{\epsilon}{\Lambda}\right)^2 \ (\kappa V)^2 \ \left[1 + \ell + 2\ell\log(\ell)\right],\tag{29b}$$

where we now also included the leading order corrections in $\ell = \lambda / \Lambda$.

n = 2.- In this case, we have $\alpha = 3/2$ and the velocity moments (11) of the tempered Lévy ansatz (23) take the form

$$\langle |\boldsymbol{v}|^2 \rangle = \frac{9}{2} c \, \mu^{-1/2},$$
(30a)

$$\langle |\boldsymbol{v}|^4 \rangle = \frac{45}{2} c^2 \mu^{-5/2} \left[2 + \frac{3}{2} \left(\mu^{3/2} - 1 \right) \right].$$
 (30b)

Solving these equations for (c, μ) yields

$$c = \frac{2}{9} \left(\frac{5}{3}\right)^{1/3} \frac{\langle |\boldsymbol{v}|^2 \rangle^{5/3}}{(3\langle |\boldsymbol{v}|^4 \rangle - 5\langle |\boldsymbol{v}|^2 \rangle^2)^{1/3}}, \qquad \mu = \left(\frac{5}{3}\right)^{2/3} \frac{\langle |\boldsymbol{v}|^2 \rangle^{4/3}}{(3\langle |\boldsymbol{v}|^4 \rangle - 5\langle |\boldsymbol{v}|^2 \rangle^2)^{2/3}}.$$
(30c)

Here, we can inserting for $\langle |\boldsymbol{v}|^2 \rangle$ and $\langle |\boldsymbol{v}|^4 \rangle$ the exact expressions (20); this gives the fit curves shown in Fig. 2 of the main paper. Furthermore, by expanding the resulting formula for large volume $\Lambda \gg \epsilon, \lambda$, we find

$$c = \frac{1}{3} \left(\frac{5\pi^4}{12}\right)^{1/3} \left(\kappa V\right)^2 \varphi^{4/3} , \qquad \mu = \left(\frac{10\pi}{3}\right)^{2/3} \left(\frac{\lambda}{\epsilon}\right)^2 \varphi^{2/3}.$$
(30d)

n = 3.- In this case, we have $\alpha = 1$ and the general expression for the velocity moments of the tempered Lévy law from Eq. (11) reduce to

$$\langle |\boldsymbol{v}|^2 \rangle = 3c \, \mu^{-1}, \tag{31a}$$

$$\langle |\boldsymbol{v}|^4 \rangle = 15c^2 \mu^{-3} (\mu + 1).$$
 (31b)

Solving these equations for (c, μ) yields

$$c = \frac{5\langle |\boldsymbol{v}|^2 \rangle^3}{9\langle |\boldsymbol{v}|^4 \rangle - 15\langle |\boldsymbol{v}|^2 \rangle^2}, \qquad \mu = \frac{5\langle |\boldsymbol{v}|^2 \rangle^2}{3\langle |\boldsymbol{v}|^4 \rangle - 5\langle |\boldsymbol{v}|^2 \rangle^2}.$$
(31c)

Inserting for $\langle |v|^2 \rangle$ and $\langle |v|^4 \rangle$ the exact expressions (20) and expanding for $\Lambda \gg \epsilon, \lambda$, we obtain

$$c = \frac{5}{3} \left(\kappa V\right)^2 \varphi^2 , \qquad \mu = 5 \left(\frac{\lambda}{\epsilon}\right)^3 \varphi.$$
(31d)

Note that for a vanishing $\lambda \to 0$, the parameter μ goes to zero in Eqs. (30d) and (31d), which implies that the second moment $\langle |\boldsymbol{v}|^2 \rangle$ diverges. This also illustrates why for $n \ge 2$ – or, more precisely, for $n \ge 3/2$ if one allows for non-integer exponents n – there is no convergence to a Gaussian distribution in the limit $\lambda \to 0$.

B. Velocity autocorrelation function

We are interested in the fluid's velocity autocorrelation function (5b) for the power-law model (12). We start from Eq. (5b), which can be written as

$$C_{N,\Lambda}(t) = \sum_{\sigma,\rho} \left\langle u_i(\boldsymbol{x} | \Gamma^{\sigma}(t)) \, u_i(0 | \Gamma_0^{\rho}) \right\rangle.$$
(32)

Assuming, as before, that the initial swimmer position and velocities are distributed according to (3), we can simplify

$$C_{N,\Lambda}(t) = N(\kappa V)^2 \left\langle \frac{\epsilon^n}{(|\boldsymbol{X}_0^{\sigma} + t\boldsymbol{V}_0^{\sigma}|^n + \lambda^n)} \frac{\epsilon^n}{(|\boldsymbol{X}_0^{\sigma}|^n + \lambda^n)} \right\rangle =: N(\kappa V)^2 c_n(t).$$
(33)

Using spherical velocity and position variables, $\mathbf{X}_0^{\sigma} = X \mathbf{\Omega}$ and $\mathbf{V}_0^{\sigma} = V \mathbf{\Omega}$, and inserting the one-swimmer PDF from Eq. (3), we find

$$c_n(t) = \int d\Omega \int_0^{\Lambda} dX \ X^2 \ \frac{3}{4\pi\Lambda^3} \int \frac{d\hat{\Omega}}{4\pi} \ \frac{\epsilon^n}{(|X\Omega + tV\hat{\Omega}|^n + \lambda^n)} \ \frac{\epsilon^n}{(X^n + \lambda^n)}.$$
 (34)

Introducing rescaled variables

$$y := X/\Lambda$$
, $s := tV/\Lambda$, $\ell := \lambda/\Lambda$, $z := \Omega \hat{\Omega}$ (35a)

and noting that

$$|X\mathbf{\Omega} + tV\hat{\mathbf{\Omega}}| = \Lambda \left[y^2 + s^2 + 2syz \right]^{1/2},\tag{35b}$$

we can rewrite (34) in the form

$$c_n(t) = \left(\frac{\epsilon}{\Lambda}\right)^{2n} \int d\Omega \int_0^1 dy \ y^2 \ \frac{3}{4\pi} \int \frac{d\hat{\Omega}}{4\pi} \ \frac{1}{(y^2 + s^2 + 2syz)^{n/2} + \ell^n} \ \frac{1}{y^n + \ell^n}.$$
 (36)

By virtue of the identity

$$\int d\Omega \int d\hat{\Omega} f(z) = (4\pi)(2\pi) \int_{-1}^{1} dz f(z),$$
(37)

Eq. (36) can expressed as

$$c_n(t) = \frac{3}{2} \left(\frac{\epsilon}{\Lambda}\right)^{2n} \int_0^1 \mathrm{d}y \, \frac{y^2}{y^n + \ell^n} \, J_n(s, y), \tag{38a}$$

where

$$J_n(s,y) := \int_{-1}^{1} \mathrm{d}z \; \frac{1}{(y^2 + s^2 + 2syz)^{n/2} + \ell^n} \,. \tag{38b}$$

We next provide explicit results for n = 1 and n = 2.

n = 1. In this case, we find

$$J_1(s,y) = \frac{s+y-|s-y|}{sy} + \frac{\ell}{sy} \log\left[\frac{\ell+|s-y|}{s+y+\ell}\right].$$
 (39a)

The remaining integral y-integration in Eq. (38a) can be easily computed numerically. However, the correlation function $c_1(t)$ can also be expressed analytically in terms of the polylogarithm $\text{Li}_q(z)$, defined by

$$\text{Li}_{q}(z) := \sum_{k=1}^{\infty} \frac{z^{k}}{k^{q}}, \qquad |z| < 1$$
 (39b)

and analytic continuation for $|z| \geq 1$. Li_q(z) is real valued for real $z \leq 1$ and possesses the integral representation

$$\operatorname{Li}_{q}(z) = \frac{z}{\Gamma(q)} \int_{0}^{\infty} \mathrm{d}k \; \frac{k^{q-1}}{e^{k} - z}.$$
(39c)

Considering a sufficiently large volume such that $0 \le s \le 1$, we obtain

$$c_{1}(t) = -\frac{3}{2} \left(\frac{\epsilon}{\Lambda}\right)^{2} \frac{1}{s} \Re \left\{ s^{2} + (2\ell - 2)s + 2\ell(1+\ell) \operatorname{arctanh}\left(\frac{s}{1+\ell}\right) + \ell^{2} \log\left(\frac{\ell}{s+\ell}\right) \left[4 + \log\left(\frac{s}{s+2\ell}\right) \right] + \ell s \log\left[\frac{(1+\ell)^{4}}{(s+\ell)^{4}} - \frac{(1+\ell)^{2}s^{2}}{(s+\ell)^{4}}\right] + \ell^{2} \left[\operatorname{Li}_{2}\left(\frac{s+\ell}{s}\right) - \operatorname{Li}_{2}\left(\frac{1+\ell}{s}\right) - \operatorname{Li}_{2}\left(-\frac{\ell}{s}\right) + \operatorname{Li}_{2}\left(-\frac{1+\ell}{s}\right) + \operatorname{Li}_{2}\left(\frac{\ell}{s+2\ell}\right) - \operatorname{Li}_{2}\left(\frac{s+\ell}{s+2\ell}\right) \right] \right\},$$
(39d)

with \Re denoting the real part. In particular, in the thermodynamic limit $N, \Lambda \to \infty$ such that $\varphi = N(\epsilon/\Lambda)^2 = const.$, we find that the autocorrelation function $C_{N,\Lambda}(t) = N(\kappa V)^2 c_n(t)$ becomes constant

$$C_{\infty}^{n=1}(t) = 3 \varphi(\kappa V)^2.$$
(39e)

This situation, however, is unrealistic for real swimmers, which typically generate flow fields that decay with $n \ge 2$. n = 2.- In this case, we find

$$J_2(s,y) = \frac{1}{2sy} \log\left[1 + \frac{4sy}{(s-y)^2 + \ell^2}\right].$$
(40a)

Considering again $0 \le s \le 1$, the correlation function $c_2(t)$ may be written in terms of the Dilogarithm $\text{Li}_2(z)$ as

$$c_{2}(t) = -\frac{3}{4} \left(\frac{\epsilon}{\Lambda}\right)^{4} \frac{1}{s} \Re \left\{ \frac{1}{2} \log(s) \log \left[1 + \frac{4s}{(s-1)^{2} + \ell^{2}} \right] + \log \left(\frac{s-1+i\ell}{s+1+i\ell}\right) \log \left(\frac{1+\ell^{2}}{s+2i\ell}\right) + \operatorname{Li}_{2} \left(\frac{s-1-i\ell}{s}\right) - \operatorname{Li}_{2} \left(\frac{s+1-i\ell}{s}\right) - \operatorname{Li}_{2} \left(\frac{s+1-i\ell}{s-2i\ell}\right) - \operatorname{Li}_{2} \left(\frac{s+1-i\ell}{s-2i\ell}\right) \right\}, \quad (40b)$$

with \Re denoting the real part. In the thermodynamic limit $N, \Lambda \to \infty$ such that $\varphi = N(\epsilon/\Lambda)^3 = const.$, we find at large times $t \gg \tau_{\epsilon} := \epsilon/V$ for the full autocorrelation function

$$C_{\infty}^{n=2}(t) \simeq \frac{3\pi^2}{4} \varphi \left(\kappa V\right)^2 \left(\frac{\tau_{\epsilon}}{t}\right). \tag{40c}$$

III. SECOND EXAMPLE: REGULARIZED DIPOLAR SWIMMER MODEL

Let us now consider a more realistic dipolar swimmer flow field model, defined by

$$\boldsymbol{v}(\boldsymbol{x}|\Gamma_{0}^{\sigma}) = (\kappa V) \left(\frac{\epsilon^{2}}{|\boldsymbol{R}^{\sigma}|^{2} + \lambda^{2}}\right) \left[3\left(\hat{\boldsymbol{\Omega}}^{\sigma}\hat{\boldsymbol{R}}^{\sigma}\right)^{2} - 1\right]\hat{\boldsymbol{R}}^{\sigma}, \qquad \lambda \geq 0,$$
(41a)

where $\kappa > 0$ ($\kappa < 0$) correspond to an extensile (contractile) swimmer, and

$$\boldsymbol{R}^{\sigma}(t) := \boldsymbol{X}^{\sigma}(t) - \boldsymbol{x} , \qquad \hat{\boldsymbol{R}}^{\sigma}(t) := \frac{\hat{\boldsymbol{R}}^{\sigma}(t)}{|\hat{\boldsymbol{R}}^{\sigma}(t)|} , \qquad \hat{\boldsymbol{\Omega}}^{\sigma}(t) := \frac{\boldsymbol{V}^{\sigma}(t)}{|\boldsymbol{V}^{\sigma}(t)|} \equiv \hat{\boldsymbol{\Omega}}_{0}^{\sigma}.$$
(41b)

As before, we assume, for simplicity, that a swimmer's orientation does not change over time. The dipolar swimmer model (41) exhibits the same distance scaling as the regularized power-law model from Eq. (12) with n = 2, but the directional dependence is different. As a consequence, as we shall see below, the velocity PDFs of the two models are very similar but the correlation functions show qualitatively different behavior.

A. Tracer velocity PDF

1. Characteristic function

Using spherical variables, $X_0^{\sigma} = X\Omega$ and $V_0^{\sigma} = V\hat{\Omega}$ for both the initial swimmer positions and velocities, the characteristic function of the velocity PDF can be written as

$$K_{\rm S}^N(\boldsymbol{q}) = [K_{\rm S}(\boldsymbol{q})]^N \tag{42}$$

where the one-swimmer characteristic function is given by

$$K_{\rm S}(q) = \frac{(4\pi/3)^{-1}}{\Lambda^3} \frac{1}{4\pi} \int_0^{\Lambda} \mathrm{d}R \ R^2 \int \mathrm{d}^2\Omega \ \int \mathrm{d}^2\hat{\Omega} \ \exp\left\{-i(\kappa V)\left(\frac{\epsilon^2}{X^2 + \lambda^2}\right) \left[3\left(\hat{\Omega}\Omega\right)^2 - 1\right](q\Omega)\right\}.$$
(43)

Hence, with $y := R/\Lambda$, $\ell := \lambda/\Lambda$ and $z := \hat{\Omega} \Omega$,

$$K_{\rm S}(q) = \frac{3}{8\pi} \int_0^1 \mathrm{d}y \ y^2 \int \mathrm{d}^2\Omega \ \int_{-1}^1 \mathrm{d}z \ \exp\left\{-i(\kappa V)\left(\frac{\epsilon}{\lambda}\right)^2 \left(\frac{\ell^2}{y^2 + \ell^2}\right) \left(3z^2 - 1\right)(\boldsymbol{q}\boldsymbol{\Omega})\right\}.$$
(44)

Choosing $\boldsymbol{q} = (0, 0, |\boldsymbol{q}|) = (0, 0, q)$, with no loss of generality, we find

$$K_{\rm S}(q) = \frac{3}{2} \int_0^1 \mathrm{d}y \ y^2 \int_{-1}^1 \mathrm{d}z \int_0^1 \mathrm{d}\xi \ \cos(Dq\xi), \tag{45a}$$

where

$$D(y,z) := (\kappa V) \left(\frac{\epsilon}{\lambda}\right)^2 \left(\frac{\ell^2}{y^2 + \ell^2}\right) \left(3z^2 - 1\right).$$
(45b)

This result can be used to evaluate analytically the moments of the tracer velocity PDF.

2. Velocity moments

From Eqs. (45) and (19), we find the following exact results for the second and fourth velocity moments:

$$\langle |\boldsymbol{v}|^2 \rangle = N(\kappa V)^2 \left(\frac{\epsilon}{\Lambda}\right)^4 \left\{ \frac{6}{5} \left[\frac{\arctan\left(1/\ell\right)}{\ell} - \frac{1}{1+\ell^2} \right] \right\},\tag{46a}$$

$$\langle |\boldsymbol{v}|^{4} \rangle = N(\kappa V)^{4} \left(\frac{\epsilon}{\Lambda}\right)^{8} \left\{ \frac{3}{35} \left[\frac{3 \arctan(1/\ell)}{\ell^{5}} + \frac{3 + 8\ell^{2} - 3\ell^{4}}{\ell^{4} \left(1 + \ell^{2}\right)^{3}} \right] \right\} + \frac{5}{3} \frac{N - 1}{N} \langle |\boldsymbol{v}|^{2} \rangle^{2}, \tag{46b}$$

where $\ell := \lambda / \Lambda$ is the rescaled regularization cut-off. In the small cutoff limit $\ell \to 0$, we find

$$\langle |\boldsymbol{v}|^2 \rangle \simeq \frac{3\pi}{5} (\kappa V)^2 \varphi\left(\frac{\epsilon}{\lambda}\right),$$
(47a)

$$\langle |\boldsymbol{v}|^4 \rangle \simeq \frac{9\pi}{70} (\kappa V)^4 \varphi \left(\frac{\epsilon}{\lambda}\right)^5.$$
 (47b)

These expressions are quite similar to those obtained for the power-law model with n = 2, see Eq. (22). The moments (47) can be used to determine the parameters of the corresponding tempered Lévy velocity distribution (23) by means of Eqs. (30d). However, as we shall see below, the two models give rise to very different velocity correlations.

B. Velocity autocorrelation function

We are interested in the velocity autocorrelation function (5b) of the fluid near the center of the volume, which can be written as

$$C_{\rm S}(t) = N(\kappa V)^2 \left\langle \left(\frac{\epsilon^2}{|\boldsymbol{R}(t)|^2 + \lambda^2} \right) \left(\frac{\epsilon^2}{|\boldsymbol{R}(0)|^2 + \lambda^2} \right) \left\{ 3 \left[\hat{\boldsymbol{\Omega}} \hat{\boldsymbol{R}}(t) \right]^2 - 1 \right\} \left\{ 3 \left[\hat{\boldsymbol{\Omega}} \hat{\boldsymbol{R}}(0) \right]^2 - 1 \right\} \hat{\boldsymbol{R}}(t) \hat{\boldsymbol{R}}(0) \right\rangle.$$
(48a)

For linear swimmer motions, we further have

$$\boldsymbol{R}(t) := \boldsymbol{X} + t\boldsymbol{V}, \qquad \boldsymbol{X} = X\boldsymbol{\Omega}, \qquad \boldsymbol{V} = V\hat{\boldsymbol{\Omega}}$$
 (48b)

with X and V denoting the initial swimmer position and velocity; Ω and $\hat{\Omega}$ are the corresponding unit vectors. Defining the dimensionless velocity autocorrelation function $c_{\rm S}(t)$ by $C_{\rm S}(t) = N(\kappa V)^2 c_{\rm S}(t)$, we obtain

$$c_{\rm S}(t) = \left\langle \left(\frac{\epsilon^2}{|\mathbf{X} + tV\mathbf{\Omega}|^2 + \lambda^2}\right) \left(\frac{\epsilon^2}{|\mathbf{X}|^2 + \lambda^2}\right) \left[3\left(\frac{X\mathbf{\Omega}\hat{\mathbf{\Omega}} + tV}{|\mathbf{X} + tV\mathbf{\Omega}|}\right)^2 - 1 \right] \left[3\left(\mathbf{\Omega}\hat{\mathbf{\Omega}}\right)^2 - 1 \right] \frac{X + tV\mathbf{\Omega}\hat{\mathbf{\Omega}}}{|\mathbf{X} + tV\mathbf{\Omega}|} \right\rangle.$$
(49)

In the limit t = 0, one recovers the second velocity moment, $c_{\rm S}(0) = \langle |\boldsymbol{v}^2| \rangle / [N(\kappa V)^2]$.

For t > 0, using the notation from Eqs. (34) and (35), we have

$$c_{\rm S}(t) = \epsilon^4 \left\langle \left(\frac{1}{X^2 + \lambda^2}\right) \left(\frac{3z^2 - 1}{X^2 + t^2V^2 + 2tVXz + \lambda^2}\right) \left[\frac{3(Xz + tV)^2}{X^2 + t^2V^2 + 2tVXz} - 1\right] \frac{X + tVz}{\sqrt{X^2 + t^2V^2 + 2tVXz}} \right\rangle$$
(50)

Substituting $y := X/\Lambda$, $\ell = \lambda/\Lambda$, $s := tV/\Lambda$ and using the identity (37), this can be written as

$$c_{\rm S}(t) = \frac{3}{2} \left(\frac{\epsilon}{\Lambda}\right)^4 \Delta I(t) , \qquad \Delta I(t) := I_1(t) - I_2(t), \tag{51a}$$

where

$$I_{1}(t) = \int_{0}^{1} dy \int_{-1}^{1} dz \left(\frac{y^{2}}{\ell^{2} + y^{2}}\right) \left(\frac{3z^{2} - 1}{\ell^{2} + y^{2} + s^{2} + 2syz}\right) \left[\frac{y + sz}{(y^{2} + s^{2} + 2syz)^{1/2}}\right] \left[\frac{3(yz + s)^{2}}{(y^{2} + s^{2} + 2syz)^{2/2}}\right], \quad (51b)$$

$$I_{2}(t) = \int_{0}^{1} dy \int_{-1}^{1} dz \left(\frac{y^{2}}{\ell^{2} + y^{2}}\right) \left(\frac{3z^{2} - 1}{\ell^{2} + y^{2} + s^{2} + 2syz}\right) \left[\frac{y + sz}{(y^{2} + s^{2} + 2syz)^{1/2}}\right]. \quad (51c)$$

The integration over z can be performed analytically, and the remaining y-integrals can be written as

$$I_1(t) = \int_0^1 dy \ j_1(y; s, \ell) , \qquad I_2(t) = \int_0^1 dy \ j_2(y; s, \ell),$$
(52a)

where

$$j_{1}(y;s,\ell) = \frac{3\left(3s^{4} + 2s^{2}y^{2} + 3y^{4}\right)}{32s^{5}y^{2}\ell^{2}\left(y^{2} + \ell^{2}\right)} \left[(s-y)^{3}(s+y)^{2} - (s+y)^{3}(s-y)|s-y|\right] - \frac{3\ell^{2}\left(s^{2} - 9y^{2} - 5\ell^{2}\right)}{80s^{4}y\left(y^{2} + \ell^{2}\right)} \left[(s+y) + |s-y|\right] - \frac{3\ell^{2}\left[-32s^{4} + 18y^{4} + 40y^{2}\ell^{2} + 15\ell^{4} + 2s^{2}\left(19y^{2} + 5\ell^{2}\right)\right]}{160s^{5}y^{2}\left(y^{2} + \ell^{2}\right)} \left[(s+y) - |s-y|\right] - \frac{201s^{4} + 185s^{2}y^{2} - 174y^{4}}{280s^{5}y\left(y^{2} + \ell^{2}\right)} \left[(s+y)^{2} + (s-y)|s-y|\right] + \frac{201s^{4} + 596s^{2}y^{2} - 381y^{4}}{560s^{4}y^{2}\left(y^{2} + \ell^{2}\right)} \left[(s+y)^{2} - (s-y)|s-y|\right] + \frac{3\left(s^{2} - y^{2} - \ell^{2}\right)^{2}\left[3s^{6} - s^{4}\left(y^{2} - 9\ell^{2}\right) + 8s^{2}\ell^{4} + \left(y^{2} + \ell^{2}\right)^{2}\left(s^{2} - 3y^{2} + 3\ell^{2}\right)\right]}{32s^{5}y^{2}\ell^{3}\left(y^{2} + \ell^{2}\right)} \left[\operatorname{arctan}\left(\frac{s+y}{\ell}\right) - \operatorname{arctan}\left(\frac{|s-y|}{\ell}\right)\right],$$
(52b)

$$j_{2}(y;s,\ell) = \frac{(y^{2} - 9s^{2} - 5\ell^{2})}{20s^{2}y(y^{2} + \ell^{2})} [(s+y) + |s-y|] + \frac{33s^{4} - 17y^{4} + 10y^{2}\ell^{2} + 15\ell^{4} + 8s^{2}(y^{2} + 5\ell^{2})}{40s^{3}y^{2}(y^{2} + \ell^{2})} [(s+y) - |s-y|] - \frac{(s^{2} - y^{2} + \ell^{2})\left[3s^{4} + 3(y^{2} + \ell^{2})^{2} + 2s^{2}(y^{2} + 3\ell^{2})\right]}{8s^{3}y^{2}\ell(y^{2} + \ell^{2})} \left[\arctan\left(\frac{s+y}{\ell}\right) - \arctan\left(\frac{|s-y|}{\ell}\right)\right]. \quad (52c)$$

To obtain the exact correlation function, the remaining one-dimensional y-integrals (52a) can be computed numerically; for special limit cases, however, one can expand the integrands $j_{1/2}(y; s, \ell)$ and evaluate the resulting integrals analytically.

Short-time expansion $t \to 0$. Expanding the integrands $j_{1/2}(y; s, \ell)$ at short times $s \ll \ell$, we find

$$C_{\rm S}(t) \simeq \varphi (\kappa V)^2 \left(\frac{\epsilon}{\Lambda}\right) \frac{1}{210} \left\{ -\frac{252}{1+\ell^2} + \frac{176s^5}{(s^2+\ell^2)^3} - \frac{66s^3}{(s^2+\ell^2)^2} - \frac{s^2 \left(489 + 1088\ell^2 + 423\ell^4\right)}{\ell^2 \left(1+\ell^2\right)^3} + s \left(\frac{489}{\ell^2} - \frac{237}{s^2+\ell^2}\right) + \frac{3 \left(163s^2 - 84\ell^2\right) \left[\arctan(\ell) - \arctan(\ell/s)\right]}{\ell^3} \right\},$$
(53)

where $\ell = \lambda / \Lambda$ and $s := t V / \Lambda$.

Large-time (small ℓ) approximation and thermodynamic limit. To obtain an analytically tractable approximation of the autocorrelation function that can be used to determine the thermodynamic limit, we note that, at large times, we can approximate $\ell \simeq 0$ in the denominators of the integrals Eqs. (51b) and (51b). With this simplification, the z-integral can be computed more easily, yielding for 0 < s < 1

$$C_{\rm S}(t) \simeq \frac{3}{2} \varphi (\kappa V)^2 \left(\frac{\epsilon}{\Lambda}\right) \int_0^1 \mathrm{d}y \, \left[-\frac{16 \left(7 s^2 y - 6 y^3\right)}{35 s^5}\right] \Theta(s-y) + \left[\frac{8 \left(-9 s^2 + 7 y^2\right)}{35 y^4}\right] \Theta(y-s),\tag{54}$$

where $\Theta(x)$ is the unit step function, defined by $\Theta(x) := 0, x < 0$ and $\Theta(x) := 1, x \ge 0$. In principle, the remaining y integral can readily be evaluated to obtain the long-time behavior of $C_{\rm S}(t)$. However, the resulting expression diverges at short times, since we let the cut-off $\ell \to 0$. To avoid this divergence and mimic the effect of the short-distance cut-off ℓ , we may replace the lower integral boundary in Eq. (54) by a regularization parameter ℓ_* [3], i.e., we compute

$$C_{\rm S}(t) \simeq \frac{3}{2} \varphi (\kappa V)^2 \left(\frac{\epsilon}{\Lambda}\right) \int_{\ell_*}^1 \mathrm{d}y \,\left\{ \left[-\frac{16 \left(7s^2 y - 6y^3\right)}{35s^5} \right] \Theta(s-y) + \left[\frac{8 \left(-9s^2 + 7y^2\right)}{35y^4} \right] \Theta(y-s) \right\},\tag{55}$$

which gives

$$C_{\rm S}(t) \simeq \varphi \; (\kappa V)^2 \left(\frac{\epsilon}{\Lambda}\right) \frac{12}{5} \begin{cases} -1 + \frac{1}{\ell_*} + \frac{3s^2}{7} - \frac{3s^2}{7\ell_*^3}, & \ell_* \ge s, \\ -1 - \frac{3\ell_*^4}{7s^5} + \frac{\ell_*^2}{s^3} + \frac{3s^2}{7}, & \ell_* < s < 1. \end{cases}$$
(56a)

The regularization parameter ℓ_* can be determined from the condition $C_{\rm S}(0) \stackrel{!}{=} \langle |\boldsymbol{v}|^2 \rangle$, by using the exact result (46a) for the second moment, yielding

$$\ell_* \simeq \frac{4}{\pi}\ell. \tag{56b}$$

The result (56) becomes exact at sufficiently large times $s \to 1$; it does, however, also provide a useful approximate description at intermediate and small times. In particular, the second line in Eq. (56a) implies that, for a finite system, the autocorrelation function becomes negative after a certain time t_0 , which can be estimated as

$$t_0 \stackrel{\ell \ll 1}{\simeq} \left(\frac{4}{\pi} \frac{\lambda}{\Lambda}\right)^{2/3} \left(\frac{\Lambda}{V}\right). \tag{57}$$

Physically, this due to the dipolar flow field structure: If a dipolar swimmer passes a fixed point in the fluid, the flow at this point will reverse its sign (direction) after certain time.

However, as evident from Eq. (57), the negative correlation region vanishes for $\Lambda \to \infty$, since the zero t_0 of $C_{\rm S}(t)$ moves to ∞ in this limit. More precisely, by taking the thermodynamic limit of Eq. (56), we find that

$$C_{\rm S}(t) \simeq \varphi \; (\kappa V)^2 \left(\frac{\epsilon}{\lambda}\right) \frac{3\pi}{5} \begin{cases} 1 - \frac{3t^2}{7\tau_{\lambda}^2} & t \le \tau_{\lambda} := \frac{4}{\pi} \frac{\lambda}{V}, \\ \frac{\tau_{\lambda}^3}{t^3} - \frac{3\tau_{\lambda}^5}{7t^5} & t > \tau_{\lambda}. \end{cases}$$
(58)

Thus, the velocity field autocorrelation function in a dipolar swimmer suspension decays asymptotically as t^{-3} , which is different from the t^{-1} -decay found earlier for the power-law model with n = 2, see Eq. (40c).

C. Spatial mean square displacement of a tracer particle

The approximate result for the velocity autocorrelation can be used to obtain an upper bound for the swimmer contribution to the mean square displacement (MSD) of the tracer particles. Considering an initial tracer position $\boldsymbol{x}(0) = \boldsymbol{0}$ and noting that $\langle \boldsymbol{u}_N(\tau', \boldsymbol{0})\boldsymbol{u}_N(\tau, \boldsymbol{0})\rangle = C(|\tau' - \tau|)$, we find

$$\langle [\boldsymbol{x}(t)]^2 \rangle = \int_0^t \mathrm{d}\tau' \int_0^t \mathrm{d}\tau \, \langle \boldsymbol{u}_N(\tau', \boldsymbol{x}(\tau')) \boldsymbol{u}_N(\tau, \boldsymbol{x}(\tau)) \rangle$$

$$\lesssim \int_0^t \mathrm{d}\tau' \int_0^t \mathrm{d}\tau \, \langle \boldsymbol{u}_N(\tau', \boldsymbol{0}) \boldsymbol{u}_N(\tau, \boldsymbol{0}) \rangle$$

$$= \int_0^t \mathrm{d}\tau' \int_0^t \mathrm{d}\tau \, C(|\tau' - \tau|).$$
(59)

The second line reflects, roughly speaking, the assumption that correlations are spatially homogeneous and decaying with distance, i.e.,

$$\langle \boldsymbol{u}_N(\boldsymbol{\tau}',\boldsymbol{x}')\boldsymbol{u}_N(\boldsymbol{\tau},\boldsymbol{x})\rangle \leq \langle \boldsymbol{u}_N(\boldsymbol{\tau}',\boldsymbol{x})\boldsymbol{u}_N(\boldsymbol{\tau},\boldsymbol{x})\rangle = \langle \boldsymbol{u}_N(\boldsymbol{\tau}',\boldsymbol{0})\boldsymbol{u}_N(\boldsymbol{\tau},\boldsymbol{0})\rangle$$
(60)

Changing integration variables, $\tau \mapsto \theta := \tau' - \tau$, and, subsequently, $\tau' \mapsto \nu := \tau' - t$, we may rewrite Eq. (59) as

$$\langle [\boldsymbol{x}(t)]^2 \rangle \simeq \int_{-t}^{0} \mathrm{d}\nu \int_{\nu}^{\nu+t} \mathrm{d}\theta \ C(|\theta|).$$
 (61)

Inserting the approximate result (58) for the fluid autocorrelation function in the thermodynamic limit, we find

$$\langle [\boldsymbol{x}(t)]^2 \rangle \simeq 6 \varphi \, \kappa^2 V \epsilon \, t \begin{cases} \frac{2t}{5\tau_{\lambda}} - \frac{t^3}{35\tau_{\lambda}^3}, & t < \tau_{\lambda} := \frac{4}{\pi} \frac{\lambda}{V}, \\ 1 - \frac{\tau_{\lambda}}{t} + \frac{2\tau_{\lambda}^2}{5t^2} - \frac{\tau_{\lambda}^4}{35t^4}, & t \ge \tau_{\lambda}. \end{cases}$$
(62)

Thus, tracer diffusion in a dilute suspension of dipolar swimmer is ballistic at short times $t \ll \tau_{\lambda}$ and normal at large times $t \gg \tau_{\lambda}$.

IV. NUMERICAL METHODS

In our computer simulations, we directly integrate the Langevin equations

$$\dot{\boldsymbol{x}}(t) = \boldsymbol{u}_N(t, \boldsymbol{x}(t)) + \sqrt{2D_0} \boldsymbol{\xi}(t), \tag{63a}$$

$$\boldsymbol{u}_{N}(t,\boldsymbol{x}) = \sum_{\sigma=1}^{N} \boldsymbol{u}(\boldsymbol{x}|\Gamma^{\sigma}(t)), \qquad \Gamma^{\sigma}(t) = (\boldsymbol{X}^{\sigma}(t), \boldsymbol{V}^{\sigma}(t)), \tag{63b}$$

$$\boldsymbol{X}^{\sigma}(t) = \boldsymbol{X}_{0}^{\sigma} + t \boldsymbol{V}_{0}^{\sigma}, \quad \sigma = 1, \dots, N,$$
(63c)

where $\boldsymbol{\xi}(t)$ is Gaussian white noise, to obtain the velocity distribution at a given point in the fluid and velocity autocorrelaton functions (for $D_0 = 0$), and the tracer position PDF ($D_0 > 0$). The initial positions and velocities $\Gamma^{\sigma}(0) = (\boldsymbol{X}_0^{\sigma}, \boldsymbol{V}_0^{\sigma})$ of the swimmers were sampled from the distribution (3).

Particle deletion & insertion. Using the Euler method, we simulate an "ideal gas" of active particles (swimmers), which move according to Eq. (63c) through sphere of radius Λ . This sphere is always relative to the passive tracer, whose position evolves according to Eq. (63a). If an active particle leaves the sphere, we immediately delete it. To restore detailed balance, we continually insert new active particles at the boundary of the sphere. The number of insertions per time step is drawn from a Poisson distribution $f(j) = \nu^j e^{-\nu}/j!$, where ν is the mean number of insertions during Δt . We obtain equilibrium by setting ν equal to the mean number of deletions during Δt , which may be estimated from the kinetic theory of gases [2] as $\nu = \frac{3NV}{4\Lambda}\Delta t$. For each insertion, it is necessary to bias the orientation of an active particle so that its probability distribution satisfies $p(\hat{\Omega}^{\sigma}|\hat{R}^{\sigma}) \propto \hat{\Omega}^{\sigma} \hat{R}^{\sigma}$ normalized over the solid angle of a hemisphere with inward surface normal \hat{R}^{σ} . We achieve that by uniformly choosing a position R^{σ} at a distance Λ relative to the tracer, then choosing an orientation from $p(\hat{\Omega}^{\sigma}|\hat{R}^{\sigma})$. Generally, our procedure achieves numerical accuracy if Λ is large, and ensures that a suspension of ballistic particles remains homogeneous and isotropic with mean population N. A comparison with the exact results for time-dependent velocity-correlations verifies the validity of this approach.

GPU implementation. – Resolving the tail of a probability distribution can be a computationally expensive task, even for stochastic processes that are relatively simple. In our numerical calculations, further difficulties arise from having to create and maintain an active suspension unique to each tracer. This process would not be possible in a reasonable amount of time on a traditional computer. We therefore implemented parallelized simulations on a graphics processing unit (GPU) using NVIDIA's Compute Unified Device Architecture (CUDA). Compared to a single-core CPU, GPU code yields substantial speed-ups (up to a factor of a few hundreds). However, our longest simulation of 4194304 trajectories still took 14 days on a GPU.

Acknowledgements This work was supported by the Natural Sciences and Engineering Research Council of Canada (I. M. Z.), and the ONR, USA (I. M. Z. and J. D.).

[3] For numerical simulations, it is usually more convenient to regularize divergent flow fields. For analytical calculations, it is often advisable to consider the corresponding non-regularized flow fields and to regularize divergences by adapting the integral boundaries.

B. V. Gnedenko and A. N. Kolmogorov, Limit Distributions for Sums of Independent Random Variables (Addison-Wesley, Cambridge, MA, 1954).

^[2] N. J. Carron, An Introduction to the Passage of Energetic Particles through Matter (CRC Press, Boca Raton, FL, 2007).