REPUTATION-BASED ATTACK-RESISTANT COOPERATION STIMULATION (RACS) FOR MOBILE AD HOC NETWORKS

Anuradha Banerjee¹ and Paramartha Dutta²

¹Department of Computer Applications, Kalyani Govt. Engg. College, Kalyani, West Bengal, India anuradha79bn@gmail.com

²Department of Computer and System Science, Visva-Bharati University, Santiniketan, India paramartha.dutta@gmail.com

ABSTRACT

In mobile ad hoc networks (MANET), nodes usually belong to different authorities and pursue different goals. In order to maximize their own performance, nodes in such networks tend to be selfish and are not willing to forward packets for benefit of others. Meanwhile, some nodes may behave maliciously and try to disrupt the network through wasting other nodes resources in a very large scale. In this article, we present a reputation-based attack resistant cooperation stimulation (RACS) system which ensures that damage caused by malicious nodes can be bounded and cooperation among the selfish nodes can be enforced. Mathematical analyses of the system as well as the simulation results have confirmed effectiveness of our proposed system. RACS is completely self-organizing and distributed. It does not require any tamper-proof hardware or central management policy.

Keywords

Ad Hoc Network, attack-resistant, cooperation, fuzzy, malicious, selfish.

1. INTRODUCTION

An ad hoc network is a group of mobile nodes communicating with each other in single/multiple hops, without any centralized administration or fixed backbone network infrastructure [1-10]. Along with emergency and military situations, ad hoc networks are being envisaged in civilian usage also. On account of these diverse categories of applications, nodes usually belong to different authorities and may not pursue a common goal. Moreover, in order to save limited resources such as battery power, nodes may tend to be selfish and disagree to unconditionally forward packets of others. One possible way to stimulate cooperation is to use payment-based methods. An approach was proposed by using virtual currency called 'nuglets' as payments for packet forwarding, which was then improved in using credit counters [1]. However, tamper-proof hardware is required at each node to count the credits. Sprite [2] was proposed to encourage cooperation among network elements or nodes. Although, it releases the requirement of a tamper-proof hardware, a centralized credit-clearance service trusted by all nodes, is recognized as indispensable. This violates the desirable fully distributed structure of ad hoc network.

The first reputation based system for ad hoc networks was proposed to mitigate a node's misbehaviour, where each network element launches a watchdog to monitor its neighbours packet forwarding activities. After that, CORE [3] and CONFIDANT [4] were proposed to detect and isolate misbehaving nodes and thus, make it unattractive to deny cooperation. These

schemes treat all misbehaving nodes in the same manner, irrespective of their degree of selfish or malicious activity. Sometimes, innocent cooperating nodes have to suffer due to misbehaviour of other nodes and incapability of the underlying mechanism to identify the culprit(s). These experiences clearly show that, before ad hoc networks are successfully deployed, security concerns must be addressed in full proof manner. Most of the schemes proposed in the literature to address security issues in ad hoc networks, focus on preventing attackers from entering the network through secure key distribution and neighbour discovery. These are unable to handle the situation where malicious nodes successfully enter the network. The issue is quite worthy of attention and technically challenging since access control in autonomous ad hoc networks is usually very loose.

George Karakostas et. Al. proposed a protocol for emergency connectivity [5] in ad hoc networks with selfish nodes. This is inspired by the CONFIDANT [4] protocol where reputation mechanism is implemented through the ability of any node to define a threshold of tolerance for any of its neighbours and to cut the connection to any of these neighbours that refuse to forward an amount of flow above the threshold. The protocol is modelled as a game and necessary and sufficient conditions are given for the existence of connected Nash equilibria. However, it remains silent about the existence of malicious nodes and cannot differentiate between the facts when a node intentionally drops a packet or drops a packet due to scarcity of battery power.

The technique of activity-based overhearing [6] is proposed by Frank Kargl in [6]. Each router tries to overhear forwarding of data packets by its next hop. The date of last regular activity of a downlink neighbour is stored in a table. When it sends a packet to another node and cannot detect forwarding of the packet by the next relaying node in the path, this is esteemed a selfish behaviour only when there has been a recent regular activity by this node. The monitoring node triggers an alarm only when it detects a certain number of packets being dropped within a certain timeframe.

In the present article, we have separately considered the various attacking mechanisms used by selfish and malicious nodes. Objective of a selfish node is to maximize the benefits it can extract out of the network while preserving its resources as much as possible. On the other hand, objective of a malicious node is to maximize the damage it can cause to the network (may be without any explicit advantage), at the cost of its own resources, till the expense is tolerable. Possible types of attacking procedures have been rigorously analyzed and sufficient intelligence is artificially embedded within the nodes to prevent such harmful activities. Cooperation is thereby enforced as the best policy of a node for survival in a mobile ad hoc network. Moreover, the system of RACS is completely distributed and does not require any tamper-proof hardware. It can identify the malfunctioning nodes with high percentage of accuracy and determine their punishment according to their degree of un-cooperating attitude, both during transmission of data packets and route discovery.

This paper is organized as follows. Various attacking schemes employed in ad hoc networks are mentioned in section 2. Section 3 describes the system model in detail and analyzes behaviour of associated nodes under different circumstances. Communication algorithm of RACS is provided in section 4. Simulation studies appear in section 5 and finally, section 6 concludes the paper.

2. Selfish and Malicious Activities

In an autonomous ad hoc network, each node is equipped with a battery of limited power supply and may act as a service provider. To extend own life, a node may exhibit selfish behaviour by benefiting from resources provided by other nodes, without, in return, making available resources of their own devices. RACS encourages selfish nodes (directly or as witnesses) in forwarding activities by rewarding them with significant increment in reputation. Malicious fellows, on the other hand, do not care about the rewards and cause harm to the network in multi-faced manners as much as possible, till the expense is tolerable. If a node is found to be malfunctioning deliberately, RACS recommends it to be isolated from the network. In general, attacking mechanisms in ad hoc networks are mentioned below:

- Emulating Link Breakage When a node n_a requires to transmit a message packet to the next router n_b on a communication path, n_b may simply keep silent to n_a to let it believe that its successor in the route has gone out of its radio-range. This phenomenon is termed as link breakage attack. Details about this attacking mechanism and its treatment in RACS appear in section 3.2.
- Deliberately Delaying The Traffic A node may be idle in forwarding of messages and deliberately introduce delay. Detection of this kind of attack and corresponding adjustment in reputation of the guilty nodes, are demonstrated in section 3.3.
- Injecting Enormous Traffic Malicious nodes can inject an overwhelming amount of traffic (frequent flooding of data or route-request packets) to overload the network and consume valuable energy of others. This is elaborated in section 3.4.
- Collusion Attack Attackers may work together to improve their attacking ability. Section 3.5 is devoted for its treatment in RACS.
- Slander Attack Attackers can also recommend undue blacklisting (minimizing of reputation) of others. Discussion about it is elaborated in section 3.5.
- Masking Attack A node may pretend to be another one while transmitting messages. Details about it are provided in section 3.6.

Please note that, RACS is a reputation-based system. Whenever message forwarding requests come to a node, it prioritizes them according to reputation of their respective sources and processes in that order. If more than one source has same reputation, they are arranged in first-come-first-serve basis in the message queue. Selfish nodes need not be punished because, as soon as acknowledgement arrives from destination of a communication path to the associated source node, RACS increments reputation of all routers to the source. Malicious nodes are subjected to detection and punishment (even blacklisting i.e. minimization of reputation almost throughout the network). RACS stimulates malicious nodes to detect malfunctioning of other malicious fellows instead of conspiring against selfish ones.

3. System Model and Analysis

Different nodes are assumed to have different transmission power and be equipped with two antennas -i) one omni-directional antenna essential for broadcasting and ii) one uni-directional antenna for unicasting messages to the nodes with very high reputation (also termed as friends) to the predecessor node (router/source). Omni-directional antenna is used to unicast messages to those who are not known to be friends of the transmitting node. Each node has a unique linklevel address which cannot be changed and is included in all messages that it transmits / forwards. RACS ensures that current timestamp is a part of every message generated in an ad hoc network. A fuzzy controller named Adaptive Penalty Decider (APD) is embedded in every node to incorporate rationality in decision-making as far as penalizing others is concerned. Unless on the verge of complete exhaustion, each node n_i transmits HELLO messages at a regular interval $\tau_{hello}(i)$ (this interval is non-uniform). Receiving a HELLO message, all downlink neighbours n_i of n_i send acknowledgement (ACK) to n_i which contains information about identification number, present coordinate position, radio-range, current timestamp, hello interval and minimum time required to process and forward a message, of ownself and downlink neighbours (conforming to last HELLO message transmitted by n_i). All these attributes are automatically included in all data and route-request packets generated by a node. Values of these attributes of n_i, along with the same of its most recent set of uplink and downlink neighbours are included in HELLO message of n_i. After transmitting or relaying a message, a node waits for a maximum interval of τ' seconds to receive acknowledgement. If no ACK reply arrives within the mentioned time-span, the message is resent. This may be repeated at most 3 times (one initial transmission, two retransmissions). Current timestamp is embedded in all messages transmitted in the network. Each node is equipped with a message queue. Size of message queue of n_i is denoted as m_i. Received messages are stored here for processing and forwarding, which takes place in order of reputation of the associated nodes to n_i. Whenever malicious behaviour of a node is detected with proof, the node is blacklisted to the detector as well as to all those nodes who receive the allegation intimation along with supportive digital documents broadcasted by the detector. If a node is blacklisted, then all messages generated by it would be discarded without consideration, by all other nodes in the network. RACS also assumes that no node is capable of distorting content of a message transmitted by any other node.

Assuming that Φ is the present set of all nodes in the network, maximum and minimum reputation of a node are $|\Phi|$ and $|\Phi|$, respectively. If reputation of a node n_j to another node n_i becomes less than $|\Phi|$, n_j is blacklisted to n_i although the information cannot be broadcasted throughout the network since explicit proof of non-cooperation is not available (complains without document are treated as slander attack and nodes raising slander attack are blacklisted to all those who receive allegation from it). In this situation, messages generated by n_j are treated by n_i with least priority, n_i does not assign any message forwarding task to n_j . On the other hand, if a malicious node n_j is caught red-handed, it is blacklisted network-wide and no node entertains its message forwarding requests and all complains generated by it are completely ignored.

3.1. The forwarding procedure

Characteristics of ad hoc network entities or nodes are mentioned below:

- Current set of neighbours of a node n_i is denoted as N(i). Although this is a function of time, we have ignored the fact in our notation for simplicity of representation.
- Class of network elements may be broadly classified into i) selfish nodes and ii) malicious nodes. A selfish node is either a) supportive or b) interrupt-driven. Objective of a selfish node is to save its own resources and maximize its reputation to others, as much as possible. A supportive node is one who renders service to others without explicit request or responsibility. For each such enthusiastic cooperation, reputation of a supportive node is set to $\alpha |\Phi|$ ($\alpha > 1$) to all nodes who are benefited from it. For example, consider a communication path $n_i \rightarrow n_j \rightarrow n_k$ which satisfies the following conditions:
 - a) $n_i \notin N(j)$
 - b) There exists a node n_i such that $n_i \in N(l)$, $n_i \in N(j)$, $n_i \in N(l)$ and $n_i \in N(i)$.

Then, n_i is termed as a witness in the path from n_i to n_j . After n_j forwards a message sent by predecessor router n_i , n_i also receives a copy of that which it bicasts to both n_i and n_j . As n_i receives the broadcasted packet, it compares the message sent by it and received copy of n_i . If they are identical, then honest and responsible service of n_j is confirmed by unforeseen contribution of n_i and thereby, requirement of an explicit multi-hop acknowledgement initiated by n_j , is eliminated. Here n_i is an example of supportive node and its response is treated as implicit acknowledgement. If a selfish node is not supportive, then it is interrupt-driven. On the other hand, objective of a malicious node is to consume network resources and conspire against others as much as possible, till the expense is bearable.

 In a communication path n_i→n_j→n_k, if n_i ∉ N(j) then n_j bicasts its packet to be forwarded before retransmissions begin with its two destinations being itself and n_k. n_j deliberately transmits its received copy to n_i provided it is about to leave the radio-circle of n_i . If a proper ACK arrives from destination to n_i where n_i is either a source or a router, reputation of relaying nodes who are successors of n_i , get incremented by α to their respective predecessors. Reputation of generator of the message reduces by α^2 to every router. Otherwise the situation is identified as link breakage and treated in section 3.2. Here it may please be noted that ACK messages are also bicasted with ownself being the additional receiver. If a node is on the verge of going outside the radio-circle of its predecessor and properly informs the previous router about it, RACS ensures that its predecessor does not complain to other network elements against it.

- A node never complains that its successor has not responded when the successor has already acknowledged. This is true for malicious nodes also.
- A node does not complain against its successor provided the received copy of bicasted transmission has already arrived at it. This is true for malicious nodes also.
- The routers for whom neither predecessor is within its radio-range nor witness support is available, append received copies of message bicasted by itself, along with acknowledgement during its traversal from destination to source. This copy is extracted by the respective predecessor and replaced by its own received copy of bicasted message. If no acknowledgement arrives from destination after a pre-computed time interval, each node voluntarily returns received copy of its bicasted message to the predecessor.

3.2. Link Breakage Attack

Consider a communication path ... $n_i \rightarrow n_k \dots A$ ssume that n_i sends a data packet at time t1 to n_j and did not receive any acknowledgement till $t1+3\tau'$ i.e. after two retransmissions. Immediately n_i issues a route-request message to n_k excluding n_j . If any such alternative path is found, n_i inquires n_k about HELLO messages transmitted by n_j between timestamps t1 and $t1+3\tau'$. Maximum number of HELLO messages of n_j received by n_k within the mentioned time interval is denoted as y and defined in (1). Significance of $\tau_{hello}(j)$ has been described earlier.

$$y = \lfloor 3 \tau' / \tau_{hello}(j) \rfloor$$

(1)

Let, the actual number of HELLO messages received by n_k from n_j between timestamps t1 and t1+3 τ' , be x. If x < y, then n_i communicates with other downlink neighbours of n_j at that time, to extract as many HELLO messages of n_j as possible, within the mentioned time interval. Assuming that x' number of such HELLO messages are collected and n_j was found to be within radio-range of n_i in x" number of those messages, n_i decides to blacklist n_j network-wide, provided x' = x'' = y. Thereafter, each concerned honest downlink neighbour of n_j is felicitated by α^2 reputation to all other nodes in the network. On the other hand, if x' < y, reputation of n_j to n_i , is modified according to rule bases of Adaptive Penalty Decider (APD). Accumulating all those HELLO message of n_j within the interval t1 and t1+3 τ' , then n_i is also blacklisted network-wide by n_i . Otherwise, n_i gains α^2 increment in reputation to n_i only, if allegation of link-breakage attack against n_j is not confirmed. APD accepts the following input parameters and produces reputation-adjustment-quotient (RAQ) as output.

i) Comparative Reputation – Let R_i^{min} and R_i^{max} indicate minimum and maximum reputation respectively of all nodes who have communicated with n_i so far, cooperative reputation $C_i(j)$ of a node n_i to n_i , is defined in (2).

$$C_{i}(j) = (R_{i}(j) - R_{i}^{\min}) / (R_{i}^{\max} - R_{i}^{\min} + 1)$$
(2)

Here $R_i(j)$ is the current reputation of n_j to n_i . High comparative reputation $C_i(j)$ of a node n_j increases its trustworthiness to its predecessor n_i . Please note that, $0 \le C_i(j) < 2|\Phi|/(2|\Phi|+1)$.

ii) Expectation – Let $T_j(i)$ and $F_j(i)$ respectively denote amount of traffic node n_j has generated to n_i and total number of message packets n_i has forwarded for n_j , so far. Expectation $E_j(i)$ of node n_i from n_j is defined in (3). As per this formulation, we can conclude that $0 \le E_i(j) < 1$.

$$E_{i}(i) = F_{i}(i) / (T_{i}(i) + 1)$$
(3)

In spite of high values of $E_j(i)$, if n_j does not cooperate with n_i , acceptability of n_j to n_i significantly decreases.

iii) Correctness – Correctness $Z_i(j)$ of the decision of punishment of n_j by n_i , is expressed mathematically in (4). All symbols carry their usual meaning.

$$Z_{i}(j) = 1 - (1 - x'' / (x' + 1)) (1 - x' / (y + 1))$$
(4)

From (4), it may be noted that $0 \le Z_i(j) < 1$. Correctness more than 0.5 signifies that, n_j was present within radio-range of n_i in about more than half of the occasions after the last message packet was transmitted repeatedly (for 3 times) by node n_i to n_j . This recommends strong penalty against n_j in the form of its reduction in reputation in its predecessor.

iv) Path Length – Let p indicate the total number of nodes from source to destination in the associated communication path and q is the same before current silent router n_j , who is suspected to have issued the link breakage attack. Then, fractional length of path P(j) traversed up to node n_j , appears in (5).

$$P(j) = q / p \tag{5}$$

Please note here, $1/H < P_i(j) < 1$, where H is the maximum hop count in the network. Low values of q signify that the destination is still far away and route-request packet generated by the predecessor of n_j will have to traverse a substantially long way to reach the destination, compared to total length of the path. Hence, values of P closer to 0 claim severe punishment for n_i .

Divisions in crisp ranges of the above parameters along with associated fuzzy variables are shown in table I. Assuming that $f(\Phi)=2|\Phi|/(2|\Phi|+1)$, comparative reputation C is divided into four uniform ranges between 0 and $f(\Phi)$. Similarly, range division of P and E take place uniformly over the interval [1/H, 1] and [0, 1], respectively. As far as range distribution of correctness Z is concerned, it is quite strict. At least 50% of this parameter is required to decrease reputation of the node suspected to issue link breakage attack, to its predecessor.

Crisp Ranges	Crisp Ranges of	Crisp Ranges	Crisp Ranges of P	Fuzzy
of E, RAQ	С	of Z		Premise
				Variables
0-0.25	$0 - f(\Phi)/4$	0 - 0.50	1/H - 1/4(1+3/H)	a
0.25-0.50	$f(\Phi)/4$ - $f(\Phi)/2$	0.50 - 0.65	1/4(1+3/H) – 1/2(1+1/H)	b
0.50-0.75	$f(\Phi)/2 - 3f(\Phi)/4$	0.65 - 0.85	1/2(1+1/H) - 1/4(3+1/H)	с
0.75-1.00	$3f(\Phi)/4 - 1.00$	0.85 - 1.00	1/4(3+1/H) – 1.00	d

Table I : Crisp Range Division of C, E, Z and P Along With Fuzzy Variables

Fuzzy composition of C and E is shown in table II that produces temporary output $\rho 1$. $\rho 1$ is combined with Z in table III generating another intermediate output $\rho 2$. Ultimate output RAQ is produced as per table IV as a function of $\rho 2$ and P.

Tuble II . Tuble y composition of c und E producing pr						
$C \rightarrow$	a	b	с	d		
E↓						
a	b	b	a	a		
b	c	b	b	b		
с	d	с	с	c		
d	d	d	d	d		

Table II : Fuzzy Composition of C and E producing p1

Table III : Fuzzy Composition of Z and $\rho 1$ producing $\rho 2$							
$Z \rightarrow$	a	b	c	d			
ρ 1 ↓							
a	а	b	b	с			
b	a	b	c	с			
с	а	b	c	d			
d	b	с	d	d			

[]	l'able IV	:	Fuzzy (Comp	osition	of P	and	l ρ2	proc	lucing	RA	2	

$P \rightarrow$	a	b	с	d
ρ2 ↓				
a	b	a	a	a
b	c	b	b	b
с	d	с	с	с
d	d	d	d	d

Updated reputation of n_i to n_i is given by (6).

 $R_{i}(j) = \begin{cases} R_{i}(j) \kappa(RAQ) & \text{if total number of occasions for which } n_{j} \text{ was suspected to issue link} \\ \text{breakage attack against } n_{i}, \text{ is less than } M \end{cases}$ (6)

Here $\kappa(RAQ) = ((RAQ)_{low} + (RAQ)_{high})/2$ and $RAQ \in \{a,b,c,d,e\}$. As far as crisp range division of RAQ is concerned, $a_{low} = 0$, $a_{high} = 0.25$, $b_{low} = 0.25$, $b_{high} = 0.50$, $c_{low} = 0.50$, $c_{high} = 0.75$ and $d_{low} = 0.75$, $d_{high} = 1.00$. M is the maximum number of times n_j may be suspected to have raised link breakage attacks against n_j , before $R_i(j)$ reaches - $|\Phi|$.

<u>Proposition 1</u>. In a communication path ... $n_i \rightarrow n_j \rightarrow n_k$..., if n_k is selfish, it surely provides n_i correct information regarding the HELLO messages transmitted by n_j , during the time interval t1 and $t1+3\tau'$ (all symbols carry their usual meaning). On the other hand, if n_k is malicious, the damage that it may cost to the entire network is bounded.

Case-1 nk is selfish

Let ψ_1 be the probability that n_i has found a route to n_k excluding n_j . Probability that n_j is blacklisted, is given by ψ_2 . $\vartheta^h(k)$ and $\vartheta^d(k)$ denote gain in reputation of n_k through cooperation and selfishness, respectively. Mathematical expressions for these appear in (7) and (8). Please

note here that if n_j could be blacklisted, reputation of n_k increases by α^2 to all nodes in the network except itself and n_j . Based on the assumption that Φ is the set of all nodes in the network, resultant gain in reputation for n_k in this situation, is α^2 ($|\Phi|$ -2). On the other hand, if n_j could not be blacklisted, reputation of n_k increases by α^2 to n_i only. If n_i does not find any route to n_k excluding n_j , $R_i(k)$ does not change. As far as $\vartheta^d(k)$ is concerned, since n_k has decided to conceal at least one HELLO message transmitted by n_j within time interval t1 and t1+3 τ' , network-wide blacklisting of n_j becomes impossible. Hence, reputation of n_k increases by α^2 to n_i only.

$$\vartheta^{h}(k) = \psi_{1} \{ \psi_{2} \alpha^{2} (|\Phi|-2) + (1-\psi_{2}) \alpha^{2} \} + (1-\psi_{1})0$$

i.e.
$$\vartheta^{h}(k) = \psi_{1} \{ \psi_{2} \alpha^{2} (|\Phi|-2) + (1-\psi_{2}) \alpha^{2} \}$$
(7)

$$\vartheta^{d}(\mathbf{k}) = \psi_{1}\alpha^{2} + (1-\psi_{1})0$$

i.e.
$$\vartheta^{d}(\mathbf{k}) = \psi_{1}\alpha^{2}$$
 (8)

Please note that, $\vartheta^{h}(k) - \vartheta^{d}(k) = \psi_{1}\psi_{3}\alpha^{2} (|\Phi|-3) (surely, |\Phi| > 3)$ (9) From practical point of view, we can say that $|\Phi| > 3$, hence $(\vartheta^{h}(k) - \vartheta^{d}(k)) > 0$. This ensures that a selfish node never breaks a communication link deliberately.

<u>Case-2 n_k is malicious</u>

Objective of a malicious node is to cause as much harm as possible to other network elements till the consequences are bearable to itself. If n_k conceals some HELLO messages of n_j transmitted between timestamps t1 and t1+3 τ' , from n_i , intentional misbehaviour of n_j , if at all, will surely escape detection. Also n_k undergoes the risk of getting isolated from the network. Even if malice of n_k remains undetected, upper bound of damage it may cause to the network is given by HM $\sigma(|\Phi|-1)$ where H, M and Φ carry their usual meaning. Given that D_{max} indicate the maximum of all radio-ranges in the network, σ is the approximate energy required to transmit a message by 1-hop where the associated downlink neighbour is at a distance of D_{max} from its predecessor. Hence, it is proved that if a node is malicious and tries to raise link breakage attack, the damage that it may cause to the network, is bounded.

3.3. Deliberately Delaying The Traffic

In a communication path ... $n_i \rightarrow n_j \rightarrow n_k$..., let t1 be the timestamp when n_i relayed a message to n_j and n_j forwarded the same to n_k at time t2. After n_j receives a message and stores in the message queue, maximum possible waiting time in the queue is $(m_j-1)\tau$ where τ is the uniform time span required to process and forward a message and m_j is size of the message queue of n_j . n_i broadcasts network-wide allegation against n_j for deliberately delaying the traffic provided (t2-t1)>($(m_j-1)\tau+3\tau'$); all symbols carry their usual meaning. Implicit acknowledgements or received copy of bicasted message is attached as proof along with the complaint. Otherwise reputation of n_j to n_i is adjusted by APD again. In this case it accepts all parameters except path length P and correctness Z is redefined as (10).

$$Z_i(j) = (t2-t1)/((m_j-1)\tau+3\tau')$$

(10)

Here also Z lies between 0 and 1. Values closer to 1 emphasize punishment of n_j . As far as deliberately delaying is concerned, Z follows uniform range distribution like E and RAQ. Output is produced from table III i.e. $\rho 2 = RAQ$. For a communication path r, assuming that $\lambda(r)$ be the total number of routers in it, time interval $\Gamma(r)$ for which source node waits for arrival of acknowledgement from destination is given by expression (11).

$$\Gamma(\mathbf{r}) = (\lambda(\mathbf{r})+1) \tau + (\tau+3\tau')\lambda(\mathbf{r}) + \sum_{\mathbf{n}_{l}\in\lambda(\mathbf{r})} (\mathbf{n}_{l}-2) \tau$$
(11)
$$\mathbf{n}_{l}\in\lambda(\mathbf{r})$$

Here $(\lambda(r)+1)\tau$ is the lower bound of waiting time before arrival of acknowledgement from destination, while rest of the expression (11) is the upper bound. If acknowledgement does not arrive within interval $\Gamma(r)$, each node voluntarily returns received copy of the message bicasted by itself, to their respective predecessors. Same proactive procedure is followed by the nodes for which link with the predecessor is about to be broken before time interval $\Gamma(r)$. If there exists any node n_i who did not receive the said proof of cooperation from its successor n_j , tries to establish a communication path to successor of n_j excluding n_j itself, to inquire whether n_j forwarded the message to it. If it is found that n_j has forwarded the message properly, $R_i(j)$ is incremented by α , otherwise $R_i(j)$ is minimized. If no such alternative path could be established from n_i to successor of n_j and it happened for M number of occasions so far, then also $R_i(j)$ is minimized.

3.4. Injecting Enormous Traffic

RACS allows a maximum of η route-requests per second. In our simulation, we have set $\eta = 5$. If any downlink neighbour n_j of n_i receives more than η number of route-requests from n_i in one second (may be in different destinations), n_j broadcasts an allegation against n_i with last $\eta+1$ route-requests as proof. Timestamps embedded in those messages establish the fact that they were broadcasted within time stamp of one second. Thus n_i is isolated from the network.

3.5. Collusion Attack

Collusion is the act of cooperating with another node's misbehaviour. According to RACS, selfish and malicious nodes deal with collusion requests differently. As far as RACS is concerned, possibility of collusion lies in the following situations.

- i) In a communication path ... $n_i \rightarrow n_j \rightarrow n_k \dots$, n_j raises a link breakage attack against n_i and asks n_k to collude with it by concealing some HELLO messages of n_j transmitted between the time interval t1 and t1+3 τ' (t1 and τ' carry their meaning as in section 3.2).
- ii) Neighbours of a node n_i may collectively decide not to forward its messages and thereby isolate it from the network.

Situation i has already been discussed in section 3.2. Proposition 2 below proves that, irrespective of whether a node is selfish or malicious, gain through honesty is higher than the gain through collusion.

<u>Proposition 2</u>. Irrespective of whether a node is selfish or malicious, it is a better option to raise network-wide allegation against network element issuing malicious collusion requests.

Proof : Assume that n_j and n_k are two network elements s.t. n_j , $n_k \in N(i)$. n_j issues a collusion request to n_k for conspiring against n_i .

Case-1 nk is selfish

Let $\vartheta^h(k)$ and $\vartheta^d(k)$ denote the gain of n_k possible through honesty and colluding with n_j , respectively. Assuming that Φ is the set of all nodes in the network, mathematical expressions for $\vartheta^h(k)$ and $\vartheta^d(k)$ are computed in (12) and (13). If n_k decides to behave honestly, it will raise network wide allegation against n_j with received copy of collusion request from n_j against n_i as supporting digital document. This will blacklist n_j and fetch a reputation of α^2 to all other network elements except n_j and itself i.e. resultant gain in reputation amounts to α^2 ($|\Phi|$ -2). On the other hand, if n_k colludes with n_j in its conspiracy against n_i , it gains reputation α^2 to n_j only.

$$\vartheta^{\rm h}(\mathbf{k}) = \alpha^2 \left(|\Phi| - 2 \right) \tag{12}$$

 $\vartheta^{d}(\mathbf{k}) = \alpha^{2}$ $\vartheta^{h}(\mathbf{k}) - \vartheta^{d}(\mathbf{k}) = \alpha^{2} (|\Phi|-3)$ (13)

Again, from practical point of view, we can say that $|\Phi| > 3$, hence $(\vartheta^{h}(k) - \vartheta^{d}(k)) > 0$.

Case-2 nk is malicious

If n_k decides to collude with n_j , the situation is equivalent to issuing link breakage attack against n_i or some 2-hop uplink neighbour of n_i . We have already proved in proposition 1 that damage caused by n_j to the network is bounded, for both the above-mentioned situations. Moreover, the risk of getting caught red-handed is there. On the other hand, if n_k raises network wide allegation against n_j , it can surely blacklist n_j for ever and the effect is much more severe than that of link breakage attack. Moreover, it fetches benefit for n_k in terms of reputation, which is mathematically expressed in (12).

3.6. Slander attack

If a node n_i raises allegation against another node n_j without proof, then it is not entertained and n_i is blacklisted throughout the network.

3.7. Masking attack

Whenever a node generates a message, its unique node identifier automatically gets embedded in it, which cannot be changed. As per this constraint of RACS, a node cannot pretend to be another one.

4. Algorithm

The communication algorithm in RACS is presented below in detail in procedure communication where n_i is sending a message to n_j for forwarding. It illustrates the technique to deal with link breakage attack and deliberately delaying traffic attack. On the other hand, whenever some route-request message arrives at n_j from n_i , n_j behaves according to procedure route_req to detect injecting enormous traffic attack. Pseudo code of 'route_req' and the procedures called from within the procedure 'communication' are presented in the appendix A.

```
Procedure communication (node n_i, n_j, n_s, n_d)
begin
/* this procedure illustrates communication from n_i to n_i, from the perspective of n_i after a path is
established between them. n_s and n_d are source and destination node respectively */
flag = 0
/* flag is a Boolean variable which is assigned 0 initially. It will be set to 1 if a reply is received from n_i
after at most 3 retransmissions */
 if (n_i \notin n_i.comm\_history) then
 begin
 /* n<sub>i</sub> is communicating with n<sub>i</sub> for the first time*/
  reputation<sub>i</sub>[j] = 0;
  link_break_i[j] = 0;
  deliberate_delay<sub>i</sub>[j] = 0;
  blacklist_i[j] = 0;
 end
t1 = sys_time();
/* sys_time is a function which returns current timestamp of the system*/
send_msg(n_i, n_i, n_j, t1);
/* the message is transmitted by n_i for the first time at timestamp t1. It is bicasted to both n_i and n_i */
reply1 = receive_msg(n_i, n_i, t1);
```

```
/* reply1 indicates copy of the bicasted message transmitted and received by n<sub>i</sub> */
reply = null;
 for p = 1 to 3
  begin
   reply = receive_ack (n_i, n_i, sys_time());
   /* if any acknowledgement arrives from n<sub>i</sub> to n<sub>i</sub>, then it is stored in a variable named
      reply. If no reply comes then the message will be resent and this may continue at
      most three times */
     if (reply is not null) then
     begin
       flag = 1;
       break;
     end
     else
     begin
      t<sub>last</sub> = sys_time();
      send_msg(n<sub>i</sub>, n<sub>j</sub>, sys_time());
      /* during retransmissions, the message is unicasted to next hop router */
    end
  end
    t2 = sys_time();
    z = |(t2 - t1) / \tau_{hello}(j)|;
    /* z is the estimated number of hello messages of n_i between timestamps t1 and t3 */
    if ( flag = 0 ) then
  begin
  /* n<sub>i</sub> has kept mum to message forwarding requests sent by n<sub>i</sub> */
  black count = 0;
   /* black_count will store number of hello messages which support blacklisting of n<sub>i</sub>
      throughout the network */
  all_reply = null;
  /* all_reply will consists of responses of all members of N(j), where N(j) denotes
     current set of downlink neighbours of n<sub>i</sub> */
  xarray = yarray = tarray = null;
  coord_count = 0;
  /* tarray is the array which will consist of unique timestamps among responses of all
    downlink neighbours of n_i xarray and yarray will store corresponding positions of n_i
    in terms of x and y coordinates. Cardinality of all these arrays will be indicated as
    coord count */
    for each node n_k \in N(j)
     begin
      hello_count[k] = 0;
      /* hello_count[k] is supposed to store the number of relevant hello messages of n_i
         forwarded to n_i by n_k */
      send_helloenq(n<sub>i</sub>, n<sub>i</sub>, n<sub>k</sub>, t1,t2,sys_time());
      /* n_i sends an enquiry to all n_k \in N(i) regarding hello messages of n_i between
         timestamps t1 and t2 */
      reply_dlnebr = recv_reply(n_i, n_j, n_k, sys_time());
     /* reply_dlnebr is a variable is a variable which stores reply of n_k in response to
        enquiry of n<sub>i</sub> regarding relevant hello messages of n<sub>i</sub>, as mentioned in the
        message send_helloenq */
      all_reply = all_reply \cup reply_dlnebr;
      /* response of n<sub>k</sub> is appended to the variable all_reply */
      for l = 1 to z
      begin
       if (exhausted(reply_dlnebr) = 1)
        break;
       /* exhausted is a function which accepts an array as argument and returns 1 if end
          of array is reached, otherwise it returns 0 */
```

```
hello_count[k] = hello_count[k] + 1;
  /* more hello messages of n_i are left in response of n_k to enquiry of n_i */
   info[k][1] = extract_nexthello (reply_dlnebr, 1);
 /* extract_nexthello is a function which accepts response of nk and current value of
    loop counter variable l, as argument. Its purpose is t extract l-th hello message of
    n_k from reply_dlnebr and store it in info[k][1] */
 /* each element of info consists of three attributes:
               suspected_x : x coordinate of the node suspected to have raised link breakage attack
     i)
               (here it is n_i)
     ii)
               suspected_y : y coordinate of the node suspected to have raised link breakage attack
               (here it is n<sub>i</sub>)
               tmpstamp : timestamp of info[k][1]
     iii)
    found = 0;
    /* found is set to 1 if info[k][l] has already been processed */
     for e =1 to coord_count
      begin
       if info[k][1].tmpstamp = tarray[coord_count] then
        begin
          /* this hello message has already been processed */
          found = 1;
          break;
         end
       end
   if (found = 1) then continue;
   xarray[coord_count] = info[k][l].suspected_x;
   yarray[coord_count] = info[k][l].suspected_y;
   tarray[coord_count] = info[k][1].tmpstamp;
   coord_count = coord_count + 1;
   /* individual attributes of info[k][1] are appended to xarray, yarray and tarray;
      hence coord count is also incremented */
   d = \sqrt{(n_i \cdot x - info[k][1])} \cdot suspected_x)^2 + (n_i \cdot y - info[k][1]) \cdot suspected_y)^2;
   /* d is the distance between n<sub>i</sub> and n<sub>i</sub> at time info[k][1].tmpstamp */
   if (d < radio_range(i)) then
   /* it is concluded here that n<sub>i</sub> was within radio-range of n<sub>i</sub> at time
      info[k][1].tmpstamp */
   black_count = black_count + 1;
  end
 end
 while not (exhausted(all_reply)) do
 /* the loop continues till response of all downlink neighbours of n<sub>i</sub> has been processed
 by n<sub>i</sub> */
  begin
   s = -1;
   /* s is a variable that is supposed to store number of honest downlink neighbours of
      n; */
for each node n_k \in N(j)
begin
 hello_cnt[k] = 0;
 /* hello_cnt[k] is supposed to store the number of relevant hello messages of n<sub>i</sub>
    that should have been forwarded to n<sub>i</sub> by n<sub>k</sub> */
 tot_record[k] = -1;
 tmvar = search_time (all_reply, n_k,0);
 /* search_time (all_reply, nk,0) extracts timestamp of first (0-th) hello message of ni
    from response of n_k. It is stored in variable tmvar */
   while tmvar \neq 0 do
     begin
      tot_record[k] = tot_record[k] + 1;
      tmp[k][ tot_record[k]] = tmvar;
```

```
xcoord[k][ tot_record[k]] = search_posx (all_reply, nk, tmvar);
          /* search_posx is a function which returns x coordinate of nk at time tmvar */
           ycoord[k][ tot_record[k]] = search_posy (all_reply, n<sub>k</sub>, tmvar);
          /* search_posy is a function which returns y coordinate of nk at time tmvar */
          xco_ord = search_posx (all_reply, n<sub>i</sub>, tmvar);
          yco_ord = search_posy (all_reply, n_i, tmvar);
          /* xco_ord and yco_ord store x and y coordinate respectively, of n<sub>i</sub> at time
             tmvar */
         dist1 = (xco_ord-xcoord[k][tot_record[k]])^2;
         dist2 = (yco_ord-ycoord[k][tot_record[k]])^2;
         dist = \sqrt{(\text{dist1+dist2})};
         /* dist indicates distance between n<sub>i</sub> and n<sub>k</sub> at time tmvar */
         if (dist <radio_range(j)) then
         /* here it is concluded that nk was neighbour of ni at time tmvar */
         hello_cnt[k] = hello_cnt[k] + 1;
         tmvar = search_time (all_reply, n_k, tmvar);
         /* new value of tmvar is the next timestamp extracted by search_time function
            from all_reply, after value of tmvar in previous pass through the loop */
         end
       end
      if (hello_cnt[k] = hello_count[k]) then
      /* n_k did not conceal any relevant hello message of n_i from n_i */
      begin
       s = s + 1;
       \operatorname{arr}[s] = k;
      /* n_k is appended in the list of honest downlink neighbours of n_i*/
      end
     end
   end
 sum_hello_found = 0;
 for each node n_k \in N(j)
  sum_hello_found = sum_hello_found + hello_count[k];
 /* sum hello found is total number unique hello messages received from all members
    of N(j) */
 if ((black\_count = z) \text{ or } (black\_count = z - 1)) then
 begin
   for each node n_m \in \Phi
   /* \Phi is the set of all nodes in the network */
      send_allegation_link (n<sub>i</sub>, n<sub>i</sub>, n<sub>m</sub>, all_reply,arr,s,sys_time());
      /* ni alleges ni of raising link breakage attack while all_reply works as the
         supporting digital document. After receiving this allegation, n<sub>m</sub> executes a
         procedure termed as receive_allegation_link. */
  end
 else
 /* n<sub>i</sub> could not be blacklisted. So, its reputation to n<sub>i</sub> would be set to -\Phi if this kind of situation occurred
for M number of times as far as the communication from n_i to n_i is concerned. Otherwise, the fuzzy
controller named adaptive penalty decider is invoked for link breakage scenarios through a function
APD1 */
begin
 link_break_i[j] = link_break_i[j] + 1;
 if link_break_i[j] > M then
    reputation<sub>i</sub>[j] = -\Phi;
 else
   reputation<sub>i</sub>[j] = APD1 (black_count, sum_hello_found, n_i, n_s, n_d);
```

```
end
end
```

else begin

```
/* reply is available from n<sub>i</sub> */
  t3 = retrive\_timestamp (reply, n_j);
  m_i = retrive\_sizeofqueue (reply, n_i);
/* t3 is the timestamp when n_i forwarded the message from n_i to its successor in the communication path
*/
/* m_i is the size of message queue of n_i */
if ((t3-t_{last})>(m_i-1)\tau) then
 begin
  /* n<sub>i</sub> has deliberately introduced delay in the traffic */
   for each node n_m \in \Phi
    /* \Phi is the set of all nodes in the network */
       send_allegation (n<sub>i</sub>, n<sub>m</sub>, n<sub>i</sub>, reply, reply1,sys_time());
   /* After receiving this allegation, nm executes a procedure termed as
      receive_allegation */
       blacklist_m[j] = 1;
      /* n<sub>i</sub> is blacklisted to n<sub>m</sub> */
      reputation m[j] = -\Phi;
      /* reputation of n<sub>i</sub> is minimized to n<sub>m</sub> */
      reputation m[i] = \Phi;
     end
    end
 else
  /* n<sub>i</sub> could not be blacklisted. So, its reputation to n<sub>i</sub> would be set to -\Phi if this kind of situation occurred
for M number of times as far as the communication from n_i to n_i is concerned. Otherwise, the fuzzy
controller named adaptive penalty decider is invoked for link breakage scenarios through a function
APD2 */
begin
 deliberate_delay_i[j] = deliberate_delay_i[j] + 1;
 if deliberate_delay<sub>i</sub>[j] > M then
    reputation; [i] = -\Phi;
 else
   reputation<sub>i</sub>[j] = APD2 (t3, t_{last}, n_i, reply, reply1);
  end
end
end
```

5. SIMULATION RESULT

In our simulations, nodes are randomly deployed inside a rectangular space. Each node moves according to a random-waypoint mobility model. In this model, a node starts at a random position, waits for a random duration called the pause time, then randomly chooses a new location and moves to that location with random velocity ranging between 0 and maximum allowable velocity in the network. When it arrives at the new location it waits for a random pause time and repeats the process. The physical layer assumes a transmission range model fixed for individual nodes although transmission ranges of different nodes are different. One node can successfully communicate in single hop with another node provided the second node is within radio-range of the first one. Important simulation parameters are listed in table V. We have used ns2 [15] simulator.

Each selfish node acts as a service provider, which randomly picks another node as receiver. Packets are scheduled to be generated according to a Poisson process. Total number of malicious nodes varies from 0 to 500 in different simulation runs. Anyone of them randomly picks a strategy of causing damage to network.

Attributes attr_i of a node n_i are as follows:

	1 1	
i)	node_id	: i
ii)	latitude	: lat _i
iii)	longitude	: long _i
iv)	radio-range	: rad _i
v)	velocity	: v _i
vi)	interval between	
	consecutive hello messages	: $\tau_{hello}(i)$

Table V. Important Simulation Faranceers					
Total number of nodes	500 - 5000				
No. of malicious nodes	0 - 500				
Dimension of space	$2000 \text{ m} \times 1000 \text{ m}$				
Maximum radio-range	250 m				
Network-wide maximum velocity	50 m /s				
Network-wide minimum interval between consecutive HELLO	6 seconds				
messages					
Network-wide maximum interval between consecutive HELLO	10 seconds				
messages					
Interval between consecutive retransmissions of a message	10 seconds				
Maximum number of route_requests per second	5				
Data and control packet size	512 bytes				
Link bandwidth	1 Mbps				
Simulation Time	3600 seconds				
Number of simulation runs	6				

 Table V:
 Important Simulation Parameters

As per the simulation scenario presented in table V, size of attr_i is $(log_25000 + log_22000 + log_21000 + log_2250 + log_250 + log_230)$ bits i.e. 53 bits. N⁻(i) consists of first seven elements of N(i) after they are arranged in decreasing order of proximity with n_i. Assuming that U(i) indicates current set of uplink neighbours of n_i, U⁻(i) consists of first four elements of U(i) after they are arranged in decreasing order of proximity with n_i. In all the message formats mentioned below, first 4 bits are message code which range from 0 to 14.

Based on selfish nodes' forwarding decision, three systems have been implemented in the simulations: the proposed RACS system, CONFIDANT [4] and Attack-resistant Cooperation Stimulation [7]. All these mechanisms deal with both selfish and malicious nodes. Relevant performance metrics used here are described below. Among them, the first one is reputation efficiency of selfish nodes, which is the total profit gained by all selfish nodes (in terms of reputation for RACS and CONFIDANT [4] or energy for Attack-resistant Cooperation Stimulation [7]) divided by the total number of selfish nodes. It is followed by average damage received per selfish node, which is the total damage (in terms of percentage of reputation for RACS and CONFIDANT or energy for Attack-resistant Cooperation Stimulation) received by selfish nodes divided by the total number of selfish nodes. The next performance metric is average damage received per malicious node, similar to the measure of Average damage received per selfish node. Last performance metric is correctness of detection of malicious nodes which is ((1-mal_det / act_mal) × 100). mal_det signifies the total number of malicious nodes participating in communication sessions of simulation.

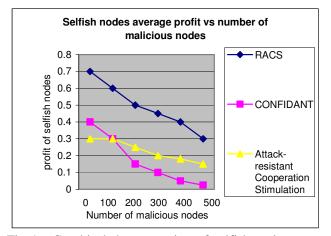


Fig 1. Graphical demonstration of selfish nodes average reputation efficiency vs number of malicious nodes

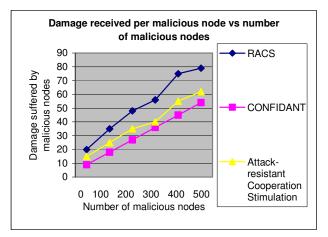


Fig 2. Graphical demonstration of damage received per malicious node vs number of malicious nodes

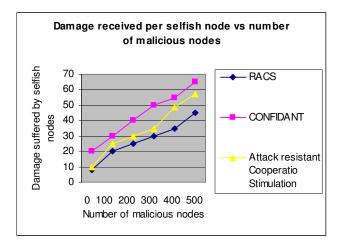


Fig 3. Graphical demonstration of damage received per selfish node vs number of malicious nodes

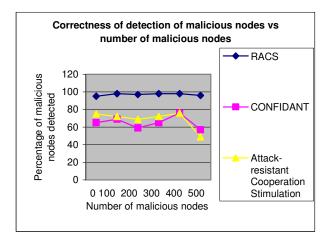


Fig 4. Graphical demonstration of correctness of detection of malicious nodes vs number of malicious nodes

Table VI	:	Improvement of RACS over CONFIDANT and Attack-resistant Cooperation
		Stimulation

	Stillulat	ion				
Performance metric	RACS	over	RACS	over	Attack-Resistant	
	CONFIDANT		Cooperation Stimulation			
Selfish nodes average profit	33.32%		31.45%			
vs number of malicious						
nodes						
Damage received per	37.19%		32.1%			
malicious node vs number of						
malicious nodes						
Damage received per selfish	38.67%		27.32%			
node vs number of malicious						
nodes						
Correctness of detection of	29.28%		22.34%			
malicious nodes vs number						
of malicious nodes						

6. CONCLUSION

RACS is a reputation-based, completely distributed method of detecting and preventing selfish and malicious activities in ad hoc networks. In contrast to the earlier schemes, it employs nodes themselves to monitor activities of other nodes; need for intervention of any centralized body has been intelligently eliminated. The communication procedure has been described in details along with the structure of various categories of control and data packets. RACS discriminates between intentional and unintentional selfish and malicious actions. Nodes that detect malicious/selfish activities of others are recognized network-wide, whereas the culprits have to suffer depending upon their degree of non-cooperating and harmful attitude. Simulation results present in section 5, strongly establish the effectiveness of our proposed RACS system.

REFERENCES

- L. Buttyan, J. P. Hubaux (2001), Nuglets: A virtual currency to stimulate cooperation in selforganized mobile ad hoc networks, Technical Report
- [2] S. Zhong, J. Chen, Y.R Yang (2003), Sprite: A simple cheat-proof, credit-based system for mobile ad hoc networks, Proceedings of IEEE Infocom, San Francisco, pp. 1987-1997
- [3] P. Michiardi, R. Molva (2002), Core: A collaborative reputation mechanism to enforce node cooperation in mobile ad hoc networks, Proceedings of IFIP - Commun. Multimedia Security Conference, Portoroz, Slovenia
- [4] S. Buchegger, J.Y. Le Boudec (2002), Performance analysis of the CONFIDANT protocol: nodes fairness in dynamic ad hoc networks', Proceedings of 3rd ACM International Symposium on Mobile Ad Hoc Network Computing, Lausanne, Switzerland June. pp. – 226-236
- [5] George Karakostas, Euripides Markon (2008), Emergency connectivity in ad hoc networks with selfish nodes, Lecture Notes in Computer Science, Springer Berlin
- [6] Frank Kargl, Andreas Klenk, Stefan Schlott and Michael Weber (2004), Advanced detection of selfish or malicious nodes in ad hoc networks, Euromicro Conference, 2004
- [7] Wei Yu, K.J.R. Liu (2005), Attack-resistant cooperation stimulation in autonomous ad hoc networks, IEEE Journal on Selected Areas in Communication, pp. 2260-2271
- [8] Y. Zhang, W. Lee (2000), Intrusion detection in wireless ad hoc network', Proceedings of 6th Annual International Conference on Mobile Computing and Networking, Boston, August pp. – 275-283
- [9] J.P. Hubaux, L. Buttyan (2000), The quest for security in mobile ad hoc networks, Proceedings of the 1st ACM International Symposium on Mobile Ad Hoc Network Computing, Long Beach, CA, pp. 146-155
- [10] S. Capkun, D.B. Johnson (2003), Rushing attacks and defence in wireless ad hoc routing protocols, Proceedings of ACM workshop on Wireless Security, San Diego, CA, pp. 30-41
- [11] Y.C. Hu, A. Perrig, D.B. Johnson (2002), Ariadne : A secure on-demand routing protocol for ad hoc networks, Proceedings of the 8th Annual International Conference on Mobile Computing and Networking, Atlanta, GA, pp. 275-283
- [12] L. Zhou, Z. Haas (1999), Securing ad hoc networks, IEEE Network Magazine, vol. 13, no. 6, pp. 24-30
- [13] S. Marti, T.J. Giuli, K. Lai (2000), Mitigating routing misbehaviour in mobile ad hoc networks, Proceeding of 6th Annual International Conference on Mobile Computing and Networking, Boston, pp. 255-265
- [14] V. Srinivasan, P. Nuggehalli and R.R. Rao (2003), Cooperation in wireless ad hoc networks, Proceedings of IEEE INFOCOM, San Francisco, pp. 808-817
- [15] www.isi.edu/nsnam/ns

APPENDIX A:

Pseudo code for the procedures receive_allegation and receive_allegation_link are presented below.

Procedure receive_allegation (node n_i, n_j, n_m, string reply, reply1, integer t)
begin
if(check(reply, reply1, n_i, n_j)=1) then
/* check is a function that investigates guilt of n_j according to the digital proof
all_reply. It returns 1 if n_j is found guilty. Otherwise it returns 0. */
begin
blacklist_m[j] = 1;
/* n_j is blacklisted to n_m */

```
reputation m[j] = -\Phi;

/* reputation of n_j is minimized to n_m */

reputation m[i] = \Phi;

/* reputation of n_i is maximized to n_m because n_i has detected misbehaviour of n_j */

/* nodes n_{arr[s]} supported n_i in its procedure of detecting misbehaviour of n_j .So, their

reputation is also maximized to n_m */

end

else

begin

blacklist<sub>m</sub>[i] = 1;

/* n_i is blacklisted to n_m */

reputation m[i] = -\Phi;

/* reputation of n_i is minimized to n_m */

end

end
```

 $Procedure\ receive_allegation_link\ (node\ n_i,\ n_j,\ n_m,\ string\ all_reply,\ integer\ array\ arr,\ integer\ s,\ integer\ t)\ begin$

if(check(all_reply,null, n_i, n_j)=1) then /* check s a function that investigates guilt of n_i according to the digital proof all_reply. It returns 1 if n_i is found guilty. Otherwise it returns 0. */ begin $blacklist_m[j] = 1;$ /* n_i is blacklisted to n_m */ reputation $m[j] = -\Phi;$ /* reputation of n_i is minimized to n_m */ reputation $m[i] = \Phi;$ /* reputation of n_i is maximized to n_m because n_i has detected misbehaviour of n_i */ /* nodes n_{arr[s]} supported n_i in its procedure of detecting misbehaviour of n_i. So, their reputation is also maximized to n_m */ for t = 0 to s-1reputation $_{m}[arr[t]] = \Phi;$ end else begin $blacklist_m[i] = 1;$ /* n_i is blacklisted to n_m */ reputation $m[i] = -\Phi;$ /* reputation of n_i is minimized to n_m */ end end

Procedure route_req (node n_j , n_i , n_s , n_d , integer tm) begin

/* this procedure illustrates how n_j deals with route request message from n_i transmitted at time tm */ msg = store_rreq(node n_j, n_i, n_s, n_d, tm); /* the entire route request is stored in a variable termed msg by store_rreq function*/ if ((n_i \notin n_j.rreq_history) or (tm-time[i][j] > 1)) then begin /* n_i has sent a route-request to n_j for the first time or after at least one second from the earlier routerequest */ rreq[i][j] = 0; /* (rreq[i][j]+1) is the number of route requests of n_i to n_j after at least one second from the earlier routerequest */ time[i][j] = tm;

```
setoff_req = null;
/* time[i][j] is timestamp of last route request message of n<sub>i</sub> to n<sub>i</sub> */
end
else
 begin
  if (rreq[i][j] < 5)
   begin
   rreq[i][j] = rreq[i][j] + 1;
   append (setof_rreq, msg);
   /* setof_rreq is the set of route requests of n<sub>i</sub> to n<sub>i</sub> after at least one second from the
      earlier route-request */
    self_or_mal = random(1);
    if (self_or_mal = 1)
     /* ni will forward the route request message because it has decided to cooperate
        with n<sub>i</sub> */
       forward (n<sub>i</sub>, n<sub>s</sub>, n<sub>d</sub>, sys_time());
   end
   else
   begin
      for each node n_m \in \Phi
    /* \Phi is the set of all nodes in the network */
       send_allegation (n<sub>i</sub>, n<sub>i</sub>, n<sub>m</sub>, setof_req, sys_time());
    /* After receiving this allegation, nm executes a procedure termed as
        receive_allegation */
     end
   end
end
```

Authors

- Anuradha Banerjee is working as a lecturer in kalyani Govt Engg College in the department of Computer Applications since 2003. She completed her B.E. from Bengal Engineering College, Sibpur. She has 22 publications to her credit. She is doing Ph.d. on ad hoc networks.
- Dr. Paramartha Dutta is currently working as a Professor in Visva-Bharati University, Santiniketan. He has completed his M.Tech. from Indian Statistical Institute, Calcutta in 1993 and Ph. D. in Computer Science and Engineering from Bengal Engineering And Science University, Sibpur, West Bengal, India in the year 2005. He has 63 publications in to his credit.



