ON THE TRANSIT POTENTIAL OF THE PLANET ORBITING IOTA DRACONIS

Stephen R. Kane¹, Sabine Reffert², Gregory W. Henry³, Debra Fischer⁴, Christian Schwab², Kelsey I. Clubb⁴, Christoph Bergmann²

Submitted for publication in the Astrophysical Journal

ABSTRACT

Most of the known transiting exoplanets are in short-period orbits, largely due to the bias inherent in detecting planets through the transit technique. However, the eccentricity distribution of the known radial velocity planets results in many of those planets having a non-negligible transit probability. One such case is the massive planet orbiting the giant star iota Draconis, a situation where both the orientation of the planet's eccentric orbit and the size of the host star inflate the transit probability to a much higher value than for a typical hot Jupiter. Here we present a revised fit of the radial velocity data with new measurements and a photometric analysis of the stellar variability. We provide a revised transit probability, an improved transit ephemeris, and discuss the prospects for observing a transit of this planet from both the ground and space.

Subject headings: planetary systems – techniques: photometric – stars: individual (ι Draconis)

1. INTRODUCTION

The detection of exoplanetary transits has revolutionized the way we view giant planets, both in their variety of structures (Batygin et al. 2009) and their formation processes (Veras et al. 2009). Even so, this view is mostly restricted to planets in short-period circular orbits around their host stars. The ground-based transit detection of the planets HD 17156b (Barbieri et al. 2007) and HD 80606b (Laughlin et al. 2009; Moutou et al. 2009), enabled by their high eccentricities (Kane & von Braun 2008, 2009), provided the first insights into the structures of longer-period planets. Further discoveries of long-period planetary transits around bright stars are vital to understanding the dependence of planetary structure/evolution on the periastron distance of the planet (Kane et al. 2009). Provided the orbital parameters can be determined with sufficient precision, monitoring planets detected via the radial velocity technique at predicted transit times provides a means to increase the sample of long-period transiting planets. Efforts to detect transits of the known radial velocity planets are currently being undertaken by the Transit Ephemeris Refinement and Monitoring Survey (TERMS).

Amongst the radial velocity planet discoveries, a substantial number have been found to orbit giant stars. Recent examples of such discoveries include the planetary companions of 11 Ursae Minoris and HD 32518 (Döllinger et al. 2009) and HD 102272 (Niedzielski et al. 2009). These detections are in good agreement with predictions of their frequency and dependence on host star mass (Ida & Lin 2005; Kennedy & Kenyon 2008). In particular, planets orbiting giants stars tend to have

skane@ipac.caltech.edu

large transit probabilities due to the size of the host stars (Assef et al. 2009). Giant stars present significant challenges, however, to those who intend to monitor those stars for the purpose of detecting exoplanetary transits. A good example is the planet orbiting HD 122430 (Setiawan et al. 2004), for which the combination of the 22.9 R_{\odot} host star (da Silva et al. 2006) and the high eccentricity of the planetary orbit lead to a transit probability of $\sim 32\%$. However, assuming a Jupiter radius for the planet requires the unambiguous detection of a 1.9×10^{-5} transit depth. Additionally, the uncertainty in the orbital parameters of the planet means that a large transit window will need to be continuously monitored (Kane et al. 2009). Finally, a photometric survey of giant stars by Henry et al. (2000) found that almost half of their sample exhibited low-level photometric variability that would further complicate transit detection.

The planet orbiting iota Draconis (hereafter ι Dra) presents a particularly interesting case. The host star is a K2 giant, is very bright (V = 3.29), and is frequently referred to by its other common aliases of HD 137759 and HIP 75458. A thorough spectral analysis of this star was undertaken by Sadakane et al. (2005), who found a metallicity of [Fe/H] = 0.12. The planetary companion was discovered by Frink et al. (2002), and the orbit was further refined by Zechmeister et al. (2008), whose radial velocity data revealed a linear trend over time. In addition to the large stellar radius, the planetary orbit is highly eccentric and the argument of periastron ($\omega \sim 90^{\circ}$) ensures that the periastron passage occurs approximately in the observer-star plane perpendicular to the line-of-sight.

Here we present new radial velocity data for ι Dra b and an analysis of the photometric stability of the host star. These data are used to provide a well-constrained transit ephemeris for the next 10 years and an assessment of the feasibility of detecting a transit for the planetary companion. This analysis and discussion may be used as a model for how to consider the transit detection potential for each of the planets orbiting giant stars. In Section 2 we present the new radial velocity data and revised or-

 ¹ NAŠA Exoplanet Science Institute, Caltech, MS 100-22, 770
South Wilson Avenue, Pasadena, CA 91125, USA
² ZAH-Landessternwarte, Königstuhl 12, 69117 Heidelberg,

² ZAH-Landessternwarte, Königstuhl 12, 69117 Heidelberg, Germany

³ Center of Excellence in Information Systems, Tennessee State University, 3500 John A. Merritt Blvd., Box 9501, Nashville, TN 37209, USA

⁴ Department of Physics & Astronomy, San Francisco State University, San Francisco, CA 94132, USA

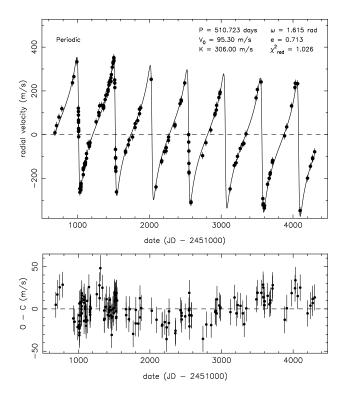


FIG. 1.— Radial velocity measurements of ι Dra along with the best-fit orbital solution (solid line). The lower panel shows the residuals of the fit, observed minus calculated (O - C).

bital solution. Section 3 discusses the geometric transit probability of the planet and the predicted transit depth, and in Section 4 we calculate the transit ephemeris for the planet. Section 5 presents the photometric analysis of the host star, and in Section 6 we discuss the potential for detecting a transit of the planet.

2. ORBITAL SOLUTION

The initial orbital solution provided by Frink et al. (2002) had relatively large uncertainties associated with the orbital parameters because they had only a single cycle of the planetary orbit. The revised solution by Zechmeister et al. (2008) is a significant improvement, mostly due to the large increase in time baseline leading to a much better-constrained period. Here we combine the Lick Observatory data published by Zechmeister et al. (2008) with further data covering almost two additional cycles of the orbit. The additional data were also acquired with the 0.6m Coudé Auxillary Telescope and the Hamilton Echelle Spectrograph at Lick Observatory with the same techniques described by Zechmeister et al. (2008).

The combined data are shown in Figure 1 along with the best-fit Keplerian model. A noise component of 14.5 m/s was added in quadrature to the derived uncertainties for each measurement in order to force $\chi^2 \sim 1$. As was noted by Zechmeister et al. (2008), the addition of a linear trend of ~ -13.65 m/s/yr is required to provide an adequate fit to the data. The residuals to the fit, shown in the lower panel of Figure 1, have an RMS of 15.05 m/s. This level of stellar jitter is common for evolved stars (Wright 2005). Zechmeister et al. (2008) find a particularly strong stellar oscillation signature for

TABLE 1 Fit parameters for ι Dra.

Parameter	2008 fit	Revised fit
P (days)	510.88 ± 0.15	510.72 ± 0.07
$K \; (\rm km \; s^{-1})$	299.9 ± 4.3	306.0 ± 3.8
ω (°)	88.7 ± 1.4	92.5 ± 0.7
e	0.7261 ± 0.0061	0.713 ± 0.008
$t_p \ (JD - 2450000)$	2013.94 ± 0.48	2015.36 ± 0.16
Linear trend $(m/s/yr)$	-13.8 ± 1.1	-13.65 ± 0.75

NOTE. — The orbital parameters for ι Dra as measured by Zechmeister et al. (2008), and the revised orbital parameters based upon the combined dataset presented in this paper.

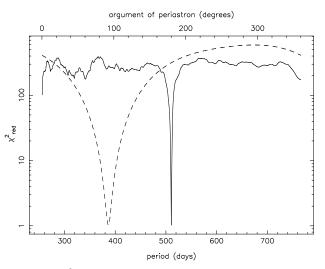


FIG. 2.— χ^2 maps for the fitted period (solid line) and argument of periastron (dashed line).

 ι Dra with a frequency of 3.8 days⁻¹. A fourier analysis of the residuals did not reveal any further significant periodicity. The orbital parameters for the fit presented here are shown in Table 1, along with the parameters determined by Zechmeister et al. (2008) for comparison.

Although the eccentricity and periastron argument have comparable precisions resulting from this fit, the ephemeris critical parameters of period and time of periastron passage (Kane et al. 2009) are significantly improved. This is represented in Figure 2, which shows the reduced χ^2 maps of parameter space for both the period (solid line) and the periastron argument (dashed line), in which one parameter is varied whilst holding all other parameters fixed. The large number of orbital phases covered prevents significant global minima from occurring in period space, but the periastron argument is less constrained due to the need for more measurements during the eccentric (rapidly changing) phase of the planetary orbit.

3. TRANSIT PROBABILITY, DEPTH, AND DURATION

As described by Barnes (2007) and Kane & von Braun (2008), the transit probability is a strong function of both the eccentricity and the argument of periastron. In particular, the transit probability is the strongest when the periastron passage occurs close to the star-observer line of sight, or where $\omega = 90^{\circ}$. The orbit for ι Dra b, shown in Figure 3, is thus very well suited to produce a relatively high transit probability.

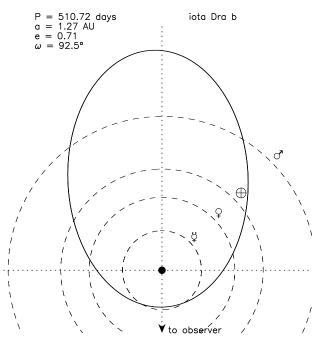


FIG. 3.— The orbit of the planet orbiting ι Dra (solid line) and the orbits of the Solar System planets for comparison (dashed lines).

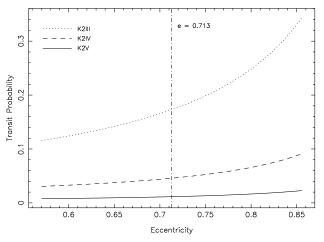


FIG. 4.— Transit probability as a function of eccentricity for three different stellar models, showing the dramatic impact of the host being a giant star.

The other two primary factors that impact the transit probability are the radii of the planet and the host star. One can see from Figure 3 that ι Dra b would have a similar transit probability to Mercury if it wasn't for these additional factors. To demonstrate the impact of the stellar radius and orbital eccentricity, Figure 4 shows how the transit probability varies as a function of eccentricity for three different luminosity classes for a K2 star. This uses the best-fit orbital parameters shown in Table 1 and assumes a planetary radius of one Jupiter radius. The effect of eccentricity is clearly dramatic for giant stars, driving the transit probability past 30% for eccentricities greater than ~ 0.85.

However, the dramatic positive effect the stellar radius has upon the transit probability results in an equally dramatic negative effect upon the transit depth. For the host star mass and radius, we adopt the values of $M_{\star} = 1.05 M_{\odot}$ and $R_{\star} = 12.88 R_{\odot}$ respectively, as mea-

TABLE 2TRANSIT PROBABILITIES, DEPTHS, AND DURATIONS.

R_{\star}	e	P_t (%)	$\Delta F/F_0$	t_d (days)
1.00	0.000	0.41	1.30×10^{-2}	0.63
1.00	0.713	1.42	1.30×10^{-2}	0.26
12.88	0.000	4.74	$7.84 imes 10^{-5}$	7.42
12.88	0.713	16.52	7.84×10^{-5}	3.04

NOTE. — These calculations assume a planetary radius of $R_p = 1.11R_J$.

sured by Allende Prieto & Lambert (1999). This stellar mass produces a planetary mass of $M_p \sin i = 8.7 M_J$ and semi-major axis of a = 1.27 AU. Using the methods described in Bodenheimer et al. (2003), we estimate a planetary radius of $R_p = 1.11R_J$. The uncertainty in the stellar mass/radius and subsequent uncertainty in the planetary mass/radius has a minor effect on the estimated transit duration but in no way effects the predicted transit mid-points since these are derived using the orbital parameters. Additionally, planetary radii become insenstive to mass in the high-mass regime, as demonstrated by the high-mass planets XO-3 b and CoRoT-3 b. Planetary radii have very little impact on both the transit probability and duration since $R_p \ll R_{\star}$, but the insensitivity of radius to mass as described makes this impact neglible in nature.

Table 2 shows the calculated transit probability (P_t) , depth, and duration (t_d) for ι Dra b using the orbital parameters from Table 1. For comparative purposes, these parameters are also shown for a solar radius star. The problem of the transit depth becomes very apparent when one draws this comparison and, as described earlier, is one of the main hinderances to ground-based detection of such transits. The expected long duration of the transit from a single telescope is impossible. These issues are described in more detail in the following sections.

4. TRANSIT EPHEMERIS REFINEMENT

The accuracy of the predicted transit mid-point, and the size of the time window in which the complete transit could occur, are of course highly dependent upon the uncertainties associated with the orbital parameters. The calculations for predicting transit ephemerides and the influence of period and time of periastron passage are described in detail by Kane et al. (2009). Based upon the improved orbital parameters shown in Table 1, the transit ephemeris for ι Dra b has been calculated for the next 10 years and is shown in Table 3.

The size of the new predicted transit window is 73.56 days based upon the orbital parameters of Frink et al. (2002) and 6.05 days based upon the orbital parameters of Zechmeister et al. (2008). With the improved orbital parameters described in this paper, the next predicted transit window has been reduced in size to 4.35 days. By the time the 2020 transit prediction arrives, the size of the transit window will have grown to 5.33 days. It should be noted that, despite the remaining large size of the transit duration, which is expected to be ~ 3.0 days as shown in Table 2. Even so, attempts to obtain full coverage of the transit window from the ground will re-

TABLE 3 Refined transit ephemeris for ι Dra B.

Beginning		Mid-point		End	
JD	Date	JD	Date	JD	Date
2455587.81	$2011 \ 01 \ 26 \ 07 \ 20$	2455589.98	2011 01 28 11 35	2455592.16	2011 01 30 15 50
2456098.46	$2012 \ 06 \ 19 \ 22 \ 56$	2456100.70	$2012 \ 06 \ 22 \ 04 \ 52$	2456102.95	$2012 \ 06 \ 24 \ 10 \ 48$
2456609.11	$2013 \ 11 \ 12 \ 14 \ 32$	2456611.42	$2013\ 11\ 14\ 22\ 09$	2456613.74	$2013\ 11\ 17\ 05\ 46$
2457119.76	$2015\ 04\ 07\ 06\ 08$	2457122.14	$2015\ 04\ 09\ 15\ 26$	2457124.53	$2015\ 04\ 12\ 00\ 43$
2457630.41	$2016\ 08\ 29\ 21\ 44$	2457632.86	$2016\ 09\ 01\ 08\ 43$	2457635.32	$2016\ 09\ 03\ 19\ 41$
2458141.06	$2018 \ 01 \ 22 \ 13 \ 20$	2458143.58	$2018 \ 01 \ 25 \ 01 \ 59$	2458146.11	$2018 \ 01 \ 27 \ 14 \ 38$
2458651.71	$2019\ 06\ 17\ 04\ 56$	2458654.30	2019 06 19 19 16	2458656.90	$2019\ 06\ 22\ 09\ 36$
2459162.36	$2020\ 11\ 08\ 20\ 32$	2459165.02	$2020\ 11\ 11\ 12\ 33$	2459167.69	$2020\ 11\ 14\ 04\ 34$

NOTE. — The columns indicate the beginning, mid-point, and end of the transit window in both Julian and calendar date for the next 10 years. The calendar date is expressed in UT and includes the year, month, day, hour, and minute.

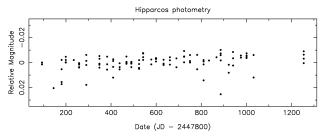


FIG. 5.— Photometry of ι Dra from the Hipparcos mission.

quire a multi-longitudinal campaign during which one can only hope for cooperative weather. The complete observation of an ingress or egress during a single night is a substantially more achievable goal under such circumstances. However, one still must contend with the challenge of meeting the photometric precision requirements for a successful detection.

5. PHOTOMETRIC STABILITY

SIMBAD refers to ι Dra as a variable star based on its citation as NSV 7077 in the *New Catalogue of Suspected Variable Stars* (Kukarkin et al. 1982). The NSV entry is based on the photometric study of Jackisch (1963), who reported a magnitude range of 0.09 mag. Later, Percy (1993) included ι Dra in his search for photometric variability in K giants chosen from the *Bright Star Catalogue* (Hoffleit & Jaschek 1991) and found the star to be constant to a limit of 0.01 mag.

We investigated the photometric stability of ι Dra using newer observations. The *Hipparcos* satellite observed the star during its three-year mission and acquired a photometric data set consisting of 104 measurements spanning a period of 1160 days (Perryman et al. 1997). The scatter of the 104 ι Dra measurements is 0.005 mag, while the range of the observations, defined in terms of the 5th and 95th percentiles of their distribution, is 0.02 mag. The scatter is roughly consistent with the expected uncertainty of a single observation, but the range is roughly twice that expected from a constant star. Consequently, the Hipparcos Catalogue (Perryman et al. 1997) lists the variability type for ι Dra as a blank, indicating that the star "could not be classified as variable or constant." We performed a Fourier analysis of the *Hipparcos* data, plotted in Figure 5, and confirmed the absence of any significant periodic variability.

We also acquired new Johnson B and V observations with the T3 0.4 m Automatic Photoelectric Telescope

(APT) located at Fairborn Observatory in the Patagonia Mountains of southern Arizona. Between 2010 January and May, T3 observed ι Dra differentially with respect to a nearby comparison star in the following sequence, termed a group observation: S, C, V, C, V, C, V, C, S, where S is a sky reading, C is the comparison star HD 144284 $= \theta$ Dra (V = 4.01, B - V = 0.53, F8 IV), and V is the program (variable?) star ι Dra (V = 3.29, B - V = 1.17,K2 III). A 2.3 mag neutral-density filter was used in combination with the B and V filters to attenuate the signal and so minimize the deadtime correction for the two bright stars. Three V - C differential magnitudes in both B and V were computed from each sequence and averaged to create B and V group means. Group mean differential magnitudes with internal standard deviations greater than 0.01 mag were rejected to eliminate observations taken under non-photometric conditions. The surviving group means were corrected for differential extinction with nightly extinction coefficients, transformed to the Johnson system with yearly-mean transformation coefficients, and treated as single observations thereafter. The typical precision of a single group-mean observation from T3, as measured for pairs of constant stars, is $\sim 0.004-0.005$ mag (Henry et al. 2000). The APT acquired one or two group observations each clear night except for three full nights when the star was observed at a much higher cadence of ~ 10 group observations per hour. The APT collected a total of 224 B and 220 V group observations. Further details on the automatic operation of this telescope, the observing procedures, and the data reduction process can be found in Henry et al. (2000) and references therein.

The complete, reduced Johnson B data set is plotted in the top panel of Figure 6; the bottom panel presents just the high-cadence B photometry from one of the three monitoring nights. The data in both panels scatter about their means with a standard deviation of 0.0041 mag, after a half dozen outliers are removed in each case. Results for the V observations are essentially identical (0.0043 mag). Thus, our observations suggest that ι Dra, as well as its comparison star *theta* Dra, are both constant to a limit of approximately 0.004 mag.

We note, however, that the first half of the complete Band V light curves suggest possible very-low-amplitude variability on a timescale of ~ 30 days. The variation then seems to damp out during the second half of the light curve. We performed Fourier analyses of the complete B and V data sets and found no significant pe-

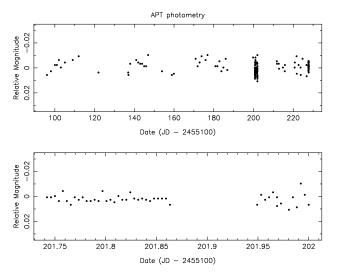


FIG. 6.— Johnson *B* photometry of ι Dra obtained using the T3 0.4 m APT at Fairborn Observatory showing long-term (top panel) and short-term (bottom panel) stability of ~ 0.004.

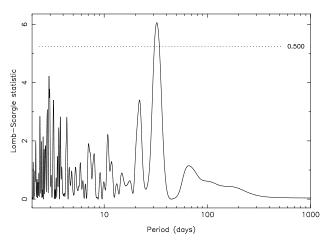


FIG. 7.— Periodogram of the B observations acquired with the T3 APT. No strong periodicity is seen, but the highest peak at 32 days is consistent with inspection of the first half of the light curve.

riodic variability in either case (see Figure 7 for the B data). These results are somewhat reminiscent of the light curves and period analyses of the K giants presented in the survey of Henry et al. (2000). Further observations will be required to determine if the apparent low-amplitude variability is real. For now, we claim only that ι Dra is constant to ~ 0.004 mag. We also conclude that the photometric variability reported by Jackisch (1963) is spurious and that *iota* Dra has yet to prove its status as a variable star.

In addition to improving the radial velocity orbit of ι Dra b and detecting a linear trend in the residuals, Zechmeister et al. (2008) also found evidence for short-period radial velocity variations in the range 0.25–0.33 days (we note that corresponding short-period photometric variations are *not* seen in our three nights of high-cadence observations). Using the radius measured by Allende Prieto & Lambert (1999) of $R_{\star} = 12.88R_{\odot}$ and the rotational velocity measured by de Medeiros & Mayor (1999) of 1.5 km/s, we estimate the expected rotation period of ι Dra to be ~ 434 days. Thus, the possible low-amplitude variability seen

in our photometry and the short-period, low-amplitude radial velocity variability found by Zechmeister et al. (2008) cannot be caused by the rotation of the star. Zechmeister et al. (2008) note that their short-period radial velocity variations may be similar to solar-type oscillations. Likewise, Henry et al. (2000) concluded that the low-amplitude, short-period photometric variability found in their sample of K giants could not be due to rotational modulation but had timescales consistent with radial pulsation.

6. PROSPECTS FOR TRANSIT DETECTION

6.1. Photometric Detection

The prospects for successful detection of a transit of ι Dra b rely upon achieving the necessary photometric precision. The brightness of the star makes it a difficult target to observe with traditional CCD photometry due to saturation. Ground-based observations with photoelectric photometers, such as the APTs, mitigate this problem but are still challenged by the < 0.0001 mag transit depth. Assef et al. (2009) suggest observing the star during the transit window using narrowband filters which would isolate the Ca II H and K chromospheric emission at the stellar limb, the effect of which will be to increase the depth of the transit.

While we did not definitely detect photometric variability in ι Dra, the amplitude and timescale of possible photometric variations are significantly larger than the predicted transit duration. Hence, two possibilities present themselves for detection of the transit in the face of these potential variations. If the periodic variation is well-defined over long time periods then it could be accurately modeled and subtracted from the data. Regardless, the transit window is shorter such that the variation is not expected to impact the transit detection on those timescales. Although the long transit duration prevents the monitoring of a complete transit within a single night, ground-based observations of a complete transit window of HD 80606b have been accomplished by Hidas et al. (2010) by obtaining multi-longitudinal coverage. In addition, the required cadence is much lower than for a typical hot Jupiter which allows greater flexibility in binning the measurements for greater precision.

Another possibility is to attempt complete monitoring of the transit window from a space-based observatory. Consider the case of HD 209458b, for which the host star is a V = 7.65 main sequence star. Transits of this planet have been observed by both Hubble Space Telescope (HST) and the Microvariability and Oscillations of Stars (MOST) satellite at very high precision. The HST observations by Brown et al. (2001) achieved a precision of 1.1×10^{-4} and the MOST observations by Croll et al. (2007) achieved a precision of 3.5×10^{-3} . Assuming a precision which is dominated by photon noise, these values convert to ι Dra precisions of 1.5×10^{-5} and 4.7×10^{-4} for HST and MOST respectively. These predicted precisions bring the detection of a transit of ι Dra b within reach since the necessarily high cadence of these observations will require binning of the data over the long transit duration. It should be noted however that observations of ι Dra with MOST are difficult because it is significantly north of the Continous Viewing Zone (CVZ).

6.2. Spectroscopic Detection

The Rossiter-McLaughlin (RM) effect (McLaughlin 1924; Rossiter 1924) provides a means whereby an exoplanet may be detected and indeed discovered spec-The first precedent for discovering a troscopically. planet through this method occurred with the wellknown planet orbiting HD 189733 (Bouchy et al. 2005). The application of the RM effect to transiting exoplanets has been described in detail by Gaudi & Winn (2007). The amplitude of the RM effect, K_R is

$$K_R \equiv V_S \sin I_S \frac{\gamma^2}{1 - \gamma^2} \tag{1}$$

where $V_S \sin I_S$ is the rotational velocity of the star and γ is the transit depth.

The proportionality of the RM amplitude with the rotational velocity of the star presents an immediate large bias against giant stars due to their relatively slow rotation rate. For ι Dra, the rotational velocity has been measured by de Medeiros & Mayor (1999) to be 1.5 km/s. Using the estimated transit depth of 7.84×10^{-5} from Table 2, the amplitude of the RM effect as the planet transits is predicted to be only 12 cm/s! Any attempt to measure such a spectroscopic transit signature will undoubtedly require awaiting the next generation of radial velocity instruments.

7. CONCLUSIONS

Inadequate precision of orbital parameters presents a major hinderance to testing the transit hypothesis of planets discovered using the radial velocity technique. The challenge of improving transit ephemerides and monitoring transit windows is currently being met by such groups as the Transit Ephemeris Refinement and Monitoring Survey (TERMS). The value of such a survey includes an improved understanding of planetary orbits and the potential for gaining insight into the exoplanet mass-radius relationship for the brightest host stars.

For giant stars, this regime is largely unexplored even though giant stars have the highest transit probabilities since $P_t \propto R_{\star}$. Eccentric orbits of planets around giant stars are relatively rare, with only a handful exceeding an eccentricity of 0.5, including HD 122430b and ι Dra b. The planet orbiting HD 13189 (Hatzes et al. 2005) has an eccentricity of 0.28 but this is more than compensated for by the host; a K2 II star with an estimated radius exceeding 50 R_{\odot} .

The case of ι Dra b is particularly interesting since the stellar radius and orbital elements create a transit probability exceeding that of a hot Jupiter (P < 5 days), despite having an orbital period of more than 500 days. Our refined orbital solution produces a transit window that is accessible to a concerted ground-based effort or modest space-based effort with potentially high return for a successful transit detection. In addition, our photometry shows the short-term stability of ι Dra to be comparatively favourable for typical late-type giant stars. A fourier analysis of the photometry reveals a periodic signal at ~ 32 days, although the weakness of the signal makes its presence inconclusive and we conclude that ι Dra is constant at the ~ 0.004 mag level. However, the challenge of achieving the needed photometric precision required to achieve an unambiguous detection for the transit will likely require spaced-based observations during the transit window.

ACKNOWLEDGEMENTS

The authors would like to thank David Ciardi and Andrew Howard for several useful suggestions. We thank the many CAT observers who have observed ι Dra over the years, especially David Mitchell and Saskia Hekker. Contributions of Andreas Quirrenbach to the K giants radial velocity monitoring program at Lick Observatory are gratefully acknowledged. This research has made use of the NASA/IPAC/NExScI Star and Exoplanet Database, which is operated by the Jet Propulsion Laboratory, California Institute of Technology, under contract with the National Aeronautics and Space Administration.

REFERENCES

- Allende Prieto, C., Lambert, D.L., 1999, A&A, 352, 555
- Assef, R.J., Gaudi, B.S., Stanek, K.Z., 2009, ApJ, 701, 1616 Barbieri, M., et al., 2007, A&A, 476, L13
- Barnes, J.W., 2007, PASP, 119, 986
- Batygin, K., Bodenheimer, P., Laughlin, G., 2009, ApJ, 704, L49 Bodenheimer, P., Laughlin, G., Lin, D.N.C., 2003, ApJ, 592, 555
- Bouchy, F., et al., 2005, A&A, 444, L15
- Brown, T.M., Charbonneau, D., Gilliland, R.L., Noyes, R.W.,
- Burrows, A., 2001, ApJ, 552, 699
- Croll, B., et al., 2007, ApJ, 658, 1328
- da Silva, L., et al., 2006, A&A, 458, 609
- de Medeiros, J.R., Mayor, M., 1999, A&AS, 139, 433
- Döllinger, M.P., Hatzes, A.P., Pasquini, L., Guenther, E.W.,
- Hartmann, M., 2009, A&A, 505, 1311
- Frink, S., Mitchell, D.S., Quirrenbach, A., Fischer, D.A., Marcy, G.W., Butler, R.P., 2002, ApJ, 576, 478
- Gaudi, B.S., Winn, J.N., 2007, ApJ, 655, 550
- Hatzes, A.P., Guenther, E.W., Endl, M., Cochran, W.D., Döllinger, M.P., Bedalov, A., 2005, A&A, 437, 743
- Henry, G.W., Fekel, F.C., Henry, S.M., Hall, D.S., 2000, ApJS, 130, 201
- Hidas, M.G., et al., 2010, MNRAS, 406, 1146
- Hoffleit, D., Jaschek, C.V., 1991, The Bright Star Catalogue, 5th edition (New Haven: Yale Univ. Obs.)
- Ida, S., Lin, D.N.C., 2005, ApJ, 626, 1045

- Jackisch, G., 1963, Veroeffentlichungen der Sternwarte in Sonneberg (Publications of Sonneberg Observatory), Bd. 5,
- Heft, 5., p. 232
- Kane, S.R., von Braun, K., 2008, ApJ, 689, 492
- Kane, S.R., von Braun, K., 2009, PASP, 121, 1096 Kane, S.R., Mahadevan, S., von Braun, K., Laughlin, G., Ciardi, D.R., 2009, PASP, 121, 1386
- Kennedy, G.M., Kenyon, S.J., 2008, ApJ, 673, 502
- Kukarkin, B.V., et al., 1982, New Catalogue of Suspected Variable Stars, Moscow: Academy of Sciences
- Laughlin, G., Deming, D., Langton, J., Kasen, D., Vogt, S., Butler, P., Rivera, E., Meschiari, S., 2009, Nature, 457, 562
- McLaughlin, P.R., 1924, ApJ, 60, 22
- Moutou et al., 2009, A&A, 498, L5
- Niedzielski, A., Goździewski, K., Wolszczan, A., Konacki, M., Nowak, G., Zieliński, P., 2009, ApJ, 693, 276
- Percy, J.R., 1993, PASP, 105, 1422
- Perryman, M.A.C., et al., 1997, A&A, 323, L49
- Rossiter, R.A., 1924, ApJ, 60, 15
- Sadakane, K., Ohnishi, T., Ohkubo, M., Takeda, Y., 2005, PASJ, 57.127
- Setiawan, J., Pasquini, L., da Silva, L., Hatzes, A.P., von der
- Lühe, O., Girardi, L., de Medeiros, J.R., Guenther, E., 2004, A&A, 421, 241
- Veras, D., Crepp, J.R., Ford, E.B., 2009, ApJ, 696, 1600
- Wright, J.T., 2005, PASP, 117, 657

Zechmeister, M., Reffert, S., Hatzes, A.P., Endl, M., Quirrenbach, A., 2008, A&A, 491, 531