

Nodes vs. minima in the energy gap of iron-pnictides from field-induced anisotropy

A. B. Vorontsov

Department of Physics, Montana State University, Bozeman, Montana, 59717, USA

I. Vekhter

Department of Physics and Astronomy, Louisiana State University, Baton Rouge, Louisiana, 70803, USA

(Dated: October 2, 2018)

We develop the formalism for computing the oscillations of the specific heat and thermal transport under rotated magnetic field in multiband superconductors with anisotropic gap and apply it to iron-based materials. We show that these oscillations change sign at low temperatures and fields, which strongly influences the experimental conclusions about the gap structure. We find that recent measurements of the specific heat oscillations indicate that the iron-based superconductors possess an anisotropic gap with deep minima or nodes close to the line connecting electron and hole pockets. We predict the behavior of the thermal conductivity that will help distinguish between these cases.

PACS numbers: 74.20.Rp, 74.70.Xa, 74.25.fc

Discovery of superconductivity in iron-pnictides re-energized the effort to understand the properties of the paired state in correlated electron systems. Materials containing FeAs [1, 2] or Fe(Se,S,Te) [3, 4] layers are quasi-two-dimensional, and most are antiferromagnetic (AFM) at stoichiometry, which led to early comparisons to the cuprate superconductors (SCs). Unlike cuprates, the pnictides remain metallic [1–7] in the AFM state, suggesting that the itinerant correlated picture is more appropriate. This view is also supported by the agreement between the band structure calculations and the measured Fermi surface [8–12].

The complication is that all five d -orbitals of Fe ions contribute to the density of states (DOS) close to the Fermi level resulting in multiple Fermi surface (FS) sheets. The complete description of these materials includes two to three hole bands at the center (Γ -point) of the Brillouin Zone (BZ) and two electron bands in the corner of the BZ, hereafter referred to as M -point. This multiband nature is essential for the ongoing debate about the structure of the superconducting order parameter in iron-based SCs.

Superconductivity in pnictides is likely due to the magnetically assisted electron scattering between the nearly-nested hole (h) and electron (e) FS sheets [8], leading to a so-called s^\pm state, with both pockets fully gapped, and $\Delta_e = -\Delta_h$. [13–15] Detailed description of spin fluctuations and intra-band Coulomb scattering favors anisotropic gaps: only on the electron sheets for the A_{1g} (extended s -wave) representation, [16–20], and on all FS sheets for the gap of B_{1g} (d -wave) character [21, 22]. The latter gap shape is unlikely since ARPES measurements see nearly uniform gaps on hole FS. [10, 23–28]

The magnitude of the anisotropic component in the A_{1g} state depends on the values of the interaction parameters and hence is material-dependent. Thus, possibilities range from isotropic Δ_e , to a gap with deep minima on the electronic FS along Γ - M line, to a state with

a pair of “accidental” nodes near this line [18, 19, 29]. In the unlikely case of the dominant anisotropic component, the nodes move to positions along the sides of the crystallographic BZ. Signatures of low-energy excitations were found in Co-doped Ba(FeAs)₂ [30], LaFePO [31, 32], BaFe₂(As_{1-x}P_x)₂ [33–35] and Fe(Se,Te) [36] materials. However, the detailed gap structure of the pnictides, including the location of the possible nodes on the electron sheet, still needs to be unambiguously determined.

Oscillations of the thermodynamic and transport coefficients in SCs with anisotropic gap as a function of the relative orientation of the magnetic field and the nodal (or quasi-nodal) directions [37–41] are extensively used to determine the position of the *symmetry-enforced* gap nodes [42, 43]. The key prediction of the inversion of the anisotropy [39], the switch from the minima to maxima for the field along the direction of the smallest gap, was recently confirmed [44]. A similar test was suggested for pnictides in Ref. [45], and very recent measurements of the specific heat in the vortex state of Fe(Se,Te) [46] were interpreted as leading to a surprising conclusion that the nodes of the gap are along the principal directions in the Brillouin Zone. This stimulated our study.

In this Letter we develop the formalism for computing the properties of the vortex state of multiband two-dimensional (2D) superconductors under an in-plane magnetic field. We specifically address the states without symmetry-enforced nodes, such as pnictides. [47] We analyze the behavior of the specific heat, (C), and the electronic thermal conductivity, (κ), focusing on the regime where the inversion of the oscillations occurs, and compare it with data in Ref. [46]. Accounting for the inversion we find that, contrary to the conclusions of that paper, the results are most consistent with either deep minima or nodes close to the Γ - M direction. We predict the evolution of the C and κ as a function of the field direction for different temperatures and fields.

We consider a superconducting gap with the basis func-

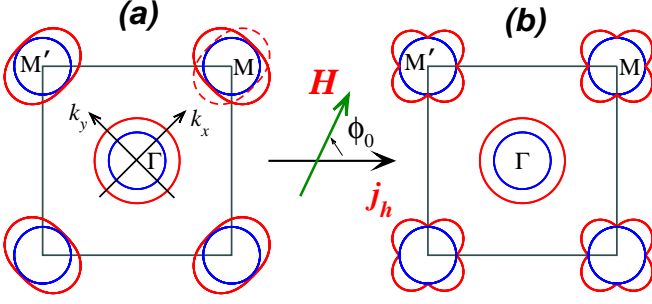


FIG. 1: (Color online) Fermi surfaces and energy gaps in the two band model of iron-pnictides. The true structure is obtained by folding the FS sheets (blue) and SC gaps (red) along the sides of the square (full and dashed lines at M). The hole FS around Γ has an isotropic gap. The A_{1g} gap on the electronic FS may be isotropic, have deep minima along Γ - M line [panel (a), $r = 0.45$ in Eq. (1)] or nodes along the $[100]$ as in panel (b), $r = 1$. We take the heat current along $[100]$, as shown.

tion in the A_{1g} representation, $\mathcal{Y}(k_x, k_y) = a + b(\cos k_x + \cos k_y)$, where k_x and k_y belong to the unfolded Brillouin Zone, Fig. 1(a), and the ratio a/b determines the anisotropy of the gap. In that scheme a circular hole sheet is centered around Γ point, and the electron sheets are centered around M point and its equivalents. This choice of $\mathcal{Y}(k_x, k_y)$ gives nearly isotropic order parameter on the hole FS, $\Delta_h(\phi) = \Delta_1$, and, generally, an anisotropic gap on the electron FS, $\Delta_e(\phi) = \Delta_2 \mathcal{Y}_e(\phi)$,

$$\mathcal{Y}_e(\phi) = (1 - r) \mp r \sin 2\phi, \quad \mp \text{ for } M, M', \quad (1)$$

where ϕ is the angle from the $[100]$ direction, see Fig. 1. The gap has either minima along Γ - M line ($r < 0.5$, Fig. 1a) or nodes close to Γ - M line for $r \gtrsim 0.5$, which approach $[100]$ and $[010]$ directions for $r = 1$, Fig. 1b. We consider these cases below.

We compute the field-dependent specific heat and electronic thermal conductivity by solving the equation for the quasiclassical Green's function \hat{g} in the particle-hole (Nambu) space, as in Refs. [40, 41]. To treat multiple bands we introduce $\hat{g}_{n=1,2}(\mathbf{R}, k; \varepsilon)$, with k -parameter running over the hole FS ($n = 1$) twice (two equivalent hole bands), and over the two electronic FSs ($n = 2$) at points M and M' . In each band, given the Fermi velocity $\mathbf{v}_n(k)$ and the vector potential $\mathbf{A}(\mathbf{R})$ of the magnetic field, we solve the transport equation for \hat{g}_n at energy ε ,

$$\left[\left(\varepsilon + \frac{e}{c} \mathbf{v}_n \mathbf{A}(\mathbf{R}) \right) \hat{\tau}_3 - \hat{\Delta}_n - \hat{\sigma}_n \hat{g}_n \right] + i \mathbf{v}_n \cdot \nabla_{\mathbf{R}} \hat{g}_n = 0, \quad (2)$$

subject to the normalization condition $\hat{g}_n^2 = -\pi^2 \hat{1}$. Here $\hat{\tau}_3$ is the Pauli matrix, and the spatial dependence of the order parameter is that of the Abrikosov vortex lattice,

$$\Delta_n(\mathbf{R}, k) = \Delta_n(k) \sum_{l_y} C_{l_y} \frac{e^{il_y \tilde{y}}}{\sqrt{\Lambda}} \tilde{\Phi}_0 \left(\frac{\tilde{x} - \Lambda^2 l_y}{\Lambda} \right),$$

where $\tilde{\Phi}_0(z)$ is the ground state wave function of a harmonic oscillator, \tilde{x} and \tilde{y} are in the plane normal to the field, and the magnetic length $\Lambda^2 = \hbar c / 2eH$. Two bands are mixed through the self-consistency on $\Delta_n(\mathbf{R}, k) = T \sum_{\varepsilon_m, k', n'} V_{n, n'}(k, k') f_{n'}(\mathbf{R}, k'; \varepsilon_m)$, where f_n , the Gor'kov pairing amplitude, is the off-diagonal component of \hat{g}_n ; and on the impurity self-energy, $\hat{\sigma}_n$, which is determined in the self-consistent t -matrix approximation for two bands [48], so that $\hat{\sigma}(\mathbf{R}; \varepsilon) = n_{imp} \hat{t}_s(\mathbf{R}; \varepsilon)$. We take a negative inter-band pair hopping, $V_{12}(k, k') = -|V| \mathcal{Y}(k) \mathcal{Y}(k')$ which leads to the opposite signs of gaps Δ_1 and Δ_2 .

We employ the extended Brandt-Pesch-Tewordt (BPT) approximation where the diagonal components of \hat{g}_n , the propagators g_n and \bar{g}_n , are replaced by their spatial average, while the full dependence of f_n is kept. This approach is described and justified in Refs. [40, 49, 50], and the results obtained from the self-consistent solution of the quasiclassical equations in a single band agree with those obtained using our method nearly perfectly. [51]

Once the Green's function and the self-energies are determined, we find the low-temperature specific heat from

$$\frac{C(T, \mathbf{H})}{T} = \int_{-\infty}^{\infty} \frac{d\varepsilon}{T} \frac{\varepsilon^2}{4T^2} \cosh^{-2} \frac{\varepsilon}{2T} \sum_{n=1,2} N_n(\varepsilon, T, \mathbf{H}), \quad (3)$$

where $N_n(\varepsilon, T, \mathbf{H}) = -\frac{1}{\pi} \langle \Im g_n(\varepsilon, k) \rangle_{FS}$, is the DOS in each band and the angular brackets denote averaging over the corresponding FS. Similarly, $\kappa_{xx} = \kappa_{1,xx} + \kappa_{2,xx}$, where each Fermi surface contributes

$$\frac{\kappa_{n,xx}}{T} = \int_{-\infty}^{+\infty} \frac{d\varepsilon}{T} \frac{\varepsilon^2}{2T^2} \cosh^{-2} \frac{\varepsilon}{2T} \times \langle v_{n,x}^2 N_n(T, \mathbf{H}; k, \varepsilon) \tau_{H,n}(T, H; k, \varepsilon) \rangle_{FS}, \quad (4)$$

and the transport scattering rate in each band is [41, 52]

$$\frac{1}{2\tau_{H,n}} = -\Im \Sigma_n^R + \sqrt{\pi} \frac{2\Lambda}{|\tilde{v}_n^\perp|} \frac{\Im [g_n^R W(2\tilde{\varepsilon}\Lambda/|\tilde{v}_n^\perp|)]}{\Im g_n^R} |\Delta_n(k)|^2. \quad (5)$$

Here R indexes a retarded function, $\Sigma_n = (\hat{\sigma}_n)_{11}$, and \tilde{v}_n^\perp is the component of the Fermi velocity normal to \mathbf{H} .

Results. We take the e- and h- FSs to be cylinders of the same size, with $|\tilde{v}_n(\mathbf{k})| = v_f$. In the supplementary material we show that our conclusions are robust against modifications of the band structure, and only for the particular case of high curvature of the electronic Fermi surface along the Γ - M line additional care is needed [53]. The unit for the magnetic field is $B_0 = \hbar c / (2e\xi_0^2)$, where $\xi_0 = v_f / 2\pi T_{c0}$ is the in-plane coherence length, and T_{c0} is the transition temperature in a pure sample. Highly anisotropic pairing states are affected by the disorder in each band. Hence below we present the results for the purely *intra*-band impurity scattering limit, with the normal state scattering rate, $\Gamma / 2\pi T_{c0} = 0.005$, which

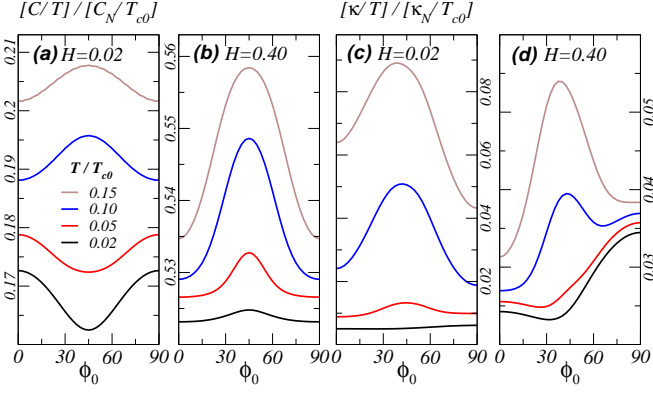


FIG. 2: (Color online) The anisotropy of the heat capacity (a,b) and thermal conductivity (c,d) for a gap with deep minima along Γ - M line ($\phi_0 = 45^\circ$), as depicted in Fig. 1(a). Except for the low- T , low- H regime, the minima in the gap are marked by the maximum of C . For heat transport, note the same trend, and almost complete absence of the two-fold anisotropy in $\kappa(\phi_0)$ at low H and $T \gtrsim 0.05T_{c0}$.

gives $\lesssim 5\%$ suppression of the transition temperature. We consider strong scatterers, phase shift $\delta = \pi/2$, and checked that smaller δ and moderate inter-band scattering do not perceptibly change our results. While the BPT method works well for nodal superconductors, its validity in systems with finite minimal gap Δ_{min} , is restricted to the regime where $v_f/(2\Lambda\Delta_{min}) \geq 1$. [40] For $r = 0.45$ in Eq.(1), at the lowest field we consider, $H = 0.02B_0$, this ratio is about 2. Taking $\xi_0 \sim 30\text{\AA}$ gives $B_0 \simeq 35T$, so that the fields up to $14T$ correspond to $H \lesssim 0.4B_0 \ll H_{c2}$. The last inequality allows for non-self-consistent calculation of the order parameter suppression by the in-plane \mathbf{H} , which is known to be an excellent approximation. [40, 51, 54]

Figs. (2)-(4) show representative results for C and κ as a function of the field direction at low fields for different order parameter structures, $r = 0.45, 0.55, 1$. The panels capture the qualitative behavior across the T - H phase diagram, with only quantitative changes as we go to higher fields and temperatures. The C and κ profiles are slightly shifted vertically for clarity.

Fig. 2 and Fig. 3 use the gap suggested by the majority of theoretical works, with either minima [$r = 0.45$, Fig. 1(a)] or closely spaced nodes [$r = 0.55$, inset in Fig. 3(d)] in the Γ - M direction, $\phi_0 = 45^\circ$ in our notation. The key feature is the inversion of the specific heat oscillations as the temperature is raised. At the lowest T , H the minima in C/T indeed occur for \mathbf{H} along the Γ - M line, as expected from the semiclassical theory for zero-energy DOS,[37, 38, 45] but this regime is narrow, and at higher T and H it is the maxima of the C -pattern that denote the minima/nodal directions. At low fields the inversion occurs at $0.05 < T/T_{c0} < 0.1$ for deep minima, Fig. 2(a), and at even lower $T/T_{c0} \leq 0.05$ for the nodal case, Fig. 3(a). The same inversion appears for *all* T at

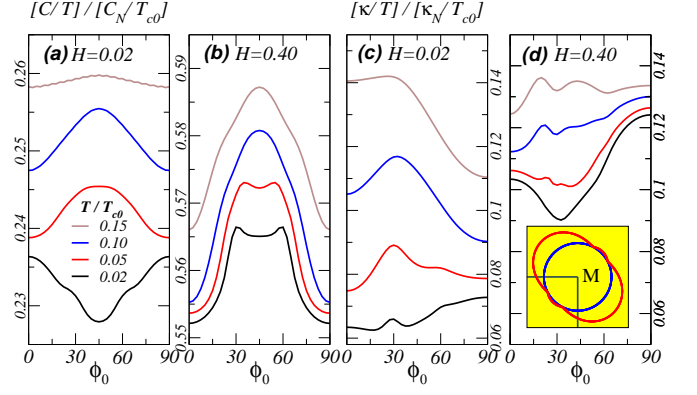


FIG. 3: (Color online) The anisotropy of C/T (a,b) and κ/T (c,d) for $r = 0.55$, gap with a pair of nodes close to the Γ - M line. The overall behavior is similar to that for deep minima, Fig. 2. The additional structure in C/T for near-nodal directions disappears already at low T , panels (a) and (b); Thermal transport shows additional structure to higher T , and the twofold component is dominant, panels (c) and (d).

fields $H \geq 0.3B_0$, Fig. 2(b) and Fig. 3(b). In Ref. [46] the C/T anisotropy was measured at $T/T_c \approx 0.2$. At this temperature the minima in C/T , observed at $\phi_0 = 0, 90$ relative to the crystallographic axes, indicate deep minima at $\phi_0 = 45^\circ$ or nodes close to this direction as evident from comparison with the upper curves in Fig. 2(a,b) or Fig. 3(a,b).

In contrast, the experimentally observed pattern is *not consistent* with the nodes along $[100]$ and $[010]$. Fig. 4(a),(b) show minima in the C/T pattern for the field in the nodal direction, $\phi_0 = 0$, only at $T/T_{c0} \leq 0.10$; at higher T additional structure develops, followed by the inversion and the shift of the minima of $C(\phi_0)$ to $\phi_0 = 45^\circ$. This is not what was found in Ref. [46].

Hence possible gap structures are (a) minima along the Γ - M line, or (b) nodes close to this direction. Distinguishing between the two by methods sensitive to the amplitude but not the phase of the gap is not straightforward. While Fig. 3 clearly shows additional features (absent in Fig. 2) at the angles where $|\Delta_e|$ has nodes, these features are washed out with increased temperature. For comparison, κ/T shows nodal features at higher T (panels c,d) than C/T (panels a,b). With increased scattering this structure smears out and largely vanishes when the nodes are lifted by disorder [55].

Commonly, $\kappa(\phi_0)$ is decomposed into a twofold term due to difference in transport normal and parallel to the vortices [56], and fourfold component due to gap structure [42], $\kappa = \kappa_0 + \kappa_2 \cos 2\phi + \kappa_4 \cos 4\phi$. Both κ_2 and κ_4 change sign in the T - H plane [41, 56]. The magnitude of κ_2 is similar in both Fig. 2 and Fig. 3, however, the fourfold κ_4 is much greater for the gap minima than for either nodal scenario. Observation of a large ratio $\kappa_4/\kappa_2 \gtrsim 1$ would indicate minima and not nodes in the gap.

Additional information is needed to distinguish be-

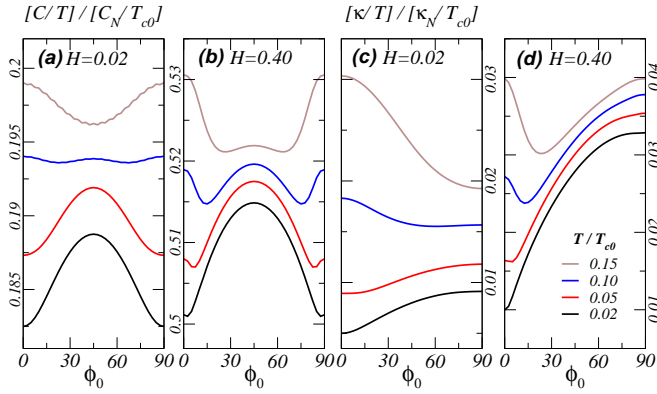


FIG. 4: (Color online) Anisotropy of C and κ for $r = 1$, nodes along $[100]$, as in Fig. 1(b). The nodal directions $\phi_0 = 0, 90^\circ$, are marked by minima of C only at $T \lesssim 0.1T_c$. At higher T , H the angle-dependence shows a maximum of C for those directions, as well as additional structure.

tween shallow and deep minima. In Fig. 2 for $r = 0.45$, ($\Delta_{\min}/\Delta_{\max} = 0.1$) the anisotropy in C is $\sim 5\%$ for our choice of the FSs. Setting $r = 0.3$ ($\Delta_{\min}/\Delta_{\max} = 0.4$) we found that this anisotropy drops below 1%, and its inversion occurs at $0.15 \lesssim T/T_{c0} < 0.2$ for similar fields. Also, above the inversion, the ratio κ_4/κ_2 is much smaller than that for $r = 0.45$. Of course, larger minimal gap should be evident from measurements even at zero field.

Conclusions. We developed a framework for the calculation of the anisotropy in the heat capacity and thermal conductivity of two-band superconductors under rotated magnetic field, presented the results for several models of pnictides with anisotropic A_{1g} ('extended s' ') gap symmetry, and compared them with an experiment on the Fe(Se,Te) system. We identify either minima ($\Delta_{\min}/\Delta_{\max} < 0.4$) or nodes in the gap on the electronic FS along the Γ - M line, contrary to Ref. [46]. We predict that comparison of the fourfold and twofold term in the anisotropy of thermal transport will help distinguish between the two scenarios. Experiments in a wider T - H range along with the calculations based on realistic FS are clearly forthcoming. Our work lays the foundation for determining the gap structure from these measurements.

We thank A. V. Chubukov, P. J. Hirschfeld, Y. Matsuda and T. Shibauchi for valuable discussions, and acknowledge partial support from DOE Grant DE-FG02-08ER46492 (I. V.) and Aspen Center for Physics.

Note added: After our manuscript was submitted similar conclusions were reached independently in Ref. [57]

[1] Y. Kamihara *et al.*, J. Am. Chem. Soc. **130**, 3296 (2008).
 [2] M. Rotter *et al.*, Phys. Rev. Lett. **101**, 107006 (2008).
 [3] F.-C. Hsu *et al.*, Proc. Nat. Acad. of Sci. **105**, 14262 (2008).

[4] A. Subedi *et al.*, Phys. Rev. B **78**, 134514 (2008).
 [5] H. H. Klauss *et al.*, Phys. Rev. Lett. **101**, 077005 (2008).
 [6] I. Eremin and A. V. Chubukov, Phys. Rev. B **81**, 024511 (2010).
 [7] K. Ishida *et al.*, J. Phys. Soc. Jpn. **78**, 062001 (2009).
 [8] I. I. Mazin and J. Schmalian, Physica C **469**, 614 (2009).
 [9] D. H. Lu *et al.*, Nature **455**, 81 (2008).
 [10] C. Liu *et al.*, Physica C **469**, 491 (2009).
 [11] D. J. Singh, Physica C **469**, 418 (2009).
 [12] J. G. Analytis *et al.*, Phys. Rev. B **80**, 064507 (2009).
 [13] I. I. Mazin *et al.*, Phys. Rev. Lett. **101**, 057003 (2008).
 [14] A. Chubukov *et al.*, Phys. Rev. B **78**, 134512 (2008).
 [15] F. Wang *et al.*, Phys. Rev. Lett. **102**, 047005 (2009).
 [16] K. Kuroki *et al.*, Phys. Rev. Lett. **101**, 087004 (2008).
 [17] K. Seo *et al.*, Phys. Rev. Lett. **101**, 206404 (2008).
 [18] T. Maier *et al.*, Phys. Rev. B **79**, 224510 (2009).
 [19] A. Chubukov *et al.*, Phys. Rev. B **80**, 140515 (2009).
 [20] R. Thomale *et al.*, Phys. Rev. B **80**, 180505 (2009).
 [21] S. Graser *et al.*, New J Phys **11**, 025016 (2009).
 [22] P. Goswami *et al.*, Europhys. Lett. **91**, 37006 (2010).
 [23] H. Ding *et al.*, Europhys. Lett. **83**, 47001 (2008).
 [24] C. Liu *et al.*, Phys. Rev. Lett. **101**, 177005 (2008).
 [25] K. Nakayama *et al.*, Europhys. Lett. **85**, 67002 (2009).
 [26] D. V. Evtushinsky *et al.*, Phys. Rev. B **79**, 054517 (2009).
 [27] Z. Lin *et al.*, Chinese Physics Letters **25**, 4402 (2008).
 [28] T. Kondo *et al.*, Phys. Rev. Lett. **101**, 147003 (2008).
 [29] K. Kuroki *et al.*, Phys. Rev. B **79**, 224511 (2009).
 [30] M. A. Tanatar *et al.*, Phys. Rev. Lett. **104**, 067002 (2010).
 [31] J. Fletcher *et al.*, Phys. Rev. Lett. **102**, 147001 (2009).
 [32] C. Hicks *et al.*, Phys. Rev. Lett. **103**, 127003 (2009).
 [33] K. Hashimoto *et al.*, Phys. Rev. B **81**, 220501(R) (2010).
 [34] M. Yamashita *et al.*, Phys. Rev. B **80**, 220509(R) (2009).
 [35] Y. Nakai *et al.*, Phys. Rev. B **81**, 020503(R) (2010).
 [36] M. Bendele *et al.*, Phys. Rev. B **81**, 224520 (2010).
 [37] I. Vekhter *et al.*, Phys. Rev. B **59**, R9023 (1999).
 [38] I. Vekhter *et al.*, Phys. Rev. B **64**, 064513 (2001).
 [39] A. Vorontsov and I. Vekhter, Phys. Rev. Lett. **96**, 237001 (2006).
 [40] A. Vorontsov and I. Vekhter, Phys. Rev. B **75**, 224501 (2007).
 [41] A. Vorontsov and I. Vekhter, Phys. Rev. B **75**, 224502 (2007).
 [42] Y. Matsuda *et al.*, J. Phys: Cond. Mat. **18**, R705 (2006).
 [43] T. Sakakibara *et al.*, J. Phys. Soc. Jpn **76**, 051004 (2007).
 [44] K. An *et al.*, Phys. Rev. Lett. **104**, 037002 (2010).
 [45] S. Graser *et al.*, Phys. Rev. B **77**, 180514(R) (2008).
 [46] B. Zeng *et al.*, arXiv:1004.2236.
 [47] We do not consider here possible gap modulation along the c -axis, see S. Graser *et al.*, Phys. Rev. B **81**, 214503 (2010) and J. Reid *et al.*, Phys. Rev. B **82**, 064501 (2010).
 [48] V. Mishra *et al.*, Phys. Rev. B **80**, 224525 (2009).
 [49] A. Houghton and I. Vekhter, Phys. Rev. B **57**, 10831 (1998).
 [50] H. Kusunose, Phys. Rev. B **70**, 054509 (2004).
 [51] M. Hiragi *et al.*, J. Phys. Soc. Jpn. **79**, 094709 (2010).
 [52] I. Vekhter and A. Houghton, Phys. Rev. Lett. **83**, 4626 (1999).
 [53] See supplemental EPAPS Document No. [].
 [54] G. R. Boyd *et al.*, Phys. Rev. B **79**, 064525 (2009).
 [55] V. Mishra *et al.*, Phys. Rev. B **79**, 094512 (2009).
 [56] K. Maki, Phys. Rev. **158**, 397 (1967).
 [57] A.V. Chubukov and I. Eremin, Phys. Rev. B **82**, 060504(R) (2010).

Supplement to “Nodes vs. minima in the energy gap of iron-pnictides from field-induced anisotropy”

We show that our main results presented in the Letter are robust against the changes in the Fermi surface shape and the changes in relative magnitude of the gaps on different Fermi surface sheets. We present the anisotropy of the heat capacity, $C(\phi_0)$, for the elliptical Fermi surfaces and for pairing interactions resulting in a significant difference in the gap magnitudes on the hole and the electron Fermi surface sheets.

In our Letter we considered a simple model for the Fermi surface (FS) of the iron-based superconductors that consists of cylindrical Fermi surfaces both at the center of the Brillouin Zone (hole-like) and at the M and M' points (electron-like). While this is likely an adequate approximation to the electronic structure of the Fe(SeTe) compound where the only experimental data for the specific heat anisotropy are available [46], broader theoretical questions include understanding for what classes of non-circular Fermi surfaces observed in the members of the iron superconductor family [2] the results remain fundamentally the same, and under what circumstances we can expect significant deviations from the behavior outlined in our Letter. The main point of interest is the sign of the field-induced anisotropic component of the specific heat in the T - H plane. An additional focus is on the detailed angle profile of the specific heat for different Fermi surface shapes. The results presented below strongly suggest that, in most situations, our main conclusions regarding the determination of the gap structure remain valid, although the magnitude of the oscillations and detailed angle-dependence are sensitive to the variations of the Fermi surface. We explicitly identify the cases where we can expect the results to be substantially modified compared to our model predictions and be strongly dependent on the band structure for a specific material.

There are three effects that we need to address. The first is the weak isotropic corrugation of the Fermi surface along the c -axis. In our previous work for a single band system with vertical line nodes we showed that such corrugation has a minimal effect on the location of the inversion line [3]. The same holds true for the current model with either nodes or minima. More complex features may be expected if there is substantial modulation of the gap along the c direction: This is conjectured to happen in some of the compounds [4, 5], but at present there is no universal agreement on what form the gap may take, and we postpone the analysis of this issue until a more detailed experimental and theoretical analysis narrows the possible gap structures. In the absence of a strong gap variation along the c direction our results hold, and we can, without loss of generality, consider a

two-dimensional model.

The second aspect that can potentially affect the variation of the specific heat with angle is the difference in the gap magnitude on the electron and the hole sheets of the Fermi surface. Experiments indicate that one hole sheet may have a gap with the magnitude only half that on the other hole and electron Fermi surface sheets [6, 7]. We model an extreme scenario when both hole pockets have a reduced gap. Fig. 5 shows that our results are very weakly dependent on the ratio of the maximal gaps: only around $T/T_c \lesssim 0.05$ and at moderately high fields there is a difference in the profiles. Over most of the parameter range it is only the anisotropy of the gap that matters, and therefore changing the overall scale factor leads to a slight change in the number of available quasi-particle states, but not to a change in the pattern of the dependence on the direction of the field.

The third, and potentially the most important effect is that of the electron Fermi surface shape. When the Fermi surface is not circular, it is the combined anisotropy of the Fermi surface and the gap that determines the angle-dependence of the specific heat and the thermal conductivity. For the density of states at zero energy the Fermi surface effects have been investigated for borocarbide superconductors [8–10], and for a model single Fermi surface at finite temperatures [11]. Fig. 6 shows the results for the case of pnictide-like two-band systems with the electron Fermi surfaces in the shape of an ellipse with the aspect ratio of 2, and the gap with deep minima, $r = 0.45$ in $\Delta_e(\phi) = \Delta_2[(1-r) - r \sin 2\phi]$. This is the simplest and most generic implementation of the Fermi surface anisotropy that does not rely on the material-specific calculations. Since the gap on the hole sheets is nearly isotropic the detailed shape of that Fermi surface does not affect our results.

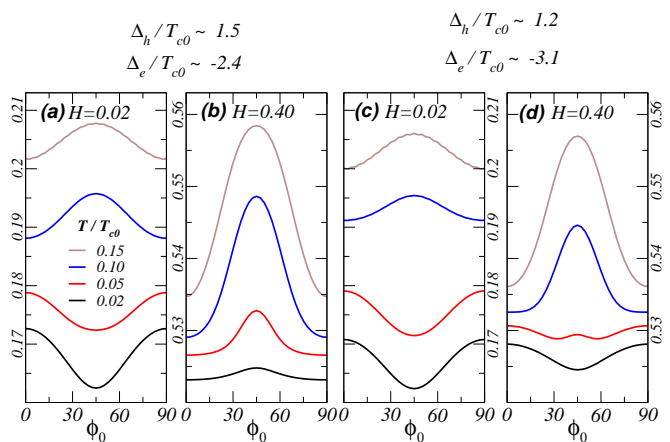


FIG. 5: (Color online) Heat capacity anisotropy for different amplitudes of the gaps on hole and electron FSs. Panels (a,b): low- T , zero- H gap amplitudes $\Delta_h = 1.57 T_{c0}$, $\Delta_e = -2.48 T_{c0}$. Panel (c,d): much greater gap amplitude on the electron FS: $\Delta_h = 1.25 T_{c0}$, $\Delta_e = -3.12 T_{c0}$.

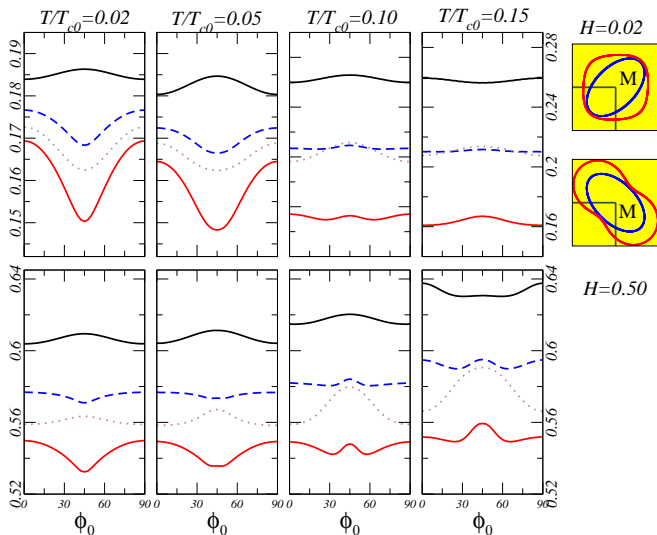


FIG. 6: (Color online) The anisotropy of the heat capacity for an elliptical electronic FS with the aspect ratio of 2 and the gap with deep minima for different fields (upper panels $H = 0.02B_0$, lower panels $H = 0.5B_0$) and temperatures from $T/T_{c0} = 0.02$ to $T/T_{c0} = 0.15$. The contribution from each Fermi surface (upper and lower solid lines in each panel) depends on whether the minima in the gap are on the flat or strongly curved part of the ellipse. Dashed line is the average of the two Fermi surfaces. Dotted lines are the results of calculations for a circular FS.

With finite ellipticity the two previously degenerate Fermi surfaces at point M become distinct as shown in the rightmost column, so that the minima of the gap located along the Γ - M line now occur along one of the two principal axes of the ellipse, see Fig. 6. The two scenarios correspond to the gap minima at the sharp end of the ellipse (the outer, “flower”-like, FS in the folded zone, shown by upper curves in Fig. 6), and the gap minima along the flatter part of the Fermi surface (inner electron FS sheet, lower curves in Fig. 6). In the latter case, the resulting profile of the variation of the heat capacity with the angle strongly resembles that for the cylindrical FS. Some additional structure is seen at temperatures close to the inversion line, and the inversion itself at low T is pushed to slightly higher fields.

In contrast, when the minima/nodes are in the regions of the Fermi surface with high curvature, the inversion of the angle-dependent oscillation pattern occurs at very low values of T and H , in agreement with Ref. [11]. Left panel of Fig. 6 demonstrates that this inversion already occurred even at low field for $T = 0.02T_c$. In this case small changes of Fermi surface curvature around the loci of the gap minima do affect the angle-dependence, and therefore for systems where this curvature is large at the intersection with Γ - M line, a detailed material-specific calculation may be needed.

Thermal conductivity anisotropy exhibits similar changes. For the gap with deep minima at the flat parts

of the ellipse, the amplitude of the fourfold term relative to the twofold component is large; while for the gap minima at FS regions with high curvature the twofold component dominates.

In some of the pnictide materials, such as 122 As-P series, the electronic Fermi surface is closely approximated by the ellipse in the basal plane that undergoes 90° rotation as a function of the c -axis wave vector [12]. In this situation the measured anisotropy is essentially the average of the contributions from the two possibilities discussed above. This is also plotted in Fig. 6, and direct comparison with the cylindrical case shows overall similarity. There is a more complex angle-dependent structure at some temperatures and fields, and at very low temperatures ($T/T_c \leq 0.05$) the higher inversion field gives a narrow range where the oscillatory contributions have opposite sign for the circular and averaged elliptical cross-section, see lower left panel. However, by the experimentally relevant temperature of $T \approx 0.2T_c$ the inversion already occurred for both cases. Therefore our main finding that the measurements at and around this temperature indicate the minima or the nodes along the Γ - M direction remains robust in this case.

Importantly, we checked that for the elliptical electron Fermi surfaces and nodal gap the profiles of the thermal conductivity and the specific heat as a function of the field angle exhibit complex features qualitatively similar to those discussed in our Letter and not seen in experiment.

Our conclusion therefore is that the main features of our results presented in our Letter remain valid in most situations when changes in the Fermi surface shape, but not its topology, are taken into account. Weak three-dimensionality or the Fermi surface and the variation in the relative gap amplitude between the electron and the hole sheets essentially do not affect the angle-dependence of the specific heat. The change in the Fermi surface shape has a greater effect, and detailed analysis is needed for the materials where the electron Fermi surface has high curvature at the intersection with Γ - M line for most values of the c -axis wave vector. Without this caveat we find, however, that within a wide range of parameters the inversion of the net measured anisotropy of the specific heat still occurs below $T = 0.2T_c$, and therefore the experimental results of Ref. [1] are indicative of the minima or the nodes of the gap along the Γ - M line.

Of course, in some members of the large family of iron-based superconductors the Fermi surface may have not just a different curvature but an altogether different topology: this may happen with severe overdoping when one of the sheets disappears altogether [13] or when additional order leads to a reconstruction of the Fermi surface as suggested, for example, in Ref. [14]. In these specific cases a separate investigation of the resulting pattern is probably warranted, but our results are generally applicable to many compounds where the Fermi

surface consists of the hole sheets near the Γ and (perhaps anisotropic) electron sheets near the M (or X) points in the Brillouin Zone.

-
- [1] B. Zeng, H. Q. Luo, T. Xiang, H. Yang, L. Shan, C. Ren, I. I. Mazin, P. C. Dai, and H. H. Wen, arXiv **1004.2236v1** (2010).
 - [2] S. V. Borisenko, V. B. Zabolotnyy, D. V. Evtushinsky, T. K. Kim, I. V. Morozov, A. N. Yaresko, A. A. Kordyuk, G. Behr, A. Vasiliev, R. Follath, et al., ArXiv e-prints (2010), 1001.1147.
 - [3] A. Vorontsov and I. Vekhter, Phys. Rev. B **75**, 224501 (2007).
 - [4] S. Graser, A. F. Kemper, T. A. Maier, H.-P. Cheng, P. J. Hirschfeld, and D. J. Scalapino, Phys. Rev. B **81**, 214503 (2010).
 - [5] J. Reid, M. A. Tanatar, X. G. Luo, H. Shakeripour, N. Doiron-Leyraud, N. Ni, S. L. Bud'ko, P. C. Canfield, R. Prozorov, and L. Taillefer, Phys. Rev. B **82**, 064501 (2010).
 - [6] K. Nakayama, T. Sato, P. Richard, Y. Xu, Y. Sekiba, S. Souma, G. Chen, J. Luo, N. Wang, H. Ding, et al., Europhys. Lett. **85**, 67002 (2009).
 - [7] H. Ding, P. Richard, K. Nakayama, K. Sugawara, T. Arakane, Y. Sekiba, A. Takayama, S. Souma, T. Sato, T. Takahashi, et al., Europhys. Lett. **83**, 47001 (2008).
 - [8] M. Udagawa, Y. Yanase, and M. Ogata, Phys. Rev. B **71**, 024511 (2005).
 - [9] Y. Nagai, Y. Kato, N. Hayashi, K. Yamauchi, and H. Harima, Phys. Rev. B **76**, 214514 (2007).
 - [10] Y. Nagai, N. Hayashi, Y. Kato, K. Yamauchi, and H. Harima, Journal of Physics: Conference Series **150**, 052177 (2009).
 - [11] I. Vekhter and A. Vorontsov, Physica B: Condensed Matter **403**, 958 (2008).
 - [12] H. Shishido, A. F. Bangura, A. I. Coldea, S. Tonegawa, K. Hashimoto, S. Kasahara, P. M. C. Rourke, H. Ikeda, T. Terashima, R. Settai, et al., Phys. Rev. Lett. **104**, 057008 (2010).
 - [13] T. Sato, K. Nakayama, Y. Sekiba, P. Richard, Y. M. Xu, S. Souma, T. Takahashi, G. F. Chen, J. L. Luo, N. L. Wang, et al., Phys. Rev. Lett. **103**, 047002 (2009).
 - [14] V. B. Zabolotnyy, D. S. Inosov, D. V. Evtushinsky, A. Koitzsch, A. A. Kordyuk, G. L. Sun, J. T. Park, D. Haug, V. Hinkov, A. V. Boris, et al., Nature **457**, 569 (2009).