Star clusters in the Sh2-132 complex: clues about the connection between embedded and open clusters

T.A. Saurin^{1*}, E. Bica¹[†] and C. Bonatto¹[‡]

Accepted -. Received -

ABSTRACT

Embedded clusters are formed in molecular clouds where massive stars can produce HII regions. The detailed embedded-open cluster evolutionary connection as well as the origin of associations are yet to be unveiled. There appears to be a high infant mortality rate among embedded clusters and the few survivors evolve to open clusters. We study the colour-magnitude diagrams and structure of the star clusters related to the Sh2-132 HII region using the 2MASS database. Cluster fundamental and structural parameters are determined via MS and PMS isochrones and stellar radial density profiles. We report the discovery of four clusters. One of them is projected a few diameters away from the optical cluster Teutsch 127 and appears to be deeply embedded, seen only in the infrared. Evidence is found that we are witnessing the dynamical transition from an embedded to an open cluster. An additional cluster is also close to Teutsch 127 and might be associated with a bow-shock. We also study the CMD and structure of the open cluster Berkeley 94 in Sh2-132 and a new cluster which is projected in the outskirts of the complex. Finally, we searched for star clusters around the two known Wolf-Rayet stars in the complex. One of them appears to be related to a compact cluster. Finally, the present analyses suggest early dynamical evolution for young star clusters.

Key words: stars: formation – open clusters and associations: individual: Teutsch 127 - open clusters and associations: individual: Berkeley 94

INTRODUCTION

Early star cluster evolution generally leads to dissolution into the field due to rapid gas expulsion associated with evolutionary effects of massive stars such as supernovae and stellar winds. This causes abrupt changes in the gravitational potential, to the point that significant fractions of the low-mass stars with high velocity in the outer region escape from the cluster (e.g. Tutukov 1978, Fellauer & Kroupa 2005, Bastian & Gieles 2008). Bound open clusters (OCs), i.e. those that keep dynamical stability after the first $\sim 30-40$ Myr, appear to be minority of about 5% (Lada & Lada 2003). There is a high discrepancy between the birthrate of embedded clusters $(2-4 \,\mathrm{Myr}^{-1} \,\mathrm{kpc}^{-2})$, Lada & Lada 2003) and OCs $(0.25 \,\mathrm{Myr}^{-1} \,\mathrm{kpc}^{-2}$ according to Elmegreen & Clemens 1985, and $0.45 \,\mathrm{Myr^{-1}\,kpc^{-2}}$ according to ?) within 2 kpc of the Sun. This is likely a consequence of the high rate of infant mortality. The cluster survival depends primarily on the dynamical state of the stars, i.e., their virial ratio immediately before the onset of gas expulsion (Goodwin 2009), while the star-formation efficiency has a secondary role. As an example of a dissolving cluster, a recent study showed that Bochum 1 has an eroded radial density profile (RDP) and a detached core, suggesting, in that case, the genesis of a small OB association (Bica, Bonatto & Dutra 2008).

Young OCs are probes of the early physical processes occuring in embedded and post-embedded clusters. In recent years our group has analyzed main sequence (MS) and pre-main sequence (PMS) stellar contents of such objects using powerful tools for field decontamination (NGC 4755 in Bonatto et al. 2006; NGC 6611 in Bonatto, Santos Jr. & Bica 2006; Pismis 5, NGC 1931, vdB 80 and BDBS 96 in Bonatto & Bica 2009a; and NGC 2244 in Bonatto & Bica 2009b).

The development of infrared astronomy during the last years has improved our understanding about the origin of clusters, but there is a lot of questions to be answered yet. Can all intermediate steps of early cluster evolution be tracked? Can evolutionary scenarios be tested? The present work together with other recent ones by our group address

^{*} E-mail: tiago.saurin@ufrgs.br (TAS)

[†] E-mail: bica@if.ufrgs.br (EB)

[‡] E-mail: charles@if.ufrgs.br (CB)

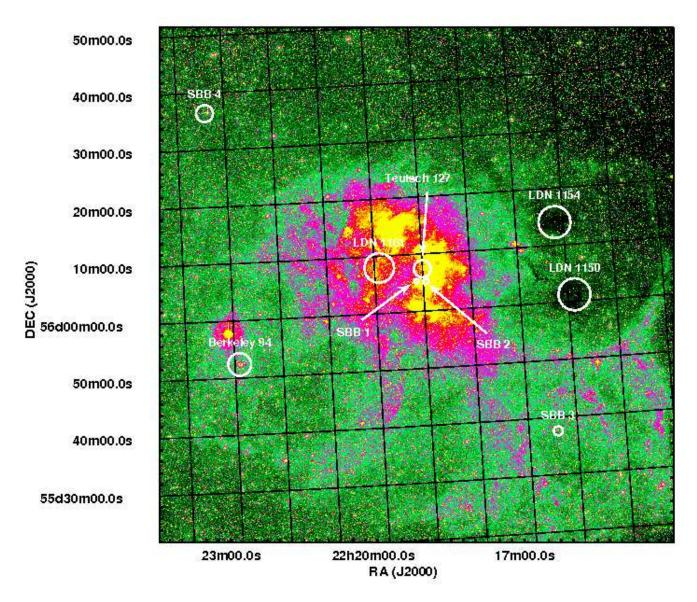


Figure 1. XDSS *R*-band image in false colours of Sh2-132 with all star clusters of the present study (circle radii are listed in Table 1). Dark nebulae in the area are indicated by circle radii 2.83' for LDN 1150 and LDN 1154, and 2.62' for LDN 1161 (Lynds 1962). A large bubble appears to be related to the cluster Berkeley 94, and another one encloses the dark nebulae LDN 1150 and LDN 1154

this puzzle, which is fundamental for the understanding of star cluster and field populations build up in the galaxy.

Another fundamental question is whether massive stars can be formed in isolation, or if isolated massive stars are remnants of dispersed embedded clusters. de Wit et al. (2004) and de Wit et al. (2005) found that $4\pm 2\%$ of all O-type stars with V < 8 mag could have been formed outside a cluster. Parker & Goodwin (2007) have suggested that some apparently isolated O-stars are in fact low-mass clusters ($< 100 M_{\odot}$) with only one massive star. N-body simulations by Pflamm-Altenburg & Kroupa (2006) showed that the Orion Nebula cluster could have lost at least half of its OB stars as runaways during early cluster evolution. The presence of bow-shocks associated with massive stars can be used as an indicator of ejection of these stars at supersonic velocities (e.g. Gvaramadze & Bomans 2008), when the proper motion cannot be measured properly because of large distances and shortly separated epochs. However, only a fraction $\lesssim 20\%$ of runaway OB stars produce bow-shocks.

In the present study, we explore a star-forming complex related to the Sh2-132 HII region (Sharpless 1959) that embeds some previously undetected clusters. Using 2MASS¹ photometry we analyse colour-magnitude diagrams (CMDs) and RDPs of 5 star clusters related or possibly related to Sh2-132 HII. An additional star cluster projected close to the complex is also studied. A radio continuum emission analysis of Sh2-132 (Harten, Felli & Tofani 1978) indicated the giant nature of this complex and its evolved character (low electron densities, large linear diameter and an ionized gas mass greater than $10^4 \, \mathrm{M}_{\odot}$), which suggests a suitable laboratory for early dynamical and hydrodynamical evolution.

¹ http://www.ipac.caltech.edu/2mass

We also investigate two Wolf-Rayet (WR) stars in the area, searching for possible star clusters around them.

In Sect. 2 we present the targets. In Sect. 3 we carry out CMD analysis and estimate cluster parameters. In Sect. 4 we study the density profiles. Discussions are given in Sect. 5. Finally, conclusions of this work are in Sect. 6.

2 NEWLY FOUND AND PREVIOUSLY KNOWN STAR CLUSTERS

The number of embedded star clusters in a given starforming region is essential to study the gas expulsion and dynamical evolution effects, in order to know about cluster binarity or multiplicity (Carvalho et al. 2008). In this investigation line we searched for new embedded clusters in Sh2-132 complex.

We present in Table 1 the star clusters in the area of the Sh2-132. The radii given in Col. 5 were chosen by eye for decontamination purposes (Sect. 3), since they provide a good contrast with the field. Fig. 1 shows an R-band 2nd generation Digitized Sky Survey (XDSS²) image of the whole complex with the positions of the star clusters (Table 1) together with the dark nebulae LDN 1150, LDN 1154 and LDN 1161 (Lynds 1962). SBB 1, SBB 2, SBB 3 and SBB 4 were found by one of us (TAS) using the 2MASS Atlas. The optical OC Teutsch 127 (Kronberger, Teutsch & Alessi 2006) contains a trapezium system (Trap 900) found by Abt & Corbally (2000). Berkeley 94 was studied with photographic photometry by Yilmaz (1970) and the derived parameters are given in WEBDA³: age t = 10 Myr, reddening E(B-V) = 0.61 and distance from the Sun $d_{\odot} = 2.63$ kpc. It is important to analyse Berkeley 94 also with 2MASS photometry for comparison purposes.

The Sh2-132 complex includes two WR stars (van der Hucht 2001 – see also the Vizier⁴ catalogue III/215). We list in Table 2 their basic properties. They were indicated as members of the Sh2-132 complex and the OB association Cep OB1. Cappa et al. (2008) analysed the distribution of interstellar matter in the neighbourhood of WR 152 and WR 153ab with radio and optical data. They found an HI bubble surrounding the ionized shell of WR 152 and the occurrence of photodissociation at the interface between the ionized and molecular gas around WR 153ab.

For the known OCs (Teutsch 127 and Berkeley 94) SIM-BAD⁵ lists some early type stars (Table 3) with their positions, spectral types and V magnitudes. We indicate the related clusters in the last column.

Fig. 2 shows an XDSS *R*-band image containing the embedded star clusters Teutsch 127, SBB1, and SBB2, together with WR 153ab star. SBB1 and Teutsch 127 are very similar in 2MASS bands. However, SBB1 becomes invisible in the *B*-band of DSS. This led us to refer to SBB1 and Teutsch 127 as 'twins of different colours'. Figs. 3 and 4 show blow-up 2MASS images in the K_S -band of the embedded infrared cluster SBB1 and the embedded optical cluster SBB2, respectively. Fig. 5 shows an XDSS *R*-band

 5 http://simbad.u-strasbg.fr/simbad




Figure 2. XDSS *R*-band image of the embedded star clusters in the center of Sh2-132. The circles with radii listed in Table 1 indicate Teutsch 127, SBB 1 and SBB 2. WR 153ab is the brightest star to the right of Teutsch 127. Arrows indicate a possible bowshock below SBB 2.

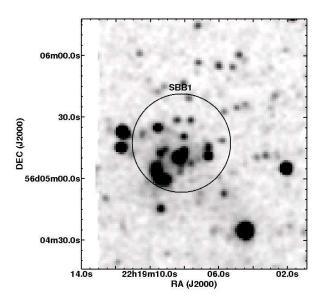


Figure 3. 2MASS K_S -band image of the embedded infrared cluster SBB 1. The circle radius is given in Table 1.

image of the faint compact star cluster SBB3 surrounding the WR 152 star. Fig. 6 shows an XDSS R-band image of the star cluster SBB4 in the outskirts of Sh2-132. Images of Berkeley 94 can be found in WEBDA and XDSS.

 $^{^2\} http://www1.cadc-ccda.hia-iha.nrc-cnrc.gc.ca/cadc$

³ http://www.univie.ac.at/webda/webda.html

⁴ http://vizier.u-strasbg.fr/viz-bin/VizieR?-source=III/215

l(1)	b (2)	lpha (3)	δ (4)	r (5)	Name (6)	Comments (7)
$102^{\circ}_{\cdot}81$	-0.07	$22^{h}19^{m}00.0$	$56^{\circ}07'25''_{\cdot}0$	$1'_{.5}$	Teutsch 127^1	optical embedded open cluster, includes Trap 900
$102^{\circ}_{\cdot}81$	$-0.^{\circ}71$	$22^{h}19^{m}08.2$	$56^{\circ}05'17.''5$	0'.4	SBB1	infrared embedded cluster with IRAS $22172 + 5549$
$102^\circ.78$	-0.070	$22^{h}18^{m}56.^{s}7$	$56^{\circ}05'10!'9$	$0'_{.}5$	$\operatorname{SBB}2$	optical embedded cluster with bow-shock
$103^{\circ}_{\cdot}13$	-1°18	$22^{h}22^{m}54.^{s}3$	$55^{\circ}52'24''_{\cdot}0$	$2'_{.}0$	Berkeley 94^1	optical open cluster in the outskirts of the complex
$102^{\circ}_{\cdot}23$	-0°86	$22^{h}16^{m}24.^{s}1$	55°37′37.′′0	0'.8	SBB3	compact optical open cluster surrounding WR 152
$103^\circ.58$	-0.060	$22^{h}23^{m}24.3^{s}$	$56^\circ 36' 27.'' 0$	$1'_{.5}$	$\operatorname{SBB} 4$	optical open cluster in the outskirts of the complex

Table 1. Known and newly found star clusters in the Sh2-132 area.

Table Notes. Col. 1: Galactic longitude, Col. 2: Galactic latitude, Col. 3: right ascencion (J2000), Col. 4: declination (J2000), Col. 5: radius for decontamination, Col. 6: star cluster name, Col. 7: comments. ¹From the SIMBAD database.

Table 2. WR stars in Sh2-132 (van der Hucht 2001).

Name (1)	lpha (2)	δ (3)	$\begin{array}{c} A_V \\ (4) \end{array}$	$\frac{d(\mathrm{kpc})}{(5)}$	ST (6)	Association (7)	HII region (8)
WR 152, HD 211564	$22^{h}16^{m}24^{s}.1$	55°37''37'	$1.62 \\ 2.28$	2.75	WN3(h)-w	Cep OB1	Sh2-132
WR 153ab, HD 211853	$22^{h}18^{m}45^{s}.6$	56°07''37'		2.75	WN6o+O6I	Cep OB1	Sh2-132

Table Notes. Col. 1: Wolf-Rayet star name, Col. 2: right ascencion (J2000), Col. 3: declination (J2000), Col. 4: V-band absorption, Col. 5: distance from the Sun, Col. 6: spectral type (Hamann et al. 2006; Smith et al. 1996), Col. 7: association, Col. 8: HII region.

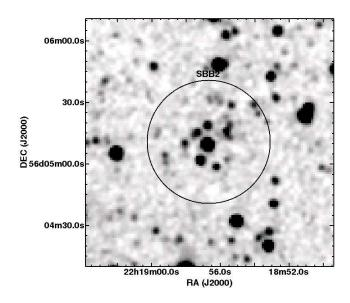


Figure 4. 2MASS K_S -band images of the embedded optical cluster SBB 2. The circle radius is given in Table 1.

3 CMD ANALYSIS

3.1 CMD construction

Photometry in the 2MASS J, H, and K_S bands was extracted in circular fields of radius 40' with VizieR⁶ catalogue II/246, centred on the coordinates listed in Table 1. As a quality constraint, we only considered stars with photometric errors ≤ 0.1 mag in every bands.

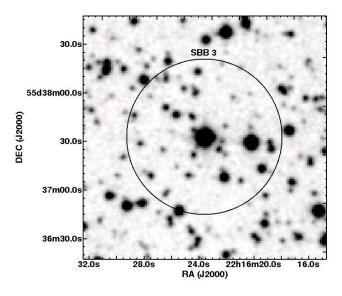


Figure 5. XDSS *R*-band image of the star cluster SBB3 surrounding WR 152. The circle radius is given in Table 1.

CMDs displaying $J \times (J-H)$ and $J \times (J-K_S)$ for the cluster stellar content and field stars for equal area (note that the decontamination itself is based on larger fields to improve statistics) as the clusters are shown in Figs. 7 to 12.

Since proper motions are not available for a statistically significant sample of stars in the target area, the field star decontamination approach used in this work is based essentially on photometric properties. Given a spatial extraction where a cluster is supposed to exist, and a comparison field (usually large enough to provide statistical representativity in terms of colours and magnitude – e.g. Bonatto & Bica

$\begin{array}{c} \text{Name} \\ (1) \end{array}$	lpha (2)	δ (3)	ST (4)	V (5)	Related Cluster (6)
$BD+552722^{1}$	$22^{h}18^{m}59^{s}.1$	56°07''23'	O9V	9.54	Teutsch 127
TYC 3986-3487-1	$22^{h}18^{m}59.9$	$56^{\circ}07''19'$	В	10.60	Teutsch 127
BD + 552736	$22^{h}22^{m}52^{s}.7$	$55^\circ 52^{\prime\prime} 13^\prime$	В	9.67	Berkeley 94
TYC 3986-545-1	$22^{h}22^{m}51.^{s}7$	$55^\circ 52^{\prime\prime} 31^\prime$	В	11.59	Berkeley 94
TYC 3986-1890-1	$22^{h}22^{m}57.6$	$55^\circ 52^{\prime\prime} 51^\prime$	В	10.22	Berkeley 94
TYC 3986-695-1	$22^{h}22^{m}47.8$	$55^\circ 52^{\prime\prime} 26^\prime$	B5	12.28	Berkeley 94
TYC 3986-1138-1	$22^{h}22^{m}50.^{s}4$	$55^{\circ}51''38'$	O6	12.14	Berkeley 94

Table 3. Early type stars in the area of the clusters (SIMBAD).

Table Notes. Col. 1: early type star name, Col. 2: right ascencion (J2000), Col. 3: declination (J2000), Col. 4: spectral type, Col. 5: absolute magnitude in V-band, Col. 6: related cluster. ¹BD+55 2722 is a binary with secondary spectral type unknown (ADS 15834).

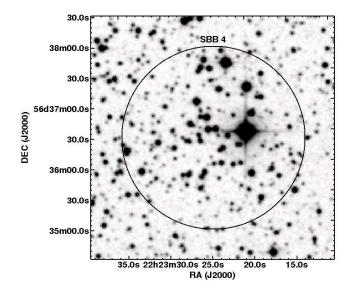


Figure 6. XDSS *R*-band image of the star cluster SBB 4 in the outskirts of Sh2-132. The circle radius is given in Table 1. The brightest star is HD 239944.

2009b), the method compares the density of stars, within equivalent CMD cells, in both regions. To take full advantage of the 2MASS photometry, the geometry of the CMD cells is three-dimensional, with axes along J, (J-H) and $(J-K_S)$. The size step along each dimension is $\Delta J = 1.0$ and $\Delta(J-H) = \Delta(J-K_S) = 0.25$. The cluster extraction radius is given in Table 1 and the comparison field range is r = 20' - 40'. Basically, for each cluster CMD cell we compute an estimate of the field contamination based on the comparison field. Photometric uncertainties are taken into account, in the sense that what we compute is the probability of a given star to be found in a cell (this reduces to the difference of the error function between the borders of the cells). Summing the probability for all stars, the end result of this procedure is the number-density of stars in a given cell. We do this for the cluster and comparison field cells. Next, the comparison field number-density is converted back into an integer number of stars, which is subtracted from the cluster extraction, on a cell-by-cell basis. Thus, the number of member stars in a given cell is N_{clean}^{cell} .

Allowing for variations in the cell positioning corresponding to 1/3 of the adopted cell size in each dimension, we are left with 27 different setups. Each setup produces a total number of member stars, $N_{mem} = \sum_{cell} N_{clean}^{cell}$, from which we compute the expected total number of member stars $\langle N_{mem} \rangle$ by averaging out N_{mem} over all combinations. Stars are ranked according to the number of times they survive all runs, and only the $\langle N_{mem} \rangle$ highest ranked stars are considered cluster members and transposed to the respective decontaminated CMD (bottom panels of Figs. 7 to 12). The difference between the expected number of field stars (which may be fractional) and the number of stars effectively subtracted (which is integer) from each cell is the subtraction efficiency, which summed over all cells is $93.6\pm5.0\%$ for Teutsch 127, 26.4±33.3% for SBB 2, 87.1±3.7% for Berkeley 94, $92.1\pm2.4\%$ for SBB 3 and $90.9\pm7.5\%$ for SBB 4. No star has been removed within the area of SBB1.

All cluster $J \times (J-K_S)$ CMDs of this sample were fitted by eye with 1 Myr Solar-metallicity (suitable for the Galactic disk in general) Padova isochrones (Marigo et al. 2008). In addition, PMS isochrones by Siess, Dufour & Forestini (2000) for the ages 0.2, 1, 2, 3, 5, 10, and 20 Myr, were used when necessary. Isochrone fits for each cluster (Table 4) correspond to a distance from the Sun $d_{\odot} = 3.6$ kpc (that matches that of Foster & Routledge 2003). This distance locates Sh2-132 in the Orion-Cygnus arm (Momany et al. 2008). Only SBB 4 appears to be closer and is not part of the complex Sh2-132. Isochrone fit for the CMD of this cluster yields a distance from the Sun $d_{\odot} = 2.27$ kpc.

3.2 CMD results

We detected MS and PMS stars in all clusters, although Teutsch 127 (Fig. 7) and Berkeley 94 (Fig. 10) are more populated. In addition, Teutsch 127 may have a few Herbig Ae/Be stars heading to the MS. These stars are located in the region $(J-K_S) > 0.75$ and J < 12 (Fig. 7) in the CMD. The same occurs for SBB 4 (Fig. 12).

The CMDs of Teutsch 127 (Fig. 7), SBB 1 (Fig. 8) and SBB 2 (Fig. 9) show a poorly populated MS, while the CMD of Berkeley 94 (Fig. 10) has a better defined MS. Although each cluster shows PMS stars with ages < 10 Myr, SBB 3 has only lower-mass stars ($M < 2 M_{\odot}$) with ages of 10-20 Myr

Name	E(J-H)	$E(J-K_S)$	(m-M).	$J A_V$	t_0	t_{MS}	t
(1)	(\mathbf{n})	(9)	(4)	(5)	,	()	(Myr)
(1)	(2)	(3)	(4)	(5)	(6)	(7)	(8)
Teutsch 127	0.26	0.41	13.50	0.25	10	1	~ 5
$\operatorname{SBB}1$	0.80	1.25	14.99	0.78	3	1	~ 1
$\operatorname{SBB}2$	0.35	0.55	13.75	0.34	5	1	~ 2
Berkeley 94	0.22	0.34	13.39	0.22	10	1	~ 5
$\operatorname{SBB}3$	0.30	0.47	13.61	0.29	20	1	$\sim\!15$
$\operatorname{SBB}4$	0.35	0.55	12.75	0.34	10	1	~ 5

 Table 4. Fundamental parameters derived for the star clusters.

Table Notes. Col. 1: star cluster name, Col. 2: colour excess E(J-H), Col. 3: colour excess $E(J-K_S)$, Col. 4: observed distance modulus assuming a distance from the Sun $d_{\odot} = 3.6$ kpc, except for SBB 4 for which we derived $d_{\odot} = 2.27$ kpc, Col. 5: V-band absorption, Col. 6: age from the oldest PMS isochrone fit, Col. 7: age from the MS isochrone fit, Col. 8: adopted age.

for the PMS. SBB 2 has a detached MS and PMS, therefore we filtered them separately (Fig. 9).

The star TYC 3986-341-1 is present in SIMBAD as a member of Berkeley 94 and persists after CMD decontamination (Fig. 10), but its spectral type is G8III, which is incompatible with shuch a young cluster. The distance modulus derived from B and V values in SIMBAD reveals that it is very close to the Sun and is not part of the star cluster.

Fig. 13 shows the intrinsic colour-colour diagrams $(H-K_S)\times (J-H)$ for the clusters in the area of Sh2-132. Reddening values (Table 4) obtained by isochrone fits were used to correct the magnitudes with the relations $A_J/A_V = 2.76$, $A_H/A_V = 0.176$, $A_{K_S}/A_V = 0.118$, and $A_J = 2.76 E(J-H)$ given by Dutra, Santiago & Bica (2002), for $R_V = 3.1$. A comparison with the classical T Tauri star (CTTS) locus (dashed line) obtained by Meyer, Calvet & Hillenbrand (1997) shows that only a few of the PMS stars of our sample are T Tauri stars. Another comparison of the colour-colour diagram with the standard sequence for dwarf stars from Bessel & Brett (1988) reveals the presence of some dwarfs in all clusters, especially Berkeley 94, Teutsch 127 and SBB 4.

The excess in $(H-K_S)$ observed in the colour-colour diagrams for some stars (Fig. 13) suggests circumstellar disks, that characterise many CTTSs (Furlan et al. 2009). These disks dissipate at ~ 10 Myr as these stars evolve to weak-lined T Tauri stars and giant planet formation comes to an end.

A comparison of the CMD of Teutsch 127, taking into account absorption and distances, with a PMS template (Fig. 14) built with spectral types, magnitudes and colours of the stellar content of Chamaleon I (Luhman 2007, Luhman 2008 and references therein) reveals that in Teutsch 127, PMS stars appear to be distributed between B6 (earliest) and M4 (latest), while in SBB 2 they are bracketed by G5 and M4. In the other clusters, this distribution is more restrict. We identify (i) a B6 and a G5 in SBB 1, (ii) F0, G8 and K3 types in SBB 3, and (iii) F0, G8, and K3 types in SBB 4. The M4 lower limit is due to the observational cutoff.

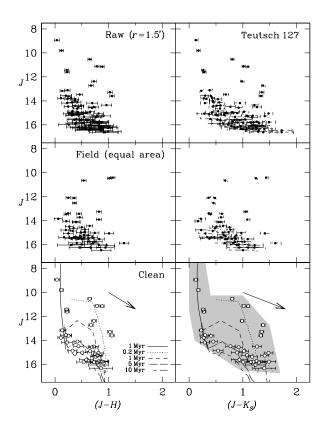


Figure 7. 2MASS CMDs extracted from the r < 1.5' region of Teutsch127. Top panels: observed photometry with $J \times (J-H)$ (left) and $J \times (J-K_S)$ (right). Middle: equal-area (29.962' < r < 30') extraction from the comparison field. Bottom panels: decontaminated CMDs fitted with 1 Myr Solar-metallicity Padova isochrone (Marigo et al. 2008) and 0.2, 1, 5 and 10 Myr PMS isochrones (Siess et al. 2000). The shaded area corresponds to the colour-magnitude filter. The arrows indicate the reddening vectors for $A_V = 5$.

3.3 CMD spread sources

Open cluster CMDs can have a broader than usual MS because of several factors, such as photometric errors, binarity, variability, field contamination, and the most important in the case of embbeded clusters, differential reddening. These effects can disturb isochrone fits. Photometric uncertainty is a function of magnitude, so faint stars (such as PMS) have larger errors (Bonatto & Bica 2007).

A large fraction of stars in clusters appears to be binary, so that points in the CMD are shifted only above the isochrone, unlike other effects (photometric errors and variability). Platais et al. (2007) found a binary fraction of 30% for IC 2391 which has an age of 35 Myr. Converse & Stahler (2008) estimate in 76% the binary fraction in the Pleiades with an age of 125 Myr. However, it is not yet clear whether the reason for differences in binary fraction among clusters is age or density. Furthermore, tidal stripping tears preferentially low-mass stars from the edge of clusters, so that the binary fraction should increase, unless occurs destruction of binaries.

Some PMS stars of these clusters may be T Tauri and therefore have variable brightness causing spread of the

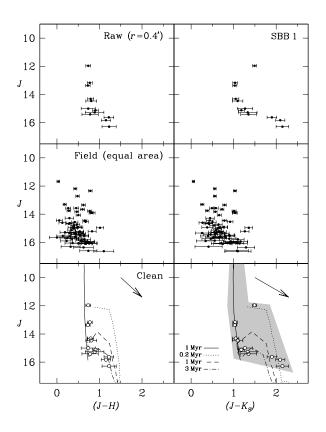


Figure 8. Same as Fig.7 for the region r < 0.4' of SBB1 and comparison field between 29.997' < r < 30'. PMS isochrones are 0.2, 1 and 3 Myr.

points in the CMD. However, only a few T Tauri stars are detectable with 2MASS in the present sample (Sect. 3.2) because of the large distance of Sh2-132 (Fig. 13).

Differential reddening is the most important factor in the case of star clusters located in regions with large quantities of gas and dust. There is a remarkable large bubble centred close to the dark nebulae LDN 1150 and LDN 1154 to the northeast of Sh2-132 (Fig. 1). In fact, reddening is larger in this direction according to the values (Table 5) derived from the maps of dust infrared emission of Schlegel, Finkbeiner & Davis (1998). To the west of Teutsch 127 is the dark nebula LDN 1161 (Fig. 1).

These factors act cumulatively on the observed stellar magnitudes scattering the points in the CMDs, but the PMS age spread appears to be a major source of dispersion (Figs. 7 to 12).

4 STELLAR DENSITY PROFILES

In principle, CMDs of bound and un-bound young star clusters are indistinguishable. Structural differences resulting of early changes in the gravitational potential can show up in the stellar RDPs. We may expect that young clusters with stellar dispersion have irregular RPDs that cannot be fitted by any model based on an isothermal sphere (e.g. King 1962, Wilson 1975, and Elson, Fall & Freeman 1987).

RDPs were built for the colour-magnitude filtered pho-

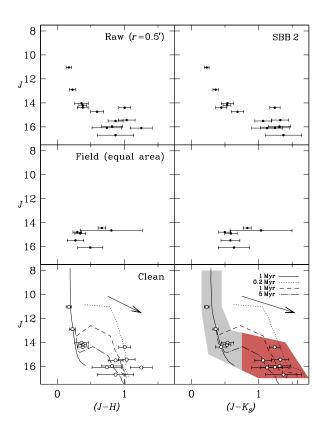


Figure 9. Same as Fig. 7 for the region r < 0.5' of SBB 2 and comparison field between 29.996' < r < 30'. PMS isochrones are 0.2, 1, and 5 Myr. Light-shadded polygon: colour-magnitude filter to isolate the MS stars. Heavy-shadded polygon: colour-magnitude filter for the PMS stars.

Table 5. Absorptions derived from the maps of dust infrared emission of Schlegel et al. (1998).

Object (1)	$ \begin{array}{c} E(B-V)\\ (2) \end{array} $	$\begin{array}{c} A_V \\ (3) \end{array}$	$\begin{array}{c} A_J \\ (4) \end{array}$
Teutsch 127	5.888	19.520	5.311
SBB1	5.361	17.773	4.836
$\operatorname{SBB}2$	6.100	20.220	5.502
Berkeley 94	0.734	2.433	0.662
SBB 3	1.399	4.638	1.262
$\operatorname{SBB}4$	0.998	3.310	0.901
LDN 1150	1.283	4.252	1.157
LDN 1154	2.143	7.104	1.933
LDN 1161	3.827	12.686	3.452

Table Notes. Col. 1: object name, Col. 2: reddening, Col. 3: Vband absorption, Col. 4: J-band absorption.

tometry (Figs. 15 to 20). Background densities (σ_{bg}) were measured in the field (r=20'-40'). King-like profiles were fitted for the RDPs of Teutsch 127 and Berkeley 94 with a non-linear least-squares routine that uses errors as weights. The structural parameters central surface density (σ_0) and core radius (r_c) were obtained from this fit, while σ_{bg} was

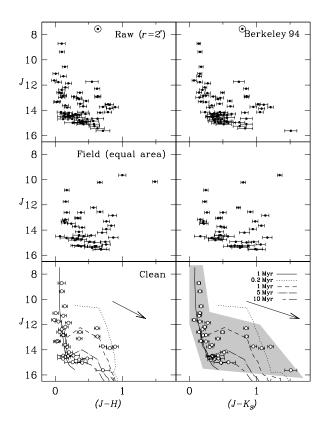


Figure 10. Same as Fig. 7 for the region r < 2' of Berkeley 94 and comparison field between 29.933' < r < 30'. PMS isochrones are 0.2, 1, 5 and 10 Myr. Circled points represent the foreground TYC 3986-341-1 star which is not part of the cluster, althought has been assigned as member in SIMBAD.

kept constant. The results are shown in Table 6. The RDPs of SBB 1, SBB 2, SBB 3 and SBB 4 could not be fitted by a King-like profile.

The presence of the dark nebula LDN 1161 and its obscuring effect is clearly observed as a depression in the RDP of Teutsch 127 (Fig. 15) for 6' < r < 11'.

The RDPs of central clusters (Teutsch 127, SBB 1 and SBB 2) overlap for radii larger than 1'. They might represent radial profiles of merging clusters (Carvalho et al. 2008).

SBB 2's RDP was divided into two components (Fig. 17), one for MS and other for PMS stars. The total RDP (MS + PMS) is also shown. The higher central density of MS stars may suggest primordial mass segregation with an outer region dominated by lower-mass PMS stars.

The RDP of SBB3 (Fig. 19) results in a dense and compact core possibly sustained by the gravitational potential of WR 152.

Finally, SBB 4 (Fig. 20) has an irregular RDP with some bumps which can be evidence of stellar dispersion.

5 DISCUSSION

The morphology of Sh2-132, which contains several bubbles suggests triggered star formation similarly to Sh2-284 (Puga et al. 2009). Additional small star clusters not yet

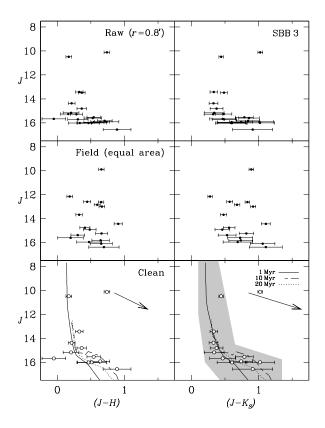


Figure 11. Same as Fig.7 for the region r < 0.8' of SBB3 and comparison field between 29.989' < r < 30'. PMS isochrones are 10 and 20 Myr.

Table 6. Structural parameters of the star clusters.

Name	σ_{0}	r_c	r_c	σ_{bg}
	$(\text{stars}/'^2)$	(′)	(pc)	$(\text{stars}/'^2)$
(1)	(2)	(3)	(4)	(5)
Teutsch 127	27.05 ± 19.38	$0.37 {\pm} 0.21$	$0.39{\pm}0.22$	$6.39 {\pm} 0.04$
$\operatorname{SBB}1$	—	-	_	$1.71{\pm}0.02$
$\operatorname{SBB}2$	—	-	_	$5.87{\pm}0.04$
Berkeley 94	32.72 ± 29.23	$0.27{\pm}0.17$	$0.28{\pm}0.18$	$3.77{\pm}0.03$
SBB 3	—	-	—	$7.94{\pm}0.05$
$\operatorname{SBB}4$	—	—	—	$4.05{\pm}0.03$

Table Notes. Col. 1: star cluster name, Col. 2: central density, Col. 3: core radius (arcmin), Col. 4: core radius (pc) assuming a distance from the Sun $d_{\odot} = 3.6$ kpc, Col. 5: background density.

identified are possible in the area of the Sh2-132 complex. A higher resolution mid-infrared study would be important.

Teutsch 127 appears to be a young OC with age $\sim 5 \,\text{Myr}$, while SBB 1 seems to be $\sim 1 \,\text{Myr}$ old. SBB 1 is deeply embedded and may result from a stellar feedback of O and B-type stars in somewhat older surrounding clusters. It is superimposed on a probable bow-shock $\sim 3'$ to the southwest of Teutsch 127 and WR 153ab. However, this bow-shock seems to have been generated in SBB 2. We may be witnessing sequential effects of star formation.

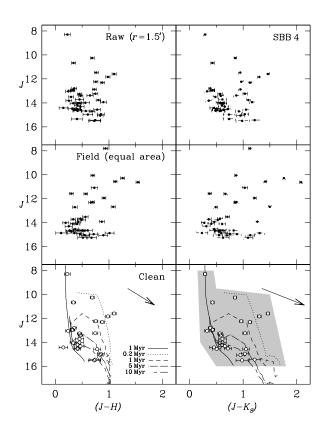


Figure 12. Same as Fig. 7 for the region r < 1.5' of SBB 4 and comparison field between 29.962' < r < 30'. PMS isochrones are 0.2, 1, 5 and 10 Myr.

The presence of the trapezium system Trap 900 in the center of Teutsch 127 will certainly have an important role in the cluster evolution. Trapezium systems evolve into hierarchical systems (with a much larger separation among its components) or even disperse in a few million years producing runaway stars. The oldest one identified so far has ~ 50 Myr (Abt & Corbally 2000).

Teutsch 127 is close to WR 153ab that is a spectroscopic binary with a primary WN60 and an O6I (Smith, Shara & Moffat 1996). Evolution of this WR to spectral type WC and its subsequent explosion as supernova will certainly have an impact on the dynamical evolution of neighbouring clusters (Teutsch 127, SBB 1 and SBB 2), by means of gas removal.

SBB 1 is the youngest cluster in the sample and remains embedded. The residual gas expulsion and stellar evolution may cause an increase of core radius.

Since SBB2 expulsed its residual gas, star formation must have stopped and its survival as a bound OC depends on the dynamics and evolution of neighbouring clusters and specially of the WR 153ab star.

SBB 3 hosts the WR 152 star of type WN3(h)-w, a mass of $12 \,\mathrm{M}_{\odot}$ and mass loss rate $\log \dot{M}(\mathrm{M}_{\odot}/\mathrm{yr}) = -5.5$ (Hamann, Gräfener & Liermann 2006). Since WR 152 has a relatively low mass for a WR star (the minimum initial mass for a star to become a WR at Solar-metallicity is $25 \,\mathrm{M}_{\odot}$) it can explode as supernova without evolving through the WC type, expulsing gas and dissolving the star cluster very early.

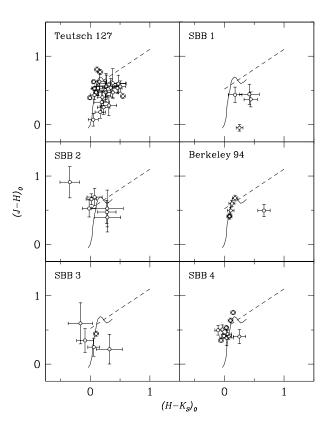


Figure 13. Absolute colour-colour diagrams $(H-Ks)\times(J-H)$ of PMS stars (open circles) of the clusters in the area of Sh2-132. Dashed line is the CTTS locus (Meyer 1997) and solid line is the dwarf star branch (Bessel & Brett 1988).

Two possible destinations are suggested for the central clusters of Sh2-132:

(i) Given the proximity among these clusters, a merger may occur, which would generate a more massive OC. As a consequence this cluster would appear dynamically older than the evolution of its stars indicates, that is, with mass segregation more advanced than expected (Moeckel & Bonnell 2009).

(ii) Alternatively, the dissolution of the clusters, as a consequence of residual gas expulsion, stellar evolution and dynamics of the trapezium system. In this case, Trap 900 might leave a compact fossil remnant.

6 CONCLUDING REMARKS

We report the discovery of 4 star clusters (here referred to as SBB1, SBB2, SBB3 and SBB4) in the area of the Sh2-132 complex. These clusters and two previously catalogued ones (Teutsch 127 and Berkeley 94) were analyzed with 2MASS photometry and show evidence that the Sh2-132 complex is a site of triggered star formation, as suggested by its hierarchical structure and age distribution of the star clusters. The presence of gas and dust bubbles reinforces this idea.

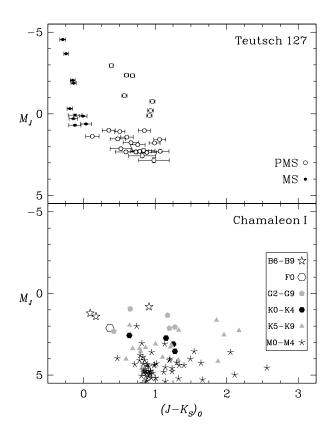


Figure 14. Comparison of the dereddened absolute CMD of Teutsch 127 (top) with the dereddened absolute CMD of a PMS template (bottom) built with data of the stellar content of Chamaleon I (Luhman 2007, Luhman 2008).

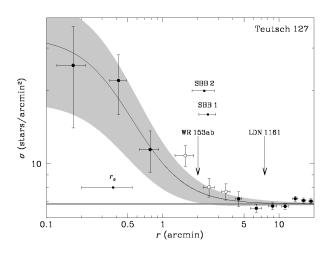


Figure 15. Stellar RDP for Teutsch 127 built with colourmagnitude filter (Fig. 7). The best-fit King like profile is shown as a solid line. Open circles were excluded from the fit. Background stellar level is represented by the shaded stripe in the bottom and 1σ fit uncertainty is represented by the shaded region along the fit. The core radius (r_c) , WR 153ab, SBB 1, SBB 2 and LDN 1161 positions are indicated.

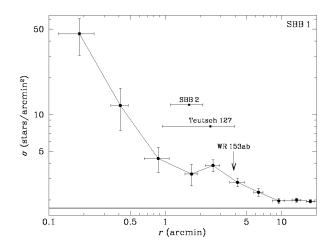


Figure 16. Stellar RDP for SBB1 built with colour-magnitude photometry. WR 153ab, SBB2 and Teutsch 127 positions are indicated.

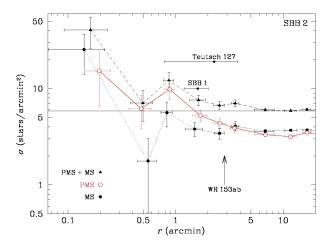


Figure 17. Stellar RDPs for SBB 2 built separately for PMS stars (open circles) and MS (filled circles) stars with colour-magnitude photometry. Stellar RDP of PMS + MS is represented by filled triangles. WR 153ab, SBB 1 and Teutsch 127 positions are indicated.

ACKNOWLEDGMENTS

We thank an anonymous referee for constructive comments and suggestions. We acknowledge support from the Brazilian Institution CNPq. This publication makes use of data products from the Two Micron All Sky Survey, which is a joint project of the University of Massachusetts and the Infrared Processing and Analysis Centre/California Institute of Technology, funded by the National Aeronautics and Space Administration and the National Science Foundation. This research has made use of the WEBDA database, operated at the Institute for Astronomy of the University of Vienna.

REFERENCES

Abt H.A., & Corbally C.J. 2000, ApJ, 541, 841 Bastian N., & Gieles M. 2008, ASPC, 388, 353

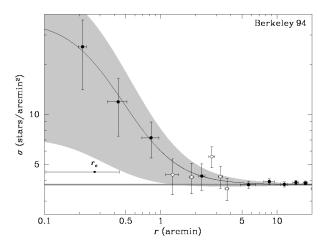


Figure 18. Same as Fig. 15 for Berkeley 94.

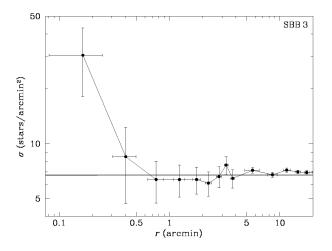


Figure 19. Same as Fig. 16 for SBB 3.

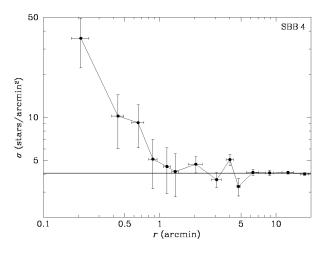


Figure 20. Same as Fig. 16 for SBB 4.

Battinelli P., & Capuzzo-Dolcetta R. 1991, MNRAS, 249, 76

- Bessel M.S., & Brett J.M. 1988, PASP, 100, 1134
- Bica E., Bonatto C. , & Dutra C.M. 2008, MNRAS, 489, 1129
- Bonatto C., & Bica E. 2007, MNRAS, 377, 1301
- Bonatto C., & Bica E. 2009a, MNRAS, 397, 1915
- Bonatto C., & Bica E. 2009b, MNRAS, 394, 2127
- Bonatto C., Bica E., Ortolani S., & Barbuy B. 2006, A&A, 453, 121
- Bonatto C., Santos Jr. J.F.C., & Bica E. 2006, A&A, 445, 567
- Cappa C.E., Vasquez J., Arnal E.M., Cichowolski S., & Pineault S. 2008, MxAc, 33, 142
- Carvalho L., Saurin T.A., Bica E., Bonatto C., & Schmidt A. 2008, A&A, 485, 71
- Converse J.M., & Stahler S.W. 2008, ApJ, 678, 431
- de Wit W.J., Testi L., Palla F., Vanzi L., & Zinnecker H. 2004, A&A, 435, 937
- de Wit W.J., Testi L., Palla F., & Zinnecker H. 2004, A&A, 437, 247
- Dutra C.M., Santiago B.X., & Bica E. 2002, A&A, 381, 219
- Elmegreen B.G., & Clemens C. 1985, ApJ, 294, 523
- Elson R.A.W., Fall S.M., & Freeman K.C. 1987, ApJ, 323, 54
- Fellhauer M., & Kroupa P. 2005, ApJ, 630, 879
- Foster T., & Routledge D. 2003, ApJ, 598, 1005
- Furlan E., Watson Dan M., McClure M.K., Manoj P., Espaillat C., D'Alessio P., Calvet N., Kim K.H., Sargent B.A., Forrest W.J., & Hartmann L. 2009, ApJ, 703, 1964 Goodwin S.P. 2009, Ap&SS, 324, 259
- Gvaramadze V.V., & Bomans D.J. 2008, A&A, 490, 1171Hamann W.-R., Gräfener G., & Liermann A. 2006, A&A, 457, 1015
- Harten R.H., Felli M., & Tofani G. 1978, A&A, 70, 205
- King I. 1962, AJ, 67, 471
- Kronberger M., Teutsch P., Alessi B., et al. 2006, A&A, 447, 921
- Lada C.J., & Lada E.A. 2003, ARA&A, 41, 57
- Lynds B.T. 1962, ApJS, 7, 1
- Luhman K.L. 2007, ApJS, 173, 104
- Luhman K.L. 2008, Handbook of Star Forming Regions, Volume II: The Southern Sky ASP Monograph Publications, Vol. 5.
- Marigo P., Girardi L., Bressan A., Groenewegen M.A.T., Silva L., & Granato G.L. 2008, A&A, 482, 883
- Meyer M.R., Calvet N., & Hillenbrand L.A. 1997, AJ, 114, 288
- Moeckel N., & Bonnell I.A. 2009, MNRAS, 400, 657
- Momany Y., Ortolani S., Bonatto C., Bica E., & Barbuy B. 2008, MNRAS, 391, 1650
- Parker R.J., & Goodwin S.P. 2007, MNRAS, 380, 1271
- Pflamm-Altenburg P., & Kroupa J. 2006, MNRAS, 373, 295
- Platais I., Melo C., Mermilliod J.-C., Kozhurina-Platais V., Fulbright J.P., Méndez R.A., Altmann M., & Sperauskas J. 2007, A&A, 461, 509
- Puga E., Hony S., Neiner C., Lenorzer A., Hubert A.-M., Waters L.B.F.M., Cusano F., & Ripepi V. 2009, A&A, 503, 107
- Schlegel D.J., Finkbeiner D.P., & Davis M. 1998, ApJ, 500, $525\mathrm{S}$

Sharpless S. 1959, ApJS, 4, 257

Siess L., Dufour E., & Forestini M. 2000, A&A, 358, 593
 Smith L.F., Shara M.M., & Moffat A.F.J. 1996, MNRAS, 281, 163

Tutukov A.V. 1978, A&A, 70, 57

- van der Hucht K.A. 2001, New
AR, 45, 145 $\,$
- Wilson C.P. 1975, AJ, 80, 175
- Yilmaz F. 1970, A&A, 8, 213