The Effect of the Tachocline on Differential Rotation in the Sun

Steven A. Balbus^{1,2}, Henrik N. Latter¹

ABSTRACT

In this paper, we present a model for the effects of the tachocline on the differential rotation in the solar convection zone. The mathematical technique relies on the assumption that entropy is nearly constant ("well-mixed") in isorotation surfaces both outside and within the tachocline. The resulting solutions exhibit nontrivial features that strikingly resemble the true tachocline isorotation contours in unexpected detail. This strengthens the mathematical premises of the theory. The observed rotation pattern in the tachocline shows strong quadupolar structure, an important feature that is explicitly used in constructing our solutions. The tachocline is treated locally as an interior boundary layer of small but finite thickness, and an explicit global solution is then constructed. A dynamical link can thus be established between the internal jump in the angular velocity at the tachocline and the spread of angular velocities observed near the solar surface. In general, our results suggest that the bulk of the solar convection zone is in thermal wind balance, and that simple quadrupolar stresses, local in radius, mediate the tachocline transition from differential rotation to uniform rotation in the radiative interior.

Subject headings: convection — hydrodynamics — stars: rotation — Sun: rotation — Sun: helioseismology

1. Introduction

Recent work suggests that the isorotation contours in the bulk of the solar convection zone (hereafter SCZ), correspond to the characteristic curves of the vorticity equation in its "thermal wind" form (Balbus 2009, hereafter B09; Balbus et al. 2009, hereafter BBLW;

¹Laboratoire de Radioastronomie, École Normale Supérieure, 24 rue Lhomond, 75231 Paris CEDEX 05, France steven.balbus@lra.ens.fr

²Adjunct Professor, Department of Astronomy, University of Virginia, Charlottesville VA 22903, USA

Balbus & Weiss 2010). In its undeveloped form, this equation relates entropy gradients to angular velocity gradients. The mathematical existence of the characteristics demands, therefore, some sort of functional relationship between the entropy S and angular velocity Ω . The theory presented in the above papers is predicated upon the notion that within constant Ω surfaces, the dominant, long-lived convective cells carry out their task of mixing entropy with great efficiency. This means that within a constant Ω surface, the excess entropy gradient above and beyond the minimal radial gradient needed to maintain the convective state is, in essence, eliminated. The remaining "residual" entropy is thus uniform in constant Ω surfaces. More explicitly, the residual entropy $S' \equiv S - S_r$ is formed by subtracting a function of spherical radius r (something close to the driving background entropy that has been averaged over angles), and S' is set equal to a function of Ω . This is a powerful constraint, providing the necessary mathematical link for interpreting the solar isorotation contours as trajectory characteristics of a quasilinear partial differential equation. BBLW advances several different lines of argument (heuristic, numeric, and goodness-of-fit) supportive of this picture. Originally an MHD basis for the $S-\Omega$ connection was put forth (B09), but the greater simplicity and generality, as well as the broad agreement with many different lines of argument, together suggest primacy for the BBLW mechanism.

An attractive feature of the theory presented in BBLW is that it provides simple and intuitive answers to not-so-trivial questions. For example, why can't the solar convection zone rotate on cylinders? Because if it did, then Ω would necessarily depend upon the spherical colatitude angle θ , therefore the entropy would also depend upon θ , and this is inconsistent with a vanishing z gradient in the thermal wind equation (TWE; cf. equation [2] below). Why then is Ω dominated by its θ gradient? Now we argue the other way: because the residual entropy has its dominant radial gradient removed (physically by mixing, mathematically by a simple subtraction), the relative importance of its θ gradient has been enhanced. But residual entropy shares the same isosurfaces as Ω . In numerical simulations, the fact that imposed latitudinal entropy gradients enforced at an interior boundary lead also to latitudinal gradients in Ω (Miesch, Brun, & Toomre 2006) becomes tautological: latitudinal S-gradients lead inevitably to latitudinal Ω -gradients because these gradients are always counteraligned.

In its current formulation, BBLW theory addresses the differential rotation in the Sun away from the tachocline. This is nothing if not prudent: the dynamics of the solar tachocline is a notoriously controversial and difficult topic (e.g. Hughes, Rosner, & Weiss 2007). Yet, in studying the isorotation contours within the tachocline, one is struck both by the highly localized nature of the distortion, and by the relative simplicity and uniformity of the their appearance. In contrast to the bulk of the convection zone and the outer boundary layer, there is a sense of inevitability to these curves. Perhaps their gross form might not be

sensitive to the complex details of the internal dynamical structure of the tachocline, any more than the gross adiabatic temperature profile of the SCZ depends upon the details of the convective heat flux. We might look instead to the exigencies of local forcing and to the strikingly quadrupolar structure of the region. The resulting mathematical demands of joining the isorotation contours in such a forced region to the overlying convective zone contours treated in BBLW may be sufficiently restrictive that the role of turbulence is tightly confined. In its current form, BBLW theory has too much "free play:" it needs to be restrained. In this work, we will develop this point of view, and pursue its consequences.

2. Analysis

2.1. Trajectory and solution characteristics of the TWE

We follow the notation convention of BBLW. Cylindrical coordinates are denoted by radius R, azimuthal angle ϕ and vertical coordinate z. The spherical coordinates are (r, θ, ϕ) , where r is the radius from the origin, θ the colatitude angle, and ϕ the azimuthal angle. The angular velocity Ω , pressure P and density ρ are understood to be azimuthal averages. The dimensionless entropy function σ is defined by:

$$\sigma \equiv \ln P \rho^{-\gamma},\tag{1}$$

where γ is the usual specific heat ratio, or adiabatic index.

In SCZ applications, the TWE is the dominant balance of the vorticity equation, after azimuthal averaging, between the large scale rotation and the baroclinic terms. The latter arises from a mismatch between equipotential (or isobaric) and isochoric surfaces. More specifically, contributions from convective turbulence are ignored (i.e., the convective Rossby number is small [Miesch & Toomre 2009]) as are those from from magnetic fields. The TWE for the convective zone is (e.g. Thompson et al. 2003, Miesch 2005, B09):

$$R\frac{\partial\Omega^2}{\partial z} = \frac{g}{\gamma r}\frac{\partial\sigma}{\partial\theta},\tag{2}$$

where $g = GM_{\odot}/r^2$, G is the gravitational constant and M_{\odot} is a solar mass. In BBLW theory, there is a functional relationship of the form

$$\sigma' \equiv \sigma - \sigma_r = f(\Omega^2) \tag{3}$$

where σ_r is any function of r (in practice something very close to an angle-averaged σ) and f is an unspecified function. Replacing σ' by σ does not alter the TWE, and with the aid of

equation (3), the TWE (2) becomes

$$\frac{\partial\Omega^2}{\partial r} - \left(\frac{gf'}{\gamma r^2 \sin\theta\cos\theta} + \frac{\tan\theta}{r}\right)\frac{\partial\Omega^2}{\partial\theta} = 0,\tag{4}$$

where $f' = df/d\Omega^2$. In this study, we wish to retain, at least in a formal sense, the tachocline meridional stress $T(r,\theta)$ on the right side of the equation ¹:

$$\frac{\partial\Omega^2}{\partial r} - \left(\frac{gf'}{\gamma r^2 \sin\theta\cos\theta} + \frac{\tan\theta}{r}\right)\frac{\partial\Omega^2}{\partial\theta} = T(r,\theta). \tag{5}$$

Although T is certainly poorly understood in detail, there is presumably *some* function of position that makes equation (5) correct. The point is that the ensuing formal solution is not without content. The angular velocity Ω^2 satisfies

$$\frac{d\Omega^2}{dr} = T(r,\theta) \tag{6}$$

on

$$\frac{d\theta}{dr} = -\frac{gf'(\Omega^2)}{\gamma r^2 \sin\theta \cos\theta} - \frac{\tan\theta}{r}.$$
 (7)

In other words, to solve for $\Omega(r,\theta)$, we use the contours as defined by the characteristic differential equation of BBLW theory; along these contours Ω changes according to equation (6).

We shall assume that equation (3) is valid both in the bulk of the convective zone as well as in the tachocline. This is by no means obvious. The low Rossby number approximation is likely to hold well in the tachocline and convective rolls should be strongly affected by shear. But since the turbulent stresses in the tachocline are very different from those in the convective zone, even if such a functional relationship holds, the function f may in principle be quite different in the two regions.

On the other hand everything changes in the two regions, not the least of which is the sudden appearance of the stresses themselves. For the class of solutions we consider here (which reproduce the data strikingly well), a change in f' cannot be disentangled from a change in T, a point we will explicitly discuss (§2.6). Hence, we retain the functional equation (3) throughout the convective zone and the tachocline.

¹ In passing from the lower convective zone into the radiative layers, the baroclinic term proportional to $(\partial P/\partial \theta)(\partial \sigma/\partial r)$ should be formally be retained in our equation. As a practical matter, the rotational pattern is essentially spherical in this region, and the dominant balance is between the inertial terms and the external stress. (We thank the referee M. Miesch for drawing our attention to this point.)

Note that, in contrast to the vanishing T limit, when T is finite $f'(\Omega^2)$ is generally not constant along the characteristic. But this does not mean that there is nothing to be learned from considering the constant Ω as a special case for the current, more general, problem. Indeed, in our first approach we should keep formalism to a minimum. It has been earlier noted (B09) that choosing $f'(\Omega)$ to be a global constant captures important semi-quantitative features of the true SCZ isorotation contours, so let us begin first with this mathematically simple case. We will then be poised to look at a more complex problem.

2.2.
$$f'(\Omega^2) =$$
constant

In the limit of constant f', the formal trajectory characteristics are identical to those in BBLW theory, both outside and within the tachocline:

$$\sin^2 \theta = \frac{r_0^2}{r^2} \sin^2 \theta_0 + \frac{2f'GM_{\odot}}{r^2 \gamma} \left(\frac{1}{r} - \frac{1}{r_0} \right), \tag{8}$$

where r_0 is the radius at which Ω is initially specified (generally near or at the surface), and θ_0 marks the beginning value of θ for a particular characteristic path. The sign of T is now clear: since along a BBLW characteristic, Ω increases with decreasing r, T must be negative at high latitudes and positive at equatorial latitudes. Along such a characteristic, denoted $\theta(r)$, Ω^2 is given by

$$\Omega^2 = \Omega_0^2 + \int_{r_0}^r T[r, \theta(r)] dr$$
(9)

where Ω_0 is the value of Ω at the defining surface. (Note that r_0 , which is generally taken at or near the surface, may be larger than r.) The formal solution (9) is in fact general for any f', provided that $\theta(r)$ is taken to be the proper trajectory characteristic.

It is not difficult to extract the qualitative behavior of Ω from equations (8) and (9). The stress T is very small except in a very narrow region near the transition radius r_T . Thus Ω^2 remains essentially fixed at its initial value Ω_0^2 along most of the extent of the characteristic. This, of course, is BBLW theory. Then, there is a sudden increase in T very near r_T , and along the BBLW characteristic $\theta(r)$, Ω now makes a very sharp rise (or a sharp drop near the equator) as it settles to the uniform rotation rate in the radiative interior.

The resulting isorotational curves can be understood with the aid of figure (1). This diagram is a local representation of the SCZ-tachocline boundary in a region where the angular velocity begins to increase sharply moving inward. The radius r increases upward to the right; θ increases downward to the right. The numbers 1' though 4' label BBLW characteristics, which in the convection zone are precisely the isorotation contours. Hence

these numbers may also be thought of as angular velocities, increasing with the magnitude of the number.

Consider the rightmost contour labeled 4'. Between 4' and the dot labeled 4 on the same curve, the contour passes through the convective zone, and the angular velocity remains constant. Dot 4 marks the beginning of the tachocline, and a steep rise in the angular velocity. To continue the trace of the isorotation contour, a sharp turn to the (reader's) left is required, and the curve continues by passing through dot 4 on the curves labeled 3', 2', and 1', etc. Thus, within the narrow radial band of changing Ω , if one were to follow curves of constant Ω , from one BBLW trajectory characteristic to those immediately adjacent, a quasi-spherical (r increases somewhat with θ) path would emerge. This abrupt change in the isorotation contours is clearly seen in the helioseismology data. The more delicate θ dependence of r is also present in the data, though this may be an artifact of the inversion technique.

2.3. Green's Function Solution

The above description motivates a Green's function approach. Consider a tachocline stress of the form

$$T(r,\theta) = -(\Delta\Omega^2)F(\theta)\delta(r - r_T)$$
(10)

where $\Delta\Omega^2$ is the "jump amplitude," $F(\theta)$ is a function of θ that modulates the magnitude of the radial inward jump (F is positive at high latitudes, negative at small latitudes), and $\delta(r-r_T)$ is the Dirac delta function. Then along a BBLW characteristic,

$$\Omega^2 = \Omega_0^2 + \Theta(r_T - r)(\Delta \Omega^2) F(\theta(r_T))$$
(11)

where $\theta(r)$ may be determined explicitly from equation (8), and $\Theta(x)$ is the Heaviside function. (Recall that Θ is unity when its argument is positive and zero when its argument is negative.) In this rather drastic idealization, BBLW theory breaks down at a single radius r_T , which we identify with the tachocline. The BBLW isorotation contours change abruptly to a single spherical shell in this model, compressing the entire tachocline down to a range of vanishing thickness.

2.4. Quadrupole Structure

It is possible, of course, to continue along the lines of the previous section by introducing progressively more sophisticated models for $T(r, \theta)$ and $f'(\Omega^2)$, and in fact we shall shortly

consider the case in which f' is a linear function of Ω^2 . It is already clear, however, that within this scheme, the helioseismology data can be reproduced—at least qualitatively. If our approach is not quite tight enough to be broadly predictive, it might be more profitably applied in the reverse sense: use the solar rotation data directly to infer the form of $T(r, \theta)$.

A very important result emerges immediately. In figure (2), on the left we see the isorotation contours taken from GONG data², together with the BBLW characteristics overlaid for reference. As one passes through the tachocline from larger to smaller radii, the inward jump in Ω^2 changes from positive to negative for θ larger than 54.7°, the value of θ for which $\cos^2\theta = 1/3$. The inset to the right in figure (2), displaying GONG data together with the location of the critical angle, shows this very clearly. The magnitude of the jump then grows (in the negative sense) as θ increases, as we move toward the equator. The spacing of the isorotational contours is, at least crudely, about half the interval at the poles as compared with the equator. Even granting the inevitable uncertainties associated with the polar data (which are not reliable poleward of 70 degrees), these results are much what one would expect if $F(\theta)$, the angular component in our radially local model, were proportional to

$$P_2(\cos \theta) = \frac{1}{2}(3\cos^2 \theta - 1),$$

the Legendre polynomial of order 2. To leading order, the tachocline stresses are revealing a dominant quadrupolar structure.

This is such a fundamental property of tachocline structure, it is curious that the near coincidence of the zero of $P_2(\cos\theta)$ and the "zero" of the tachocline has not been emphasized in the earlier literature. While meridional flows and their associated stresses have been an important feature of dynamical models of the tachocline (e.g. Spiegel & Zahn 1992, Gough & McIntyre 1998), and such flows are generally associated with $P_2(\cos\theta)$ stresses (Schwarzschild 1958), what is striking here is the manifest quadrupolar morphology. In §2.6 below we use explicit quadrupolar forcing to leverage a mathematically precise isorotational contour solution from our fundamental equation, with essentially no other input. So it is of some interest to try to understand its origin.

The most important omission from the thermal wind equation, the basis of our analysis, is the contribution from turbulent stresses and meridional flow. These may be kinetic or magnetic, but they will generally take the form of a sum of terms proportional to

$$\partial_i (V_i W_{\phi}/R)$$

²We thank R. Howe for providing us with these results.

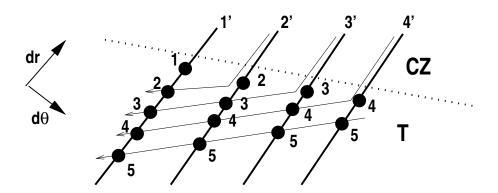


Fig. 1.— Schematic local rendering of the isorotation contours in the presence of tachocline meridional stress. CZ denotes the convective zone and T denotes the tachocline. The thick curves labeled 1', 2', etc. are the CZ isorotation contours in BBLW theory. Numbers may be thought of as representing the relative ordering of fiducial Ω values. The presence of the tachocline, indicated by black dots, is to increase Ω along what was an isorotation contour. The new, proper isorotation contours (thin lines) resemble those seen in the helioseismolgy data: quasi-spherical, with an increase in r as θ increases, and with a sharply angled upward turn toward the surface.

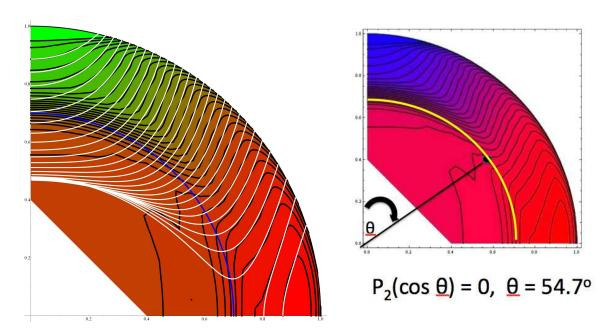


Fig. 2.— Left: Constant Ω contours (white) of the thermal wind equation from BBLW theory overlaid on top of (black) isorotation contours (GONG data, courtesy of R. Howe). Blue curve is the bottom edge of the convective zone. Right: Tachocline is absent when $P_2(\cos \theta) = 0$, consistent with quadrupole structure.

where the index i is itself summed over, and V and W represent symbolic vector quantities (velocity fluctuations, vorticity, current density, etc.). It is the r and θ components of i that are important (the ϕ components vanish either explicitly or upon azimuthal averaging); hence the earlier designation of the resulting stress as "meridional." The net contribution of these correlated products evidently behaves as a large scale quadrupolar forcing. Given the symmetry of our flow, it is not surprising that the leading order departure from spherical structure is quadrupolar, but it is rather surprising how well this approximation works.

2.5.
$$F(\theta) = P_2(\cos \theta)$$
: an explicit solution

We now combine the results of the previous section to obtain an explicit mathematical solution for Ω . Equation (8) implies quite generally that

$$\sin^2 \theta_0 = \frac{r^2}{r_0^2} \sin^2 \theta - \frac{2f'GM_{\odot}}{r_0^2 \gamma} \left(\frac{1}{r} - \frac{1}{r_0}\right). \tag{12}$$

Now at $r = r_T$ equation (8) gives,

$$\sin^2 \theta(r_T) = \frac{r_0^2}{r_T^2} \sin^2 \theta_0 + \frac{2f'GM_{\odot}}{r_T^2 \gamma} \left(\frac{1}{r_T} - \frac{1}{r_0}\right). \tag{13}$$

Then, substituting equation (12) in (13) leads to

$$\sin^2 \theta(r_T) = \frac{r^2}{r_T^2} \sin^2 \theta + \frac{2f'GM_{\odot}}{r_T^2 \gamma} \left(\frac{1}{r_T} - \frac{1}{r}\right),\tag{14}$$

or

$$\cos^2 \theta(r_T) = \left(1 - \frac{r^2}{r_T^2}\right) \sin^2 \theta + \frac{2f'GM_{\odot}}{r_T^2\gamma} \left(\frac{1}{r} - \frac{1}{r_T}\right),\tag{15}$$

Then, equation (11) becomes

$$\Omega^{2}(r,\theta) = \Omega_{0}^{2}(\sin^{2}\theta_{0}) + \Theta(r_{T} - r)(\Delta\Omega^{2})P_{2}[\cos\theta(r_{T})]$$
(16)

where $\sin^2 \theta_0$ is given by equation (12), $\cos \theta(r_T)$ by equation (15), and we have assumed that F is the Legendre polynomial of order 2.

Equation (16) is the desired explicit solution for Ω^2 , but there is another way to formulate the content of our simple problem: given $\Delta\Omega^2$, what kind of a spread of surface velocities is associated with this jump? The answer is

$$\Omega_0^2(\sin^2\theta_0) = \Omega_{rad}^2 - (\Delta\Omega^2)P_2[\cos\theta(r_T)] = \Omega^2 - (\Delta\Omega^2) + \frac{3}{2}(\Delta\Omega^2)\sin^2[\theta(r_T)]$$
 (17)

where Ω_{rad} is the angular velocity of the uniformly rotating radiative interior. With the aid of equation (13), we may rewrite this in terms of $\sin^2 \theta_0$. Choosing $r_0^2/r_T^2 = 2$, and denoting the final term of equation (13) as ξ (a number of order, but typically less than, unity), we find

$$\Omega_0^2(\sin^2\theta_0) = \Omega_{rad}^2 - (1+\xi)(\Delta\Omega^2) + 3(\Delta\Omega^2)\sin^2(\theta_0)$$
(18)

This calculation is a bit too simple to generate more complexity than a $\sin^2 \theta_0$ departure from uniform surface rotation. Nevertheless, for reasonable values of $\Delta\Omega^2$, equation (18) gives a very respectable rendering of a solar-like surface rotation profile. More importantly, it establishes a dynamical coupling between the spread in Ω^2 present near the surface and the jump in Ω^2 at the location of tachocline. The connection between these two regions is possible because of the existence of linking trajectory characteristics.

Equation (18) should not be construed as a statement that the spread in surface angular velocities is actually *caused* by forcing from the tachocline; indeed, the sense of causality is generally thought to run in the opposite sense: from the SCZ to the tachocline (e.g. Gough 2010). Instead, equation (18) shows explicitly how the dynamics of thermal wind balance plus external driving leads to a relatively simply coupling between the radial jump in Ω^2 at the tachocline and the angular spread in Ω^2 at the surface.

2.6.
$$f'(\Omega^2)$$
 linear in Ω^2

2.6.1. Governing equation

We next consider the case in which f' varies linearly with Ω^2 . This is useful both in establishing that there is no particular sensitivity to the assumption of a constant f', and in allowing more detailed structure to be revealed. In fact, the essential qualitative effects of a nonconstant f' will be evident once the governing equation is at hand.

We begin by rewriting the trajectory characteristic equation (7) in the compact form

$$\frac{dR^2}{dr} = -\frac{2g}{\gamma}f'(\Omega^2),\tag{19}$$

where, as before, $R = r \sin \theta$, the axial radius. Let

$$f'(\Omega^2) = -\alpha - \beta \Omega^2, \tag{20}$$

where α and β are constants. Dividing by g, differentiating with respect to r, and using equations (20) and (6) leads to

$$\frac{d}{dr}\frac{1}{g}\frac{dR^2}{dr} = \frac{2\beta}{\gamma}T(r,\theta) \tag{21}$$

Recalling that $g = GM_{\odot}/r^2$, this leads to the final form of our equation for the trajectory characteristics, now free of all explicit Ω dependence:

$$\frac{d^2}{dr^2}(rR^2) = \frac{2\beta GM_{\odot}}{\gamma r}T(r,\theta). \tag{22}$$

We now make the very reasonable and important assumption that $T(r,\theta)$ is local in r, so that this variable is always near the shell $r = r_T$ whenever T is finite. In essence, we ignore curvature terms, something we must do self-consistently since these global terms are not known for general $T(r,\theta)$. The local model avoids this difficulty while retaining the essential physics, because the tachocline transition is not, in reality, very broad.

Consider equation (22) when the driving term $T(r,\theta)$ takes the (radially local) form

$$T(r,\theta) = -T_0 P_2(\cos \theta) \tag{23}$$

where T_0 is a constant term. We assume that T is present only for $r < r_T$. In this region, the differential equation (22) becomes

$$\frac{d^2(r^3\sin^2\theta)}{dr^2} = \frac{2\beta GM_{\odot}T_0}{\gamma r} \left(\frac{3}{2}\sin^2\theta - 1\right)$$
 (24)

It should be noted that the function f' makes its appearance here only through the β parameter, and then only via the combination βT_0 . This illustrates the point first made in the Introduction: a different value of β can equivalently be regarded as keeping β the same and changing T_0 . There is nothing to be gained by allowing a change in f' in the tachocline, at least not for the class of model of interest here.

Replacing r by r_T everywhere leads to the differential equation

$$\frac{d^2(\sin^2\theta)}{dr^2} = \frac{3\beta G M_{\odot} T_0}{\gamma r_T^4} \left(\sin^2\theta - \frac{2}{3}\right) \equiv k^2 \left(\sin^2\theta - \frac{2}{3}\right)$$
 (25)

This is a *linear* second order equation for $\sin^2 \theta$, and the solution is

$$\sin^2 \theta = A_1 \cosh(kr) + A_2 \sinh(kr) + \frac{2}{3} \tag{26}$$

where A_1 and A_2 are integration constants to be determined³.

³ Equation (24) may in fact be solved analytically without making the local approximation. But since locality has been used implicitly in ignoring the radial structure in T, it is best to be self-consistent.

2.6.2. Global solution

The characteristic solution for $r > r_T$ is already known (BBLW):

$$\sin^2 \theta = \frac{r_0^2}{r^2} \sin^2 \theta_0 + \frac{2GM_{\odot}f'(\Omega_0^2)}{\gamma r^2} \left(\frac{1}{r} - \frac{1}{r_0}\right)$$
 (27)

where

$$\Omega_0^2(\sin^2\theta_0) = \Omega_1^2 + \Omega_2^2 \sin^2\theta_0, \tag{28}$$

and Ω_1^2 and Ω_2^2 are fixed constants.

We seek global solutions in which the exterior solution (27) for $r > r_T$ joins smoothly to the interior solution (26) for $r < r_T$ at $r = r_T$. The solution for $\sin^2 \theta$ and its first derivative with respect to r should be continuous. Two dimensionless parameters are needed, defined by

$$\xi_1 = \frac{2GM_{\odot}\beta\Omega_2^2}{\gamma r_T^3},\tag{29}$$

$$\xi_2 = \frac{2GM_{\odot}(\alpha + \beta\Omega_1^2)}{\gamma r_T^3}.$$
 (30)

An easy way to determine representative values of ξ_1 and ξ_2 is to use the B parameter introduced in B09 for solving for the form of the SCZ isorotation curves:

$$-\frac{B}{r_0^3} \equiv -\frac{2GM_{\odot}f'(\Omega_0^2)\Omega_2^2}{\gamma r_0^3} \tag{31}$$

(Note that the solar radius notation r_{\odot} was used in B09 instead of our r_{0} .) A very simple and reasonable SCZ model is discussed in B09 using

$$-\frac{B}{r_0^3} = 0.12 + 0.8\sin^2\theta_0,\tag{32}$$

which would imply

$$\xi_1 = \left(\frac{r_0}{r_T}\right)^3 0.8, \qquad \xi_2 = \left(\frac{r_0}{r_T}\right)^3 0.12.$$
 (33)

Two other parameter combinations may be defined that will be later useful:

$$\xi_3 = \left(\frac{r_0}{r_T}\right)^2 - \left[1 - \left(\frac{r_T}{r_0}\right)\right] \xi_1 \tag{34}$$

$$\xi_4 = \xi_2 \left[1 - \left(\frac{r_T}{r_0} \right) \right] \tag{35}$$

At $r = r_T$, the second derivative of $\sin^2 \theta$ along a characteristic is discontinuous, but its value and first derivative are continuous. With equations (26) and (27), together with the ξ parameters, these two continuity conditions may be written:

$$\xi_3 \sin^2 \theta_0 - \xi_4 = A_1 \cosh kr_T + A_2 \sinh kr_T + \frac{2}{3},\tag{36}$$

$$(\xi_1 - 2\xi_3)\sin^2\theta_0 + \xi_2 + 2\xi_4 = kr_T(A_1\sinh kr_T + A_2\cosh kr_T)$$
(37)

Solving for A_1 and A_2 , we find the following interior solution for the characteristics:

$$\sin^2 \theta - \frac{2}{3} = \left[\xi_3 \sin^2 \theta_0 - \xi_4 - 2/3\right] \cosh k(r_T - r) - \frac{\sinh k(r_T - r)}{kr_T} \left[(\xi_1 - 2\xi_3) \sin^2 \theta_0 + \xi_2 + 2\xi_4 \right]$$
(38)

For future reference, we list here the form of this characteristic isolating $\sin^2 \theta_0$:

$$\sin^2 \theta_0 = \frac{\sin^2 \theta - 2/3 + (\xi_4 + 2/3)\cosh k(r_T - r) + \sinh k(r_T - r)(\xi_2 + 2\xi_4)/kr_T}{\xi_3 \cosh k(r_T - r) + \sinh k(r_T - r)(2\xi_3 - \xi_1)/kr_T}$$
(39)

To solve for Ω^2 along the characteristic (38), use equation (9), noting that $T(r, \theta)$ vanishes for $r_0 > r > r_T$:

$$\Omega^2 = \Omega_0^2 - \int_r^{r_T} T(r, \theta) dr = \Omega_0^2 + \frac{3T_0}{2} \int_r^{r_T} (\sin^2 \theta(r) - 2/3) dr$$
 (40)

Integrating with the help of equation (38) we obtain

$$\Omega^2 = \Omega_0^2 + \frac{3T_0}{2} \left[\left((\xi_1 - 2\xi_3) \sin^2 \theta_0 + \xi_2 + 2\xi_4 \right) (1/k^2 r_T) (\cosh k(r_T - r) - 1) \right]$$

$$-(\xi_3 \sin^2 \theta_0 - \xi_4 - 2/3)(1/k) \sinh k(r_T - r)]$$
(41)

This gives us the solution along the characteristic beginning at the surface value Ω_0^2 , which is itself a function of $\sin^2\theta_0$. We would like to have an expression for $\Omega^2(r,\theta)$, without reference to the characteristics, so that we may obtain the isorotation contours. To this end, we first use equation (28) to expand Ω_0^2 , followed by equation (39) to eliminate $\sin^2\theta_0$ from the above expression. In this way, we may obtain the desired isorotation contours in the form of $\sin^2\theta$ as a function of Ω^2 and r (as well the various parameters of course). The result of this rather lengthy algebraic excursion is that the isorotation contours in the tachocline are given by:

$$\sin^2 \theta - \frac{2}{3} = \frac{H_1 - H_2 + H_3}{1 - H_4} \tag{42}$$

where

$$H_1 = \frac{\Omega^2 - \Omega_1^2}{\Omega_2^2} \left[\xi_3 \cosh k(r_T - r) + (2\xi_3 - \xi_1) \frac{\sinh k(r_T - r)}{kr_T} \right]$$
(43)

$$H_2 = [(\xi_4 + 2/3)\cosh k(r_T - r) + (\xi_2 + 2\xi_4)(1/kr_T)\sinh k(r_R - r)]$$
(44)

$$H_3 = \left[\xi_3(\xi_2 + 2\xi_4) - (\xi_2 + 2/3)(2\xi_3 - \xi_1)\right] \frac{\cosh k(r_T - r) - 1}{\xi_1} \tag{45}$$

$$H_4 = \frac{kr_T}{\xi_1} \left(\xi_3 \sinh k(r_R - r) + \frac{(2\xi_3 - \xi_1)(\cosh k(r_T - r) - 1)}{kr_T} \right)$$
(46)

Equations (38) and (42) for the characteristics and isorotation contours respectively comprise the interior tachocline solution for $\Omega(r, \theta)$.

Notice that we have not made use of any inner boundary condition enforcing uniform rotation at a particular location marking the beginning of the radiative zone. In principle, this location is part of what determines the form of the $T(r,\theta)$ stress. In practice, however, the simple model that we have adopted reproduces the helioseismology data so well that we may we just stop the calculation at a value of r near 0.7. The isorotation contours at this point are very nearly spherical (cf. figure [4]).

2.6.3. Modeling the Sun

At a transition radius of $r_T = 0.77r_0$, the helioseismology data show a modification of what we refer to in this work as the "exterior" solution. This translates to

$$\xi_1 = 1.75233, \quad \xi_2 = 0.26285, \quad \xi_3 = 1.28539, \quad \xi_4 = 0.060456$$
 (47)

The quantity $(\Omega^2 - \Omega_1^2)/\Omega_2^2$ is simply $\sin^2 \theta_0$, where θ_0 is the surface colatitude angle of the isorotation curve. Plots of the resulting characteristics and isorotation contours are shown in figures (3) and (4) for the case $kr_T = 3$.

These figures are remarkable. The characteristics in figure (3) are everywhere smooth and regular. They are identical to isorotation contours for $r > r_T$, and bear no resemblance to them for $r < r_T$. The corresponding isorotation contours (figure [4]) are continuous, but have sharply discontinuous first derivatives at $r = r_T$. What is astonishing, however, is the extent to which they resemble the helioseismology GONG data (cf. figure [2]). Recall that our model consists, in its entirety, of i) the assumption of cospatial surfaces of constant residual entropy and angular velocity in the thermal wind equation; and ii) local spatial forcing via an inhomogeneous term proportional to $P_2(\cos \theta)$ that turns on at $r = r_T$. There is nothing else. Indeed, to keep the mathematics as simple as possible, we have not even used the best fit for the exterior solution shown in figure (2), but rather something much more basic. Still, the similarity of our closed form solution to the GONG data is unmistakable.

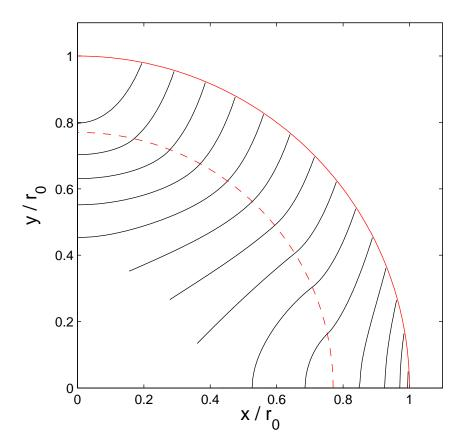


Fig. 3.— Trajectory characteristics (eq. [38]) for the SCZ and tachocline. The transition radius, shown as a dotted line, is 0.77 of the surface radius, and we have chosen $kr_T = 3$. The curves, which are here displayed well beyond their relevant physical domain, are everywhere regular and have continuous first derivatives at $r = r_T$.

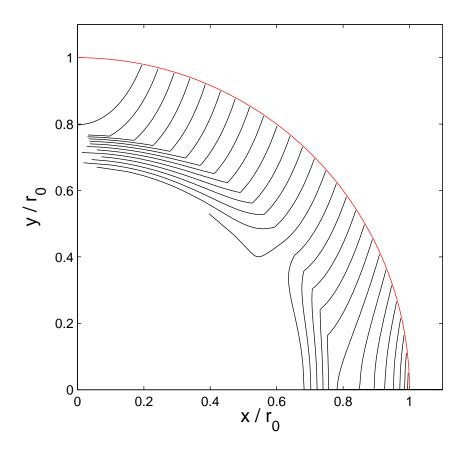


Fig. 4.— Isorotation contours (eq. [42]), with $r_T = 0.77r_0$, $kr_T = 3$. The curves are continuous at r_T but have discontinuous first derivatives. The ensemble of isorotational contours bears a clear and striking resemblance to the helioseismology GONG data (cf. figure [2]).

Our results can be compactly summarized: the analysis shows that the SCZ is essentially in thermal wind balance from near the surface down to a transition radius of $r_T = 0.77r_0$, at which point distinctly quadrupolar tacholine meridional stresses bring the rotation profile to that of a solid body. For all of its detailed complexity, the role of turbulent angular momentum transport in the SCZ is strictly constrained, much as thermal transport has little choice but to establish a nearly adiabatic temperature profile.

3. Conclusion

The level of dynamical detail that can now be elucidated in numerical simulations of the SCZ is truly impressive (e.g. Miesch et al. 2008), but simulations incorporating the tachocline into global models of solar differential rotation are only just beginning to take form (Browning et al. 2006, Miesch et al. 2009). The solar tachocline remains a complex, poorly understood region of turbulent activity. While the details of the interaction between the tachocline and the large scale differential rotation of the SCZ are not yet within reach, certain gross features of this interaction may in fact be tractable. In this work, we have made an inroad by assuming that entropy is well-mixed in surfaces of constant angular velocity within the convectively unstable portion of the tachocline, just as it appears to be within the SCZ. Since the convective Rossby number is likely to be even smaller here than in the SCZ, this would seem to be a reasonable approximation.

The explicit separation of the more general tachocline stresses from the mean inertial and baroclinic terms in the governing equation of vorticity conservation in its developed thermal wind form, and their reduction to a single formal inhomogeneous forcing term, has proven to be mathematically advantageous. The precise nature of this stress is, of course, of an unknown character. We would argue, however, that its consequences are not unknowable. The stress operates locally in radius and exhibits a definite quadrupolar angular structure: this is a very important point we wish to emphasize. It can be put to good use, because the formalism of quasilinear partial differential equations may be brought to bear on the problem. In particular, one may analyze the problem in terms of trajectory characteristics, whose form depends only implicitly on the tachocline stress terms, and solution characteristics, along which Ω changes explicitly due to these same terms.

In BBLW theory, the solution characteristics convey constant Ω along the trajectory characteristics. These characteristics are then identical to the isorotation contours. It is thus of considerable interest that in a simple and revealing class of solutions, the trajectory characteristics are mathematically identical to those of BBLW theory, even within the tachocline. The solution characteristics are certainly altered, however: they dictate that Ω

is initially constant along the trajectories, but then changes rapidly along these same curves as the tachocline is penetrated from above. The result is quasi-spherical isorotation contours inside of the tachocline, followed by a sharp upturn when the convection zone is reached from below. This behavior is also clearly seen in a more sophisticated, but still explicit, solution that is presented in this paper (cf. figure [4]).

The radially local nature of the tachocline stresses is the crux of the problem, as it allows for mathematical modeling independent of the need of detailed knowledge of the spatial structure of the forcing. The simplest approach is to use Green function techniques with forcing by a Dirac δ -function at a transition radius r_T . The dominant $P_2(\cos\theta)$ angular structure of the tachocline stresses becomes very apparent when the radial behavior is simplified in this way. Since the monopole response is evidently small, a reasonable surmise is that the turbulent stresses in the tachocline are driven by off-diagonal terms in a correlation tensor.

Angular momentum stresses within the SCZ create differential rotation, even if the initial condition is one of uniform rotation. Thus, in a causal sense, the tachocline likely owes its existence to the stresses of the convective zone, and not vice-versa. In its current state of development, our calculation cannot directly address this causal link, but it does suggest how a dynamical couple arises between the surface spread in angular velocity and the tachocline angular velocity jump. This characteristic-based connection between the jump in the angular velocity at the tachocline and the spread of angular velocities at the solar surface is an important consequence of simple quadrupolar forcing.

Venturing even a little beyond a simple Green's function approach gives a much richer return. If one allows both an Ω -dependence in our f' function and a finite thickness for the transition region, the mathematical structure of the problem becomes more complicated: the solution and trajectory characteristics are now coupled. But it is still possible to obtain an explicit closed form solution for the isorotation contours. This, the principal result of this paper, is shown in figure (4). The relatively simple solution so much resembles the GONG contours seen in figure (2), there can be little doubt that at the very least, the mathematical content of our approach is sound. Even if viewed at a purely phenomenological level, this is surely progress.

While our results provide a simple framework to aid in the elucidation of the global character of solar differential rotation, many questions remain unanswered. Quite apart from the grand challenge problem of tachocline structure and dynamics, it is legitimate to question the work presented here on its own terms. How general and robust, for example, is the separation embodied in equation (5), or the critical assumption that a functional relation remains between residual entropy and angular momentum in the lower buoyancy tachocline?

Why should such a simple approach work so well? There is also evidence that the tachocline thickness varies with θ (Christensen-Dalsgaard & Thompson 2007), an effect completely neglected here. The relative simplicity of our arguments is somewhat deceptive, because it masks the deeper conceptual problem of understanding precisely *how* the coupling between the tachocline and the convective zone rotation profile is established (see, e.g. Rempel 2005, Gough 2010). These issues certainly have not been addressed by this work; doing so without recourse to turbulence modeling will remain the province of numerical simulation for the foreseeable future.

But in this weakness also lies some power. We have noted earlier that the SCZ adiabatic temperature profile sheds little light on the dynamics of convective transport, though it is in an important sense completely beholden to it. This is not usually viewed as a shortcoming; rather it is a useful and powerful constraint. This is a point worth remembering: some aspects of the solar rotation problem are bound to be less mysterious than others. If thermal wind balance and the confluence of isorotation and constant residual entropy surfaces lead to important constraints for the Sun's rotation profile, the theorist's task will be greatly simplified—and understanding how the Sun rotates may prove to be a less daunting challenge than it might have first appeared.

Acknowldgements

This work benefited from an exceptionally thorough and constructive review by our referee Mark Miesch, and we are most grateful to him for many valuable comments. We are likewise indebted to Nigel Weiss for important advice in the early stages of this work. Finally, we thank Rachel Howe for making reduced GONG data available to us in electronic form. This work has been supported by a grant from the Conseil Régional de l'Ile de France.

REFERENCES

Balbus, S. A., 2009, MNRAS, 395, 2056 (B09)

Balbus, S. A., Bonart, J., Latter, H., & Weiss, N. O. 2009, MNRAS, 400, 176 (BBLW)

Balbus, S. A., & Weiss, N. O. 2010, MNRAS, in press.

Browning, M. K., Miesch M. S., Brun, A. S., Toomre, J. 2006, ApJ, 648, L157

Christensen-Dalsgaard, J., Thompson, M. J. 2007, in The Solar Tachocline, D. Hughes, R. Rosner, R., & N. Weiss (eds.), (Cambridge: Cambridge University Press), p. 53

Gough, D. O. 2010, in Magnetic Coupling Between the Interior and the Atmosphere of the Sun, S. S. Hasan & R. J. Rutten (eds.) (Berlin: Springer-Verlag)

Gough, D. O., McIntyre, M. E. 1998, Nature, 394, 755

D. Hughes, R. Rosner, R., & N. Weiss (eds.) 2007, The Solar Tachocline, (Cambridge: Cambridge University Press)

Miesch, M. 2005, Living Revs. Sol. Phys., 2, 1 (www.livingreviews.org/lrsp-2005-1)

Miesch, M. S., Browning, M. K., Brun, A. S., Toomre, J., Brown, B. P., 2009, Proc. GONG 2008/SOHO XXI Meeting on "Solar-Stellar Dynamos as Revealed by Helio- and Asteroseismology", ASP Conf. Ser., in press.

Miesch, M. S., Brun, A. S., De Rosa, M. L., Toomre, J. 2008, ApJ, 673, 557

Miesch, M. S., Brun, A. S., Toomre, J. 2006, ApJ, 641, 618

Miesch, M. S., Toomre, J. 2009, Ann. Rev. Fluid Mech., 41, 317

Rempel, M. 2005, ApJ, 622, 1320

Schwarzschild, M. 1958, Structure and Evolution of the Stars (New York: Dover)

Spiegel, E. A., Zahn, J.-P. 1992, A&A, 265, 106

Thompson, M. J., Christensen-Dalsgaard, J., Miesch, M. S., & Toomre, J. 2003, ARAA, 41, 599

This preprint was prepared with the AAS IATEX macros v5.2.