arXiv:1005.3762v2 [cond-mat.mes-hall] 7 Oct 2010

Aharonov-Bohm oscillations in disordered topological insulator nanowires

J. H. Bardarson,^{1,2} P. W. Brouwer,³ and J. E. Moore^{4,5}

¹Department of Physics, University of California, Berkeley, Berkeley, California 94720, USA

²Materials Sciences Division, Lawrence Berkeley National Laboratory, Berkeley, California 94720, USA

³Dahlem Center for Complex Quantum Systems and Institut für Theoretische Physik,

Freie Universität Berlin, Arnimallee 14, 14195 Berlin, Germany

⁴Department of Physics, University of California, Berkeley, Berkeley, CA 94720

⁵Materials Sciences Division, Lawrence Berkeley National Laboratory, Berkeley, CA 94720

(Dated: May 2010)

A direct signature of electron transport at the metallic surface of a topological insulator is the Aharonov-Bohm oscillation observed in a recent study of Bi₂Se₃ nanowires [Peng *et al.*, Nature Mater. **9**, 225 (2010)] where conductance was found to oscillate as a function of magnetic flux ϕ through the wire, with a period of one flux quantum $\phi_0 = h/e$ and maximum conductance at zero flux. This seemingly agrees neither with diffusive theory, which would predict a period of half a flux quantum, nor with ballistic theory, which in the simplest form predicts a period of ϕ_0 but a minimum at zero flux due to a nontrivial Berry phase in topological insulators. We show how h/e and h/2e flux oscillations of the conductance depend on doping and disorder strength, provide a possible explanation for the experiments, and discuss further experiments that could verify the theory.

PACS numbers: 73.25.+i, 73.20.Fz, 73.43.Qt

The characteristic feature of a strong 3D topological insulator (TI) is the presence of a conducting surface that is topologically protected from Anderson localization by time-reversal-invariant disorder [1]. In general the surface state has an odd number of Dirac points in the energy spectrum, with the simplest case of a single Dirac point being realized at the (111) surface of Bi_2Se_3 [2, 3]. While the presence of this surface metallic state has been demonstrated convincingly using surface probes, notably angle-resolved photoemission spectroscopy [2], studies of the transport properties of these surfaces are rare [4-8]. Topological insulator nanowire with perfectly insulating bulk realizes an ideal hollow metallic cylinder with a diameter large enough that it is easy to thread a large magnetic flux through its core [6]. The magnetoconductance of such wires not only reflects the fundamental effects of normal metal physics such as the Aharonov-Bohm effect and weak localization, but can also indirectly probe the existence of a nontrivial Berry phase.

The magnetic flux affects the transport properties of the metal surface through the Aharonov-Bohm effect: the wave function of the particles picks up a phase of $2\pi\phi/\phi_0$ going around the circumference, with ϕ the total flux through the cylinder and $\phi_0 = h/e$ the flux quantum [9]. There are two inequivalent values of flux that do not break time-reversal symmetry in the surface: 0 and $\phi_0/2$ (up to integer multiples of ϕ_0). In normal metals there is no fundamental difference between the two values, but in TI nanowires there is: only one of these values allows for a state at the Dirac point (cf. Fig.1). When there is a state at the Dirac point, the total number of modes is odd and time-reversal symmetry requires the presence of a single perfectly transmitted mode [10] contributing conductance e^2/h . If the contribution of all other modes to

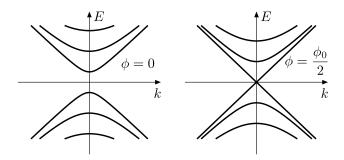


Figure 1: A schematic of the band structure of a topological insulator nanowire in the presence of a magnetic flux ϕ . Because of a nontrivial Berry phase of the particle a gapless mode is only realized at a flux with half integral flux quanta.

the conductance is exponentially suppressed, which happens for example at the Dirac point for ballistic wires with a small aspect ratio (length \gg circumference), the conductance is dominated by the presence or absence of the perfectly transmitted mode. In a flat surface with a Dirac point, such as graphene, the zero mode is realized at zero flux, while in a curved surface as in TI nanowires, it is realized at $\phi_0/2$ [11–13]. This phase shift occurs because the particle spin is constrained to lie in the tangent plane to the surface and thus a particle picks up a Berry phase of π due to the 2π rotation of the spin as it goes around the surface [14]. The magnetoconductance of an undoped ballistic TI nanowire is thus expected to oscillate with a period of ϕ_0 and a maximum at $\phi = \phi_0/2$.

The situation is different in the presence of disorder strong enough that transport is diffusive. The classical conductance acquires a quantum correction due to interference between time reversed paths. The phase difference between a path going once clockwise around the cylinder and one going anticlockwise is $2 \times 2\pi\phi/\phi_0$ and the conductance thus oscillates with a period of $\phi_0/2$ [9]. Whether the conductance has a maximum or a minimum at zero flux depends on the presence (weak antilocalization) or absence (weak localization) of spin-orbit coupling. By their very nature, topological insulators have strong spin-orbit coupling and thus show weak antilocalization with a maximum conductance at zero flux.

Surprisingly, however, in the recent transport experiments on Bi₂Se₃ nanowires neither of the above scenarios seems to be realized [6]. In the experiment the weak antilocalization induced $\phi_0/2$ period is essentially absent, while the ϕ_0 periodicity is clearly seen. However, the conductance has a maximum at $\phi = 0$ rather than at the expected $\phi = \phi_0/2$. Although none of the available TI are particularly good bulk insulators, an explanation of this discrepancy from bulk properties is unlikely, since there is no compelling reason for the bulk conductance to show sharp flux periodicity determined by the cross-sectional area.

In this paper we provide a theoretical study of the transport properties of the surface in the presence of parallel flux and time-reversal preserving disorder, combining analytical estimates with numerical simulation. By studying a pure surface theory our results are not complicated by bulk contributions, making it easier to disentangle the surface and bulk properties in the experiments. We show that in the regime of weak disorder and nonzero doping our theory is consistent with the experimental result. We begin by briefly explaining our theoretical model and calculations before presenting our results and discussing them in relation to experiments.

The transport properties of the surface are determined by the Dirac equation

$$[v\mathbf{p}\cdot\boldsymbol{\sigma} + V(\mathbf{r})]\,\psi = \varepsilon\psi. \tag{1}$$

 $\sigma = (\sigma_x, \sigma_y)$ are the Pauli sigma matrices and v is the Fermi velocity. The Fermi energy ε is determined by the density of surface charge carriers and can in principle be tuned by doping. $V(\mathbf{r})$ is the disorder potential which we take to be Gaussian correlated

$$\langle V(\mathbf{r})V(\mathbf{r}')\rangle = K_0 \frac{(\hbar v)^2}{2\pi\xi^2} e^{-|\mathbf{r}-\mathbf{r}'|^2/2\xi^2}$$
(2)

with correlation length ξ . The exact form of the correlator is not important in obtaining our results. K_0 is the dimensionless measure of the disorder strength. We take 0 < x < L to be the coordinate along the wire and 0 < y < W as the circumferential coordinate. The magnetic flux ϕ is absorbed into the boundary condition

$$\psi(x, y + W) = \psi(x, y)e^{i(2\pi\phi/\phi_0 + \pi)}.$$
(3)

The extra factor of π is the curvature-induced Berry phase. Despite the large g factor the Zeeman coupling of the magnetic field and the spin is not expected to be of relevance. Since the field is parallel to the surface this

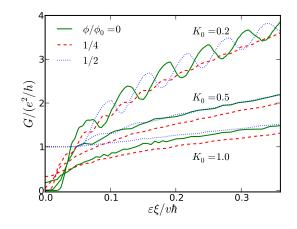


Figure 2: Conductance versus Fermi energy for three different disorder strengths K_0 and for three representative values of magnetic flux. Here $W = 100\xi$ and $L = 200\xi$. At low disorder (K=0.2), whether the conductance at $\phi = 0$ or $\phi = \phi_0/2$ is larger is highly sensitive to the location of the Fermi level.

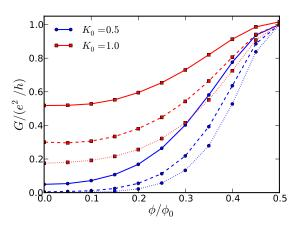


Figure 3: Conductance at the Dirac point $\varepsilon = 0$ as a function of magnetic flux with $W = 100\xi$, $L/\xi = 100$ (solid lines), 150 (dashed lines) and 200 (dotted lines), and two values for the disorder strength.

simply shifts the band structure in Fig. 1, unlike a normal Zeeman field, which opens up a gap. We therefore ignore Zeeman coupling in this work

The scattering matrix is obtained using the transfer matrix method of Ref. 15, which in turn gives the conductance G through the Landauer formula. The total transfer matrix \mathcal{T} relates the wave function on the left (x = 0) to the wave function on the right (x = L) and is obtained as a product of N transfer matrices $\delta \mathcal{T}_j$ that propagate the wave function from x = (j - 1)L/N to x = jL/N with $j = 1, \ldots, N$. The $\delta \mathcal{T}_j$ are obtained by solving the Dirac equation (1). The dimension of $\delta \mathcal{T}_j$ is determined by the number 2M + 1 of transverse modes $q_n = 2\pi (n + \phi/\phi_0 + 1/2)/W, n = -M, M + 1, \ldots, M$ included in the calculation. We take N and M large enough that the conductance no longer depends on them. For explicit expressions for the matrices $\delta \mathcal{T}_j$ and further details we refer to Ref. 15. We average over $\sim 10^3$ disorder realizations.

The model (1) has been studied extensively in the limit of large aspect ratio $W/L \gg 1$, in the context of graphene in the presence of valley-preserving scalar disorder (for a recent review see Ref. 16). In this limit the conductance is independent of boundary condition, and therefore of flux, and is topologically protected from Anderson localization, growing logarithmically with system size indicative of weak antilocalization [15, 17]. The opposite limit of very small aspect ratio $W/L \ll 1$ describes carbon nanotubes if in addition W is very small (smaller than the mean free path). Carbon nanotubes are fundamentally different than TI wires in that the Berry phase is absent. Also, due to their small diameter it is challenging to thread through them a flux of the order of or larger than a flux quantum. For a review of related theoretical and experimental work see Ref. 18. Here we study the intermediate regime of aspect ratio $W/L \sim 1$, which is the regime relevant to the experiment of Ref. 6. In this regime the conductance does depend on the flux and this dependence in the presence of disorder has to our knowledge not been studied systematically before.

We now present and interpret the results of our numerical simulation. In Fig. 2 we plot the density dependence of the conductance for a few different disorder strengths and a few values for the magnetic flux. Three qualitatively different regimes are observed: (i) The small doping regime close to the Dirac point, and large doping regime with (ii) weak disorder (small K_0) and (iii) large disorder (large K_0).

In the small doping regime, the conductance is generally small compared to the conductance quantum e^2/h , and the physics in this regime is thus dominated by the possibility of a perfectly transmitted mode. In Fig. 3 we show the flux dependence of the conductance for a fixed diameter and a few wire lengths. Because of the Berry phase the conductance peaks at $\phi = \phi_0/2$ with conductance of about e^2/h . For other values of flux the conductance is exponentially suppressed (with aspect ratio) and goes to zero in the limit of $W/L \rightarrow 0$. Interestingly, the conductance increases with increasing disorder strength for a fixed system size, at the same time going to zero with increasing system size.

For weak disorder, away from the Dirac point, the magnetoconductance generically oscillates with a period of ϕ_0 with an amplitude that depends on ε . The maximum conductance is either at $\phi = 0$ or at $\phi = \phi_0/2$ depending on the amount of doping. (Without doping, the maximum is at $\phi = \phi_0/2$, as discussed in the introduction.) In the inset to Fig. 4 we plot the amplitudes $\delta G_{1/2}$ and δG_1 of the $\phi_0/2$ and ϕ_0 -periodic oscillations of the magnetoconductance,

$$\delta G_{\frac{1}{2}} = \frac{G(\phi = \phi_0/2) + G(\phi = 0) - 2G(\phi = \phi_0/4)}{2},$$
(4a)

$$\delta G_1 = G(\phi = 0) - G(\phi = \phi/2),$$
 (4b)

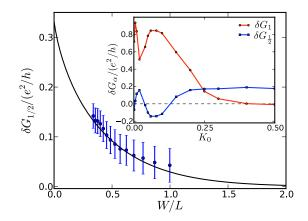


Figure 4: Main panel: Comparison of the analytical expression (6) for the weak antilocalization correction as a function of aspect ratio, with numerical results. The numerical data are obtained for a fixed $W = 40\xi$, $K_0 = 1$ and $\varepsilon \xi / v\hbar = 3$. Inset: The conductance amplitudes $\delta G_{1/2}$ and δG_1 of Eq. (4) as a function of disorder strength K_0 at $\varepsilon \xi / v\hbar = 0.308$ and for $L = 2W = 200\xi$. The structures at small K_0 can be understood as Fabry-Perot resonances. As disorder increases, the half-flux oscillations dominate the one-flux oscillations.

as a function of disorder strength for $\epsilon = 0.308\hbar v/\xi$ as an example of a doping level where the conductance has a maximum at $\phi = 0$ (as in the experiment [6]). δG_{α} is a measure of the strength of the $\alpha\phi_0$ period in the magnetoconductance.

For very small values of K_0 the conductance can have sharp Fabry-Perot resonances that leads to the complicated nonmonotonic behavior seen in Fig. 4. The resonances are very sensitive to disorder and disappear already at relatively small values of K_0 [19]. With increasing disorder strength the nonmonotonic dependence on the density is smoothed out and $G(\phi = \phi_0/2)$ becomes equal to $G(\phi = 0)$ and the half-flux quantum period starts to dominate over the one-flux quantum period. Away from these values of the flux, time-reversal symmetry is broken and the weak antilocalization correction to the conductance gives a $\phi_0/2$ period of the magnetoconductance.

We can estimate the disorder strength at which the crossover between the ϕ_0 and $\phi_0/2$ period happens with the following argument. The elastic linewidth broadening is given by [20]

$$\frac{\hbar}{\tau} = \int \frac{d\mathbf{q}d\mathbf{r}}{4\pi} (1 - \cos^2\theta_{\mathbf{q}}) \delta(k_F - q) \langle V(0)V(\mathbf{r}) \rangle e^{i\mathbf{q}\cdot\mathbf{r}} \quad (5)$$
$$= \frac{\hbar v}{\xi} \frac{2K_0 I_1[(k_F\xi)^2]}{k_F\xi \exp[(k_F\xi)^2]}$$

with $k_F = \varepsilon/(\hbar v)$. When this broadening is of the order of the mean level spacing $2\hbar v \pi/W$, the oscillations in the density of states that cause the one-flux quantum period are washed out. For the parameters in Fig. 4 this gives a crossover value $K_c \approx 0.2$ in reasonable agreement with the data shown in Fig. 4. In the limit of short and wide wire the conductance is independent of the flux, and $\delta G_{1/2}$ goes to zero. Intuitively this is because the particles leave the wire before they have time to go around the circumference of the wire. Adapting the calculation of the weak antilocalization correction [21] to the boundary conditions appropriate to the cylinder geometry one finds

$$\delta G = \frac{W}{L} \frac{e^2}{h} \delta \sigma, \qquad (6)$$

with

$$\delta\sigma = \frac{1}{\pi}\log\frac{L}{\xi} + \frac{1}{\pi}\sum_{n=1}^{\infty}\cos\frac{4\pi n\phi}{\phi_0}\log(1 - e^{-\pi nW/L}), \quad (7)$$

up to an L- and ϕ -independent constant. In Fig. 4 we compare the analytical expression (6) to the numerical calculation with good agreement.

With a good understanding of the different transport regimes we are now in a position to discuss the findings of the experiment of Peng *et al.* [6] in the context of our results. A magnetoconductance with a period of ϕ_0 and a maximum at zero flux is realized in our model at doping large enough that the conductance is larger than e^2/h and in the presence of weak disorder such that Fabry-Perot resonances are washed out but the dynamics are not yet fully diffusive. It is reasonable to expect the samples to be doped as there is no reason for the Fermi energy to coincide with the Dirac point. In fact, special measures are required to get them to coincide [22].

Whether the condition of weak disorder is realized is harder to judge, as very few transport experiments are available. It is, however, clear how one would go about checking experimentally whether this scenario is actually realized. By varying the chemical potential of the surface states the maximum of conductance should shift back and forth between $\phi = 0$ and $\phi = \pi$ with an amplitude that, depending on parameters, is likely to be largest (close to e^2/h) at the Dirac point (cf. Fig. 2). Alternatively, one can change the period of the conductance oscillations from ϕ_0 to $\phi_0/2$ by increasing the surface disorder (cf. Fig. 4). We expect both methods to be practicable with current experimental techniques.

In summary, we have calculated the flux dependence of the conductance of disordered topological quantum wires in the presence of quantum flux parallel to the wire, modeling the surface states with a continuous Dirac Hamiltonian. The conductance is found to have the expected $\phi_0/2$ period due to weak antilocalization away from the Dirac point and with strong enough disorder such that the electron motion is diffusive. A period of ϕ_0 is obtained either at the Dirac point at any disorder strength, or away from the Dirac point with weak disorder. While in the former case the conductance always has a maximum at $\phi = \phi_0/2$, in the latter case the maximum can be reached at either $\phi = 0$ or $\phi = \phi_0/2$ depending on the doping level. We hope that these results will aid further transport experiments on the remarkable surface state of topological insulators.

The protection of a mode at $\phi_0/2$ is studied using a fully 3D simulation in a concurrent work [23]. We acknowledge conversations with J. Cayssol, D. Carpentier, E. Orignac, and A. Vishwanath. This research was supported by the U.S. Department of Energy under Contract No. DE-AC02-05CH11231 (JHB and JEM) and the Alexander von Humboldt Foundation (PWB).

- For reviews, see J. E. Moore, Nature **464**, 194 (2010);
 M. Z. Hasan and C. L. Kane, arXiv:1002.3895v1.
- [2] Y. Xia, et al., Nature Phys. 5, 398 (2009).
- [3] H. Zhang, C.-X. Liu, X.-L. Qi, X. Dai, Z. Fang, and S.-C. Zhang, Nature Phys. 5, 438 (2009).
- [4] A. A. Taskin and Y. Ando, Phys. Rev. B 80, 085303 (2009).
- [5] J. G. Checkelsky, Y. S. Hor, M.-H. Liu, D.-X. Qu, R. J. Cava, and N. P. Ong, Phys. Rev. Lett. **103**, 246601 (2009).
- [6] H. Peng, K. Lai, D. Kong, S. Meister, Y. Chen, X.-L. Qi, S.-C. Zhang, Z.-X. Shen, and Y. Cui, Nature Mater. 9, 225 (2010).
- [7] J. G. Checkelsky, Y. S. Hor, R. J. Cava, and N. P. Ong, arXiv:1003.3883v1.
- [8] J. G. Analytis, R. D. McDonald, S. C. Riggs, J.-H. Chu, G. S. Boebinger, and I. R. Fisher, arXiv:1003.1713v1.
- [9] A. G. Aronov and Y. V. Sharvin, Rev. Mod. Phys. 59, 755 (1987).
- [10] T. Ando and H. Suzuura, J. Phys. Soc. Jpn. 71, 2753 (2002).
- [11] Y. Ran, A. Vishwanath, and D.-H. Lee, Phys. Rev. Lett. 101, 086801 (2008).
- [12] G. Rosenberg, H.-M. Guo, and M. Franz, Phys. Rev. B 82, 041104(R) (2010).
- [13] P. M. Ostrovsky, I. V. Gornyi, and A. D. Mirlin, Phys. Rev. Lett. **105**, 036803 (2010).
- [14] Y. Zhang, Y. Ran, and A. Vishwanath, Phys. Rev. B 79, 245331 (2009).
- [15] J. H. Bardarson, J. Tworzydło, P. W. Brouwer, and C. W. J. Beenakker, Phys. Rev. Lett. 99, 106801 (2007).
- [16] S. Das Sarma, S. Adam, E. H. Hwang, and E. Rossi, arXiv:1003.4731v1.
- [17] K. Nomura, M. Koshino, and S. Ryu, Phys. Rev. Lett. 99, 146806 (2007).
- [18] J.-C. Charlier, X. Blase, and S. Roche, Rev. Mod. Phys. 79, 677 (2007).
- [19] E. Rossi, J. H. Bardarson, P. W. Brouwer, and S. Das Sarma, Phys. Rev. B 81, 121408(R) (2010).
- [20] S. Adam, P. W. Brouwer, and S. Das Sarma, Phys. Rev. B 79, 201404(R) (2009).
- [21] P. A. Lee and T. V. Ramakrishnan, Rev. Mod. Phys. 57, 287 (1985).
- [22] D. Hsieh et al., Nature 460, 1101 (2009).
- [23] Y. Zhang and A. Vishwanath, arXiv:1005.3542v1.