EXOTIME: searching for planets around pulsating subdwarf B stars

Sonja Schuh^{1,2} • Roberto Silvotti^{3,4} • Ronny Lutz^{2,5} • Björn Loeptien² • Elizabeth M. Green⁶ • Roy H. Østensen⁷ • Silvio Leccia⁴ • Seung-Lee Kim⁸ • Gilles Fontaine⁹ • Stéphane Charpinet¹⁰ • Myriam Francœur⁹ • Suzanna Randall¹¹ • Cristina Rodríguez-López^{10,12} • Valerie van Grootel¹⁰ • Andrew P. Odell¹³ • Margit Paparó¹⁴ • Zsófia Bognár¹⁴ • Péter Pápics^{7,15} • Thorsten Nagel¹ • Benjamin Beeck² • Markus Hundertmark² • Thorsten Stahn⁵ • Stefan Dreizler² • Frederic V. Hessman² • Massimo Dall'Ora⁴ • Dario Mancini⁴ • Fausto Cortecchia⁴ • Serena Benatti¹⁶ • Riccardo Claudi¹⁷ • Rimvydas Janulis¹⁸ • Springer-Verlag 2010 ¹Institut für Astronomie und Astrophysik, Kepler Center for As-Sonja Schuh tro and Particle Physics, Eberhard-Karls-Universität, Sand 1, Roberto Silvotti 72076 Tübingen, Germany Ronny Lutz ²Georg-August-Universität Göttingen, Institut für Astrophysik, Björn Loeptien Friedrich-Hund-Platz 1, 37077 Göttingen, Germany Elizabeth M. Green ³Istituto Nazionale di Astrofisica (INAF), Osservatorio Astronomico di Torino, Strada Osservatorio 20, 10025, Pino Torinese, Roy H. Østensen Italy Silvio Leccia ⁴Istituto Nazionale di Astrofisica (INAF), Osservatorio Astro-Seung-Lee Kim nomico di Capodimonte, via Moiariello 16, 80131 Napoli, Italy Gilles Fontaine ⁵Max-Planck-Institut für Sonnensystemforschung, Max-Planck-Stéphane Charpinet Strae 2, 37191 Katlenburg-Lindau, Germany Myriam Francœur ⁶Steward Observatory, University of Arizona, 933 North Cherry Avenue, Tucson, AZ 85721, USA Suzanna Randall ⁷Instituut voor Sterrenkunde, K. U. Leuven, Celestijnenlaan Cristina Rodríguez-López 200D, 3001 Leuven, Belgium Valerie van Grootel ⁸Korea Astronomy and Space Science Institute, Daejeon 305-348, Andrew P. Odell Korea Margit Paparó ⁹Département de Physique, Université de Montréal, C.P. 6128 Succ. Centre-Ville, Montréal, H3C 3J7, Canada Zsófia Bognár ¹⁰Laboratoire d'Astrophysique de Toulouse-Tarbes, Université Péter Pápics de Toulouse, CNRS, 14 Avenue Édouard Belin, 31400 Toulouse, Thorsten Nagel France Benjamin Beeck ¹¹ESO, Karl-Schwarzschild-Str. 2, 85748 Garching bei München, Markus Hundertmark Germany $^{12}\mbox{Departamento}$ de Física Aplicada, Universidade de Vigo, Vigo Thorsten Stahn 36310, Spain Stefan Dreizler ¹³Northern Arizona University, Flagstaff, AZ 86011, USA Frederic V. Hessman ¹⁴Konkolv Observatory of the Hungarian Academy of Sciences, Massimo Dall'Ora P.O. Box 67., H-1525 Budapest XII, Hungary Dario Mancini ¹⁵Eötvös Loránd University Faculty of Science, Pázmány Péter Fausto Cortecchia sétány 1/A, H-1117 Budapest, Hungary Serena Benatti ¹⁶CISAS, Università degli studi di Padova, via Venezia 15, 35131 Padova, Italy Riccardo Claudi ¹⁷Istituto Nazionale di Astrofisica (INAF), Osservatorio Astro-Rimvydas Janulis nomico di Padova, vicolo Osservatorio 5, 35122 Padova, Italy ¹⁸Institute of Theoretical Physics and Astronomy, Vilnius Uni-

versity, 12 A. Gostauto Street, 01108 Vilnius, Lithuania

Abstract In 2007, a companion with planetary mass was found around the pulsating subdwarf B star V391 Pegasi with the timing method, indicating that a previously undiscovered population of substellar companions to apparently single subdwarf B stars might exist. Following this serendipitous discovery, the EXOTIME¹ monitoring program has been set up to follow the pulsations of a number of selected rapidly pulsating subdwarf B stars on time-scales of several years with two immediate observational goals:

1) determine \dot{P} of the pulsational periods P

2) search for signatures of substellar companions in O-C residuals due to periodic light travel time variations, which would be tracking the central star's companion-induced wobble around the center of mass.

These sets of data should therefore at the same time: on the one hand be useful to provide extra constraints for classical asteroseismological exercises from the \dot{P} (comparison with "local" evolutionary models), and on the other hand allow to investigate the preceding evolution of a target in terms of possible "binary" evolution by extending the otherwise unsuccessful search for companions to potentially very low masses.

While timing pulsations may be an observationally expensive method to search for companions, it samples a different range of orbital parameters, inaccessible through orbital photometric effects or the radial velocity method: the latter favours massive close-in companions, whereas the timing method becomes increasingly more sensitive towards wider separations.

In this paper we report on the status of the ongoing observations and coherence analysis for two of the currently five targets, revealing very well-behaved pulsational characteristics in HS 0444+0458, while showing HS 0702+6043 to be more complex than previously thought.

Keywords Stars: subdwarfs, oscillations, evolution, planetary systems, individual: HS 2201+2610, HS 0702+6043, HS 0444+0458.

Note: This paper contains the content of three contributions originally presented as

- Status report on the EXOTIME program
- EXOTIME photometric monitoring of HS 0444+0458
- EXOTIME photometric monitoring of HS 0702+6043.

1 Introduction

While \dot{P} measurements exist for a number of pulsating white dwarfs (e.g. Kepler *et al.* 1991, 2000, 2005; Costa, Kepler, and Winget 1999; Costa and Kepler 2008; Mullally *et al.* 2008), similar measurements have only been published for one pulsating subdwarf B star so far, V391 Pegasi (hereafter HS 2201+2610).

HS 2201+2610 was first discovered to be a rapidly pulsating subdwarf B star by Østensen *et al.* (2001a). Silvotti *et al.* (2002, 2007) were able to derive \dot{P} values for the two strongest pulsation modes, and found an additional pattern in the O–C diagrams that revealed the presence of a giant planet in a 3.2 year orbit. Additional slow pulsations were subsequently reported by Lutz *et al.* (2009b).

From theoretical considerations, both the rapid pmode as well as the slow g-mode oscillations should be very stable in the pulsating subdwarf B stars (stable in phase, i.e. coherent over time scales of many years, as well as stable in amplitude) due to the identical underlying driving: a κ mechanism acting on the Z bump. Time dependency of phases and amplitudes can however be introduced through nonlinear effects; the resulting mode coupling then starts to invalidate the initial simple assumption. It is therefore crucial to identify target stars that show a stable behaviour.

Under the right conditions, this provides the possibility to obtain meaningful results from long-term photometric monitoring of rapidly pulsating sdB stars: It allows to search for slow changes in pulsation periods due to evolutionary effects, testing the time scales in sdB evolutionary models, and may be used as an additional constraint for sdB asteroseismological models. It also allows to use the star as a clock that provides a regular timing signal, which can be exploited to search for small periodic deviations from the mean pulsation maxima arrival times. Such periodic deviations can be caused by a varying light travel time and may hence indicate a wobble of the pulsating subdwarf B star's location due to one or more low-mass companions, as is the case for HS 2201+2610. This timing method is sensitive to planetary masses and large period ranges not easily accessible with other methods.

Given the observational efforts required, the detection rate of low-mass companions in wide orbits is surprisingly high so far. Besides timing of pulsations (Silvotti *et al.* 2007), timing of the sharp eclipses in HW Vir type systems has been used to detect tertiary bodies (Lee *et al.* 2009; Qian *et al.* 2009). Furthermore, Geier *et al.* (2009) have even successfully employed the radial velocity method to detect a close substellar companion to HD 149382.

¹http://www.na.astro.it/~silvotti/exotime/

Table 1 Overview of EXOTIME targets										
target	coordinates	(equinox 2000.)	$m_{\rm B}$	status						
HS2201 + 2610	22:04:12.0	+26:25:07	14.3	collecting data	planet candidate published, $\sin i$ unknown					
${ m HS0702}{+}6043$	$07{:}07{:}09.8$	+60:38:50	14.7	collecting data	see 3.1 and 4					
${ m HS}0444{+}0458$	04:47:18.6	+05:03:35	15.2	collecting data	see 3.2					
$EC09582{-}1137$	10:00:41.8	-11:51:35	15.0	collecting data						
$PG1325{+}101$	13:27:48.6	+09:54:52	13.8	collecting data						

Table 1 Overview of EXOTIME targets

As it has been suggested that the influence of substellar companions or large planetary companions may be decisive for the evolution of subdwarf B stars (see Discussion in section 6), the EXOTIME program has been set up to find more such objects. We discuss the target selection in section 2. However, as amplitude variations have repeatedly been reported in sdB pulsators (e.g. Kilkenny 2010), it is crucial to carefully check the stability of the targets first of all. This contribution mainly discusses the current status of these investigations for two of our objects, HS 0444+0458 and HS 0702+6043 (section 3).

HS 0444+0458 was first discovered to pulsate by Østensen *et al.* (2001b), and has been further characterised by Reed *et al.* (2007). Rapid oscillations were discovered in HS 0702+6043 by Dreizler *et al.* (2002), simultaneous slow oscillations were reported by Schuh *et al.* (2006). The on-going EXOTIME observations for HS 0702+6043 have also previously been summarised by Lutz *et al.* (2008b, 2009a).

2 Observational Data

2.1 Target selection

Similar to the criteria applied when first selecting HS 2201+2610 for long-term monitoring, we considered two sets of characteristics to choose further targets. The first set concerns the pulsations: frequencies, amplitudes and phases are obviously required to be stable over long periods of time. Although there are early indicators if these criteria are not fulfilled, it should be clear these properties can only be truly verified, in particular for the phases, from long-term monitoring data in hindsight (see Section 3).

Using target properties partly taken from Reed *et al.* (2007), we selected candidates with few but preferably more than one or two frequencies, in order to be able to fully resolve the frequency spectrum during short individual runs while also retaining the possibility to obtain an independent O-C measurement from each individual frequency. For the amplitudes we leaned towards medium values, avoiding, where possible, very

small amplitudes which would have S/N issues, as well as very large ones where one might have to start worrying about non-linearity effects.

We also used Reed et al.'s listing to consider the amplitude stability criterion given by Christensen-Dalsgaard, Kjeldsen, and Mattei (2001),which for oscillations similar to solar-like ones identifies the stochastically excited pulsations. While this quantitative distinction for the underlying type of driving has, not surprisingly at all, been previously shown inadequate for the *opacity-driven* subdwarf B pulsators. we still found it helpful to restrict our list of objects to those with $\sigma(A)/\langle A \rangle < 0.5$. We took this as a purely observational value that overall should favour the more stable pulsators.

The second set of selection criteria was concerned with more practical questions, looking for the brighter ones of the available candidates and including preferentially northern hemisphere targets. Compromising between all of these considerations, we selected the objects in Table 1 as the initial list of targets to be observed.

2.2 Observations

Due to not only the different magnitudes and pulsation amplitudes as well as the spatial distribution of the targets, but also due to the long-term nature of the project and the changing availability of telescopes, the observations in the data bases for our target objects come from a variety of sites, instruments, and observers. The bulk of observations for HS 2201+2610 have been published with extensive observing logs by Silvotti *et al.* (2002, 2007). Further data is still being collected and analysed in order to confirm the future evolution in the O–C diagram as predicted from the known orbital motion, as well as to search for possible further companions at different orbital periods.

The two other targets with the best coverage so far (after HS 2201+2610) are HS 0702+6043 and HS 0444+0458. For these two targets, the full observing logs up to date are provided in Table 4 (HS 0444+0458) and Table 5 (HS 0702+6043), respectively. The observations available for these two targets come from telescopes ranging from 0.5 m to 3.6 m in aperture, and



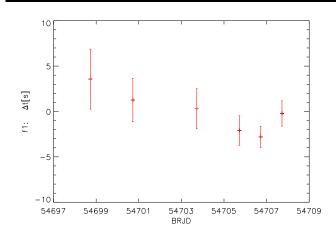


Fig. 1 TNG data on HS 0444+0458: O–C diagram for fl $\,$

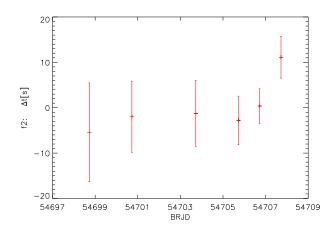


Fig. 2 TNG data on HS0444+0458: O–C diagram for f2

were all obtained with CCD detectors, almost all of the time through B filters, and with exposure times between 5s and 40 s.

We note that the observations for HS 0702+6043 comprise a very large and very high-quality data set obtained by Green *et al.* in 2007/2008 ("Mt. Bigelow data set") primarily for asteroseismological purposes, which is presented in detail by Francœur *et al.* (2010) elsewhere in this issue. We include and examine it here exclusively under the aspect of long-term changes.

Table 2 The two main frequencies in $HS\,0444+0458$ asobtained from the full 2008-2009 data set

ID	Frequency $[\mu Hz]$	Period [s]	$\operatorname{amplitude}\left[\operatorname{mmi}\right]$
f1	7311.7522 ± 0.0008	136.76612 ± 0.00016	$7.9{\pm}0.3$
f2	$5902.527 \ \pm 0.003$	169.4190 ± 0.0008	$2.4{\pm}0.3$

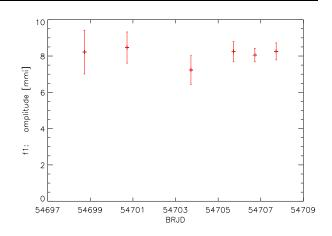


Fig. 3 TNG data on HS 0444+0458: amplitude variation for fl $\,$

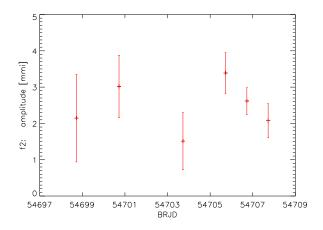


Fig. 4 TNG data on HS 0444+0458: amplitude variation for f2 $\,$

2.3 Data reduction

Light curves were extracted from (bias-, dark- and flatfield-corrected) CCD frames with aperture photometry packages, usually directly by the observers. Relative light curves were obtained using a prescribed set of reference stars for each target. We then applied an extinction correction to the relative light curves using loworder polynomials. The timestamps of observations are given at mid-exposure, and were barycentrically corrected as well as corrected for leap seconds. The BJD is stripped of the leading 24 and therefore appears as

Table 3 The two main frequencies in HS 0702+6043 as obtained from the 2005 Calar Alto data set

ID	Frequency $[\mu Hz]$	Period [s]	$\operatorname{amplitude}\left[\mathrm{mmi}\right]$
f1	$2753.9618 {\pm} 0.0047$	$363.1132 {\pm} 0.006$	27.2 ± 0.2
f2	2606.0110 ± 0.0241	$383.7282 {\pm} 0.0035$	5.3 ± 0.2

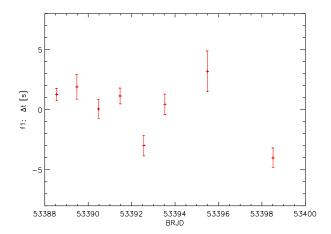


Fig. 5 8 nights of Calar Alto data on HS 0702+6043: O–C diagram for fl

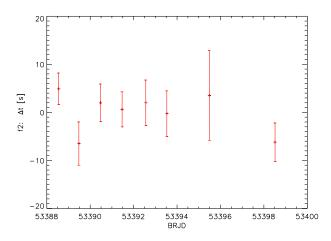


Fig. 6 8 nights of Calar Alto data on HS 0702+6043: O–C diagram for f2

"Reduced" Julian Date in the figures (BRJD). The normalised relative intensities were given weights $1/\sigma_{\rm res}^2$ according to the local residual intensity scatter. The subsequent analysis of the weighted light curves was done using Period04 by Lenz and Breger (2005). The errors for any frequencies, amplitudes, phases derived for various subsets of the data were calculated according to the prescription by Montgomery and O'Donoghue (1999).

3 Coherence

3.1 Photometric monitoring of HS0444+0458

We use the six-night data set from TNG in August 2008, which is the longest individual observing run and the one with the highest S/N available for HS 0444+0458,

30 29 E 28 F f1: amplitude [mmi] 27 26 25 24 53388 53390 53392 53394 53396 53398 53400 BRJD

Fig. 7 8 nights of Calar Alto data on HS 0702+6043: amplitude variation for f1 $\,$

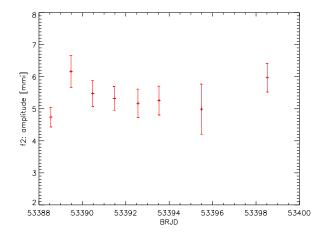


Fig. 8 8 nights of Calar Alto data on HS 0702+6043: amplitude variation for f2 $\,$

in order to examine the short-term stability of the two main pulsations in this star.

The frequencies used in this exercise were derived from the full data set, the values are as listed in Table 2. Keeping these frequencies fixed, we re-derived the best mean amplitude for the overall TNG data set, as well as the mean phase. Keeping both the frequencies and the amplitude fixed, we then turned to the individual nights to re-determine the phasings. The differences between the mean phase and the nightly phasings were converted into time lags, and the errors propagated from the error of the mean phase and the errors of the nightly phasings. The results for the frequencies f1 and f2 are shown in Fig. 1 and Fig. 2.

There are no serious discontinuities in the phases of the pulsations that would have to be attributed to instabilities in the pulsational behaviour of HS 0444+0458; all deviations are consistent with the uncertainties ex-



6

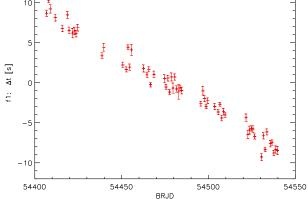


Fig. 9 60 nights of Mt Bigelow data on HS 0702+6043: O–C diagram for fl

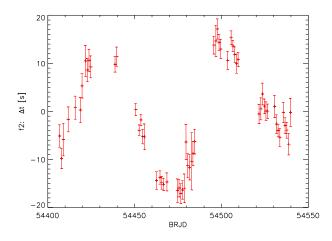


Fig. 10 60 nights of Mt Bigelow data on HS 0702+6043: O–C diagram for f2

pected from the measurement uncertainties alone (short individual runs equal relatively large uncertainties in the phasing compared to phasings derived from an ensemble of several nights, as used for the construction of long-term O-C diagrams).

The reasonably flat O-C diagrams therefore show that HS 0444+0458's pulsations are coherent on this time scale. Extrapolating this result at the given overall frequency precision, the cycle count remains reliable during the 2-3 month gaps in between the data sets obtained for HS 0444+0458.

Similarly, Fig. 3 and Fig. 4 show the degree of variation in the amplitudes for f1 and f2 from night to night during the TNG run.

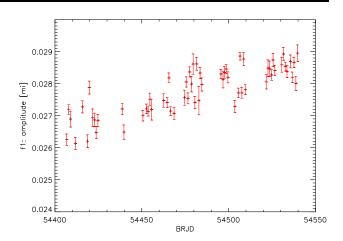


Fig. 11 60 nights of Mt Bigelow data on HS 0702+6043: amplitude variation for f1

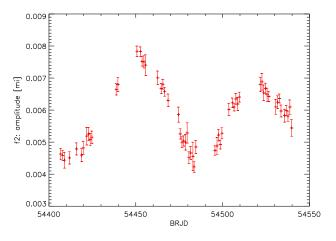


Fig. 12 60 nights of Mt Bigelow data on HS 0702+6043: amplitude variation for f2 $\,$

3.2 Photometric monitoring of HS 0702+6043

The coherence and amplitude stability in HS 0702+6043 were tested in two independent different data sets.

The first data set consists of eight nights of data obtained at Calar Alto in 2005. The two main rapid pulsations were recovered at the values given in Table 3 (compare also Lutz *et al.* 2008a). They were used in the same way as in the previous section to construct O-C diagrams (Fig. 5 and Fig. 6) as well as to investigate the amplitude stability (Fig. 7 and Fig. 8) for f1 and f2 in HS 0702+6043.

Despite the longer data set and higher S/N (due to both a brighter target and higher pulsation amplitudes) and hence smaller error bars, the phases in $HS\,0702+6043$ appear more scattered than in $HS\,0444+0458$, and the amplitude in particular for the main frequency f1 significantly less stable.

The second data set comprises the core 60 nights of the Mt. Bigelow run (see Francœur *et al.* 2010 for the frequency analysis). The most immediate and notable result from this data set is that HS 0702+6043 shows a lot more frequencies both in the p- as well as in the g-mode domain than previously published.

We treated the data independently as above to obtain near-continuous O–C diagrams spanning more than 100 days for f1 and f2 (Fig. 9 and Fig. 10) as well as diagrams of the evolution of the corresponding pulsation amplitudes (Fig. 11 and Fig. 12) during this time. The results for the amplitude variation confirm those obtained by Francœur *et al.* (2010).

All of these figures reveal a rather complex behaviour that needs to be discussed in detail. The O-C diagram for f1 shows a significant trend which looks more or less linear (which is also seen in the associated amplitude). Normally this would be a telltale sign for a mean frequency chosen at a slightly wrong value, which can be corrected to subsequently get rid of the trend. However, all attempts to "improve" the frequency have so far proven unsuccessful to eliminate this trend (a result consistent with the mean solution for the full 2004-2009 data), so it must represent a higher-order effect.

The O-C diagram for f2 shows an even more complex behaviour, with roughly oscillatory shape (with a very similar evolution in the amplitude), indicative of beating. With less than two full "beating cycles" covered even by this very extensive data set, however, the hypothetical multiplet structure potentially generating this beating still cannot be adequately resolved.

It is worth noting that the O-C diagrams and amplitude variation results do not change when increasingly more frequencies are included simultaneously in the analysis (up to 18 frequencies tested); this does not include, however, hypothetical additional very close frequencies within the frequency resolution of frequencies already considered.

It would therefore be tempting to claim that this data set reveals first indications for what the EXOTIME program is, after all, looking for: drifts or even periodic residuals in the O–C diagrams that can only be explained by the influence of substellar companions. However, at most one of the trends in the O–C diagrams could be attributed to one or more unseen companion, as the light travel time would have to change in exactly the same way and with exactly the same amplitude for all pulsations, independently of their other properties. Such a similarity in the patterns of the O–C diagrams for different pulsations has however not been uncovered in this analysis so far, and all remaining irregularities would *still* have to be explained differently. In the meantime, it remains unclear if external effects (including unresolved close frequencies) causes these features or if the pulsations truly drift very slowly in amplitude, phase or period.

Finally, the fact that the O–C diagrams for the much shorter Calar Alto data alone does not look so bad (although not as good as that for HS 0444+0458) by itself, while the O–C diagrams for the much longer *continu*ous Mt. Bigelow data set proves the star's pulsations to be much more complicated, reminds us that all conclusions derived from shorter runs should be interpreted with a fair amount of caution.

3.3 Follow-up observations of HS 2201+2610

The O-C diagrams, as well as pulsational amplitudes, derived for HS 2201+2610 have been published elsewhere. An extension of the diagrams for f1 and f2 of this star is work in progress, with significant amounts of new data available by now. In addition to the continuing long-term photometric monitoring data in one filter, multi-colour data and time-resolved spectra have been obtained. Schuh *et al.* (2009) sketch an idea of how to combine such observations to get an estimate of the orbital inclination *i* for the companion, which would allow to transform the current $m_2 \sin i$ measurement into a true mass m_2 . We note that efforts in this direction have however only indicated so far that a) HS 2201+2610 is probably a slow rotator and that it b) has very small pulsational radial velocity amplitudes.

4 Long-term O–C diagrams

While the long-term O-C diagrams for HS 2201+2610 are available elsewhere, their construction for HS 0702+6043 is work in progress, and is currently still hampered by the difficulties detailed in section 3.2.

We therefore focus on presenting the preliminary O–C diagrams for HS 0444+0458 here. The overall coverage (a total of 8 month of data) is much shorter here in comparison to HS 2201+2610 and HS 0702+6043, so that obviously no results for \dot{P} or even more complex residuals can be presented yet.

The very important preliminary result for this star, however, is that the O–C diagrams for both its frequencies f1 and f2 look fairly flat within the error bars over the full 8 month period, as can be seen in Fig. 13 and Fig. 14. This means that $HS\,0444+0458$ is very well suited as a EXOTIME target and definitely worth further follow-up.



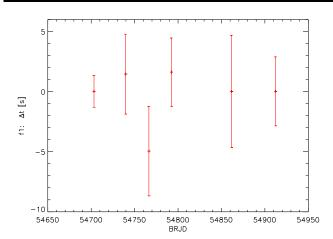


Fig. 13 All data on HS 0444+0458: O-C diagram for f1

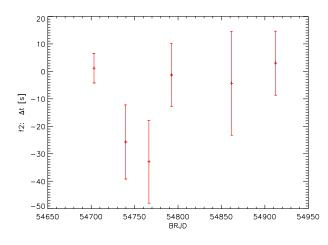


Fig. 14 All data on HS 0444+0458: O-C diagram for f2

5 Summary

The main result for HS 0444+0458 so far is that the O-C diagram for its main pulsation frequency f1 is very well-behaved. The O-C diagram for f2 is also approximately flat, but with much larger errors and hence less significance due to the lower S/N. We conclude that the degree of coherence of the pulsations in HS 0444+0458 confirms it as a good target for long-term monitoring. The next few years will show if this reveals a measurable \dot{P} for the star and/or the signature of an orbiting (planetary) companion.

For HS 0702+6043, previously thought to show a relatively simple spectrum in the p-mode domain, it turns out (Francœur *et al.* 2010, and the analysis in this work) that a significant amount of work must first be put into developing a very good understanding of the pulsational behaviour before these pulsations can be used as a tool to derive \dot{P} or even search for companions.

6 Discussion

The increasing number of detections of low-mass companions (Silvotti *et al.* 2007; Lee *et al.* 2009; Qian *et al.* 2009; Geier *et al.* 2009; Geier 2010) may indicate the existence of a previously undiscovered population of substellar and planetary bodies around subdwarf B stars. This has renewed interest in the question, initially raised by Soker (1998), whether planets might be relevant for the formation of subdwarf B stars.

To discuss the possible influence of a substellar companion on the primary star's evolution on the red giant branch, the above systems must be considered individually. In the case of HS 2201+2610 (Silvotti et al. 2007), for instance, the detected planet is too far out to have strongly influenced the envelope ejection process. On the other hand, when a star forms planets, it often forms full planetary systems with several members, so that a remaining detectable far-out planet may serve as a tracer of previously present closer-in planets, possibly destroyed during the RGB phase. In this sense, the detection of V391 Pegasi b could be interpreted as backing up the suggestion that planets can indeed enhance the mass loss on the RGB in such a way that the subsequent formation of a subdwarf B star is favoured (Soker 2010). The detection of HD 149382 b (Geier et al. 2009; Geier 2010) may constitute more direct evidence, with the actual object having undergone the common envelope phase still present today.

The situation is different for the tertiary bodies in the eclipsing close binary systems HW Vir and HS 0705+6700 (Lee *et al.* 2009; Qian *et al.* 2009). The "problem" of "missing" companions that would be needed to explain the formation of the primary subdwarf B star through one of the accepted binary evolution channels has never existed here, as suitable secondary bodies were already known.

The detections of low-mass objects around apparently single sdB stars are therefore the more relevant ones when it comes to the discussion whether such companions can be efficient in forming subdwarf B stars. In particular, the amount of angular moment transferred and hence the modification of the ejection efficiency during a common envelope phase are a matter of debate among theorists. In alternative scenarios, the existence of planets around subdwarf B stars is explained by formation processes leading to second generation planets.

The EXOTIME program has the potential to add to the empirical data available on which such a debate must ultimately be based.

Acknowledgements The authors thankfully acknowledge the contributions by J. Dittmann, A.G. Fay,

EXOTIME: searching for planets around pulsating subdwarf B stars

Table 4 Photometric data archive for HS0444+0458										
Year	Month	Day	L [h]	Ν	$\sigma_{ m res}$	Exp [s]	Site ^a	Inst.	Filter	Observer ^b
2008	Aug	19	0.5	107	0.0069	5	TNG $3.6m$	DOLORES	В	RS, SL
		21	1.0	237	0.0076	5	TNG $3.6m$	DOLORES	В	RS, SL
		24	0.7	173	0.0060	5	TNG $3.6m$	DOLORES	В	RS, SL
		26	1.0	224	0.0051	5	TNG $3.6m$	DOLORES	В	RS, SL
		27	2.1	357	0.0040	10	TNG $3.6m$	DOLORES	В	RS, SL
		28	1.7	230	0.0042	10	TNG $3.6m$	DOLORES	В	RS, SL
	Sep	29	2.2	171	0.0089	10	CA 2.2m	CAFOS	В	service (FH)
	Oct	24	2.8	300	0.0191	12	LOAO 1.0m	2k CCD	В	SLK
		26	4.9	588	0.0232	12	LOAO 1.0m	2k CCD	В	SLK
		29	1.2	163	0.0175	12	$LOAO \ 1.0m$	2k CCD	В	SLK
	Nov	21	3.2	263	0.0092	10	CA 2.2m	CAFOS	В	service (MA)
2009	Jan	29	2.6	275	0.0239	20	LOAO 1.0m	2k CCD	В	SLK
		31	4.7	497	0.0275	20	$LOAO \ 1.0m$	2k CCD	В	SLK
	Mar	20	1.0	94	0.0090	10	CA 2.2m	CAFOS	В	service (MA)
		21	1.3	135	0.0121	10	CA 2.2m	CAFOS	В	service (MA)
		22	1.2	124	0.0099	10	CA 2.2m	CAFOS	В	service (MA)
	Oct	16	1.3	195	0.0138	20	M/N 1.2m	1k CCD	В	RL
		18	1.6	242	0.0148	20	M/N 1.2m	1k CCD	В	RL
		22	2.1	235	0.0102	10	CA 2.2m	CAFOS	В	service (AA)
		23	2.9	330	0.0082	10	CA 2.2m	CAFOS	В	service (MA)
		24	2.2	244	0.0075	10	CA 2.2m	CAFOS	В	service (MA)
		25	1.7	104	0.0061	10	CA 2.2m	CAFOS	В	service (MA)
		26	3.4	387	0.0086	10	CA 2.2m	CAFOS	В	service (MA)

 Table 4
 Photometric data archive for HS0444+0458

 a CA: Calar Alto Observatory, LOAO: Mt. Lemmon Optical Astronomy Observatory, M/N: MONET/North Telescope, TNG: Telescopio Nazionale Galileo

^bFH: Felipe Hoyo, MA: Manuel Alises, RL: Ronny Lutz, RS: Roberto Silvotti, SLK: Seung-Lee Kim, SL: Silvio Leccia

J. Laird, C.M. Limbach, J. Portouw, M. Revelle, J.M. Sierchio, S.M. Story, C. Stratton, A. Strom, P. Wroblewski (all Steward Observatory), who helped obtain the Mt. Bigelow data set. S.S. acknowledges funding through the Eberhard-Karls-Universität Tübingen's Teaching Equality program, and also thanks the DAAD for allocating a travel grant to attend the Forth Meeting on Hot Subdwarfs and Related Objects where this paper was presented. The work of R.L. on this project is funded by a stipend from the IMPRS PhD program at MPS Katlenburg-Lindau. C.R.L. acknowledges an *Ángeles Alvariño* contract of the regional government *Xunta de Galicia*. Amongst others, the work in this paper is

- based on observations collected at the Centro Astronómico Hispano Alemán (CAHA) at Calar Alto, operated jointly by the Max-Planck Institut für Astronomie and the Instituto de Astrofísica de Andalucía (CSIC).
- based on observations made with the Italian Telescopio Nazionale Galileo (TNG) operated on the island of La Palma by the Fundacin Galileo Galilei of the INAF (Istituto Nazionale di Astrofisica) at the Spanish Observatorio del Roque de los Muchachos of the Instituto de Astrofisica de Canarias.

- based on data obtained with the MOnitoring NEtwork of Telescopes (MONET), funded by the 'Astronomie & Internet' program of the Alfried Krupp von Bohlen und Halbach Foundation, Essen, and operated by the Georg-August-Universität Göttingen, the McDonald Observatory of the University of Texas at Austin, and the South African Astronomical Observatory.

Year	Month	Day	L [h]	Ν	$\sigma_{ m res}$	$\operatorname{Exp}\left[\mathbf{s}\right]$	$\operatorname{Site}^{\mathrm{a}}$	Inst.	Filter	Observer ^b
1999	Dec	06	5.0	943	0.0103	10	CA 1.2m	CCD	-	SD, SS
		07	1.9	414	0.0141	8	CA 1.2m	CCD	-	SD, SS
		08	1.4	241	0.0085	10	CA 1.2m	CCD	-	SD, SS
2000	Oct	08	0.7	248	0.0027	10	NOT $2.56m$	ALFOSC	3W	RØ
2004	Feb	04	7.3	685	0.0233	30	Tue 0.8m	ST7	G	TN
		09	5.8	244	0.0016	60	StB 2.2m	2k CCD	F555W	EMG
		10	6.2	264	0.0014	60	StB 2.2m	2k CCD	F555W	EMG
2005	Jan	17-27	56.0	5981	0.0082	20, 30	CA 2.2m	CAFOS	В	SS, TS
2007	Dec	18	5.9	498	0.0442	40	Tue 0.8m	SBIG ST-L	В	TN
		19	6.7	557	0.0589	40	Tue 0.8m	SBIG ST-L	В	TN
		20	10.0	842	0.0994	40	Tue 0.8m	SBIG ST-L	В	TN
		21	9.3	760	0.1350	40	Tue 0.8m	SBIG ST-L	В	TN
			12.1	621	0.0200		Goe $0.5m$	SBIG ST-L	В	SS, RL, RK
2007	Nov									
÷	÷		424.0	31638	0.0027	50	MtB $1.55m$	MONT 4k	S 8612	EMG & coll.
2008	Mar									
2008	Feb	08	7.2	601	0.0124	40	Tue 0.8m	SBIG ST-L	В	TN
		09	7.1	590	0.0121	40	Tue 0.8m	SBIG ST-L	В	TN
			8.9	642	0.0381	35	Goe $0.5m$	SBIG ST-L	В	RL, BB
		10	5.8	488	0.0134	40	Tue 0.8m	SBIG ST-L	В	TN
			12.2	910	0.0324	35	Goe $0.5m$	SBIG ST-L	В	RL, MH
		11	4.5	338	0.0439	35	Goe $0.5m$	SBIG ST-L	В	RL, MH
		13	1.1	86	0.0749	35	Goe $0.5m$	SBIG ST-L	В	RL
		15	5.4	379	0.0552	35	Goe $0.5m$	SBIG ST-L	В	RL, SW
		29	3.7	360		20	Loi $1.5m$		В	service (ADB)
	Mar	01	5.7	451		25	Loi $1.5m$		В	service (ADB)
		03	5.1	429		25	Loi $1.5m$		В	service (ADB)
		05	0.6	47	0.0238	35	Goe $0.5m$	SBIG ST-L	В	RL, SS
		13	3.7	126	0.0069	30	Asi 1.8	Afosc	R	SB, RC
			2.3	248	0.0105	30	Kon 1.0m	PI VA 1300B	В	MP, PP
		15	4.6	597	0.0095	25	$Kon \ 1.0m$	PI VA 1300B	В	MP, PP
		18	3.7	348	0.0111	35	Kon 1.0m	PI VA $1300B$	В	MP, PP
		19	1.1	137	0.0088	25	$Kon \ 1.0m$	PI VA $1300B$	В	MP, PP
	May	11	3.0	204	0.0315	40	Goe $0.5m$	SBIG ST-L	В	SW
		12	1.2	160	0.0380	40	$Goe \ 0.5m$	SBIG ST-L	В	SW
		13	3.2	266	0.0254	40	Tue 0.8m	SBIG ST-L	В	AH
	Oct	15	1.3	113	0.0085	10	CA 2.2m	CAFOS	В	service (LM)
		16	0.8	65	0.0101	10	CA 2.2m	CAFOS	В	service (MA)
		17	0.5	48	0.0152	10	CA 2.2m	CAFOS	В	service (MA)
		18	1.6	143	0.0068	10	CA 2.2m	CAFOS	В	service (MA)
		25	2.6	285	0.0089	30	Kon 1.0m	PI VA 1300B	В	ZB
			4.4	518	0.0107	15	LOAO 1.0m	2k CCD	В	SLK
		28	2.9	326	0.0104	15	LOAO 1.0m	2k CCD	В	SLK
	NT	30	3.9	455	0.0104	15	LOAO 1.0m	2k CCD	B	SLK
	Nov	21	3.0	254 400	0.0048	10	CA 2.2m	CAFOS	B	service (MA)
	D	23 16	5.7	496	0.0064	10	CA 2.2m	CAFOS	B	service (MA)
	Dec	16 20	3.0	243	0.0068	25 25	M/N 1.2m	1k CCD	B	RL, BL
- 2000	I.c	20	2.7	202	0.0116	25	M/N 1.2m	1k CCD	B	RL DL US
2009	Jan	06 22	1.6	143	0.0364	30 25	Goe $0.5m$ M/N 1.2m	SBIG ST-L	B	RL, US
		22	3.7 5.4	334 472	0.0080	25 20	M/N 1.2m	1k CCD	В	RL SI K
		$\frac{28}{30}$	$\begin{array}{c} 5.4 \\ 6.6 \end{array}$	$473 \\ 662$	0.0147 0.0138	20 20	LOAO 1.0m LOAO 1.0m	2k CCD 2k CCD	B B	SLK SLK
		<u>ə</u> 0	0.0	002	0.0138	40	LOAO 1.0m	2K UUD	Ы	NTIC

Table 5Photometric data archive for HS 0702+6043, part a

 $^a{\rm see}$ footnote in Table 6 for the site abbreviations

 $^b{\rm see}$ footnote in Table 6 for the observer abbreviations

Table 6 Photometric data archive for $HS\,0702+6043$, part b

Year	Month	Day	L [h]	Ν	$\sigma_{ m res}$	Exp [s]	Site ^a	Inst.	Filter	Observer ^b
2009	Feb	18	2.4	202	0.0256	30	Goe $0.5m$	SBIG ST-L	В	RL, TOH
		23	3.6	304	0.0126	25	M/N 1.2m	1k CCD	В	RL, US, MH
		25	6.4	564	0.0076	25	M/N 1.2m	1k CCD	В	RL
		26	6.5	536	0.0111	25	M/N 1.2m	1k CCD	В	RL, LN
		27	6.6	556	0.0083	25	M/N 1.2m	1k CCD	В	RL
			5.7	532	0.0067	15	Asi $1.8m$	Afosc	no	SB, RC
	Mar	01	6.2	497	0.0090	25	M/N 1.2m	1k CCD	В	RL
		18	3.3	279	0.0060	25	M/N 1.2m	1k CCD	В	RL
		19	3.6	291	0.0098	25	M/N 1.2m	1k CCD	В	RL
		20	2.4	243	0.0058	10	CA 2.2m	CAFOS	В	service (MA)
		21	2.4	232	0.0068	10	CA 2.2m	CAFOS	В	service (MA)
			6.0	351	0.0150	30	Asi $1.8m$	Afosc	В	SB, RC
		22	2.4	245	0.0049	10	CA 2.2m	CAFOS	В	service (MA)
			4.9	279	0.0140	30	Asi $1.8m$	Afosc	В	SB, RC
		24	3.4	243	0.0092	25	M/N 1.2m	1k CCD	В	RL
		26	2.8	251	0.0081	25	M/N 1.2m	1k CCD	В	RL, US
			3.9	396	0.0118	20	LOAO 1.0m	2k CCD	В	SLK
		27	1.3	160	0.0185	20	$LOAO \ 1.0m$	2k CCD	В	SLK
		28	3.9	404	0.0172	20	LOAO 1.0m	2k CCD	В	SLK
		29	2.9	309	0.0112	20	LOAO 1.0m	2k CCD	В	SLK
		30	3.8	386	0.0144	20	LOAO 1.0m	2k CCD	В	SLK
		31	4.0	399	0.0154	20	LOAO 1.0m	2k CCD	В	SLK
	Sep	27	3.9	406	0.0132	25	M/N 1.2m	1k CCD	В	RL
		28	4.0	420	0.0117	25	M/N 1.2m	1k CCD	В	RL
	Oct	16	4.0	412	0.0099	25	M/N 1.2m	1k CCD	В	RL
		18	0.9	100	0.0109	25	M/N 1.2m	1k CCD	В	RL
		19	6.1	645	0.0119	25	M/N 1.2m	1k CCD	В	RL
		22	3.9	359	0.0076	10	CA 2.2m	CAFOS	В	service (AA)
		23	3.6	334	0.0067	10	CA 2.2m	CAFOS	В	service (MA)
		24	3.1	289	0.0061	10	CA 2.2m	CAFOS	В	service (MA)
		25	2.8	297	0.0082	25	M/N 1.2m	1k CCD	В	RL
			3.4	315	0.0078	10	$\stackrel{\prime}{\mathrm{CA}}$ 2.2m	CAFOS	В	service (MA)
		26	3.0	279	0.0064	10	CA 2.2m	CAFOS	В	service (MA)

^aAsi: Asiago 182cm Copernico Telescope, CA: Calar Alto Observatory, Goe: Göttingen IAG 50cm Telescope, Kon: Konkoly RCC Telescope, LOAO: Mt. Lemmon Optical Astronomy Observatory, Loi: Loiano 152cm Telescope, M/N: MONET/North Telescope, MtB: Mt. Bigelow Kuiper Telescope, NOT: Nordic Optical Telescope, StB: Steward Observatory Bok Telescope, Tue: Tübingen 80cm Telescope

^bAA: Alberto Aguirre, ADB: Antonio De Blasi, AH: Agnes Hoffmann, BB: Benjamin Beeck, BL: Björn Loeptien, EMG: Elizabeth M. Green, LM: Luzma Montoya, LN: Lisa Nortmann, MA: Manuel Alises, MH: Markus Hundertmark, MP: Margit Paparó, PP: Péter Pápics, RC: Riccardo Claudi, RK: Renate Kruspe, RL: Ronny Lutz, RØ: Roy Østensen, SB: Serena Benatti, SD: Stefan Dreizler, SLK: Seung-Lee Kim, SS: Sonja Schuh, SW: Sascha Werhahn, TN: Thorsten Nagel, TOH: Tim-Oliver Husser, TS: Thorsten Stahn, US: Ulf Seemann, ZB: Zsófia Bognár

References

- Christensen-Dalsgaard, J., Kjeldsen, H., Mattei, J.A.: Astrophys. J. Lett. 562, 141 (2001). doi:10.1086/338194
- Costa, J.E.S., Kepler, S.O.: Astron. Astrophys. 489, 1225 (2008). doi:10.1051/0004-6361:20079118
- Costa, J.E.S., Kepler, S.O., Winget, D.E.: Astrophys. J. 522, 973 (1999). doi:10.1086/307655
- Dreizler, S., Schuh, S.L., Deetjen, J.L., Edelmann, H., Heber, U.: Astron. Astrophys. 386, 249 (2002). doi:10.1051/0004-6361:20020200
- Francœur, M., Fontaine, G., Green, E.M., et al.: Ap&SS (2010). this issue
- Geier, S.: Ap&SS (2010). this issue
- Geier, S., Edelmann, H., Heber, U., Morales-Rueda, L.: Astrophys. J. Lett. 702, 96 (2009). doi:10.1088/0004-637X/702/1/L96
- Kepler, S.O., Winget, D.E., Nather, R.E., Bradley, P.A., Grauer, A.D., Fontaine, G., Bergeron, P., Vauclair, G., Claver, C.F., Marar, T.M.K., Seetha, S., Ashoka, B.N., Mazeh, T., Leibowitz, E., Dolez, N., Chevreton, M., Barstow, M.A., Clemens, J.C., Kleinman, S.J., Sansom, A.E., Tweedy, R.W., Kanaan, A., Hine, B.P., Provencal, J.L., Wesemael, F., Wood, M.A., Brassard, P., Solheim, J., Emanuelsen, P.: Astrophys. J. Lett. **378**, 45 (1991). doi:10.1086/186138
- Kepler, S.O., Mukadam, A., Winget, D.E., Nather, R.E., Metcalfe, T.S., Reed, M.D., Kawaler, S.D., Bradley, P.A.: Astrophys. J. Lett. **534**, 185 (2000). doi:10.1086/312664
- Kepler, S.O., Costa, J.E.S., Castanheira, B.G., Winget, D.E., Mullally, F., Nather, R.E., Kilic, M., von Hippel, T., Mukadam, A.S., Sullivan, D.J.: Astrophys. J. 634, 1311 (2005). doi:10.1086/497002
- Kilkenny, S.: Ap&SS (2010). this issue
- Lee, J.W., Kim, S.L., Kim, C.H., Koch, R.H., Lee, C.U., Kim, H.I., Park, J.H.: Astron. J. 137, 3181 (2009). doi:10.1088/0004-6256/137/2/3181
- Lenz, P., Breger, M.: Communications in Asteroseismology 146, 53 (2005). doi:10.1553/cia146s53
- Lutz, R., Schuh, S., Silvotti, R., Dreizler, S., Green, E.M., Fontaine, G., Stahn, T., Hügelmeyer, S.D., Husser, T.: In: U. Heber, C. S. Jeffery, & R. Napiwotzki (ed.) Hot Subdwarf Stars and Related Objects. Astronomical Society of the Pacific Conference Series vol. 392, p. 339 (2008a)
- Lutz, R., Schuh, S., Silvotti, R., Kruspe, R., Dreizler, S.: Communications in Asteroseismology 157, 185 (2008b)
- Lutz, R., Schuh, S., Silvotti, R., Kruspe, R., Dreizler, S.: Communications in Asteroseismology 159, 94 (2009a)
- Lutz, R., Schuh, S., Silvotti, R., Bernabei, S., Dreizler, S., Stahn, T., Hügelmeyer, S.D.: Astron. Astrophys. 496, 469 (2009b). doi:10.1051/0004-6361/20079257
- Montgomery, M.H., O'Donoghue, D.: Delta Scuti Star Newsletter 13, 28 (1999)
- Mullally, F., Winget, D.E., De Gennaro, S., Jeffery, E., Thompson, S.E., Chandler, D., Kepler, S.O.: Astrophys. J. 676, 573 (2008). doi:10.1086/528672
- Østensen, R., Solheim, J.E., Heber, U., Silvotti, R., Dreizler, S., Edelmann, H.: Astron. Astrophys. 368, 175 (2001a). doi:10.1051/0004-6361:20000488

- Østensen, R., Heber, U., Silvotti, R., Solheim, J.E., Dreizler, S., Edelmann, H.: Astron. Astrophys. **378**, 466 (2001b). doi:10.1051/0004-6361:20011218
- Qian, S.B., Zhu, L.Y., Zola, S., Liao, W.P., Liu, L., Li, L.J., Winiarski, M., Kuligowska, E., Kreiner, J.M.: Astrophys. J. Lett. 695, 163 (2009). doi:10.1088/0004-637X/695/2/L163
- Reed, M.D., Terndrup, D.M., Zhou, A.Y., Unterborn, C.T., An, D., Eggen, J.R.: Mon. Not. R. Astron. Soc. **378**, 1049 (2007). doi:10.1111/j.1365-2966.2007.11839.x
- Schuh, S., Huber, J., Dreizler, S., Heber, U., O'Toole, S.J., Green, E.M., Fontaine, G.: Astron. Astrophys. 445, 31 (2006). doi:10.1051/0004-6361:200500210
- Schuh, S., Kruspe, R., Lutz, R., Silvotti, R.: Communications in Asteroseismology 159, 91 (2009)
- Silvotti, R., Janulis, R., Schuh, S.L., Charpinet, S., Oswalt, T., Silvestri, N., Gonzalez Perez, J.M., Kalytis, R., Meištas, E., Ališauskas, D., Marinoni, S., Jiang, X.J., Reed, M.D., Riddle, R.L., Bernabei, S., Heber, U., Bärnbantner, O., Cordes, O., Dreizler, S., Goehler, E., Østensen, R., Bochanski, J., Carlson, G.: Astron. Astrophys. **389**, 180 (2002). doi:10.1051/0004-6361:20020584
- Silvotti, R., Schuh, S., Janulis, R., Solheim, J.E., Bernabei, S., Østensen, R., Oswalt, T.D., Bruni, I., Gualandi, R., Bonanno, A., Vauclair, G., Reed, M., Chen, C.W., Leibowitz, E., Paparo, M., Baran, A., Charpinet, S., Dolez, N., Kawaler, S., Kurtz, D., Moskalik, P., Riddle, R., Zola, S.: Nature 449, 189 (2007). doi:10.1038/nature06143
- Soker, N.: Astron. J. 116, 1308 (1998). doi:10.1086/300503
 Soker, N.: Ap&SS (2010). this issue

This manuscript was prepared with the AAS L^{ATEX} macros v5.2.