An introduction to the theory of rotating relativistic stars

Lectures at the COMPSTAR 2010 School GANIL, Caen, France, 8-16 February 2010

Éric Gourgoulhon

Laboratoire Univers et Théories, UMR 8102 du CNRS, Observatoire de Paris, Université Paris Diderot - Paris 7 92190 Meudon, France eric.gourgoulhon@obspm.fr

20 September 2011

Contents

Pı	Preface						
1	Ger	General relativity in brief					
	1.1	Geometrical framework	7				
		1.1.1 The spacetime of general relativity	7				
		1.1.2 Linear forms	9				
		1.1.3 Tensors	10				
		1.1.4 Metric tensor	10				
		1.1.5 Covariant derivative	11				
	1.2	Einstein equation	13				
	1.3	$3+1$ formalism \ldots	14				
		1.3.1 Foliation of spacetime	15				
		1.3.2 Eulerian observer or ZAMO	16				
		1.3.3 Adapted coordinates and shift vector	17				
		1.3.4 Extrinsic curvature	18				
		1.3.5 $3+1$ Einstein equations	18				
2	Sta	tionary and axisymmetric spacetimes	21				
	2.1	Stationary and axisymmetric spacetimes	21				
		2.1.1 Definitions	21				
		2.1.2 Stationarity and axisymmetry	25				
	2.2	Circular stationary and axisymmetric spacetimes	27				
		2.2.1 Orthogonal transitivity	27				
		2.2.2 Quasi-isotropic coordinates	29				
		2.2.3 Link with the $3+1$ formalism $\ldots \ldots \ldots$	31				
3	Ein	nstein equations for rotating stars	33				
	3.1	General framework	33				
	3.2	Einstein equations in QI coordinates	34				
		3.2.1 Derivation \ldots	34				
		3.2.2 Boundary conditions	36				
		3.2.3 Case of a perfect fluid	37				
		3.2.4 Newtonian limit	39				
		3.2.5 Historical note	39				
	3.3	Spherical symmetry limit	40				
		3.3.1 Taking the limit	40				

	3.4 3.5	3.3.2Link with the Tolman-Oppenheimer-Volkoff system3.3.3Solution outside the starSolution outside the starFluid motion3.4.1Equation of motion at zero temperature3.4.2Bernoulli theorem3.4.3First integral of motion3.4.4Stellar surface and maximum rotation velocity3.4.4Stellar surface and maximum rotation velocity3.5.1The self-consistent-field method3.5.2Numerical codes	$\begin{array}{c} 41 \\ 42 \\ 43 \\ 44 \\ 45 \\ 47 \\ 50 \\ 51 \\ 51 \\ 52 \end{array}$
		3.5.3 An illustrative solution	54
4	Glo	bal properties of rotating stars	59
	4.1	Total baryon number	59
	4.2	Mass	60
		4.2.1 Komar mass	60
		4.2.2 ADM mass	62
		4.2.3 Binding energy	63
	4.3	Virial identities	63
		4.3.1 GRV3	63
		4.3.2 GRV2	64
	4.4	Angular momentum	65
	4.5	Circumferential radius	66
	4.6	Redshifts	67
		4.6.1 General expression of the redshift	67
		4.6.2 Polar redshift	68
		4.6.3 Equatorial redshifts	69
	4.7	Orbits around the star	70
		4.7.1 General properties of orbits	70
		4.7.2 Orbits in the equatorial plane	71
		4.7.3 Circular orbits	72
		4.7.4 Innermost stable circular orbit (ISCO)	74
Δ	Lie	derivative	77
		Lie derivative of a vector field	77
	11.1	A.1.1 Introduction	77
		A.1.2 Definition	77
	A.2	Generalization to any tensor field	79
р			
в	Lore	$ene/nrotstar \ code$	81
Bi	bliog	graphy	83

Preface

These notes are the written version of lectures given at the Compstar 2010 School¹ held in Caen on 8-16 February 2010. They are intended to introduce the theory of rotating stars in general relativity. Whereas the application is clearly towards neutron stars (and associated objects like strange quark stars), these last ones are not discussed here, except for illustrative purposes. Instead the focus is put on the theoretical foundations, with a detailed discussion of the spacetime symmetries, the choice of coordinates and the derivation of the equations of structure from the Einstein equation. The global properties of rotating stars (mass, angular momentum, redshifts, orbits, etc.) are also introduced. These notes can be fruitfully complemented by N. Stergioulas' review [95] and by J.L. Friedman & N. Stergioulas' textbook [44]. In addition, the textbook by P. Haensel, A. Y. Potekhin & D. G. Yakovlev [55] provides a good introduction to rotating neutron star models computed by the method exposed here.

The present notes are limited to perfect fluid stars. For more complicated physics (superfluidity, dissipation, etc.), see N. Andersson & G. L. Comer's review [5]. Magnetized stars are treated in J. A. Pons' lectures [87]. Moreover, the stability of rotating stars is not investigated here. For a review of this rich topic, see N. Stergioulas' article [95] or L. Villain's one [103].

To make the exposure rather self-contained, a brief overview of general relativity and the 3+1 formalism is given in Chap. 1. For the experienced reader, this can be considered as a mere presentation of the notations used in the text. Chap. 2 is entirely devoted to the spacetime symmetries relevant for rotating stars, namely stationarity and axisymmetry. The choice of co-ordinates is also discussed in this chapter. The system of partial differential equations governing the structure of rotating stars is derived from the Einstein equation in Chap. 3, where its numerical resolution is also discussed. Finally, Chap. 4 presents the global properties of rotating stars, some of them being directly measurable by a distant observer, like the redshifts. The circular orbits around the star are also discussed in this chapter.

Acknowledgements

I would like to warmly thank Jérôme Margueron for the perfect organization of the Compstar 2010 School, as well as Micaela Oertel and Jérôme Novak for their help in the preparation of the **nrotstar** code described in Appendix B. I am also very grateful to John Friedman for his careful reading of the first version of these notes and his suggestions for improving both the text and the content. Some of the studies reported here are the fruit of a long and so pleasant collaboration with Silvano Bonazzola, Paweł Haensel, Julian Leszek Zdunik, Dorota Gondek-Rosińska and, more recently, Michał Bejger. To all of them, I express my deep gratitude.

¹http://ipnweb.in2p3.fr/compstar2010/

Corrections and suggestions for improvement are welcome at eric.gourgoulhon@obspm.fr.

Chapter 1

General relativity in brief

Contents

1.1	Geometrical framework	7
1.2	Einstein equation	13
1.3	$3{+}1 { m formalism} \ldots \ldots \ldots \ldots \ldots \ldots \ldots \ldots \ldots $	14

1.1 Geometrical framework

1.1.1 The spacetime of general relativity

Relativity has performed the fusion of *space* and *time*, two notions which were completely distinct in Newtonian mechanics. This gave rise to the concept of *spacetime*, on which both the special and general theory of relativity are based. Although this is not particularly fruitful (except for contrasting with the relativistic case), one may also speak of *spacetime* in the Newtonian framework: the Newtonian spacetime \mathscr{M} is nothing but the affine space \mathbb{R}^4 , foliated by the hyperplanes Σ_t of constant absolute time t: these hyperplanes represent the ordinary 3-dimensional space at successive instants. The foliation $(\Sigma_t)_{t\in\mathbb{R}}$ is a basic structure of the Newtonian spacetime and does not depend upon any observer. The **worldline** \mathcal{L} of a particle is the curve in \mathscr{M} generated by the successive positions of the particle. At any point $A \in \mathcal{L}$, the time read on a clock moving along \mathcal{L} is simply the parameter t of the hyperplane Σ_t that intersects \mathcal{L} at A.

The spacetime \mathscr{M} of special relativity is the same mathematical space as the Newtonian one, i.e. the affine space \mathbb{R}^4 . The major difference with the Newtonian case is that there does not exist any privileged foliation $(\Sigma_t)_{t\in\mathbb{R}}$. Physically this means that the notion of absolute time is absent in special relativity. However \mathscr{M} is still endowed with some absolute structure: the *metric tensor g* and the associated *light cones*. The metric tensor is a symmetric bilinear form g on \mathscr{M} , which defines the scalar product of vectors. The null (isotropic) directions of ggive the worldlines of photons (the light cones). Therefore these worldlines depend only on the absolute structure g and not, for instance, on the observer who emits the photon.

The spacetime \mathscr{M} of general relativity differs from both Newtonian and special relativistic spacetimes, in so far as it is no longer the affine space \mathbb{R}^4 but a more general mathematical

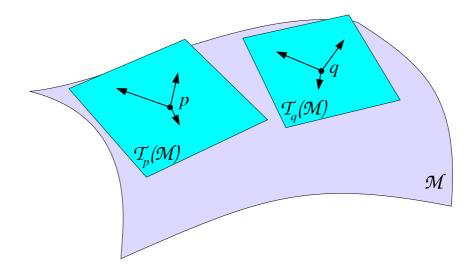


Figure 1.1: The vectors at two points p and q on the spacetime manifold \mathscr{M} belong to two different vector spaces: the tangent spaces $\mathscr{T}_p(\mathscr{M})$ and $\mathscr{T}_q(\mathscr{M})$.

structure, namely a manifold. A manifold of dimension 4 is a topological space such that around each point there exists a neighbourhood which is homeomorphic to an open subset of \mathbb{R}^4 . This simply means that, locally, one can label the points of \mathscr{M} in a continuous way by 4 real numbers $(x^{\alpha})_{\alpha \in \{0,1,2,3\}}$ (which are called **coordinates**). To cover the full \mathscr{M} , several different coordinate patches (**charts** in mathematical jargon) can be required.

Within the manifold structure the definition of vectors is not as trivial as within the affine structure of the Newtonian and special relativistic spacetimes. Indeed, only infinitesimal vectors connecting two infinitely close points can be defined a priori on a manifold. At a given point $p \in \mathcal{M}$, the set of such vectors generates a 4-dimensional vector space, which is called the **tangent space** at the point p and is denoted by $\mathcal{T}_p(\mathcal{M})$. The situation is therefore different from the Newtonian or special relativistic one, for which the very definition of an affine space provides a unique global vector space. On a manifold there are as many vector spaces as points p (cf. Fig. 1.1).

Given a coordinate system (x^{α}) around some point $p \in \mathcal{M}$, one can define a vector basis $(\vec{\partial}_{\alpha})_{\alpha \in \{0,1,2,3\}}$ of the tangent space $\mathcal{T}_p(\mathcal{M})$ by asking that the components of the infinitesimal vector $\vec{pp'}$ that connect neighbouring points p (coordinates (x^{α})) and p' (coordinates $(x^{\alpha} + dx^{\alpha})$) are the infinitesimal increments dx^{α} in the coordinates when moving from p to p':

$$\overrightarrow{p}\overrightarrow{p}' = \sum_{\alpha=0}^{3} dx^{\alpha} \, \vec{\partial}_{\alpha} = dx^{\alpha} \, \vec{\partial}_{\alpha}.$$
(1.1)

For the second equality in the above equation, we have used **Einstein summation convention** on repeated indices, which amounts to omitting the Σ sign. We shall make a systematic use of this convention in these notes. The vector basis $(\vec{\partial}_{\alpha})$ is called the **natural basis associated** with the coordinates (x^{α}) . The notation $\vec{\partial}_{\alpha}$ is inspired by $\partial/\partial x^{\alpha}$ and is a reminiscence of the intrinsic definition of vectors on a manifold as differential operators acting on scalar fields (see e.g. [104]).

For any vector $\vec{v} \in \mathscr{T}_p(\mathscr{M})$ (not necessarily an infinitesimal one), one defines the components

 (v^{α}) of \vec{v} in the basis $(\vec{\partial}_{\alpha})$ according to the expansion

$$\vec{\boldsymbol{v}} = \boldsymbol{v}^{\alpha} \, \vec{\boldsymbol{\partial}}_{\alpha}.\tag{1.2}$$

1.1.2 Linear forms

Besides vectors, important objects on the manifold \mathcal{M} are linear forms. At each point $p \in \mathcal{M}$, a *linear form* is a an application¹

$$\begin{array}{ccccc} \boldsymbol{\omega} : & \mathscr{T}_p(\mathscr{M}) & \longrightarrow & \mathbb{R} \\ & \vec{\boldsymbol{v}} & \longmapsto & \langle \boldsymbol{\omega}, \vec{\boldsymbol{v}} \rangle \end{array} \tag{1.3}$$

that is linear: $\langle \boldsymbol{\omega}, \lambda \vec{\boldsymbol{v}} + \vec{\boldsymbol{u}} \rangle = \lambda \langle \boldsymbol{\omega}, \vec{\boldsymbol{v}} \rangle + \langle \boldsymbol{\omega}, \vec{\boldsymbol{u}} \rangle$. The set of all linear forms at p constitutes a 4dimensional vector space, which is called the *dual space of* $\mathscr{T}_p(\mathscr{M})$ and denoted by $\mathscr{T}_p(\mathscr{M})^*$. A field of linear forms on \mathscr{M} is called a **1-form**. Given the natural basis $(\vec{\partial}_{\alpha})$ of $\mathscr{T}_p(\mathscr{M})$ associated with the coordinates (x^{α}) , there is a unique basis of $\mathscr{T}_p(\mathscr{M})^*$, denoted by $(\mathbf{d}x^{\alpha})$, such that

$$\boxed{\langle \mathbf{d}x^{\alpha}, \vec{\partial}_{\beta} \rangle = \delta^{\alpha}{}_{\beta}},\tag{1.4}$$

where $\delta^{\alpha}{}_{\beta}$ is the **Kronecker symbol** : $\delta^{\alpha}{}_{\beta} = 1$ if $\alpha = \beta$ and 0 otherwise. The basis $(\mathbf{d}x^{\alpha})$ is called the **dual basis** of the basis $(\mathbf{\vec{\partial}}_{\alpha})$. The notation $(\mathbf{d}x^{\alpha})$ stems from the fact that if we apply the linear form $\mathbf{d}x^{\alpha}$ to the infinitesimal displacement vector (1.1), we get nothing but the number dx^{α} :

$$\langle \mathbf{d}x^{\alpha}, \overrightarrow{pp}' \rangle = \langle \mathbf{d}x^{\alpha}, dx^{\beta} \, \vec{\partial}_{\beta} \rangle = dx^{\beta} \langle \mathbf{d}x^{\alpha}, \vec{\partial}_{\beta} \rangle = dx^{\beta} \, \delta^{\alpha}{}_{\beta} = dx^{\alpha}.$$
(1.5)

The dual basis can be used to expand any linear form $\boldsymbol{\omega}$, thereby defining its components ω_{α} :

$$\boldsymbol{\omega} = \omega_{\alpha} \, \mathbf{d} x^{\alpha}. \tag{1.6}$$

In terms of components, the action of a linear form on a vector takes then a very simple form:

$$\langle \boldsymbol{\omega}, \vec{\boldsymbol{v}} \rangle = \omega_{\alpha} v^{\alpha} \,. \tag{1.7}$$

Given a smooth *scalar field* on \mathscr{M} , namely a smooth application $f : \mathscr{M} \to \mathbb{R}$, there exists a 1-form canonically associated with it, called the *gradient of* f and denoted df. It is the unique linear form which, once applied to the infinitesimal displacement vector $\overrightarrow{pp'}$, gives the change in f between points p and p':

$$df := f(p') - f(p) = \mathbf{d}f(\overrightarrow{pp'}). \tag{1.8}$$

Since $df = \partial f / \partial x^{\alpha} dx^{\alpha}$, formula (1.5) implies that the components of the gradient with respect to the dual basis are nothing but the partial derivatives of f with respect to the coordinates (x^{α}) .

$$\mathbf{d}f = \frac{\partial f}{\partial x^{\alpha}} \, \mathbf{d}x^{\alpha}.\tag{1.9}$$

Remark : In non-relativistic physics, the gradient is very often considered as a vector and not as a 1-form. This is so because one associates implicitly a vector $\vec{\omega}$ to any 1-form ω via the Euclidean scalar product of \mathbb{R}^3 : $\forall \vec{v} \in \mathbb{R}^3$, $\langle \omega, \vec{v} \rangle = \vec{\omega} \cdot \vec{v}$. Accordingly, formula (1.8) is rewritten as $df = \vec{\nabla} f \cdot \vec{p} \vec{p}'$. But one shall keep in mind that, fundamentally, the gradient is a linear form and not a vector.

 $^{^1\}mathrm{We}$ are using the same bra-ket notation as in quantum mechanics to denote the action of a linear form on a vector.

1.1.3 Tensors

In relativistic physics, an abundant use is made of linear forms and their generalizations: the tensors. A tensor of type (k, ℓ) , also called tensor k times contravariant and ℓ times covariant, is an application

$$T: \underbrace{\mathcal{T}_{p}(\mathcal{M})^{*} \times \cdots \times \mathcal{T}_{p}(\mathcal{M})^{*}}_{k \text{ times}} \times \underbrace{\mathcal{T}_{p}(\mathcal{M}) \times \cdots \times \mathcal{T}_{p}(\mathcal{M})}_{\ell \text{ times}} \longrightarrow \mathbb{R}$$
$$(\omega_{1}, \dots, \omega_{k}, \vec{v}_{1}, \dots, \vec{v}_{\ell}) \longmapsto T(\omega_{1}, \dots, \omega_{k}, \vec{v}_{1}, \dots, \vec{v}_{\ell})$$
(1.10)

that is linear with respect to each of its arguments. The integer $k + \ell$ is called the *valence* of the tensor. Let us recall the canonical duality $\mathscr{T}_p(\mathscr{M})^{**} = \mathscr{T}_p(\mathscr{M})$, which means that every vector \vec{v} can be considered as a linear form on the space $\mathscr{T}_p(\mathscr{M})^*$, via $\vec{v} : \mathscr{T}_p(\mathscr{M})^* \to \mathbb{R}, \omega \mapsto \langle \omega, \vec{v} \rangle$. Accordingly a vector is a tensor of type (1,0). A linear form is a tensor of type (0,1). A tensor of type (0,2) is called a *bilinear form*. It maps couples of vectors to real numbers, in a linear way for each vector.

Given the natural basis $(\vec{\partial}_{\alpha})$ associated with some coordinates (x^{α}) and the corresponding dual basis $(\mathbf{d}x^{\alpha})$, we can expand any tensor T of type (k, ℓ) as

$$T = T^{\alpha_1 \dots \alpha_k}_{\beta_1 \dots \beta_\ell} \, \vec{\partial}_{\alpha_1} \otimes \dots \otimes \vec{\partial}_{\alpha_k} \otimes \mathbf{d} x^{\beta_1} \otimes \dots \otimes \mathbf{d} x^{\beta_\ell}, \qquad (1.11)$$

where the *tensor product* $\vec{\partial}_{\alpha_1} \otimes \ldots \otimes \vec{\partial}_{\alpha_k} \otimes \mathbf{d} x^{\beta_1} \otimes \ldots \otimes \mathbf{d} x^{\beta_\ell}$ is the tensor of type (k, ℓ) for which the image of $(\boldsymbol{\omega}_1, \ldots, \boldsymbol{\omega}_k, \vec{\boldsymbol{v}}_1, \ldots, \vec{\boldsymbol{v}}_\ell)$ as in (1.10) is the real number

$$\prod_{i=1}^k \langle oldsymbol{\omega}_i, oldsymbol{ec{\partial}}_{lpha_i}
angle \ imes \ \prod_{j=1}^\ell \langle \mathbf{d} x^{eta_j}, oldsymbol{ec{v}}_j
angle$$

Notice that all the products in the above formula are simply products in \mathbb{R} . The $4^{k+\ell}$ scalar coefficients $T^{\alpha_1...\alpha_k}_{\ \beta_1...\beta_\ell}$ in (1.11) are called the *components of the tensor* T with respect the coordinates (x^{α}) . These components are unique and fully characterize the tensor T.

Remark : The notation v^{α} and ω_{α} already introduced for the components of a vector \vec{v} or a linear form $\boldsymbol{\omega}$ are of course the particular cases $(k, \ell) = (1, 0)$ and $(k, \ell) = (0, 1)$ of the general definition given above.

1.1.4 Metric tensor

As for special relativity, the fundamental structure given on the spacetime manifold \mathscr{M} of general relativity is the *metric tensor* g. It is now a field on \mathscr{M} : at each point $p \in \mathscr{M}$, g(p) is a bilinear form acting on vectors in the tangent space $\mathscr{T}_p(\mathscr{M})$:

It is demanded that

• g is symmetric: $g(\vec{u}, \vec{v}) = g(\vec{v}, \vec{u});$

- g is *non-degenerate*: any vector \vec{u} that is orthogonal to all vectors $(\forall \vec{v} \in \mathscr{T}_p(\mathscr{M}), g(\vec{u}, \vec{v}) = 0)$ is necessarily the null vector;
- g has a signature (-, +, +, +): in any basis of $\mathscr{T}_p(\mathscr{M})$ where the components $(g_{\alpha\beta})$ form a diagonal matrix, there is necessarily one negative component $(g_{00} \text{ say})$ and three positive ones $(g_{11}, g_{22} \text{ and } g_{33} \text{ say})$.
- **Remark :** An alternative convention for the signature of g exists in the literature (mostly in particle physics): (+, -, -, -). It is of course equivalent to the convention adopted here (via a mere replacement of g by -g). The reader is warned that the two signatures may lead to different signs in some formulas (not in the values of measurable quantities !).

The properties of being symmetric and non-degenerate are typical of a *scalar product*, thereby justifying the notation

$$\vec{\boldsymbol{u}} \cdot \vec{\boldsymbol{v}} := \boldsymbol{g}(\vec{\boldsymbol{u}}, \vec{\boldsymbol{v}}) = g_{\alpha\beta} \, u^{\alpha} v^{\beta} \tag{1.13}$$

that we shall employ throughout. The last equality in the above equation involves the components $g_{\alpha\beta}$ of \boldsymbol{g} , which according to definition (1.11), are given by

$$\boldsymbol{g} = g_{\alpha\beta} \, \mathbf{d} x^{\alpha} \otimes \mathbf{d} x^{\beta}. \tag{1.14}$$

The isotropic directions of \boldsymbol{g} give the local *light cones*: a vector $\vec{\boldsymbol{v}} \in \mathscr{T}_p(\mathscr{M})$ satisfying $\vec{\boldsymbol{v}} \cdot \vec{\boldsymbol{v}} = 0$ is tangent to a light cone and called a *null* or *lightlike* vector. If $\vec{\boldsymbol{v}} \cdot \vec{\boldsymbol{v}} < 0$, the vector $\vec{\boldsymbol{v}}$ is said *timelike* and if $\vec{\boldsymbol{v}} \cdot \vec{\boldsymbol{v}} > 0$, $\vec{\boldsymbol{v}}$ is said *spacelike*.

1.1.5 Covariant derivative

Given a vector field \vec{v} on \mathscr{M} , it is natural to consider the variation of \vec{v} between two neighbouring points p and p'. But one faces the following problem: from the manifold structure alone, the variation of \vec{v} cannot be defined by a formula analogous to that used for a scalar field [Eq. (1.8)], namely $d\vec{v} = \vec{v}(p') - \vec{v}(p)$, because $\vec{v}(p')$ and $\vec{v}(p)$ belong to different vector spaces: $\mathscr{T}_{p'}(\mathscr{M})$ and $\mathscr{T}_p(\mathscr{M})$ respectively (cf. Fig. 1.1). Accordingly the subtraction $\vec{v}(p') - \vec{v}(p)$ is not well defined ! The resolution of this problem is provided by introducing an *affine connection* on the manifold, i.e. of a operator ∇ that, at any point $p \in \mathscr{M}$, associates to any infinitesimal displacement vector $\vec{pp}' \in \mathscr{T}_p(\mathscr{M})$ a vector of $\mathscr{T}_p(\mathscr{M})$ denoted $\nabla_{\vec{pp}'}\vec{v}$ that one defines as the *variation of* \vec{v} between p and p':

$$d\vec{v} = \nabla_{\overrightarrow{nn'}}\vec{v}.$$
 (1.15)

The complete definition of ∇ allows for any vector $\vec{u} \in \mathscr{T}_p(\mathscr{M})$ instead of $\vec{pp'}$ and includes all the properties of a derivative operator (Leibniz rule, etc...), which we shall not list here (see e.g. Wald's textbook [104]). One says that \vec{v} is **transported parallelly to itself** between p and p'iff $d\vec{v} = 0$.

The name connection stems from the fact that, by providing the definition of the variation $d\vec{v}$, the operator ∇ connects the adjacent tangent spaces $\mathscr{T}_p(\mathscr{M})$ and $\mathscr{T}_{p'}(\mathscr{M})$. From the manifold structure alone, there exists an infinite number of possible connections and none is preferred. Taking account the metric tensor g changes the situation: there exists a unique connection, called the *Levi-Civita connection*, such that the tangent vectors to the geodesics with respect to g are transported parallelly to themselves along the geodesics. In what follows, we will make use only of the Levi-Civita connection.

Given a vector field \vec{v} and a point $p \in \mathcal{M}$, we can consider the type (1,1) tensor at p denoted by $\nabla \vec{v}(p)$ and defined by

$$\nabla \vec{v}(p) : \mathcal{T}_p(\mathcal{M})^* \times \mathcal{T}_p(\mathcal{M}) \longrightarrow \mathbb{R} (\boldsymbol{\omega}, \vec{u}) \longmapsto \boldsymbol{\omega}(\nabla_{\vec{u}} \vec{v})$$
 (1.16)

By varying p we get a type (1, 1) tensor field denoted $\nabla \vec{v}$ and called the *covariant derivative* of \vec{v} .

The covariant derivative is extended to any tensor field by (i) demanding that for a scalar field $\nabla f := \mathbf{d} f$ and (ii) using the Leibniz rule. As a result, the covariant derivative of a tensor field \mathbf{T} of type (k, ℓ) is a tensor field $\nabla \mathbf{T}$ of type $(k, \ell+1)$. Its components with respect a given coordinate system (x^{α}) are denoted

$$\nabla_{\gamma} T^{\alpha_1 \dots \alpha_k}{}_{\beta_1 \dots \beta_\ell} := (\nabla T)^{\alpha_1 \dots \alpha_k}{}_{\beta_1 \dots \beta_\ell \gamma}$$
(1.17)

(note the position of the index γ !) and are given by

$$\nabla_{\gamma} T^{\alpha_{1}...\alpha_{k}}{}_{\beta_{1}...\beta_{\ell}} = \frac{\partial}{\partial x^{\gamma}} T^{\alpha_{1}...\alpha_{k}}{}_{\beta_{1}...\beta_{\ell}} + \sum_{i=1}^{k} \Gamma^{\alpha_{i}}{}_{\gamma\sigma} T^{\alpha_{1}...\overset{i}{\sigma}...\alpha_{k}}{}_{\beta_{1}...\beta_{\ell}} - \sum_{i=1}^{\ell} \Gamma^{\sigma}{}_{\gamma\beta_{i}} T^{\alpha_{1}...\alpha_{k}}{}_{\beta_{1}...\sigma_{k}}{}_{\beta_{1}...\sigma_{\ell}}, \qquad (1.18)$$

where the coefficients $\Gamma^{\alpha}_{\gamma\beta}$ are the *Christoffel symbols* of the metric g with respect to the coordinates (x^{α}) . They are expressible in terms of the partial derivatives of the components of the metric tensor, via

$$\Gamma^{\alpha}_{\ \gamma\beta} := \frac{1}{2} g^{\alpha\sigma} \left(\frac{\partial g_{\sigma\beta}}{\partial x^{\gamma}} + \frac{\partial g_{\gamma\sigma}}{\partial x^{\beta}} - \frac{\partial g_{\gamma\beta}}{\partial x^{\sigma}} \right), \tag{1.19}$$

where $g^{\alpha\beta}$ stands for the components of the inverse matrix² of $(g_{\alpha\beta})$:

$$g^{\alpha\mu}g_{\mu\beta} = \delta^{\alpha}{}_{\beta}. \tag{1.20}$$

A distinctive feature of the Levi-Civita connection is that

$$\nabla g = 0. \tag{1.21}$$

Given a vector field \vec{u} and a tensor field T of type (k, ℓ) , we define the *covariant derivative* of T along \vec{u} as

$$\nabla_{\vec{u}} T := \nabla T(\underbrace{\dots,\dots,\dots}_{k+\ell \text{ slots}}, \vec{u}).$$
(1.22)

Note that $\nabla_{\vec{u}} T$ is a tensor of the same type (k, ℓ) as T and that its components are

$$\left(\boldsymbol{\nabla}_{\vec{\boldsymbol{u}}} \boldsymbol{T}\right)^{\alpha_1 \dots \alpha_k}{}_{\beta_1 \dots \beta_\ell} = u^\mu \nabla_\mu T^{\alpha_1 \dots \alpha_k}{}_{\beta_1 \dots \beta_\ell}.$$
(1.23)

²Since g is non-degenerate, its matrix $(q_{\alpha\beta})$ is always invertible, whatever the coordinate system.

1.2 Einstein equation

General relativity is ruled by the Einstein equation:

$$\boldsymbol{R} - \frac{1}{2}R\boldsymbol{g} = \frac{8\pi G}{c^4}\boldsymbol{T}, \qquad (1.24)$$

where \mathbf{R} is the Ricci tensor associated with the Levi-Civita connection ∇ (to be defined below), $R := \operatorname{tr}_{\mathbf{g}} \mathbf{R} = g^{\mu\nu} R_{\mu\nu}$ is the trace of \mathbf{R} with respect to \mathbf{g} and \mathbf{T} is the energy-momentum tensor of matter and electromagnetic field³ (to be defined below). The constants G and c are respectively Newton's gravitational constant and the speed of light. In the rest of this lecture, we choose units such that

$$G = 1$$
 and $c = 1$. (1.25)

The *Ricci tensor* \mathbf{R} is a part of the *Riemann tensor* $\mathbf{\mathcal{R}}$, a type (1,3) tensor which describes the *curvature* of ∇ , i.e. the tendency of two initially parallel geodesics to deviate from each other. Equivalently the Riemann tensor measures the lack of commutativity of two successive covariant derivatives:

$$\nabla_{\mu}\nabla_{\nu}v^{\alpha} - \nabla_{\nu}\nabla_{\mu}v^{\alpha} = \mathcal{R}^{\alpha}_{\ \beta\mu\nu}v^{\beta}.$$
 (1.26)

The Ricci tensor R is defined as the following trace of the Riemann tensor:

$$R_{\alpha\beta} := \mathcal{R}^{\mu}_{\ \alpha\mu\beta}.\tag{1.27}$$

It is expressible in terms of the derivatives of the components of the metric tensor with respect to some coordinate system (x^{α}) as

$$R_{\alpha\beta} = \frac{\partial \Gamma^{\mu}{}_{\alpha\beta}}{\partial x^{\mu}} - \frac{\partial \Gamma^{\mu}{}_{\alpha\mu}}{\partial x^{\beta}} + \Gamma^{\mu}{}_{\alpha\beta} \Gamma^{\nu}{}_{\mu\nu} - \Gamma^{\nu}{}_{\alpha\mu} \Gamma^{\mu}{}_{\nu\beta}, \qquad (1.28)$$

where the $\Gamma^{\mu}_{\alpha\beta}$ have to be replaced by their expression (1.19). Although this not obvious on the above expression, the Ricci tensor is symmetric : $R_{\beta\alpha} = R_{\alpha\beta}$.

Having defined the left-hand side of Einstein equation (1.24), let us focus on the right-hand side, namely the *energy-momentum tensor* T. To define it, let us introduce a generic observer \mathcal{O} in spacetime. It is described by its worldline \mathscr{L} , which is a timelike curve in \mathscr{M} , and the future-directed unit vector \vec{u} tangent to \mathscr{L} (the so-called observer 4-velocity):

$$\vec{\boldsymbol{u}} \cdot \vec{\boldsymbol{u}} = -1. \tag{1.29}$$

An important operator is the projector \perp onto the 3-dimensional vector space E_u orthogonal to \vec{u} , which can be considered as the local rest space of the observer \mathcal{O} . \perp is a type (1,1) tensor, the components of which are

$$\perp^{\alpha}{}_{\beta} = \delta^{\alpha}{}_{\beta} + u^{\alpha} u_{\beta}. \tag{1.30}$$

In particular, $\perp^{\alpha}{}_{\beta}u^{\beta} = u^{\alpha} + u^{\alpha}u_{\beta}u^{\beta} = u^{\alpha} + u^{\alpha}(-1) = 0$. The energy-momentum tensor T is the bilinear form defined by the following properties which must be valid for any observer \mathcal{O} :

³Or any kind of field which are present in spacetime.

• the energy density measured by \mathcal{O} is

$$E = T(\vec{u}, \vec{u}) = T_{\mu\nu} u^{\mu} u^{\nu} ; \qquad (1.31)$$

• the momentum density measured by \mathcal{O} is the 1-form p the components of which are

$$p_{\alpha} = -T_{\mu\nu} \, u^{\nu} \bot^{\mu}_{\ \alpha} \; ; \qquad (1.32)$$

• the energy flux "vector"⁴ measured by \mathcal{O} is the 1-form φ the components of which are

$$\varphi_{\alpha} = -T_{\mu\nu} \, u^{\mu} \bot^{\nu}{}_{\alpha} \; ; \tag{1.33}$$

• the stress tensor measured by \mathcal{O} is the tensor S the components of which are

$$S_{\alpha\beta} = T_{\mu\nu} \bot^{\mu}{}_{\alpha} \bot^{\nu}{}_{\beta}. \tag{1.34}$$

A basic property of the energy-momentum tensor is to be symmetric. Anyway, it could not be otherwise since the left-hand side of Einstein equation (1.24) is symmetric. From Eqs. (1.32) and (1.33), the symmetry of T implies the equality of the momentum density and the energy flux form⁵: $p = \varphi$. This reflects the equivalence of mass and energy in relativity.

Another property of T follows from the following geometric property, known as *contracted Bianchi identity*:

$$\nabla^{\mu} \left(R_{\alpha\mu} - \frac{1}{2} R g_{\alpha\mu} \right) = 0, \qquad (1.35)$$

where $\nabla^{\mu} := g^{\mu\nu} \nabla_{\nu}$. The Einstein equation (1.24) implies then the vanishing of the divergence of T:

$$\nabla^{\mu}T_{\alpha\mu} = 0. \tag{1.36}$$

This equation is a local expression of the conservation of energy and momentum.

An astrophysically very important case of energy-momentum tensor is that of a *perfect fluid*:

$$\boldsymbol{T} = (\varepsilon + p) \boldsymbol{\underline{u}} \otimes \boldsymbol{\underline{u}} + p \boldsymbol{g}, \qquad (1.37)$$

where \underline{u} is the 1-form associated by metric duality⁶ to a unit timelike vector field \vec{u} representing the fluid 4-velocity, ε and p are two scalar fields, representing respectively the energy density and the pressure, both in the fluid frame. Indeed, plugging Eq. (1.37) into Eqs. (1.31)-(1.34) leads respectively to the following measured quantities by an observer comoving with the fluid:

$$E = \varepsilon, \quad p_{\alpha} = 0, \quad , \varphi_{\alpha} = 0, \quad S_{\alpha\beta} = p \perp_{\alpha\beta}.$$

1.3 3+1 formalism

The 3+1 decomposition of Einstein equation is the standard formulation used in numerical relativity [4, 15, 46]. It is also very useful in the study of rotating stars. Therefore we introduce it briefly here (see e.g. [46] for an extended presentation).

⁴For an electromagnetic field, this is the Poynting vector.

⁵Restoring units where $c \neq 1$, this relation must read $\boldsymbol{p} = c^{-2} \boldsymbol{\varphi}$.

⁶The components of \underline{u} are $u_{\alpha} = g_{\alpha\beta}u^{\beta}$.

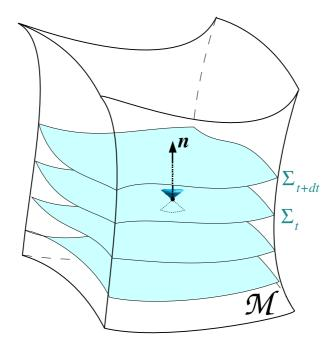


Figure 1.2: Foliation of the spacetime \mathscr{M} by a family of spacelike hypersurfaces $(\Sigma_t)_{t\in\mathbb{R}}$.

1.3.1 Foliation of spacetime

The 3+1 formalism relies on a slicing of spacetime by a family of spacelike hypersurfaces $(\Sigma_t)_{t \in \mathbb{R}}$. *Hypersurface* means that Σ_t is a 3-dimensional submanifold of \mathscr{M} , *spacelike* means that every vector tangent to Σ_t is spacelike and *slicing* means (cf. Fig. 1.2)

$$\mathscr{M} = \bigcup_{t \in \mathbb{R}} \Sigma_t. \tag{1.38}$$

with $\Sigma_t \cap \Sigma_{t'} = \emptyset$ for $t \neq t'$. Not all spacetimes allow for a global foliation as in Eq. (1.38), but only those belonging to the class of the so-called *globally hyperbolic spacetimes*⁷. However this class is large enough to encompass spacetimes generated by rotating stars.

At this stage, t is a real parameter labelling the hypersurfaces Σ_t , to be identified later with some "coordinate time". We may consider t as a scalar field on \mathscr{M} . It gradient $\nabla t = \mathbf{d}f$ is then a 1-form that satisfies $\langle \nabla t, \vec{v} \rangle = 0$ for any vector \vec{v} tangent to Σ_t . This is direct consequence of tbeing constant on Σ_t . Equivalently the vector $\vec{\nabla}t$ associated to the 1-form ∇t by metric duality (i.e. the vector whose components are $\nabla^{\alpha}t = g^{\alpha\mu}\nabla_{\mu}t$) is normal to Σ_t : $\vec{\nabla}t \cdot \vec{v} = 0$ for any vector \vec{v} tangent to Σ_t . Since Σ_t is spacelike, it possesses at each point a unique unit timelike normal vector \vec{n} , which is future-oriented (cf. Fig. 1.2):

$$\vec{n} \cdot \vec{n} = -1. \tag{1.39}$$

The two normal vectors $\vec{\nabla}t$ and \vec{n} are necessarily colinear:

$$\vec{n} = -N\vec{\nabla}t.$$
(1.40)

⁷Cf. [36] or \S 3.2.1 of [46] for the precise definition.

The proportionality coefficient N is called the *lapse function*. The minus sign is chosen so that $N \ge 0$ if the scalar field t is increasing towards the future.

Since each hypersurface Σ_t is assumed to be spacelike, the metric γ induced⁸ by g onto Σ_t is *definite positive*, i.e.

$$\forall \vec{v} \in \mathscr{T}_p(\Sigma_t), \quad \vec{v} \neq 0 \Rightarrow \gamma(\vec{v}, \vec{v}) > 0.$$
(1.41)

Considered as a tensor field on \mathcal{M} , the components of γ are given in terms of the components of the normal via

$$\gamma_{\alpha\beta} = g_{\alpha\beta} + n_{\alpha}n_{\beta}. \tag{1.42}$$

Note that if we raise the first index via $g^{\alpha\beta}$, we get the components of the orthogonal projector onto Σ_t [compare with (1.30)]:

$$\gamma^{\alpha}{}_{\beta} = \delta^{\alpha}{}_{\beta} + n^{\alpha}n_{\beta}, \qquad (1.43)$$

which we will denote by $\vec{\gamma}$.

Let D be the Levi-Civita connection in Σ_t associated with the metric γ . It is expressible in terms of the spacetime connection ∇ and the orthogonal projector $\vec{\gamma}$ as

$$D_{\rho}T^{\alpha_{1}\dots\alpha_{p}}_{\ \beta_{1}\dots\beta_{q}} = \gamma^{\alpha_{1}}_{\ \mu_{1}}\cdots\gamma^{\alpha_{p}}_{\ \mu_{p}}\gamma^{\nu_{1}}_{\ \beta_{1}}\cdots\gamma^{\nu_{q}}_{\ \beta_{q}}\gamma^{\sigma}_{\ \rho}\nabla_{\sigma}T^{\mu_{1}\dots\mu_{p}}_{\ \nu_{1}\dots\nu_{q}}.$$
(1.44)

1.3.2 Eulerian observer or ZAMO

Since \vec{n} is a unit timelike vector, we may consider the family of observers whose 4-velocity is \vec{n} . Their worldlines are then the field lines of \vec{n} and are everywhere orthogonal to the hypersurfaces Σ_t . These observers are called the *Eulerian observers*. In the context of rotating stars or black holes, they are also called the *locally non-rotating observers* [12] or *zero-angular-momentum observers* (*ZAMO*) [102]. Thanks to relation (1.40), the proper time τ of a ZAMO is related to t by

$$d\tau = N \, dt,\tag{1.45}$$

hence the name *lapse function* given to N. The 4-acceleration of a ZAMO is the vector $\vec{a} := \nabla_{\vec{n}} \vec{n}$. This vector is tangent to Σ_t and is related to the spatial gradient of the lapse function by (see e.g. § 3.3.3 of [46] for details)

$$\vec{a} = \vec{D} \ln N = \vec{\gamma} (\vec{\nabla} \ln N). \tag{1.46}$$

In general $\vec{a} \neq 0$, so that the ZAMO's are *accelerated* observers (they "feel" the gravitational "force"). On the other side, they are *non-rotating*: being orthogonal to the hypersurfaces Σ_t , their worldlines form a congruence without any twist. Physically this means that the ZAMO's do not "feel" any centrifugal nor Coriolis force.

Let us express the energy-momentum tensor T in terms of the energy E density, the momentum density p and the stress tensor S, these three quantities being measured by the ZAMO: setting $\vec{u} = \vec{n}$ and $\perp = \vec{\gamma}$ in Eqs. (1.31), (1.32) and (1.34), we get

$$E = T_{\mu\nu} n^{\mu} n^{\nu} \tag{1.47}$$

$$p_{\alpha} = -T_{\mu\nu} u^{\nu} \gamma^{\mu}_{\ \alpha} \tag{1.48}$$

$$S_{\alpha\beta} = T_{\mu\nu}\gamma^{\mu}_{\ \alpha}\gamma^{\nu}_{\ \beta}. \tag{1.49}$$

The associated 3+1 decomposition of the energy-momentum tensor is then:

$$T_{\alpha\beta} = E n_{\alpha} n_{\beta} + p_{\alpha} n_{\beta} + n_{\alpha} p_{\beta} + S_{\alpha\beta}.$$
(1.50)

 $^{{}^{8}\}gamma$ is nothing but the restriction of g to Σ_{t} .

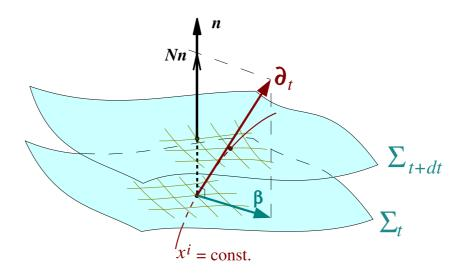


Figure 1.3: Coordinates (x^i) on the hypersurfaces Σ_t : each line $x^i = \text{const}$ cuts across the foliation $(\Sigma_t)_{t \in \mathbb{R}}$ and defines the time vector $\vec{\partial}_t$ and the shift vector β of the spacetime coordinate system $(x^{\alpha}) = (t, x^i)$.

1.3.3 Adapted coordinates and shift vector

A coordinate system (x^{α}) is said to be **adapted to the foliation** $(\Sigma_t)_{t \in \mathbb{R}}$ iff $x^0 = t$. Then the triplet⁹ $(x^i) = (x^1, x^2, x^3)$ constitutes a coordinate system on each hypersurface Σ_t , which we may call **spatial coordinates**. Given such a coordinate system, we may decompose the natural basis vector $\vec{\partial}_t$ into a part along \vec{n} and a part tangent to Σ_t :

$$\vec{\partial}_t = N\vec{n} + \vec{\beta}$$
 with $\vec{n} \cdot \vec{\beta} = 0.$ (1.51)

The spacelike vector $\vec{\beta}$ is called the *shift vector*. Indeed it measures the shift of the lines of constant spatial coordinates with respect to the normal to the hypersurfaces Σ_t (cf. Fig. 1.3). The fact that the coefficient of \vec{n} in Eq. (1.51) is the lapse function N is an immediate consequence of $\langle \mathbf{d}t, \vec{\partial}_t \rangle = 1$ [Eq. (1.4)] and relation (1.40). As for any vector tangent to Σ_t , the shift vector has no component along $\vec{\partial}_t$:

$$\vec{\beta} = \beta^i \, \vec{\partial}_i. \tag{1.52}$$

Equation (1.51) leads then to the following expression for the components of \vec{n} :

$$n^{\alpha} = \left(\frac{1}{N}, -\frac{\beta^1}{N}, -\frac{\beta^2}{N}, -\frac{\beta^3}{N}\right).$$
(1.53)

The covariant components (i.e. the components of the 1-form associated with \vec{n} by metric duality) are given by Eq. (1.40) and (1.6):

$$n_{\alpha} = (-N, 0, 0, 0). \tag{1.54}$$

Remark : It is immediate to check on (1.53)-(1.54) that \vec{n} is a timelike unit vector: $\vec{n} \cdot \vec{n} = n_{\mu}n^{\mu} = (-N)(1/N) = -1.$

⁹Latin indices (i, j, ...) run in $\{1, 2, 3\}$, whereas Greek indices $(\alpha, \beta, ...)$ run in $\{0, 1, 2, 3\}$.

The components $(g_{\alpha\beta})$ of the spacetime metric are expressible in terms of the components (γ_{ij}) of the induced metric in Σ_t , the components of the shift vector and the lapse function:

$$g_{\alpha\beta} dx^{\alpha} dx^{\beta} = -N^2 dt^2 + \gamma_{ij} (dx^i + \beta^i dt) (dx^j + \beta^j dt).$$

$$(1.55)$$

1.3.4 Extrinsic curvature

The *intrinsic curvature* of the hypersurface Σ_t equipped with the induced metric γ is given by the Riemann tensor of the Levi-Civita connection D associated with γ (cf. § 1.2). On the other side, the *extrinsic curvature* describes the way Σ_t is embedded into the spacetime (\mathcal{M}, g) . It is measurable by the variation of the normal unit vector \vec{n} as one moves on Σ_t . More precisely, the *extrinsic curvature tensor* K is the bilinear form defined on Σ_t by

$$\forall (\vec{u}, \vec{v}) \in \mathscr{T}_p(\Sigma_t) \times \mathscr{T}_p(\Sigma_t), \quad K(\vec{u}, \vec{v}) := -\vec{u} \cdot \nabla_{\vec{v}} \vec{n}.$$
(1.56)

It can be shown (see e.g. § 2.3.4 of [46]) that, as a consequence of \vec{n} being hypersurfaceorthogonal, the bilinear form K is symmetric (this result is known as the *Weingarten property*).

The components of K with respect to the coordinates (x^i) in Σ_t are expressible in terms of the time derivative of the induced metric γ according to

$$K_{ij} = -\frac{1}{2N} \left(\frac{\partial \gamma_{ij}}{\partial t} - \mathcal{L}_{\vec{\beta}} \gamma_{ij} \right) = \frac{1}{2N} \left(-\frac{\partial \gamma_{ij}}{\partial t} + \beta^k \frac{\partial \gamma_{ij}}{\partial x^k} + \gamma_{kj} \frac{\partial \beta^k}{\partial x^i} + \gamma_{ik} \frac{\partial \beta^k}{\partial x^j} \right).$$
(1.57)

 $\mathcal{L}_{\vec{\beta}}\gamma_{ij}$ stands for the components of the Lie derivative of γ along the vector field $\vec{\beta}$ (cf. Appendix A) and the second equality results from the 3-dimensional version of Eq. (A.8). The trace of K with respect to the metric γ is connected to the covariant divergence of the unit normal to Σ_t :

$$K := \gamma^{ij} K_{ij} = -\nabla_{\mu} n^{\mu}. \tag{1.58}$$

1.3.5 3+1 Einstein equations

Projecting the Einstein equation (1.24) (i) twice onto Σ_t , (ii) twice along \vec{n} and (iii) once on Σ_t and once along \vec{n} , one gets respectively the following equations [4, 15, 46]:

$$\frac{\partial K_{ij}}{\partial t} - \mathcal{L}_{\vec{\beta}} K_{ij} = -D_i D_j N + N \left\{ {}^3R_{ij} + KK_{ij} - 2K_{ik}K^k_{\ j} + 4\pi \left[(S-E)\gamma_{ij} - 2S_{ij} \right] \right\}$$

$$(1.59)$$

$$\frac{{}^{3}R + K^{2} - K_{ij}K^{ij} = 16\pi E}{(1.60)}$$

$$D_{j}K^{j}{}_{i} - D_{i}K = 8\pi p_{i}$$
(1.61)

In this system, E, p_i and S_{ij} are the matter quantities relative to the ZAMO and are defined respectively by Eqs. (1.47)-(1.49). The scalar S is the trace of S with respect to the metric γ : $S = \gamma^{ij}S_{ij}$. The covariant derivatives D_i can be expressed in terms of partial derivatives with respect to the spatial coordinates (x^i) by means of the Christoffel symbols ${}^3\Gamma^i_{\ jk}$ of D associated with (x^i) :

$$D_i D_j N = \frac{\partial^2 N}{\partial x^i \partial x^j} - {}^3 \Gamma^k{}_{ij} \frac{\partial N}{\partial x^k}, \qquad (1.62)$$

$$D_{j}K^{j}{}_{i} = \frac{\partial K^{j}{}_{i}}{\partial x^{j}} + {}^{3}\Gamma^{j}{}_{jk}K^{k}{}_{i} - {}^{3}\Gamma^{k}{}_{ji}K^{j}{}_{k}, \qquad (1.63)$$

$$D_i K = \frac{\partial K}{\partial x^i}.\tag{1.64}$$

The $\mathcal{L}_{\vec{\beta}} K_{ij}$ are the components of the Lie derivative of the tensor K along the vector $\vec{\beta}$ (cf. Appendix A); according to the 3-dimensional version of formula (A.8), they can be expressed in terms of partial derivatives with respect to the spatial coordinates (x^i) :

$$\mathcal{L}_{\vec{\beta}} K_{ij} = \beta^k \frac{\partial K_{ij}}{\partial x^k} + K_{kj} \frac{\partial \beta^k}{\partial x^i} + K_{ik} \frac{\partial \beta^k}{\partial x^j}.$$
 (1.65)

The Ricci tensor and scalar curvature of γ are expressible according to the 3-dimensional analog of formula (1.28):

$${}^{3}R_{ij} = \frac{\partial {}^{3}\Gamma^{k}{}_{ij}}{\partial x^{k}} - \frac{\partial {}^{3}\Gamma^{k}{}_{ik}}{\partial x^{j}} + {}^{3}\Gamma^{k}{}_{ij}{}^{3}\Gamma^{l}{}_{kl} - {}^{3}\Gamma^{l}{}_{ik}{}^{3}\Gamma^{k}{}_{lj}$$
(1.66)

$${}^{3}R = \gamma^{ij} {}^{3}R_{ij}. \tag{1.67}$$

Finally, let us recall that K_{ij} is related to the derivatives of γ_{ij} by Eq. (1.57).

Equations (1.60) and (1.61), which do not contain any second order time derivative of γ_{ij} , are called respectively the *Hamiltonian constraint* and the *momentum constraint*.

The 3+1 Einstein equations are at the basis of the formulation of general relativity as a Cauchy problem and are much employed in numerical relativity (for reviews see e.g. [36, 46, 4]).

Chapter 2

Stationary and axisymmetric spacetimes

Contents

2.1	Stationary and axisymmetric spacetimes	21
2.2	Circular stationary and axisymmetric spacetimes	27

Having reviewed general relativity in Chap. 1, we focus now on spacetimes that possess two symmetries: stationarity and axisymmetry, in view of considering rotating stars in Chap. 3.

2.1 Stationary and axisymmetric spacetimes

2.1.1 Definitions

Group action on spacetime

Symmetries of spacetime are described in a coordinate-independent way by means of a (symmetry) group acting on the spacetime manifold \mathcal{M} . Through this action, each transformation belonging to the group displaces points within \mathcal{M} and one demands that the metric g is invariant under such displacement. More precisely, given a group G, a group action of G on \mathcal{M} is an application¹

such that

- $\forall (g,h) \in G^2, \ \forall p \in \mathcal{M}, \ g(h(p)) = gh(p)$, where gh denotes the product of g by h according to the group law of G (cf. Fig. 2.1);
- if e is the identity element of G, then $\forall p \in \mathcal{M}, \ e(p) = p$.

The **orbit** of a point $p \in \mathcal{M}$ is the set $\{g(p), g \in G\} \subset \mathcal{M}$, i.e. the set of points which are connected to p by some group transformation.

¹Do no confuse the generic element g of the group G with the metric tensor g.

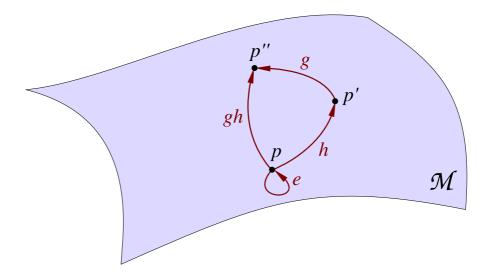


Figure 2.1: Group action on the spacetime manifold \mathcal{M} .

An important class of group actions are those for which G is a one-dimensional *Lie group* (i.e. a "continuous" group). Then around e, the elements of G can be labelled by a parameter $t \in \mathbb{R}$, such that $g_{t=0} = e$. The orbit of a given point $p \in \mathcal{M}$ under the group action is then either $\{p\}$ (case where p is fixed point of the group action) or a one-dimensional curve of \mathcal{M} . In the latter case, t is then a natural parameter along the curve (cf. Fig. 2.2). The tangent vector corresponding to that parameter is called the *generator of the symmetry group associated with the t parametrization*. It is given by

$$\vec{\xi} = \frac{d\vec{x}}{dt},\tag{2.2}$$

where $d\vec{x}$ is the infinitesimal vector connecting the point p to the point $g_{dt}(p)$ (cf. § 1.1.1 and Fig. 2.2). The action of G on \mathscr{M} in any infinitesimal neighbourhood of p amounts then to translations along the infinitesimal vector $dt \vec{\xi}$.

Stationarity

A spacetime (\mathcal{M}, g) is said to be *stationary* iff there exists a group action on \mathcal{M} with the following properties:

- 1. the group G is isomorphic to $(\mathbb{R}, +)$, i.e. the group of unidimensional translations;
- 2. the orbits are timelike curves in \mathcal{M} ;
- 3. the metric is invariant under the group action, which is translated by

$$\mathcal{L}_{\vec{\xi}} \boldsymbol{g} = 0 \,, \tag{2.3}$$

where $\vec{\xi}$ is the generator of G associated with some parameter t of G and $\mathcal{L}_{\vec{\xi}} g$ denotes the *Lie derivative* of g along the vector field $\vec{\xi}$. The Lie derivative measures the variation of g along the field lines of $\vec{\xi}$, i.e. the variation under the group action, and is defined in Appendix A.

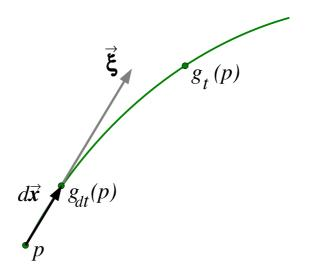


Figure 2.2: Orbit of a point p under the action of a one-dimensional Lie group, the elements g_t of which being labelled by the parameter $t \in \mathbb{R}$. The vector $\vec{\xi} = d\vec{x}/dt$ is the group generator associated with this parameter.

Remark 1: The property (2.3) expresses the fact that if two vectors \vec{u} and \vec{v} are invariant under transport along the field lines of $\vec{\xi}$, then their scalar product $\vec{u} \cdot \vec{v}$ is also invariant. Indeed, thanks to the Leibniz rule:

$$\boldsymbol{\nabla}_{\vec{\mathcal{E}}'}(\vec{u}\cdot\vec{v}) = \mathcal{L}_{\vec{\mathcal{E}}}(\vec{u}\cdot\vec{v}) = \mathcal{L}_{\vec{\mathcal{E}}}\left[g(\vec{u},\vec{v})\right] = (\mathcal{L}_{\vec{\mathcal{E}}}g)(\vec{u},\vec{v}) + g(\mathcal{L}_{\vec{\mathcal{E}}}\vec{u},\vec{v}) + g(\vec{u},\mathcal{L}_{\vec{\mathcal{E}}}\vec{v}),$$

so that if $\mathcal{L}_{\vec{\xi}} \vec{u} = 0$ and $\mathcal{L}_{\vec{\xi}} \vec{v} = 0$ hold, $\mathcal{L}_{\vec{\xi}} g = 0$ implies $\nabla_{\vec{\xi}} (\vec{u} \cdot \vec{v}) = 0$.

Remark 2: The property (2.3) is independent of the choice of the generator $\vec{\xi}$, i.e. of the parametrization t of G. Indeed, under a change of parametrization $t \mapsto t'$, inducing a change of generator $\vec{\xi} \mapsto \vec{\xi'}$, the following scaling law holds:

$$\mathcal{L}_{\vec{\xi}'} \, \boldsymbol{g} = rac{dt}{dt'} \, \mathcal{L}_{\vec{\xi}} \, \boldsymbol{g}$$

Expressing the Lie derivative $\mathcal{L}_{\vec{\xi}} g$ according to Eq. (A.11) and using $\nabla_{\mu} g_{\alpha\beta} = 0$ [property (1.21)] as well as $\xi_{\alpha} = g_{\alpha\mu}\xi^{\mu}$ shows that the condition (2.3) is equivalent to

$$\nabla_{\alpha}\xi_{\beta} + \nabla_{\beta}\xi_{\alpha} = 0.$$
(2.4)

This equation is known as *Killing equation*². Accordingly, the symmetry generator $\vec{\xi}$ is called a *Killing vector*.

For an asymptotically flat spacetime, as we are considering here, we can determine the Killing field uniquely $\vec{\xi}$ by demanding that far from the central object $\vec{\xi} \cdot \vec{\xi} \longrightarrow -1$. Consequently, the associated parameter t coincides with the proper time of the asymptotically inertial observer at rest with respect to the central source. In the following we shall employ only that Killing vector.

²Named after the German mathematician Wilhelm Killing (1847-1923).

Staticity

A spacetime (\mathcal{M}, g) is said to be *static* iff

- 1. it is stationary;
- 2. the Killing vector field $\vec{\xi}$ is orthogonal to a family of hypersurfaces.
- **Remark :** Broadly speaking, condition 1 means that nothing depends on time and condition 2 that there is "no motion" in spacetime. This will be made clear below for the specific case of rotating stars: we will show that condition 2 implies that the star is not rotating.

Axisymmetry

A spacetime (\mathcal{M}, g) is said to be *axisymmetric* iff there exists a group action on \mathcal{M} with the following properties:

- 1. the group G is isomorphic to SO(2), i.e. the group of rotations in the plane;
- 2. the metric is invariant under the group action:

$$\mathcal{L}_{\vec{\boldsymbol{\chi}}} \boldsymbol{g} = 0, \qquad (2.5)$$

 $\vec{\chi}$ being the generator of G associated with some parameter φ of G and $\mathcal{L}_{\vec{\xi}} g$ denoting the *Lie derivative* of g along the vector field $\vec{\chi}$;

3. the set of fixed points under the action of G is a 2-dimensional surface of \mathcal{M} , which we will denote by Δ .

Carter [32] has shown that for asymptotically flat spacetimes, which are our main concern here, the first and second properties in the above definition imply the third one. Moreover, he has also shown that Δ is necessarily a *timelike* 2-surface, i.e. the metric induced on it by g has the signature (-, +). Δ is called the *rotation axis*.

Remark : The 2-dimensional and timelike characters of the rotation axis can be understood by considering Δ as the time development (history) of the "standard" one-dimensional rotation axis in a 3-dimensional space.

From the very definition of a generator of a symmetry group, the vector field $\vec{\chi}$ must vanish on the rotation axis (otherwise, the latter would not be a set of fixed points):

$$\vec{\boldsymbol{\chi}}|_{\Delta} = 0. \tag{2.6}$$

In addition, as for $\vec{\xi}$, the condition (2.5) is equivalent to demanding that $\vec{\chi}$ be a Killing vector:

$$\nabla_{\alpha}\chi_{\beta} + \nabla_{\beta}\chi_{\alpha} = 0.$$
(2.7)

Given a SO(2) group action, we can determine uniquely the Killing vector $\vec{\chi}$ by demanding that the associated parameter φ takes its values in $[0, 2\pi]$. In the following, we shall always employ that Killing vector.

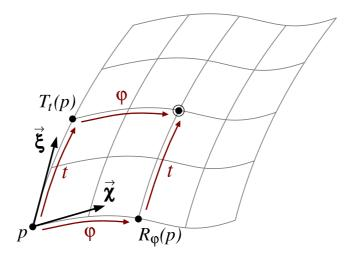


Figure 2.3: Commutativity of the stationary and axisymmetric actions.

2.1.2 Stationarity and axisymmetry

We consider a spacetime (\mathcal{M}, g) that is both stationary and axisymmetric. Carter has shown in 1970 [32] that no generality is lost by considering that the stationary and axisymmetric actions commute. In other words, the spacetime (\mathcal{M}, g) is invariant under the action of the *Abelian* group $\mathbb{R} \times SO(2)$, and not only under the actions of \mathbb{R} and SO(2) separately. Saying that the stationary and axisymmetric actions *commute* means that starting from any point $p \in \mathcal{M}$, moving to the point $q = T_t(p)$ under the action of an element T_t of the group $(\mathbb{R}, +)$ and then displacing qvia an element R_{φ} of SO(2) yields the same point as when performing the displacements in the reverse order (cf. Fig. 2.3):

$$\forall p \in \mathscr{M}, \ \forall t \in \mathbb{R}, \ \forall \varphi \in [0, 2\pi[, \quad R_{\varphi}(T_t(p)) = T_t(R_{\varphi}(p)).$$
(2.8)

This property can be translated in terms of the Killing vectors $\vec{\xi}$ and $\vec{\chi}$ associated respectively with the parameter t of $(\mathbb{R}, +)$ and the parameter φ of SO(2). Indeed (2.8) is equivalent to the vanishing of their commutator:

$$[\vec{\xi}, \vec{\chi}] = 0 , \qquad (2.9)$$

the *commutator* being the vector whose components are

$$[\vec{\xi}, \vec{\chi}]^{\alpha} = \xi^{\mu} \frac{\partial \chi^{\alpha}}{\partial x^{\mu}} - \chi^{\mu} \frac{\partial \xi^{\alpha}}{\partial x^{\mu}} = \xi^{\mu} \nabla_{\mu} \chi^{\alpha} - \chi^{\mu} \nabla_{\mu} \xi^{\alpha}.$$
(2.10)

An important consequence of the above commutation property is that the parameters t and φ labelling the two symmetry groups $(\mathbb{R}, +)$ and SO(2) can be chosen as coordinates on the spacetime manifold \mathscr{M} . Indeed, having set the coordinates $(t, \varphi) = (0, 0)$ to a given point p, (2.8) implies that we can unambiguously attribute the coordinates (t, φ) to the point obtained from p by a time translation of parameter t and a rotation of parameter φ , whatever the order of these two transformations (cf. Fig. 2.3).

Let us complete (t, φ) by two other coordinates $(x^1, x^2) = (r, \theta)$ to get a full coordinate system on \mathcal{M} :

$$(x^{\alpha}) = (t, r, \theta, \varphi).$$
(2.11)

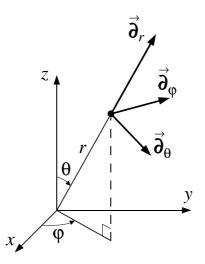


Figure 2.4: Spherical coordinates (r, θ, φ) and the associated natural basis $(\vec{\partial}_r, \vec{\partial}_\theta, \vec{\partial}_\varphi)$.

 (r, θ) are chosen so that the spatial coordinates (r, θ, φ) are of spherical type: $r \in [0, +\infty[, \theta \in [0, \pi] \text{ and } \theta = 0 \text{ or } \theta = \pi \text{ on the rotation axis } \Delta \text{ (cf. Fig. 2.4)}.$

Remark : An alternative choice would have been $(x^1, x^2) = (\rho, z)$ such that the spatial coordinates (ρ, z, φ) are of cylindrical type: $\rho \in [0, +\infty[, z \in \mathbb{R} \text{ and } \rho = 0 \text{ on } \Delta$. The relation between the two types of coordinates is $\rho = r \sin \theta$ and $z = r \cos \theta$.

By construction, the coordinate system (2.11) is such that the first and fourth vectors of the associated natural basis (cf. § 1.1.1) are the two Killing vectors:

$$\vec{\partial}_t = \vec{\xi}$$
 and $\vec{\partial}_{\varphi} = \vec{\chi}$. (2.12)

Consequently, in terms of tensor components in the coordinates (x^{α}) , the Lie derivatives with respect to $\vec{\xi}$ (resp. $\vec{\chi}$) reduce to partial derivatives with respect to t (resp. φ) [cf. Eq. (A.3)]. In particular, the stationary and axisymmetry conditions (2.3) and (2.5) are respectively equivalent to

$$\frac{\partial g_{\alpha\beta}}{\partial t} = 0$$
 and $\frac{\partial g_{\alpha\beta}}{\partial \varphi} = 0$. (2.13)

For this reason, t and φ are called *ignorable coordinates*. The four coordinates (x^{α}) are said to be *adapted coordinates* to the spacetime symmetries.

There is some freedom in choosing the coordinates (x^{α}) with the above properties. Indeed, any change of coordinates of the form

$$\begin{cases} t' = t + T(r, \theta) \\ r' = R(r, \theta) \\ \theta' = \Theta(r, \theta) \\ \varphi' = \varphi + \Phi(r, \theta) , \end{cases}$$
(2.14)

where T, R, Θ and Φ are arbitrary (smooth) functions³ of (r, θ) , lead to another adapted coor-

³Of course, to preserve the spherical type of the spatial coordinates, the functions R and Θ have to fulfill certain properties.

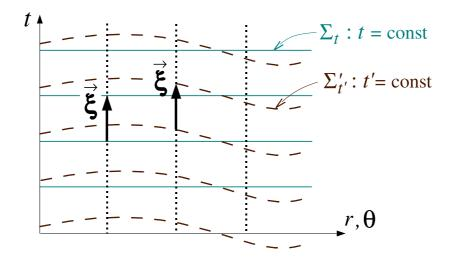


Figure 2.5: Change of coordinate $t \mapsto t'$ according to (2.14). The solid lines represent the hypersurfaces of constant t (Σ_t) and the dashed lines those of constant t' ($\Sigma'_{t'}$). The dotted lines are the orbits of the stationarity action (generator $\vec{\xi}$).

dinate system:

$$\vec{\partial}_{t'} = \vec{\xi}$$
 and $\vec{\partial}_{\varphi'} = \vec{\chi}.$ (2.15)

It is important to realize that in the above equation, $\vec{\xi}$ and $\vec{\chi}$ are the same vectors than in Eq. (2.12). The change of coordinate $t \mapsto t'$ according to (2.14) is merely a reparametrization of each orbit of the stationarity action — reparametrization which leaves invariant the associated tangent vector $\vec{\xi}$ (cf. Fig. 2.5). A similar thing can be said for $\varphi \mapsto \varphi'$.

Remark : As illustrated in Fig. 2.5, stationarity by itself does not introduce a privileged 3+1 slicing of spacetime (cf. § 1.3), for the change of t coordinate according to (2.14) changes the hypersurfaces of constant t.

2.2 Circular stationary and axisymmetric spacetimes

2.2.1 Orthogonal transitivity

Regarding the components of the metric tensor, the properties (2.13) are a priori the only ones implied by the spacetime symmetries (stationarity and axisymmetry). There is however a wide subclass of stationary and axisymmetric spacetimes in which, in addition to (2.13), we are allowed to set to zero five metric components $g_{\alpha\beta}$: the so-called *circular spacetimes*. Furthermore, these spacetimes are much relevant for astrophysics.

Let us first remark that having $g_{\alpha\beta} = 0$ for some value of (α, β) is an *orthogonality* condition: that of the vectors $\vec{\partial}_{\alpha}$ and $\vec{\partial}_{\beta}$, i.e. of the lines $\{x^{\alpha'} = \text{const}, \alpha' \neq \alpha\}$ and $\{x^{\beta'} = \text{const}, \beta' \neq \beta\}$. Next, we note that, in the present context, there are privileged 2-dimensional surfaces in spacetime: the orbits of the $\mathbb{R} \times \text{SO}(2)$ group action. They are called the *surfaces of transitivity* and denoted \mathscr{S}_A , where A is some label. The two Killing vectors $\vec{\xi}$ and $\vec{\chi}$ are everywhere tangent to these surfaces and, except on the rotation axis, they form a basis of the tangent space to \mathscr{S}_A at each point. Once adapted coordinates $(x^{\alpha}) = (t, r, \theta, \varphi)$ are chosen, the surfaces of transitivity can be labelled by the value of (r, θ) since both r and θ are fixed on each of these surfaces:

$$\mathscr{S}_A = \mathscr{S}_{r\theta} = \{ p \in \mathscr{M} \mid x^1(p) = r, \ x^2(p) = \theta \}.$$
(2.16)

Remark : $r\theta$ is a mere label for the surfaces $\mathscr{S}_{r\theta}$; the latter depend only on the symmetry group $\mathbb{R} \times \mathrm{SO}(2)$ and not on the choice of the (r, θ) coordinates. A coordinate change $(r, \theta) \mapsto (r', \theta')$ according to (2.14) will simply result in a relabelling of the surfaces $\mathscr{S}_{r\theta}$.

Given the family of 2-surfaces ($\mathscr{S}_{r\theta}$), one may ask if there exists another family of 2-surfaces, (\mathcal{M}_B) say, which are everywhere orthogonal to $\mathscr{S}_{r\theta}$. If this is the case, the $\mathbb{R} \times SO(2)$ group action is said to be **orthogonally transitive** [31] and the spacetime (\mathscr{M}, \mathbf{g}) to be **circular**. One may choose the coordinates (r, θ) to lie in \mathcal{M}_B , i.e. the label B to be $t\varphi$ since both t and φ are then fixed on each of these surfaces:

$$\mathcal{M}_B = \mathcal{M}_{t\varphi} = \{ p \in \mathscr{M} \mid x^0(p) = t, \ x^3(p) = \varphi \}.$$
(2.17)

The 2-surfaces \mathcal{M}_B are called the *meridional surfaces*. In case of orthogonal transitivity, the following metric components are identically zero, reflecting the orthogonality between $\mathscr{S}_{r\theta}$ and $\mathcal{M}_{t\varphi}$:

$$g_{tr} = 0, \quad g_{t\theta} = 0, \quad g_{\varphi r} = 0, \quad g_{\varphi \theta} = 0.$$
 (2.18)

The following theorem states under which conditions this is guaranteed:

Generalized Papapetrou theorem: a stationary (Killing vector $\boldsymbol{\xi}$) and axisymmetric (Killing vector $\boldsymbol{\vec{\chi}}$) spacetime ruled by the Einstein equation is circular iff the energy-momentum tensor \boldsymbol{T} obeys to

$$\mathcal{L}^{\mu}T_{\mu}{}^{[\alpha}\xi^{\beta}\chi^{\gamma]} = 0 \tag{2.19}$$

$$\chi^{\mu}T_{\mu}{}^{[\alpha}\xi^{\beta}\chi^{\gamma]} = 0, \qquad (2.20)$$

where the square brackets denote a full antisymmetrization.

This theorem has been demonstrated in the case of vacuum solutions (T = 0) by Papapetrou (1966) [85] and extended to the non-vacuum case by Kundt & Trümper (1966) [68] and Carter (1969) [31, 33] (see also § 7.1 of Wald's textbook [104], § 7.2.1 of Straumann's one [98], or § 19.2 of [94]). Note that Eqs. (2.19)-(2.20) are equivalent to

$$\vec{\mathcal{V}} \in \operatorname{Vect}(\vec{\boldsymbol{\xi}}, \vec{\boldsymbol{\chi}})$$
 (2.21)

$$\vec{W} \in \operatorname{Vect}(\vec{\xi}, \vec{\chi}),$$
 (2.22)

where \vec{V} (resp. \vec{W}) is the vector whose components are $V^{\alpha} = \xi^{\mu}T_{\mu}^{\ \alpha}$ (resp. $W^{\alpha} = \chi^{\mu}T_{\mu}^{\ \alpha}$) and $\operatorname{Vect}(\vec{\xi}, \vec{\chi})$ denotes the vector plane generated by $\vec{\xi}$ and $\vec{\chi}$.

In the important case of a perfect fluid source, the energy-momentum tensor takes the form (1.37), so that

$$\begin{split} \xi^{\mu}T_{\mu}{}^{[\alpha}\xi^{\beta}\chi^{\gamma]} &= (\varepsilon+p)\xi^{\mu}u_{\mu}\,u^{[\alpha}\xi^{\beta}\chi^{\gamma]} + p\,\xi^{\mu}\delta_{\mu}{}^{[\alpha}\xi^{\beta}\chi^{\gamma]} \\ &= (\varepsilon+p)\xi^{\mu}u_{\mu}\,u^{[\alpha}\xi^{\beta}\chi^{\gamma]} + p\,\underbrace{\xi^{[\alpha}\xi^{\beta}\chi^{\gamma]}}_{0} \\ &= (\varepsilon+p)\xi^{\mu}u_{\mu}\,u^{[\alpha}\xi^{\beta}\chi^{\gamma]}. \end{split}$$

Similarly,

$$\chi^{\mu}T_{\mu}{}^{[\alpha}\xi^{\beta}\chi^{\gamma]} = (\varepsilon + p)\chi^{\mu}u_{\mu}\,u^{[\alpha}\xi^{\beta}\chi^{\gamma]}.$$

Since $\vec{\xi}$ and \vec{u} are both timelike, we have $\xi^{\mu}u_{\mu} \neq 0$. The circularity conditions (2.19)-(2.20) are therefore equivalent to

$$u^{[\alpha}\xi^{\beta}\chi^{\gamma]} = 0, \qquad (2.23)$$

i.e. to

$$\vec{u} \in \operatorname{Vect}(\vec{\xi}, \vec{\chi})$$
. (2.24)

Taking into account that $\vec{\xi} = \vec{\partial}_t$ and $\vec{\chi} = \vec{\partial}_{\varphi}$, the above condition is equivalent to $u^r = 0$ and $u^{\theta} = 0$, or

$$\vec{\boldsymbol{u}} = u^t \left(\vec{\boldsymbol{\xi}} + \Omega \vec{\boldsymbol{\chi}} \right), \tag{2.25}$$

with

$$\Omega := \frac{u^{\varphi}}{u^t} = \frac{d\varphi}{dt}.$$
(2.26)

The 4-velocity (2.25) describes a pure *circular motion* of the fluid around the rotation axis, hence the qualifier *circular* given to spacetimes that obeys the orthogonal transitivity property. In such case, there is no fluid motion in the meridional surfaces, i.e. no convection. Stationary and axisymmetric spacetimes that are not circular have been studied in Refs. [47, 18].

In all what follows, we limit ourselves to circular spacetimes.

2.2.2 Quasi-isotropic coordinates

In a stationary and axisymmetric spacetime $(\mathcal{M}, \boldsymbol{g})$ that is circular, we may use adapted coordinates $(x^{\alpha}) = (t, r, \theta, \varphi)$ such that (r, θ) span the 2-surfaces $\mathcal{M}_{t\varphi}$ which are orthogonal to the surfaces of transitivity $\mathscr{S}_{r\theta}$, leading to the vanishing of the metric components listed in (2.18). Moreover, we can always choose the coordinates (r, θ) in each 2-surface $\mathcal{M}_{t\varphi}$ such that the metric induced by \boldsymbol{g} takes the form⁴

$$g_{ab} dx^a dx^b = A^2 (dr^2 + r^2 d\theta^2), \qquad (2.27)$$

where $A = A(r, \theta)$. Indeed, $dr^2 + r^2 d\theta^2$ is the line element of the 2-dimensional flat metric in polar coordinates and, in dimension 2, all the metrics are *conformally related*, meaning that they differ only by a scalar factor A^2 as in (2.27).

Remark : This is no longer true in dimension 3 or higher: in general one cannot write the metric line element as a conformal factor times the flat one by a mere choice of coordinates.

Note that the choice of coordinates (r, θ) leading to (2.27) is equivalent to the two conditions:

$$g_{r\theta} = 0$$
 and $g_{\theta\theta} = r^2 g_{rr}.$ (2.28)

The coordinates (t, r, θ, φ) with the above choice for (r, θ) are called **quasi-isotropic coordi**nates (QI). The related cylindrical coordinates (t, ρ, z, φ) , with $\rho := r \sin \theta$ and $z := r \cos \theta$,

⁴Indices a and b take their values in $\{1, 2\}$.

are called *Lewis-Papapetrou coordinates*, from the work of Lewis (1932) [72] and Papapetrou (1966) [85].

Let us define the scalar function $\omega = \omega(r, \theta)$ as minus the scalar product of the two Killing vectors $\vec{\xi}$ and $\vec{\chi}$, normalized by the scalar square of $\vec{\chi}$:

$$\omega := -\frac{\vec{\xi} \cdot \vec{\chi}}{\vec{\chi} \cdot \vec{\chi}}.$$
(2.29)

As we will see below, the minus sign ensures that for a rotating star, $\omega \ge 0$ (cf. Fig. 3.3). Since $g_{t\varphi} = \vec{\xi} \cdot \vec{\chi}$ and $g_{\varphi\varphi} = \vec{\chi} \cdot \vec{\chi}$, we may write

$$g_{t\varphi} = -\omega g_{\varphi\varphi}.\tag{2.30}$$

Besides, let us introduce the following function of (r, θ) :

$$B^2 := \frac{g_{\varphi\varphi}}{r^2 \sin^2 \theta} \tag{2.31}$$

Collecting relations (2.18), (2.27), (2.30) and (2.31), we may write the components of the metric tensor in the form

$$g_{\alpha\beta} dx^{\alpha} dx^{\beta} = -N^2 dt^2 + A^2 (dr^2 + r^2 d\theta^2) + B^2 r^2 \sin^2 \theta (d\varphi - \omega dt)^2 , \qquad (2.32)$$

where N, A, B and ω are four functions of (r, θ) :

$$\boxed{N = N(r,\theta)}, \quad \boxed{A = A(r,\theta)}, \quad \boxed{B = B(r,\theta)}, \quad \boxed{\omega = \omega(r,\theta)}.$$
(2.33)

Equivalently, in matrix form:

$$g_{\alpha\beta} = \begin{pmatrix} -N^2 + B^2 \omega^2 r^2 \sin^2 \theta & 0 & 0 & -\omega B^2 r^2 \sin^2 \theta \\ 0 & A^2 & 0 & 0 \\ 0 & 0 & A^2 r^2 & 0 \\ -\omega B^2 r^2 \sin^2 \theta & 0 & 0 & B^2 r^2 \sin^2 \theta \end{pmatrix}.$$
 (2.34)

The inverse of this matrix is

$$g^{\alpha\beta} = \begin{pmatrix} -N^{-2} & 0 & 0 & -\omega/N^2 \\ 0 & A^{-2} & 0 & 0 \\ 0 & 0 & A^{-2}r^{-2} & 0 \\ -\omega/N^2 & 0 & 0 & (Br\sin\theta)^{-2} - \omega^2/N^2 \end{pmatrix}.$$
 (2.35)

To prove it, it suffices to check that relation (1.20) holds.

The local flatness of spacetime implies that the metric functions A and B must coincide on the rotation axis:

$$A|_{\Delta} = B|_{\Delta}. \tag{2.36}$$

Indeed, let us consider a small circle around the rotation axis at a fixed value of both t and θ , with $\theta \ll 1$, and centered on the point of coordinates $(x^{\alpha}) = (t, r, 0, 0)$ (cf. Fig. 2.6). According to the line element (2.32), the metric length of its radius is $R \simeq A(r, 0) r\theta$, whereas its metric circumference is $C \simeq B(r/\cos\theta, \theta) r \sin\theta \times 2\pi \simeq 2\pi B(r, 0) r\theta$. The local flatness hypothesis implies that $C = 2\pi R$. Would this relation not hold, a conical singularity would be present on the rotation axis. From the above values of C and R, we get A(r, 0) = B(r, 0), i.e. the property (2.36) for the half part of Δ corresponding to $\theta = 0$. The demonstration for the second part $(\theta = \pi)$ is similar.

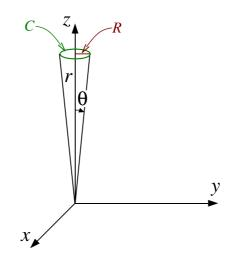


Figure 2.6: Radius R and circumference C of a small circle around the rotation axis ($\theta \ll 1$).

2.2.3 Link with the 3+1 formalism

In terms of the 3+1 formalism introduced in § 1.3, the comparison of (2.32) with (1.55) leads immediately to (i) the identification of N as the lapse function, (ii) the following components of the shift vector:

$$\beta^{i} = (0, 0, -\omega) , \qquad (2.37)$$

and (iii) the following expression of the induced metric in the hypersurfaces Σ_t :

$$\gamma_{ij} \, dx^i dx^j = A^2 (dr^2 + r^2 d\theta^2) + B^2 r^2 \sin^2 \theta \, d\varphi^2 \, . \tag{2.38}$$

Therefore

$$\gamma_{ij} = \operatorname{diag}\left(A^2, \ A^2 r^2, \ B^2 r^2 \sin^2 \theta\right)$$
(2.39)

and

$$\gamma^{ij} = \text{diag}\left(\frac{1}{A^2}, \frac{1}{A^2r^2}, \frac{1}{B^2r^2\sin^2\theta}\right).$$
 (2.40)

Remark : Comparing with (2.34)-(2.35), note that $g_{ij} = \gamma_{ij}$ but $g^{ij} \neq \gamma^{ij}$.

Moreover, since in the present case $\vec{\partial}_t = \vec{\xi}$ and $\vec{\beta} = -\omega \vec{\partial}_{\varphi} = -\omega \vec{\chi}$, relation (1.51) becomes

$$\vec{\boldsymbol{\xi}} = N\vec{\boldsymbol{n}} - \omega\vec{\boldsymbol{\chi}}.$$
(2.41)

In particular, if $\omega = 0$, then $\vec{\xi}$ is collinear to \vec{n} and hence orthogonal to the hypersurfaces Σ_t . According to the definition given in § 2.1.1, this means that for $\omega = 0$, the spacetime is static. The reverse is true, assuming that in case of staticity, the axisymmetric action takes place in the surfaces orthogonal to $\vec{\xi}$. We may then state

$$\omega = 0 \iff (\mathscr{M}, \boldsymbol{g}) \text{ static}.$$
 (2.42)

Let us evaluate the extrinsic curvature tensor K of the hypersurfaces Σ_t (cf. § 1.3.4). Since $\partial \gamma_{ij}/\partial t = 0$ and $\beta^i = 0$ except for $\beta^{\varphi} = -\omega$, Eq. (1.57) leads to

$$K_{ij} = \frac{1}{2N} \bigg(-\omega \underbrace{\frac{\partial \gamma_{ij}}{\partial \varphi}}_{0} - \gamma_{\varphi j} \frac{\partial \omega}{\partial x^{i}} - \gamma_{i\varphi} \frac{\partial \omega}{\partial x^{j}} \bigg).$$

Since (γ_{ij}) is diagonal [Eq. (2.39)] and $\partial \omega / \partial \varphi = 0$, we conclude that all the components of **K** vanish, except for

$$K_{r\varphi} = K_{\varphi r} = -\frac{B^2 r^2 \sin^2 \theta}{2N} \frac{\partial \omega}{\partial r}, \qquad (2.43)$$

$$K_{\theta\varphi} = K_{\varphi\theta} = -\frac{B^2 r^2 \sin^2 \theta}{2N} \frac{\partial \omega}{\partial \theta}.$$
 (2.44)

In particular, the trace of K defined by (1.58) vanishes identically:

$$K := \gamma^{ij} K_{ij} = \frac{1}{A^2} \underbrace{K_{rr}}_{0} + \frac{1}{A^2 r^2} \underbrace{K_{\theta\theta}}_{0} + \frac{1}{B^2 r^2 \sin^2 \theta} \underbrace{K_{\varphi\varphi}}_{0} = 0.$$
(2.45)

This is equivalent to the vanishing of the divergence of the unit normal \vec{n} to Σ_t [cf. Eq. (1.58)]. Σ_t is then of maximal volume with respect to nearby hypersurfaces (see e.g. § 9.2.2 of Ref. [46] for more details). This is fully analogous to the concept of minimal surfaces in a 3-dimensional Euclidean space (the change from minimal to maximal being due to the change of metric signature). For this reason, the foliation (Σ_t) with K = 0 is called a maximal slicing.

The quadratic term $K_{ij}K^{ij}$ which appears in the Hamiltonian constraint (1.60) is

$$K_{ij}K^{ij} = K_{r\varphi}K^{r\varphi} + K_{\varphi r}K^{\varphi r} + K_{\theta \varphi}K^{\theta \varphi} + K_{\varphi \theta}K^{\varphi \theta} = 2K_{r\varphi}K^{r\varphi} + 2K_{\theta \varphi}K^{\theta \varphi}$$
$$= 2\gamma^{rr}\gamma^{\varphi \varphi}(K_{r\varphi})^{2} + 2\gamma^{\theta \theta}\gamma^{\varphi \varphi}(K_{\theta \varphi})^{2},$$

where to get the last line we used the fact that γ^{ij} is diagonal. We thus get

$$K_{ij}K^{ij} = \frac{B^2 r^2 \sin^2 \theta}{2A^2 N^2} \partial \omega \partial \omega, \qquad (2.46)$$

with the following short-hand notation for any scalar fields u and v:

$$\partial u \partial v := \frac{\partial u}{\partial r} \frac{\partial v}{\partial r} + \frac{1}{r^2} \frac{\partial u}{\partial \theta} \frac{\partial v}{\partial \theta}.$$
(2.47)

Chapter 3

Einstein equations for rotating stars

Contents

3.1	General framework	33
3.2	Einstein equations in QI coordinates	34
3.3	Spherical symmetry limit	40
3.4	Fluid motion	43
3.5	Numerical resolution	51

3.1 General framework

We focus at present on the case of a single rotating star in equilibrium. The corresponding spacetime (\mathcal{M}, g) is then stationary and asymptotically flat. In addition, it is reasonable to assume that the spacetime is axisymmetric. This has been shown to be necessary for viscous and heat-conducting fluids by Lindblom (1976) [78]. For perfect fluids, the general argument is that a rotating non-axisymmetric body will emit gravitational radiation, and therefore cannot be stationary. In this respect the situation is different from the Newtonian one, where stationary non-axisymmetric rotating configurations do exist, the best known example being that of the Jacobi ellipsoids.

In addition of being axisymmetric, we will assume that the spacetime is circular (cf. § 2.2.1), since this is relevant for a perfect fluid rotating about the axis of symmetry [cf. Eq. (2.25)]. We may then use the QI coordinates $(x^{\alpha}) = (t, r, \theta, \varphi)$ introduced in § 2.2.2. Consequently, the metric tensor is fully specified by the four functions N, A, B and ω listed in (2.33). In this chapter we derive the partial differential equations that these functions have to fulfill in order for the metric to obey the Einstein equation (1.24), as well as the equations of equilibrium for a perfect fluid. We shall also discuss the numerical method of resolution.

3.2 Einstein equations in QI coordinates

3.2.1 Derivation

We shall derive the equations within the framework of the 3+1 formalism presented in § 1.3. Let us first consider the trace of the 3+1 Einstein equation (1.59) in which we make use of the Hamiltonian constraint (1.60) to replace ${}^{3}R + K^{2}$ by $16\pi E + K_{ij}K^{ij}$, to get

$$\frac{\partial K}{\partial t} - \beta^{i} \frac{\partial K}{\partial x^{i}} = -D_{i} D^{i} N + N \left[4\pi (E+S) + K_{ij} K^{ij} \right].$$
(3.1)

In the present context, K = 0 and $K_{ij}K^{ij}$ is given by Eq. (2.46). The Laplacian of N can be evaluated via the standard formula:

$$D_i D^i N = \frac{1}{\sqrt{\gamma}} \frac{\partial}{\partial x^i} \left(\sqrt{\gamma} \gamma^{ij} \frac{\partial N}{\partial x^j} \right), \qquad (3.2)$$

where $\sqrt{\gamma}$ is the square root of the determinant of the components γ_{ij} of the metric γ . From expression (2.39), we get

$$\sqrt{\gamma} = A^2 B r^2 \sin \theta. \tag{3.3}$$

Taking into account expression (2.40) for γ^{ij} , we conclude that (3.1) is equivalent to

$$\frac{\partial^2 N}{\partial r^2} + \frac{2}{r} \frac{\partial N}{\partial r} + \frac{1}{r^2} \frac{\partial^2 N}{\partial \theta^2} + \frac{1}{r^2 \tan \theta} \frac{\partial N}{\partial \theta} = 4\pi A^2 N(E+S) + \frac{B^2 r^2 \sin^2 \theta}{2N} \partial \omega \partial \omega - \partial \ln B \partial N.$$
(3.4)

Let us now consider the Hamiltonian constraint (1.60). On the right-hand side, we have $K^2 = 0$ and $K_{ij}K^{ij}$ given by Eq. (2.46). There remains to compute the Ricci scalar ³R. This can be done by means of formulas (1.66)-(1.67). One gets

$${}^{3}R = -\frac{2}{A^{2}} \Biggl\{ \frac{1}{A} \Biggl[\frac{\partial^{2}A}{\partial r^{2}} + \frac{1}{r} \frac{\partial A}{\partial r} - \frac{1}{A} \left(\frac{\partial A}{\partial r} \right)^{2} + \frac{1}{r^{2}} \frac{\partial^{2}A}{\partial \theta^{2}} - \frac{1}{r^{2}A} \left(\frac{\partial A}{\partial \theta} \right)^{2} \Biggr] + \frac{1}{B} \Biggl(\frac{\partial^{2}B}{\partial r^{2}} + \frac{3}{r} \frac{\partial B}{\partial r} + \frac{1}{r^{2}} \frac{\partial^{2}B}{\partial \theta^{2}} + \frac{2}{r^{2} \tan \theta} \frac{\partial B}{\partial \theta} \Biggr) \Biggr\}.$$
(3.5)

The Hamiltonian constraint (1.60) thus becomes

$$\frac{1}{A} \left[\frac{\partial^2 A}{\partial r^2} + \frac{1}{r} \frac{\partial A}{\partial r} - \frac{1}{A} \left(\frac{\partial A}{\partial r} \right)^2 + \frac{1}{r^2} \frac{\partial^2 A}{\partial \theta^2} - \frac{1}{r^2 A} \left(\frac{\partial A}{\partial \theta} \right)^2 \right] + \frac{B^2 r^2 \sin^2 \theta}{4N^2} \partial \omega \partial \omega
+ \frac{1}{B} \left(\frac{\partial^2 B}{\partial r^2} + \frac{3}{r} \frac{\partial B}{\partial r} + \frac{1}{r^2} \frac{\partial^2 B}{\partial \theta^2} + \frac{2}{r^2 \tan \theta} \frac{\partial B}{\partial \theta} \right) = -8\pi A^2 E.$$
(3.6)

Moving to the momentum constraint (1.61), we first notice that $D_i K = 0$. We may use the standard formula to evaluate the divergence of a symmetric tensor (such as K):

$$D_{j}K^{j}{}_{i} = \frac{1}{\sqrt{\gamma}}\frac{\partial}{\partial x^{j}}\left(\sqrt{\gamma}K^{j}{}_{i}\right) - \frac{1}{2}\frac{\partial\gamma_{jk}}{\partial x^{i}}K^{jk}.$$
(3.7)

In the present case, the last term always vanishes since K^{jk} is non-zero only for non-diagonal terms $(jk=r\varphi, \varphi r, \theta\varphi \text{ or } \varphi\theta)$ and γ_{jk} is diagonal [Eq. (2.39)]. Since in addition $\partial/\partial\varphi = 0$, we are left with

$$D_{j}K^{j}{}_{i} = \frac{1}{\sqrt{\gamma}} \left[\frac{\partial}{\partial r} \left(\sqrt{\gamma}K^{r}{}_{i} \right) + \frac{\partial}{\partial \theta} \left(\sqrt{\gamma}K^{\theta}{}_{i} \right) \right].$$
(3.8)

Now, $K_r^r = K_r^{\theta} = 0$ and $K_{\theta}^r = K_{\theta}^{\theta} = 0$. We thus conclude that the first two components of the momentum constraint (1.61) reduce to

$$p_r = 0 \qquad \text{and} \qquad p_\theta = 0. \tag{3.9}$$

For the third component, we use Eq. (3.8) for $i = \varphi$, taking into account that $K^r_{\varphi} = \gamma^{rj} K_{j\varphi} = \gamma^{rr} K_{r\varphi} = A^{-2} K_{r\varphi}$ and $K^{\theta}_{\varphi} = \gamma^{\theta j} K_{j\varphi} = \gamma^{\theta \theta} K_{\theta\varphi} = A^{-2} r^{-2} K_{\theta\varphi}$ with the values (2.43)-(2.44) for $K_{r\varphi}$ and $K_{\theta\varphi}$. We thus obtain

$$\frac{N}{B^3} \left[\frac{\sin\theta}{r^3} \frac{\partial}{\partial r} \left(r^4 \frac{B^3}{N} \frac{\partial\omega}{\partial r} \right) + \frac{1}{r \sin^2\theta} \frac{\partial}{\partial \theta} \left(\sin^3\theta \frac{B^3}{N} \frac{\partial\omega}{\partial \theta} \right) \right] = -16\pi \frac{NA^2}{B^2} \frac{p_{\varphi}}{r \sin\theta}.$$
(3.10)

Finally, let us consider the $\varphi\varphi$ component of the 3+1 Einstein equation (1.59). We have $K_{\varphi\varphi} = 0$ and, according to Eq. (1.65),

$$\mathcal{L}_{\vec{\beta}} K_{\varphi\varphi} = \beta^k \frac{\partial}{\partial x^k} \underbrace{K_{\varphi\varphi}}_{0} + K_{k\varphi} \underbrace{\frac{\partial \beta^k}{\partial \varphi}}_{0} + K_{\varphi k} \underbrace{\frac{\partial \beta^k}{\partial \varphi}}_{0} = 0.$$

Thus the left-hand side of the $\varphi\varphi$ component of Eq. (1.59) vanishes identically. On the right-hand side, we have $D_j N = \partial N / \partial x^j$,

$$D_{\varphi}D_{\varphi}N = \frac{\partial}{\partial\varphi}\underbrace{\frac{\partial N}{\partial\varphi}}_{0} - {}^{3}\Gamma^{k}{}_{\varphi\varphi}\frac{\partial N}{\partial x^{k}} = -{}^{3}\Gamma^{r}{}_{\varphi\varphi}\frac{\partial N}{\partial r} - {}^{3}\Gamma^{\theta}{}_{\varphi\varphi}\frac{\partial N}{\partial\theta}$$
$$= r^{2}\sin^{2}\theta\frac{B^{2}}{A^{2}}\left[\left(\frac{1}{B}\frac{\partial B}{\partial r} + \frac{1}{r}\right)\frac{\partial N}{\partial r} + \frac{1}{r^{2}}\left(\frac{1}{B}\frac{\partial B}{\partial\theta} + \frac{1}{\tan\theta}\right)\frac{\partial N}{\partial\theta}\right]$$
$${}^{3}R_{\varphi\varphi} = -r^{2}\sin^{2}\theta\frac{B}{A^{2}}\left(\frac{\partial^{2}B}{\partial r^{2}} + \frac{3}{r}\frac{\partial B}{\partial r} + \frac{1}{r^{2}}\frac{\partial^{2}B}{\partial\theta^{2}} + \frac{2}{r^{2}\tan\theta}\frac{\partial B}{\partial\theta}\right).$$

and

$$K_{\varphi k}K^{k}_{\varphi} = K_{\varphi r}K^{r}_{\varphi} + K_{\varphi\theta}K^{\theta}_{\varphi} = \frac{1}{A^{2}}(K_{\varphi r})^{2} + \frac{1}{A^{2}r^{2}}(K_{\varphi\theta})^{2} = \frac{B^{4}r^{4}\sin^{4}\theta}{4A^{2}N^{2}}\partial\omega\partial\omega.$$

In addition, the matter term is

 $(S-E)\gamma_{\varphi\varphi} - 2S_{\varphi\varphi} = (S^r_r + S^\theta_{\ \theta} + S^\varphi_{\ \varphi} - E)\gamma_{\varphi\varphi} - 2\gamma_{\varphi\varphi}S^\varphi_{\ \varphi} = r^2\sin^2\theta B^2(S^r_r + S^\theta_{\ \theta} - S^\varphi_{\ \varphi} - E).$ Accordingly, after division by $r^2\sin^2\theta NB^2/A^2$, the $\varphi\varphi$ component of the 3+1 Einstein equation

Accordingly, after division by $r^2 \sin^2 \theta N B^2 / A^2$, the $\varphi \varphi$ component of the 3+1 Einstein equation (1.59) writes

$$\frac{1}{B}\left(\frac{\partial^2 B}{\partial r^2} + \frac{3}{r}\frac{\partial B}{\partial r} + \frac{1}{r^2}\frac{\partial^2 B}{\partial \theta^2} + \frac{2}{r^2\tan\theta}\frac{\partial B}{\partial \theta}\right) + \frac{1}{BN}\partial B\partial N + \frac{B^2r^2\sin^2\theta}{2N^2}\partial\omega\partial\omega + \frac{1}{rN}\left(\frac{\partial N}{\partial r} + \frac{1}{r\tan\theta}\frac{\partial N}{\partial \theta}\right) = 4\pi A^2\left(S^r_{\ r} + S^\theta_{\ \theta} - S^\varphi_{\ \varphi} - E\right).$$
(3.11)

At this stage, we have four equations, (3.4), (3.6) (3.10) and (3.11), for the four unknowns N, A, B and ω . We construct linear combinations of these equations in which classical elliptic operators appear. First, multiplying Eq. (3.4) by B, Eq. (3.11) by NB and adding the two yields

$$\frac{\partial^2}{\partial r^2}(NB) + \frac{3}{r}\frac{\partial}{\partial r}(NB) + \frac{1}{r^2}\frac{\partial^2}{\partial \theta^2}(NB) + \frac{2}{r^2\tan\theta}\frac{\partial}{\partial \theta}(NB) = 8\pi NA^2B(S^r_{\ r} + S^\theta_{\ \theta}). \tag{3.12}$$

Second, dividing Eq. (3.4) by N, adding Eq. (3.6) and subtracting Eq. (3.11) yields

$$\frac{1}{N}\frac{\partial^2 N}{\partial r^2} + \frac{1}{rN}\frac{\partial N}{\partial r} + \frac{1}{r^2N}\frac{\partial^2 N}{\partial \theta^2} + \frac{1}{A}\frac{\partial^2 A}{\partial r^2} + \frac{1}{rA}\frac{\partial A}{\partial r} + \frac{1}{r^2A}\frac{\partial^2 A}{\partial \theta^2} = 8\pi A^2 S^{\varphi}_{\ \varphi} + \frac{1}{A^2}\partial A\partial A + \frac{3B^2r^2\sin^2\theta}{4N^2}\partial\omega\partial\omega.$$
(3.13)

Reorganizing slightly Eqs. (3.4), (3.10), (3.12) and (3.13), we obtain the final system:

$$\Delta_3 \nu = 4\pi A^2 (E+S) + \frac{B^2 r^2 \sin^2 \theta}{2N^2} \partial \omega \partial \omega - \partial \nu \partial (\nu + \ln B)$$
(3.14)

$$\tilde{\Delta}_3(\omega r \sin \theta) = -16\pi \frac{NA^2}{B^2} \frac{p_{\varphi}}{r \sin \theta} + r \sin \theta \,\partial\omega \partial(\nu - 3\ln B)$$
(3.15)

$$\Delta_2\left[(NB-1)r\sin\theta\right] = 8\pi NA^2 Br\sin\theta (S_r^r + S_\theta^\theta)$$
(3.16)

$$\Delta_2(\ln A + \nu) = 8\pi A^2 S^{\varphi}_{\ \varphi} + \frac{3B^2 r^2 \sin^2 \theta}{4N^2} \,\partial\omega \partial\omega - \partial\nu \partial\nu \,, \qquad (3.17)$$

where the following abbreviations have been introduced:

$$\nu := \ln N \tag{3.18}$$

$$\Delta_2 := \frac{\partial^2}{\partial r^2} + \frac{1}{r}\frac{\partial}{\partial r} + \frac{1}{r^2}\frac{\partial^2}{\partial \theta^2}$$
(3.19)

$$\Delta_3 := \frac{\partial^2}{\partial r^2} + \frac{2}{r} \frac{\partial}{\partial r} + \frac{1}{r^2} \frac{\partial^2}{\partial \theta^2} + \frac{1}{r^2 \tan \theta} \frac{\partial}{\partial \theta}$$
(3.20)

$$\tilde{\Delta}_3 := \Delta_3 - \frac{1}{r^2 \sin^2 \theta}.$$
(3.21)

Terms of the form $\partial \nu \partial \nu$ have been defined by (2.47).

The operator Δ_2 is nothing but the Laplacian in a 2-dimensional flat space spanned by the polar coordinates (r, θ) , whereas Δ_3 is the Laplacian in a 3-dimensional flat space, taking into account the axisymmetry $(\partial/\partial \varphi = 0)$. A deeper understanding of why these operators naturally occur in the problem is provided by the (2+1)+1 formalism developed in Ref. [47].

3.2.2 Boundary conditions

Equations (3.14)-(3.17) forms a system of elliptic partial differential equations. It must be supplemented by a set of boundary conditions. Those are provided by the asymptotic flatness assumption: for $r \to +\infty$, the metric tensor tends towards Minkowski metric η , whose components in spherical coordinates are

$$\eta_{\alpha\beta} \, dx^{\alpha} \, dx^{\beta} = -dt^2 + dr^2 + r^2 d\theta^2 + r^2 \sin^2\theta \, d\varphi^2. \tag{3.22}$$

Comparing with (2.32), we get immediately the boundary conditions:

$$\begin{cases} N \longrightarrow 1\\ A \longrightarrow 1\\ B \longrightarrow 1\\ \omega \longrightarrow 0 \end{cases} \quad \text{when} \quad r \longrightarrow +\infty.$$

$$(3.23)$$

Remark : Spatial infinity is the only place where exact boundary conditions can be set, because the right-hand sides of Eqs. (3.14)-(3.17) have non-compact support, except for (3.16). This contrasts with the Newtonian case, where the basic equation is Poisson equation for the gravitational potential Φ [Eq. (3.43) below]:

$$\Delta_3 \Phi = 4\pi G\rho. \tag{3.24}$$

For a star, the right-hand side, involving the mass density ρ , has clearly compact support. The general solution outside the star is then known in advance: it is the (axisymmetric) harmonic function

$$\Phi(r,\theta) = \sum_{\ell=0}^{\infty} \alpha_{\ell} \frac{P_{\ell}(\cos\theta)}{r^{\ell+1}},$$
(3.25)

where P_{ℓ} is the Legendre polynomial of degree ℓ . In this case, one can set the boundary conditions for a finite value of r and perform some matching of Φ and $\partial \Phi / \partial r$ to determine the coefficients α_{ℓ} .

From the properties of the operators Δ_3 and Δ_3 and the boundary conditions (3.23), one can infer the following asymptotic behavior of the functions N and ω :

$$N = 1 + \frac{K_0}{r} + O\left(\frac{1}{r^2}\right),$$
(3.26)

$$\omega = \frac{K_1}{r^3} + O\left(\frac{1}{r^4}\right),\tag{3.27}$$

where K_0 and K_1 are two constants. In Chap. 4, we will show that

$$K_0 = -M$$
 and $K_1 = 2J$, (3.28)

M and J being respectively the mass of the star and its angular momentum [cf. Eqs. (4.16) and (4.41)].

3.2.3 Case of a perfect fluid

Since we are interested in rotating stars, let us write the matter source terms in the system (3.14)-(3.17) for the case of a perfect fluid [cf. Eq. (1.37)]. Due to the circularity hypothesis, the fluid 4-velocity is necessarily of the form (2.25): $\vec{u} = u^t(\vec{\xi} + \Omega \vec{\chi})$. We may use Eq. (2.41) to express $\vec{\xi}$ in terms of the unit timelike vector \vec{n} (the 4-velocity of the ZAMO) and $\omega \vec{\chi}$. We thus get

$$\vec{\boldsymbol{u}} = (N\boldsymbol{u}^t) \left[\vec{\boldsymbol{n}} + \frac{1}{N} (\Omega - \omega) \vec{\boldsymbol{\chi}} \right].$$
(3.29)

Now, according to Eq. (1.54), $\vec{n} \cdot \vec{\chi} = n_{\mu} \chi^{\mu} = n_{\varphi} = 0$. Therefore, Eq. (3.29) constitutes an orthogonal decomposition of the fluid 4-velocity with respect to the ZAMO 4-velocity \vec{n} :

$$\vec{u} = \Gamma\left(\vec{n} + \vec{U}\right),\tag{3.30}$$

with

$$\boxed{\Gamma = Nu^t} \quad \text{and} \quad \boxed{\vec{U} = \frac{1}{N} (\Omega - \omega) \vec{\chi}}.$$
(3.31)

 Γ is the *Lorentz factor* of the fluid with respect to the ZAMO and the vector \vec{U} is the fluid *velocity* (3-velocity) with respect to the ZAMO (see e.g. Ref. [45] for details). \vec{U} is a spacelike vector, tangent to the hypersurfaces Σ_t . Let us define

$$U := \frac{B}{N} (\Omega - \omega) r \sin \theta \,. \tag{3.32}$$

Since $\vec{\chi} \cdot \vec{\chi} = B^2 r^2 \sin^2 \theta$, we have

$$\vec{U} \cdot \vec{U} = U^2. \tag{3.33}$$

From $\vec{n} \cdot \vec{n} = -1$ and $\vec{n} \cdot \vec{U} = 0$, Eq. (3.30) yields the geometric interpretation of the Lorentz factor as (minus) the scalar product of the ZAMO 4-velocity with the fluid one:

$$\Gamma = -\vec{n} \cdot \vec{u} \,. \tag{3.34}$$

The normalization condition $\vec{u} \cdot \vec{u} = -1$ expressed in terms of (3.30) leads to the standard relation

$$\Gamma = \left(1 - U^2\right)^{-1/2}.$$
(3.35)

The quantities E, p_{φ} , S^{r}_{r} , S^{θ}_{θ} and S^{φ}_{φ} which appear in the right-hand of Eqs. (3.14)-(3.17) are computed by means of Eqs. (1.47)-(1.49), using the form (1.37) of the energy momentum tensor. We get, using (3.30),

$$E = T_{\mu\nu}n^{\mu}n^{\nu} = (\varepsilon + p)\underbrace{u_{\mu}n^{\mu}}_{-\Gamma}\underbrace{u_{\nu}n^{\nu}}_{-\Gamma} + p\underbrace{g_{\mu\nu}n^{\mu}n^{\nu}}_{-1} = \Gamma^{2}(\varepsilon + p) - p,$$

$$p_{\varphi} = -T_{\mu\nu}n^{\nu}\gamma^{\mu}{}_{\varphi} = -(\varepsilon + p)\underbrace{u_{\mu}\gamma^{\mu}{}_{\varphi}}_{\Gamma U_{\varphi}}\underbrace{u_{\nu}n^{\nu}}_{-\Gamma} + p\underbrace{g_{\mu\nu}n^{\nu}\gamma^{\mu}{}_{\varphi}}_{0} = \Gamma^{2}(\varepsilon + p)U_{\varphi},$$

$$S^{\alpha}{}_{\beta} = T_{\mu\nu}\gamma^{\mu\alpha}\gamma^{\nu}{}_{\beta} = (\varepsilon + p)\underbrace{u_{\mu}\gamma^{\mu\alpha}}_{\Gamma U^{\alpha}}\underbrace{u_{\nu}\gamma^{\nu}{}_{\beta}}_{\Gamma U_{\beta}} + p\underbrace{g_{\mu\nu}\gamma^{\mu\alpha}\gamma^{\nu}{}_{\beta}}_{\gamma^{\alpha}{}_{\nu}\gamma^{\nu}{}_{\beta}} = \Gamma^{2}(\varepsilon + p)U^{\alpha}U_{\beta} + p\gamma^{\alpha}{}_{\beta}.$$

Now, from Eq. (3.31), $U^{\alpha} = (0, 0, 0, U^{\varphi})$, and from Eq. (3.33), $U_{\varphi}U^{\varphi} = U^2$ and $U_{\varphi} = Br \sin \theta U$. Besides $\gamma^r_{\ r} = \gamma^{\theta}_{\ \theta} = \gamma^{\varphi}_{\ \varphi} = 1$. Accordingly, the above results can be expressed as

$$E = \Gamma^2(\varepsilon + p) - p, \qquad (3.36)$$

$$p_{\varphi} = B(E+p)Ur\sin\theta, \qquad (3.37)$$

$$\overline{S^r}_r = p, \quad \overline{S^\theta}_\theta = p, \quad \overline{S^\varphi}_\varphi = p + (E+p)U^2, \quad \overline{S = 3p + (E+p)U^2}. \quad (3.38)$$

From the above expressions, the term E + S in the right-hand side of Eq. (3.14) can be written

$$E + S = \frac{1 + U^2}{1 - U^2} (\varepsilon + p) + 2p.$$
(3.39)

3.2.4 Newtonian limit

In the non-relativistic limit, ν tends to the Newtonian gravitational potential Φ (divided by c^2):

$$\nu \simeq \frac{\Phi}{c^2} \Big|_{\text{Newt.}} \tag{3.40}$$

Moreover, Eq. (3.32) reduces to

$$\boxed{U = \Omega r \sin \theta}_{\text{Newt.}} \tag{3.41}$$

and $U^2 \ll 1$, $p \ll \varepsilon$ and $\varepsilon \simeq \rho c^2$, where ρ is the mass density. Accordingly, (3.39) gives

$$E + S \simeq \rho c^2. \tag{3.42}$$

Since in addition $A \simeq 1$ and all the quadratic terms involving gradient of the metric potentials tend to zero, the first equation of the Einstein system (3.14)-(3.17) reduces to (after restoring the G and c's)

$$\Delta_3 \Phi = 4\pi G \rho$$
 Newt. (3.43)

The other three equations become trivial, of the type "0 = 0". We conclude that, at the non-relativistic limit, the Einstein equations (3.14)-(3.17) reduce to the Poisson equation (3.43), which is the basic equation for Newtonian gravity.

3.2.5 Historical note

The Einstein equations for stationary axisymmetric bodies were written quite early. In 1917, Weyl [105] treated the special case of *static* bodies, i.e. with orthogonal Killing vectors $\boldsymbol{\xi}$ and $\boldsymbol{\chi}$, or equivalently with $\omega = 0$ [cf. Eq. (2.42)]. The effect of rotation was first taken into account by Lense and Thirring in 1918 [71], who derived the first order correction induced by rotation in the metric outside a spherical body. The first full formulation of the problem of axisymmetric rotating matter was obtained by Lanczos in 1924 [69] and van Stockum in 1937 [97]. They wrote the Einstein equations in Lewis-Papapetrou coordinates (cf. \S 2.2.2) and obtained an exact solution describing dust (i.e. pressureless fluid) rotating rigidly about some axis. However this solution does not correspond to a star since the dust fills the entire spacetime, with an increasing density away from the rotation axis. In particular the solution is not asymptotically flat. Rotating stars have been first considered by Hartle and Sharp (1967) [60], who formulated a variational principle for rotating fluid bodies in general relativity. Hartle (1967) [57] and Sedrakian & Chubaryan (1968) [90] wrote Einstein equations for a slowly rotating star, in coordinates different from the QI ones¹. For rapidly rotating stars, a system of elliptic equations similar to (3.14)-(3.17) was presented (in integral form) by Bonazzola & Machio (1971) [23]. It differs from (3.14)-(3.17) by the use of $\ln g_{tt}$ instead of $\ln N = \nu$. Bardeen & Wagoner (1971) [14] presented a system composed of three elliptic equations equivalent to Eqs. (3.14), (3.15) and (3.16), supplemented by a first order equation of the form

$$\frac{\partial}{\partial \theta} (\ln A + \nu) = \mathcal{S}(r, \theta), \qquad (3.44)$$

where $S(r, \theta)$ is a complicated expression containing first and second derivatives of ν , A, B and ω and no matter term [see Eq. (4d) of Ref. [30] (9 lines !) or Eq. (II.16) of [14]]. Equation (3.44)

¹Namely coordinates for which $g_{\theta\theta} = g_{\varphi\varphi} / \sin^2 \theta$ instead of (2.28).

results from the properties $R_{rr} = R_{\theta\theta}/r^2$ and $R_{r\theta} = 0$ of the Ricci tensor. Note that these are verified only for an isotropic energy-momentum tensor, such as the perfect fluid one [Eq. (1.37)]. For anisotropic ones (like that of an electromagnetic field), Eq. (3.44) should be modified so as to include the anisotropic part of the energy-momentum tensor on its right-hand side. The full system of the four elliptic equations (3.14)-(3.17) has been first written by Bonazzola, Gourgoulhon, Salgado & Marck (1993)² [22].

3.3 Spherical symmetry limit

3.3.1 Taking the limit

In spherical symmetry, the metric components $g_{\alpha\beta}$ simplify significantly. Indeed, we have seen that A and B must be equal on the rotation axis [Eq. (2.36)]. But, if the star is spherically symmetric, there is no privileged axis. Therefore, we can extend (2.36) to all space:

$$\boxed{A=B}_{\text{spher. sym.}}$$
(3.45)

Besides, to comply with spherical symmetry, the parameter Ω in the decomposition (2.25) of the fluid 4-velocity must vanish. Otherwise, there would exist a privileged direction around which the fluid is rotating. Hence we have

$$\Omega = 0 \qquad \text{spher. sym.} \tag{3.46}$$

and \vec{u} is colinear to the Killing vector $\vec{\xi}$. From Eqs. (3.37) and (3.32) with $\Omega = 0$, we have $p_{\varphi} \propto \omega$. Equation (3.15) is then a linear equation in ω . It admits a unique solution which is well-behaved in all space:

$$\omega = 0 \text{ spher. sym.}$$
(3.47)

According to (2.42), this implies that the spacetime is static.

Properties (3.46) and (3.47), once inserted in Eq. (3.32) leads to the vanishing of the fluid velocity with respect to the ZAMO:

$$\overline{U=0}$$
 spher. sym. (3.48)

Thanks to (3.45) and (3.47), the spacetime metric (2.32) becomes

$$g_{\alpha\beta} dx^{\alpha} dx^{\beta} = -N(r)^2 dt^2 + A(r)^2 (dr^2 + r^2 d\theta^2 + r^2 \sin^2 \theta \, d\varphi^2) \,_{\text{spher. sym.}}$$
(3.49)

The coordinates (t, r, θ, φ) are in this case truly *isotropic*, the spatial metric being conformal to a flat one. This justify the name *quasi-isotropic* given to these coordinates in the general case.

Since U = 0 implies $\Gamma = 1$, the Einstein equations (3.14)-(3.17) with a perfect fluid source and spherical symmetry reduce to

$$\frac{d^2\nu}{dr^2} + \frac{2}{r}\frac{d\nu}{dr} = 4\pi A^2(\varepsilon + 3p) - \frac{d\nu}{dr}\frac{d}{dr}(\nu + \ln A)$$
 spher. sym. (3.50)

²In the original article [22], the functions $\tilde{A} = (AB)^{1/4}$ and $\tilde{B} = (B/A)^{1/2}$ were employed instead of A and B. The equations with the present values of A and B are given in Ref. [49].

$$\frac{d^2}{dr^2}(NA) + \frac{3}{r}\frac{d}{dr}(NA) = 16\pi NA^3 p |_{\text{spher. sym.}}$$
(3.51)
$$\frac{d^2}{dr^2}(\ln A + \nu) + \frac{1}{r}\frac{d}{dr}(\ln A + \nu) = 8\pi A^2 n \left(\frac{d\nu}{r}\right)^2 |_{\text{spher. sym.}}$$
(3.52)

$$\frac{\frac{d}{dr^2}(\ln A + \nu) + \frac{1}{r}\frac{d}{dr}(\ln A + \nu) = 8\pi A^2 p - \left(\frac{d\nu}{dr}\right)}{\text{spher. sym.}}$$
(3.52)

We have omitted Eq. (3.15) since, as seen above, it is trivially satisfied in spherical symmetry. Besides, we have used the equivalent form (3.12) of Eq. (3.16).

3.3.2 Link with the Tolman-Oppenheimer-Volkoff system

The reader familiar with static models of neutron stars might have been surprised that the spherical limit of the Einstein equations (3.14)-(3.17) does not give the familiar *Tolman-Oppenheimer-Volkoff system* (TOV). Indeed, the TOV system is (see e.g. [55, 58]):

$$\frac{dm}{d\bar{r}} = 4\pi\bar{r}^2\,\varepsilon\tag{3.53}$$

$$\frac{d\nu}{d\bar{r}} = \left(1 - \frac{2m(\bar{r})}{\bar{r}}\right)^{-1} \left(\frac{m(\bar{r})}{\bar{r}^2} + 4\pi\bar{r}p\right)$$
(3.54)

$$\frac{dp}{d\bar{r}} = -(\varepsilon + p)\frac{d\nu}{d\bar{r}},\tag{3.55}$$

which is pretty different from the system (3.50)-(3.52). In particular, the latter is second order, whereas (3.53)-(3.55) is clearly first order. However, the reason of the discrepancy is already apparent in the notations used in (3.53)-(3.55) : the radial coordinate is not the same in the two system: in (3.50)-(3.52), it the isotropic coordinate r, whereas in the TOV system, it is the *areal radius* \bar{r} . With this radial coordinate, the metric components have the form

$$\bar{g}_{\alpha\beta} \, d\bar{x}^{\alpha} \, d\bar{x}^{\beta} = -N(\bar{r})^2 dt^2 + \left(1 - \frac{2m(\bar{r})}{\bar{r}}\right)^{-1} d\bar{r}^2 + \bar{r}^2 d\theta^2 + \bar{r}^2 \sin^2\theta \, d\varphi^2. \tag{3.56}$$

This form is different from the isotropic one, given by (3.49). Note however that the coordinates $\bar{x}^{\alpha} = (t, \bar{r}, \theta, \varphi)$ differ from the isotropic coordinates $x^{\alpha} = (t, r, \theta, \varphi)$ only in the choice of r. From (3.56), it is clear that the area of a 2-sphere defined by t = const and $\bar{r} = \text{const}$ is given by

$$\mathcal{A} = 4\pi \bar{r}^2, \tag{3.57}$$

hence the qualifier *areal* given to the coordinate \bar{r} . On the contrary, we see from (3.49) that the area of a 2-sphere defined by t = const and r = const is

$$\mathcal{A} = 4\pi A(r)^2 r^2, \tag{3.58}$$

so that there is no simple relation between the area and r.

Outside the star, the solution is the Schwarzschild metric (see § 3.3.3) and the coordinates (\bar{x}^{α}) are simply the standard *Schwarzschild coordinates*. In particular, outside the star $m(\bar{r}) = M = \text{const}$, where M is the gravitational mass of the star and $N(\bar{r})^2 = (1 - 2M/\bar{r})$, so that we recognize in (3.56) the standard expression of Schwarzschild solution. The expression of this

solution in terms of the isotropic coordinates (x^{α}) used here is derived in § 3.3.3. The relation between the two radial coordinates is given by

$$\bar{r} = r \left(1 + \frac{M}{2r}\right)^2$$
 (outside the star). (3.59)

Far from the star, in the weak field region $(M/r \ll 1)$, we have of course $\bar{r} \simeq r$.

There exist two coordinate systems that extend the TOV areal coordinates to the rotating case:

- the coordinates employed by Hartle & Thorne [57, 61] and Sedrakyan & Chubaryan [90] to compute stellar models in the slow rotation approximation (metric expanded to the order Ω^2);
- the so-called *radial gauge* introduced by Bardeen & Piran [13]; however the entire hypersurface Σ_t cannot be covered in a regular way by these coordinates, as shown in Appendix A of Ref. [22].

3.3.3 Solution outside the star

Outside the star, $\varepsilon = 0$ and p = 0. Equation (3.51) reduces then to

$$\frac{d^2}{dr^2}(NA) + \frac{3}{r}\frac{d}{dr}(NA) = \frac{1}{r^3}\frac{d}{dr}\left[r^3\frac{d}{dr}(NA)\right] = 0,$$

from which we deduce immediately that

$$\frac{d}{dr}(NA) = \frac{2a}{r^3}$$
, with $a = \text{const.}$

The factor 2 is chosen for later convenience. The above equation is easily integrated, taken into account the boundary conditions (3.23):

$$NA = 1 - \frac{a}{r^2}.$$
 (3.60)

Besides, subtracting Eq. (3.50) from Eq. (3.52), both with $\varepsilon = 0$ and p = 0, we get the following equation outside the star:

$$\frac{d^2}{dr^2}\ln A + \frac{1}{r}\frac{d}{dr}\ln A - \frac{1}{r}\frac{d\nu}{dr} = \frac{d\nu}{dr}\frac{d}{dr}\ln A.$$
(3.61)

Now Eq. (3.60) gives, since $\nu = \ln N$,

$$\frac{d\nu}{dr} = -\frac{d}{dr}\ln A + \frac{2a}{r(r^2 - a)}.$$

Inserting this relation into Eq. (3.61), we get

$$\frac{d^2A}{dr^2} + \frac{2(r^2 - 2a)}{r(r^2 - a)}\frac{dA}{dr} - \frac{2a}{r^2(r^2 - a)}A = 0.$$
(3.62)

The reader can check easily that the unique solution of this linear ordinary differential equation which satisfies to the boundary condition (3.23) requires $a \ge 0$ and is

$$A = \left(1 + \frac{\sqrt{a}}{r}\right)^2. \tag{3.63}$$

Relation (3.60) yields then

$$N = \left(1 - \frac{\sqrt{a}}{r}\right) \left(1 + \frac{\sqrt{a}}{r}\right)^{-1}.$$
(3.64)

The constant \sqrt{a} is actually half the gravitational mass of the star. Indeed the asymptotic expansion for $r \to \infty$ of the above expression is

$$N \simeq \left(1 - \frac{\sqrt{a}}{r}\right) \times \left(1 - \frac{\sqrt{a}}{r}\right) \simeq 1 - \frac{2\sqrt{a}}{r}.$$

Comparing with Eqs. (3.26) and (3.28), we get

$$\sqrt{a} = \frac{M}{2}.\tag{3.65}$$

Replacing a, A and N by the above values in (3.49), we obtain the following form of the metric outside the star:

$$g_{\alpha\beta} \, dx^{\alpha} \, dx^{\beta} = -\left(\frac{1-\frac{M}{2r}}{1+\frac{M}{2r}}\right)^2 dt^2 + \left(1+\frac{M}{2r}\right)^4 \left[dr^2 + r^2(d\theta^2 + \sin^2\theta \, d\varphi^2)\right]. \tag{3.66}$$

We recognize the *Schwarzschild metric* expressed in isotropic coordinates. Actually, we have recovered the *Birkhoff theorem*³: With spherical symmetry, the only solution of Einstein equation outside the central body is the Schwarzschild solution.

Remark : There is no equivalent of the Birkhoff theorem for axisymmetric rotating bodies: for black holes, the generalization of the Schwarzschild metric beyond spherical symmetry is the *Kerr metric*, and the generic metric outside a rotating star is *not* the Kerr metric. Moreover, no fluid star has been found to be a source for the Kerr metric (see e.g. [80]). The only matter source for the Kerr metric found so far is made of two counterrotating thin disks of collisionless particles [17]. It has also been shown that uniformly rotating fluid bodies are finitely separated from Kerr solutions, except extreme Kerr [81]; this means that one cannot have a quasiequilibrium transition from a star to a black hole.

3.4 Fluid motion

Having discussed the gravitational field equations (Einstein equation), let us now turn to the equation governing the equilibrium of the fluid, i.e. Eq. (1.36).

 $^{^{3}}$ More precisely, we have established Birkhoff theorem under the hypothesis of stationarity; however this hypothesis is not necessary.

3.4.1 Equation of motion at zero temperature

We consider a perfect fluid at zero temperature, which is a very good approximation for a neutron star, except immediately after its birth. The case of finite temperature has been treated by Goussard, Haensel & Zdunik (1997) [51]. The energy-momentum tensor has the form (1.37) and, thanks to the zero temperature hypothesis, the equation of state (EOS) can be written as

$$\varepsilon = \varepsilon(n_{\rm b})$$
 (3.67)

$$p = p(n_{\rm b}), \tag{3.68}$$

where $n_{\rm b}$ is the baryon number density in the fluid frame.

The equations of motion are the energy-momentum conservation law (1.36):

$$\nabla^{\mu}T_{\alpha\mu} = 0 \tag{3.69}$$

and the baryon number conservation law:

$$\nabla_{\mu}(n_{\rm b}u^{\mu}) = 0. \tag{3.70}$$

Inserting the perfect fluid form (1.37) into Eq. (3.69), expanding and projecting orthogonally to the fluid 4-velocity \vec{u} [via the projector \perp given by (1.30)], we get the *relativistic Euler equation*:

$$(\varepsilon + p)u^{\mu}\nabla_{\mu}u_{\alpha} + (\delta^{\mu}{}_{\alpha} + u^{\mu}u_{\alpha})\nabla_{\mu}p = 0.$$
(3.71)

Now the Gibbs-Duhem relation at zero temperature states that

$$dp = n_{\rm b} \, d\mu,\tag{3.72}$$

where μ is the baryon chemical potential, $\mu := d\varepsilon/dn_b$. Moreover, thanks to the first law of Thermodynamics at zero temperature (see e.g. Ref. [45] for details), μ is equal to the enthalpy per baryon h defined by

$$h := \frac{\varepsilon + p}{n_{\rm b}}.\tag{3.73}$$

Thus we may rewrite (3.72) as $dp = n_{\rm b} dh$, hence

$$\nabla_{\alpha} p = n_{\rm b} \nabla_{\alpha} h.$$

Accordingly, Eq. (3.71) becomes, after division by $n_{\rm b}$,

$$hu^{\mu}\nabla_{\mu}u_{\alpha} + (\delta^{\mu}{}_{\alpha} + u^{\mu}u_{\alpha})\nabla_{\mu}h = 0,$$

which can be written in the compact form

$$u^{\mu}\nabla_{\mu}(hu_{\alpha}) + \nabla_{\alpha}h = 0.$$
(3.74)

Thanks to the properties $u^{\mu}u_{\mu} = -1$ and $u^{\mu}\nabla_{\alpha}u_{\mu} = 0$ (the latter being a consequence of the former), Eq. (3.74) can be rewritten in the equivalent form

$$u^{\mu} \left[\nabla_{\mu} (h u_{\alpha}) - \nabla_{\alpha} (h u_{\mu}) \right] = 0$$
(3.75)

This makes appear the antisymmetric bilinear form $\Omega_{\alpha\beta} := \nabla_{\alpha}(hu_{\beta}) - \nabla_{\alpha}(hu_{\beta})$, called the **vorticity 2-form**. The fluid equation of motion (3.75) has been popularized by Lichnerowicz [75, 76] and Carter [34], when treating relativistic hydrodynamics by means of Cartan's exterior calculus (see e.g. Ref. [45] for an introduction).

Equation (3.74) [or (3.75)] is more useful than the original Euler equation (3.71). It leads easily to the relativistic generalization of the classical Bernoulli theorem (§ 3.4.2) and to a first integral of motion for a rotating star (§ 3.4.3).

3.4.2 Bernoulli theorem

Equation (3.74) is an identity between 1-forms. Applying these 1-forms to the stationarity Killing vector $\vec{\xi}$ (i.e. contracting (3.74) with ξ^{α}), we get successively

$$\xi^{\nu} u^{\mu} \nabla_{\mu} (h u_{\nu}) + \underbrace{\xi^{\nu} \nabla_{\nu} h}_{0} = 0,$$

$$u^{\mu} \nabla_{\mu} (h u_{\nu} \xi^{\nu}) - h u_{\nu} u^{\mu} \nabla_{\mu} \xi^{\nu} = 0,$$

$$u^{\mu} \nabla_{\mu} (h u_{\nu} \xi^{\nu}) - h \underbrace{u^{\mu} u^{\nu} \nabla_{\mu} \xi_{\nu}}_{0} = 0,$$

$$u^{\mu} \nabla_{\mu} (h u_{\nu} \xi^{\nu}) = 0.$$

Note that $\xi^{\nu}\nabla_{\nu}h = 0$ stems from the stationarity of the fluid flow and $u^{\mu}u^{\nu}\nabla_{\mu}\xi_{\nu} = 0$ from Killing equation (2.4). We thus have

$$\nabla_{\vec{u}}(h\vec{u}\cdot\vec{\xi}) = 0.$$
(3.76)

In other words, the scalar quantity $h\vec{u} \cdot \vec{\xi}$ is constant along any given fluid line. This results constitutes a relativistic generalization of the classical Bernoulli theorem. To show it, let us first recast Eq. (3.76) in an alternative form. Combining Eq. (3.30) with Eq. (2.41), we get (using $\vec{n} \cdot \vec{n} = -1$, $\vec{n} \cdot \vec{\chi} = 0$ and $\vec{n} \cdot \vec{U} = 0$)

$$h\vec{\boldsymbol{u}}\cdot\boldsymbol{\boldsymbol{\xi}} = h\Gamma(\vec{\boldsymbol{n}}+\vec{\boldsymbol{U}})\cdot(N\vec{\boldsymbol{n}}-\omega\vec{\boldsymbol{\chi}}) = -h\Gamma N\left(1+\frac{\omega}{N}\vec{\boldsymbol{\chi}}\cdot\vec{\boldsymbol{U}}\right).$$
(3.77)

Accordingly, by taking the logarithm of $-h\vec{u}\cdot\vec{\xi}$, we obtain that property (3.76) is equivalent to

$$H + \nu + \ln \Gamma + \ln \left(1 + \frac{\omega}{N} \vec{\chi} \cdot \vec{U} \right) = \text{const along a fluid line}, \qquad (3.78)$$

where we have introduced the *log-enthalpy*

$$H := \ln\left(\frac{h}{m_{\rm b}}\right),\tag{3.79}$$

 $m_{\rm b}$ being the mean baryon mass : $m_{\rm b} \simeq 1.66 \times 10^{-27}$ kg. Defining the fluid internal energy density by

$$\varepsilon_{\rm int} := \varepsilon - m_{\rm b} n_{\rm b} \tag{3.80}$$

we have [cf. (3.73)]

$$H = \ln\left(1 + \frac{\varepsilon_{\rm int} + p}{m_{\rm b} n_{\rm b}}\right). \tag{3.81}$$

At the Newtonian limit,

$$\frac{\varepsilon_{\rm int} + p}{m_{\rm b} n_{\rm b}} \ll 1,$$

and $m_{\rm b}n_{\rm b} \simeq \rho$ (the mass density), so that H tends towards the (non-relativistic) specific enthalpy:

$$H \simeq \frac{\varepsilon_{\rm int} + p}{\rho} \, {}_{\rm Newt.} \tag{3.82}$$

Besides, thanks to (3.35) and $U^2 \ll 1$, we have $\ln \Gamma \simeq U^2/2$. Moreover we have already seen that ν tends towards the Newtonian gravitational potential Φ [Eq. (3.40)]. In addition, at the Newtonian limit, $\omega = 0$. Consequently, the Newtonian limit of (3.78) is

$$H + \Phi + \frac{U^2}{2} = \text{const along a fluid line}, \qquad (3.83)$$

which is nothing but the classical Bernoulli theorem.

The general relativistic Bernoulli theorem (3.76) has been first derived by Lichnerowicz in 1940 [73, 74]. The special relativistic version had been obtained previously by Synge in 1937 [99].

Remark : That a symmetry (here stationarity, via the Killing vector $\vec{\xi}$) gives rise to a conserved quantity [Eq. (3.78)] is of course a manifestation of the *Noether theorem*. We will encounter another one in § 4.6.1.

To establish (3.76) we have used nothing but the fact that the flow obeys the symmetry and $\vec{\xi}$ is a Killing vector. For a flow that is axisymmetric, we thus have the analogous property

$$\nabla_{\vec{u}}(h\vec{u}\cdot\vec{\chi})=0.$$
(3.84)

The quantity $h\vec{u} \cdot \vec{\chi}$ is thus conserved along the fluid lines. Thanks to (3.30) and $\vec{n} \cdot \vec{\chi} = 0$, we may write it as

$$h\vec{\boldsymbol{u}}\cdot\vec{\boldsymbol{\chi}} = h\Gamma\vec{\boldsymbol{\chi}}\cdot\vec{\boldsymbol{U}} = h\Gamma B^2 r^2 \sin^2\theta \, U^{\varphi}.$$
(3.85)

At the Newtonian limit, $h \to 1$, $\Gamma \to 1$, $B \to 1$ and $U^{\varphi} \simeq \dot{\varphi}$, so that the conserved quantity along each fluid line is the specific angular momentum about the rotation axis, $r^2 \sin^2 \theta \dot{\varphi}$.

Remark : It is well known that, along a timelike geodesic, the conserved quantities associated with the Killing vectors $\vec{\xi}$ and $\vec{\chi}$ are $\vec{u} \cdot \vec{\xi}$ and $\vec{u} \cdot \vec{\chi}$ [82, 104]. Here we have instead $h\vec{u} \cdot \vec{\xi}$ and $h\vec{u} \cdot \vec{\chi}$, for the fluid lines are not geodesics, except when p = 0. In the latter case, h reduces to a constant (typically $m_{\rm b}$, cf. Eq. (3.73) and Eq. (3.80) with $\varepsilon_{\rm int} = 0$) and we recover the classical result.

3.4.3 First integral of motion

In the derivation of the Bernoulli theorem, we have assumed a general stationary fluid. Let us now focus to the case of a rotating star, namely of a circular fluid motion around the rotation $axis^4$. The fluid 4-velocity takes then the form (2.25):

$$\vec{\boldsymbol{u}} = u^t \vec{\boldsymbol{k}}, \qquad (3.86)$$

with

$$\vec{k} := \vec{\xi} + \Omega \vec{\chi}. \tag{3.87}$$

Note that if Ω is a constant, \vec{k} is a Killing vector: it trivially satisfies Killing equation since $\vec{\xi}$ and $\vec{\chi}$ both do. \vec{u} is then collinear to a Killing vector and one says that the star is undergoing *rigid rotation*. If Ω is not constant, the star is said to be in *differential rotation*.

To derive the first integral of motion, it is convenient to start from the fluid equation of motion in the Carter-Lichnerowicz form (3.75). Thanks to the symmetry of the Christoffel symbols (1.19) with respect to their last two indices, we may replace the covariant derivatives by partial ones in Eq. (3.75):

$$u^{\mu} \left[\frac{\partial}{\partial x^{\mu}} (hu_{\alpha}) - \frac{\partial}{\partial x^{\alpha}} (hu_{\mu}) \right] = 0.$$
(3.88)

Assuming a circular motion, i.e. \vec{u} of the form (3.86), we have $u^{\mu} = (u^t, 0, 0, u^t \Omega)$, so that

$$u^{\mu}\frac{\partial}{\partial x^{\mu}}(hu_{\alpha}) = u^{t}\left[\frac{\partial}{\partial t}(hu_{\alpha}) + \Omega\frac{\partial}{\partial\varphi}(hu_{\alpha})\right] = 0.$$

Hence Eq. (3.88) reduces to (after division by u^t)

$$\frac{\partial}{\partial x^{\alpha}}(hu_t) + \Omega \frac{\partial}{\partial x^{\alpha}}(hu_{\varphi}) = 0,$$

or equivalently

$$\frac{\partial}{\partial x^{\alpha}} [h(u_t + \Omega u_{\varphi})] - hu_{\varphi} \frac{\partial \Omega}{\partial x^{\alpha}} = 0$$

Noticing that $u_t = \vec{u} \cdot \vec{\xi}$ and $u_{\varphi} = \vec{u} \cdot \vec{\chi}$, we may rewrite the above result as

$$\nabla(h\vec{u}\cdot\vec{k}) - h\vec{u}\cdot\vec{\chi}\,\nabla\Omega = 0. \tag{3.89}$$

Dividing by $h\vec{u}\cdot\vec{k}$, we get

$$\nabla \ln(-h\vec{u}\cdot\vec{k}) - \frac{\vec{u}\cdot\vec{\chi}}{\vec{u}\cdot\vec{k}}\nabla\Omega = 0.$$
(3.90)

Remark : The minus sign in the logarithm is justified by the fact, that since \vec{u} and \vec{k} are both future directed timelike vectors, $\vec{u} \cdot \vec{k} < 0$.

⁴For more general motions see § VI.E of [50].

The integrability condition of Eq. (3.90) is either (i) $\Omega = \text{const}$ (rigid rotation) or (ii) the factor in front of $\nabla \Omega$ is a function of Ω :

$$-\frac{\vec{u}\cdot\vec{\chi}}{\vec{u}\cdot\vec{k}} = F(\Omega).$$
(3.91)

We shall discuss these two cases below. But before proceeding, let us give an equivalent form of Eq. (3.90), based on the *specific angular momentum*

$$\ell := -\frac{\vec{u} \cdot \vec{\chi}}{\vec{u} \cdot \vec{\xi}} = -\frac{u_{\varphi}}{u_t}.$$
(3.92)

This quantity is (minus) the quotient of the two Bernoulli quantities discussed in § 3.4.2. It is thus conserved along any fluid line in a stationary and axisymmetric spacetime, irrespective of the fluid motion. Its name stems from the fact that ℓ is the "angular momentum" (per unit mass) $h\vec{u} \cdot \vec{\chi}$ divided by the "energy" (per unit mass) $-h\vec{u} \cdot \vec{\xi}$. By combining (3.77) with (3.85) and $U^{\varphi} = (\Omega - \omega)/N$ [Eq. (3.31)], we get

$$\ell = \frac{B^2(\Omega - \omega)r^2 \sin^2 \theta}{N^2 + B^2 \omega (\Omega - \omega)r^2 \sin^2 \theta}.$$
(3.93)

At the Newtonian limit, $B \to 1$, $N \to 1$, $\omega \to 0$ and $\ell \simeq \Omega r^2 \sin^2 \theta$.

Since $\vec{u} \cdot \vec{k} = u_t(1 - \Omega \ell)$, we may rewrite the equation of motion (3.90) as

$$\boldsymbol{\nabla} \ln[-hu_t(1-\Omega\ell)] + \frac{\ell}{1-\Omega\ell} \boldsymbol{\nabla}\Omega = 0.$$
(3.94)

Besides, we have $u_{\mu}u^{\mu} = u_t u^t + u_{\varphi}u^{\varphi} = u^t(u_t + \Omega u_{\varphi}) = u^t u_t(1 - \Omega \ell)$, so that the normalization $u_{\mu}u^{\mu} = -1$ leads to

$$u_t(1 - \Omega\ell) = -\frac{1}{u^t}$$

Therefore, Eq. (3.94) can be recast as

$$\boldsymbol{\nabla} \ln\left(\frac{h}{u^t}\right) + \frac{\ell}{1 - \Omega\ell} \boldsymbol{\nabla}\Omega = 0$$
(3.95)

This is a variant of the equation of motion (3.90).

Rigid rotation

If $\Omega = \text{const}$, then $\nabla \Omega = 0$ and Eq. (3.90) leads immediately to the first integral of motion

$$\ln(-h\vec{\boldsymbol{u}}\cdot\vec{\boldsymbol{k}}) = \text{const.} \tag{3.96}$$

Thanks to (3.86) and (3.31), we have

$$\vec{\boldsymbol{u}} \cdot \vec{\boldsymbol{k}} = \underbrace{(\boldsymbol{u}^t)}_{\Gamma/N}^{-1} \underbrace{\vec{\boldsymbol{u}} \cdot \vec{\boldsymbol{u}}}_{-1} = -\frac{N}{\Gamma}, \qquad (3.97)$$

so that the first integral (3.96) becomes

$$H + \nu - \ln \Gamma = \text{const}.$$
(3.98)

This first integral of motion has been obtained first in 1965 by Boyer [25] for incompressible fluids⁵ and generalized to compressible fluids by Hartle & Sharp (1965) [59] and Boyer & Lindquist (1966) [27]. Note the difference of sign in front of $\ln \Gamma$ with respect to the Bernoulli theorem (3.78).

Remark : Another important difference is that (3.78) provides a constant along each fluid line, but this constant may vary from one fluid line to another one, whereas (3.98) involves a constant throughout the entire star. However, (3.98) requires the fluid to be in a pure circular motion, while the Bernoulli theorem (3.78) is valid for any stationary flow.

The Newtonian limit of (3.98) is readily obtained since $\nu \simeq \Phi$ and $\ln \Gamma \simeq U^2/2$ (cf. § 3.4.2); it reads

$$H + \Phi - \frac{U^2}{2} = \text{const} \qquad (3.99)$$
Newt.

Again notice the change of sign in front of $U^2/2$ with respect to the Bernoulli expression (3.83). Notice also that $U^2 = \Omega^2 r^2 \sin^2 \theta$ [Eq. (3.41)] and that

$$\Phi_{\text{tot}} := \Phi - \frac{1}{2} \Omega^2 r^2 \sin^2 \theta \tag{3.100}$$

is the total potential (i.e. that generating the gravitational force and the centrifugal one) in the frame rotating at the angular velocity Ω about the rotation axis.

Differential rotation

Equation (3.90) gives, thanks to (3.79), (3.91) and (3.97),

$$\nabla (H + \nu - \ln \Gamma) + F(\Omega) \nabla \Omega = 0.$$

We deduce immediately the first integral of motion :

$$H + \nu - \ln \Gamma + \int_0^{\Omega} F(\Omega') d\Omega' = \text{const}.$$
(3.101)

Remark : The lower boundary in the above integral has been set to zero but it can be changed to any value: this will simply change the value of the constant in the right-hand side.

Let us make explicit Eq. (3.91), by means of respectively Eqs. (3.97), (3.30), (3.31), (3.35) and (3.32):

$$F(\Omega) = -\frac{\vec{u} \cdot \vec{\chi}}{\vec{u} \cdot \vec{k}} = \frac{\Gamma}{N} \Gamma(\vec{n} + \vec{U}) \cdot \vec{\chi} = \frac{\Gamma^2}{N} \vec{U} \cdot \vec{\chi} = \frac{\Gamma^2}{N^2} (\Omega - \omega) \vec{\chi} \cdot \vec{\chi}$$
$$= \frac{1}{N^2 (1 - U^2)} (\Omega - \omega) B^2 r^2 \sin^2 \theta = \frac{B^2 (\Omega - \omega) r^2 \sin^2 \theta}{N^2 [1 - (B/N)^2 (\Omega - \omega)^2 r^2 \sin^2 \theta]}.$$

Hence

$$F(\Omega) = \frac{B^2(\Omega - \omega)r^2 \sin^2 \theta}{N^2 - B^2(\Omega - \omega)^2 r^2 \sin^2 \theta}.$$
(3.102)

⁵More precisely, the first integral obtained by Boyer is (within our notations) $N^2(1-U^2) = \text{const}/h^2$. Taking the square root and the logarithm, we obtain (3.98).

At the Newtonian limit, this relation reduces to

$$F(\Omega) = \Omega r^2 \sin^2 \theta$$
 Newt. (3.103)

and (3.101) to

$$H + \Phi - \frac{U^2}{2} + \int_0^{\Omega} F(\Omega') d\Omega' = \text{const} \qquad (3.104)$$
Newt.

Equation (3.103) implies that Ω must be a function of the distance from the rotation axis:

$$\Omega = \Omega(r\sin\theta)$$
 Newt. (3.105)

We thus recover a well known result for Newtonian differentially rotating stars, the so-called **Poincaré-Wavre theorem** (see e.g. § 3.2.1 of Ref. [101]). In the general relativistic case, once some choice of the function F is made, one must solve Eq. (3.102) in Ω to get the value of Ω at each point. The first integral (3.101) has been first written⁶ by Boyer (1966) [26]. The relation (3.102) has been presented by Bonazzola & Machio (1971) [23] (see also the work by Abramowicz (1971, 1974) [1, 2]).

From the alternative form (3.95) of the equation of fluid motion, we get, as an integrability condition, that $\ell/(1 - \Omega \ell)$ must be a function of Ω , i.e. that ℓ itselft must be a function of Ω :

$$\ell = \ell(\Omega). \tag{3.106}$$

The relation between this function and F is obtained by comparing (3.94) with (3.90):

$$F(\Omega) = \frac{\ell(\Omega)}{1 - \Omega\ell(\Omega)} \iff \ell(\Omega) = \frac{F(\Omega)}{1 + \Omega F(\Omega)}.$$
(3.107)

3.4.4 Stellar surface and maximum rotation velocity

Let us consider a rigidly rotating star and rewrite the first integral of motion (3.98) as

$$H = H_{\rm c} + \nu_{\rm c} - \nu + \ln\Gamma, \qquad (3.108)$$

where H_c and ν_c are the values of H and ν at r = 0 [we have $\ln \Gamma_c = 0$ since U = 0 at r = 0 by Eq. (3.32)]. The surface of the star is defined by the vanishing of the pressure:

stellar surface:
$$p = 0$$
, (3.109)

which expresses the local equilibrium with respect to the ambient vacuum. Let H_0 be the value of H corresponding to p = 0 (usually, $H_0 = 0$). As a solution of the Poisson-like equation (3.14), ν is an increasing function of r, from $\nu_c < 0$ to $\nu = 0$ at $r = +\infty$. For instance, at the Newtonian limit and in spherical symmetry, $\nu = -M/r$ outside the star. Therefore $-\nu$ is a decreasing function of r and if $\ln \Gamma = 0$ (no rotation), (3.108) implies that H is a decreasing function of r as well. Provided that $H_c > H_0$, it always reaches H_0 at some point, thereby defining the surface of the star. If the star is rotating, $\ln \Gamma$ is an increasing function of r. It takes its maximum value

⁶in the equivalent form $N^2(1-U^2) = [1+\Gamma(\Omega)]^2/h^2$, the link between the functions $\Gamma(\Omega)$ and $F(\Omega)$ being $\ln[1+\Gamma(\Omega)] = -\int_0^{\Omega} F(\Omega') d\Omega'$

in the equatorial plane $\theta = \pi/2$. For instance, for a Newtonian star, $\ln \Gamma = (\Omega^2/2)r^2 \sin^2 \theta$. If Ω is too large, it could be that $\ln \Gamma$ compensate the decay of $-\nu$ in such a way that H remains always larger than H_0 . Therefore, for a given value of H_c , there exists a maximum rotation speed. Physically this corresponds to the fluid particles reaching the orbital Keplerian velocity at the stellar equator. For this reason, the maximal value of Ω is called the *Keplerian limit* and denoted $\Omega_{\rm K}$.

3.5 Numerical resolution

Having established all the relevant equations in the preceding sections, let us now discuss briefly their numerical resolution to get a model of a rotating star.

3.5.1 The self-consistent-field method

To be specific, we consider rigidly rotating stars: $\Omega = \text{const}$, but the following discussion can be adapted to take into account differential rotation. A standard algorithm to numerically construct a rotating stellar model is the following one. Choose

• a barotropic EOS, of the form

$$\varepsilon = \varepsilon(H)$$
 and $p = p(H)$, (3.110)

assuming that H = 0 corresponds to p = 0;

- some central value H_c of the log-enthalpy H;
- some value for the constant angular velocity Ω .

In addition assume some values for the four metric functions N, ω , A and B. These may be crude values, such as the flat spacetime ones: N = A = B = 1 and $\omega = 0$. Next, initialize U to zero and the enthalpy to a crude profile, like $H = H_c(1 - r^2/R^2)$ where R is some radius chosen, also crudely, around the expected radius of the final model. Then

- 1. Via the EOS (3.110), evaluate ε and p. The surface of the star is then defined by p = 0.
- 2. From U, Γ, ε and p, compute via Eqs. (3.36)-(3.38) the matter sources $E, p_{\varphi}, S, S_r^r, S_{\theta}^{\theta}, S_{\varphi}^{\varphi}$ that appear in the right-hand side of Einstein equations.
- 3. Solve the Einstein equations (3.14)-(3.17) as flat Poisson-like equations, using the current value of ν , ω , A and B on their right-hand sides, thereby getting new values of $N = \exp \nu$, ω , A and B.
- 4. Compute the velocity field from Eq. (3.32): $U = (B/N)(\Omega \omega)r\sin\theta$; evaluate the Lorentz factor via Eq. (3.35): $\Gamma = (1 U^2)^{-1/2}$.
- 5. Use the first integral of fluid motion in the form (3.108):

$$H = H_{\rm c} + \nu_{\rm c} - \nu + \ln \Gamma$$

to compute H in all space. Go to step 1.

In practice, this method leads to a unique solution for a given value of the input parameters (H_c, Ω) and a fixed EOS.

The above method is called the *self-consistent-field method* (SCF) and was introduced for computing Newtonian rotating stars by Ostriker & Mark (1968) [84] (see Ref. [88] for some historical account). The first application of this method to compute rapidly rotating stellar models in full general relativity, along the lines sketched above is due to Bonazzola & Maschio (1971) [23].

Remark : The procedure described above is only a sketch of the actual algorithm implemented in a numerical code; the latter is generally more complicated, involving some relaxation, progressive increase of Ω from null value, convergence to a given mass, etc.

The mathematical analysis of the self-consistent-field method applied to the Einstein equations (3.14)-(3.17) has been performed by Schaudt & Pfister [92, 91, 86]. They proved the exponential convergence of the method and that the exterior and interior Dirichlet problem for relativistic rotating stars is solvable, under some conditions on the boundary data. The full mathematical demonstration of existence of rotating fluid stars in general relativity has been given by Heilig in 1995 [62], by a method different from the self-consistent-field, and only for sufficiently small angular velocities Ω . Let us stress that, up to now, we do not know any exact solution describing both the interior and the exterior of a rotating star in general relativity (see e.g. [79, 93] for a discussion).

3.5.2 Numerical codes

The first numerical models of rotating relativistic stars have been computed by Hartle & Thorne (1968) [61] in the approximation of slow rotation (cf. § 3.2.5). The first rapidly rotating models were obtained by Bonazzola & Maschio (1971) [23] using a formulation very close to that presented here, namely based on Lewis-Papapetrou coordinates (the cylindrical version of QI coordinates, cf. \S 2.2.2) and applying the self-consistent-field method to a system of equations similar to (3.14)-(3.17) (basically using the variable $\sqrt{-g_{tt}}$ instead of N). All the numerical codes developed since then have been based on the self-consistent-field method. Almost all make use of QI coordinates, an exception being the code of Lin & Novak (2006) [77] based on Dirac gauge. In 1972, Wilson [106] used the Bardeen-Wagoner formulation [14] (cf. \S 3.2.5) to compute models of differentially rotating stars without an explicit EOS. In 1974 Bonazzola & Schneider (1974) [24] improved Bonazzola & Maschio's code and computed the first models models of rapidly rotating relativistic stars constructed on an explicit EOS (an ideal Fermi gas of neutron). In 1975, Butterworth & Ipser [29, 30] developed a code based on the Bardeen-Wagoner formulation and computed homogeneous rotating bodies [29, 30] as well as polytropes [28]. Friedman, Ipser & Parker (1986, 1989) [42, 43] applied their method to some realistic (i.e. based onto detailed microphysics calculations) EOS. This study has been extended by Lattimer et al. (1990) [70] to include more EOS.

In 1989, Komatsu, Eriguchi & Hachisu (KEH) [66] developed a new code, also based on the Bardeen-Wagoner formulation, and applied it to differentially rotating polytropes [67]. Their method has been improved by Cook, Shapiro & Teukolsky (CST) (1992,1994) [37, 38], by introducing the radial variable $s = r/(r + r_{eq})$, where r_{eq} is the r coordinate of the stellar equator, in order that the computational domain extends to spatial infinity — the only place where the boundary conditions are known in advance [Eq. (3.23)]. In 1995, Stergioulas & Friedman [96]

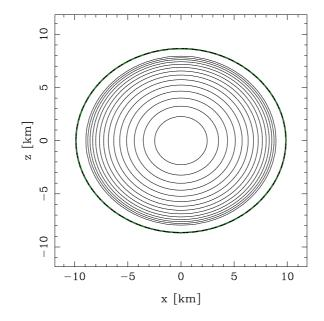


Figure 3.1: Isocontours of the proper energy density ε in the meridional plane $\varphi = 0$ for the rotating neutron star model discussed in § 3.5.3. The coordinates (x, z) are defined by $x := r \sin \theta$ and $z := r \cos \theta$. The thick solid line marks the surface of the star.

developed their own code based on the CST scheme, improving the accuracy, leading to the famous public domain code rns [113].

In 1993, Bonazzola, Gourgoulhon, Salgado & Marck (BGSM) [22] developed a new code based a formulation very close to that presented here (cf. § 3.2.5), using spectral methods [53], whereas all previous codes employed finite differences. This code has been improved in 1998 [21, 49] (by introducing numerical domains adapted to the surface of the star) and incorporated into the LORENE library, to become the public domain code nrotstar [112]. It is presented briefly in Appendix B.

In 1998, Nozawa et al. [83] have performed a detailed comparison of the KEH code, the **rns** code and the BGSM code, showing that the relative difference between **rns** and BGSM is of the order of 10^{-4} (at most 10^{-3} in some extreme cases). The relative difference between KEH and BGSM is only of the order 10^{-3} to 10^{-2} . This is due to the finite computational domain used by KEH, implying approximate boundary conditions for some finite value of r. On the contrary, thanks to some compactification, both **rns** and BGSM are based on a computational domain that extends to $r = +\infty$ where the exact boundary conditions (3.23) can be imposed.

A new multi-domain spectral code has been developed by Ansorg, Kleinwaechter & Meinel (AKM) in 2002 [8, 6]. It is extremely accurate, leading to rotating stellar models to machine accuracy (i. e. 10^{-15} for 16-digits computations). It is has been used recently to compute sequences of differentially rotating stars, with a very high degree of differential rotating, leading to toroidal stellar shapes [7].

For a more extended discussion of the numerical codes, see the review article by Stergioulas [95]. In particular, a comparison between the AKM, KEH, BGSM, rns and Lorene/rotstar codes can be found in Table 2 of that article.

Gravitational mass M	$1.400M_{\odot}$
Baryon mass $M_{\rm b}$	$1.542M_{\odot}$
Rotation frequency $\Omega/(2\pi)$	716 Hz
Central log-enthalpy $H_{\rm c}$	$0.2262 c^2$
Central proper baryon density $n_{\rm b,c}$	$0.5301 \ {\rm fm}^{-3}$
Central proper energy density $\varepsilon_{\rm c}$	5.7838 $\rho_{\rm nuc} c^2$
Central pressure $p_{\rm c}$	$0.8628 \ \rho_{ m nuc} c^2$
Coordinate equatorial radius $r_{\rm eq}$	$9.867 \mathrm{km}$
Coordinate polar radius $r_{\rm p}$	$8.649~\mathrm{km}$
Axis ratio $r_{\rm p}/r_{\rm eq}$	0.8763
Circumferential equat. radius $R_{\rm circ}$	12.08 km
Compactness $GM/(c^2 R_{\rm circ})$	0.1711
Angular momentum J	$0.7238 \; GM_{\odot}^2/c$
Kerr parameter $cJ/(GM^2)$	0.3693
Moment of inertia I	$1.417 \times 10^{38} \mathrm{kg} \mathrm{m}^2$
Kinetic energy ratio T/W	0.0348
Velocity at the equator $U_{\rm eq}$	0.1967c
Redshift from equator, forward z_{eq}^{f}	-0.01362
Redshift from equator, backward z_{eq}^{b}	0.5529
Redshift from pole $z_{\rm p}$	0.2618

Table 3.1: Properties of the rotating neutron star model presented in § 3.5.3; $M_{\odot} := 1.989 \times 10^{30}$ kg, $\rho_{\rm nuc} := 1.66 \times 10^{17}$ kg m⁻³.

3.5.3 An illustrative solution

In order to provide some view of the various fields in a relativistic rotating star, we present here some plots from a numerical solution⁷ obtained by the Lorene/nrotstar code described in Appendix B. The solution corresponds to a neutron star of mass $M = 1.4 M_{\odot}$ rigidly rotating at the frequency $\Omega/(2\pi) = 716$ Hz. This value has been chosen for it is the highest one among observed neutron stars: it is achieved by the pulsar PSR J1748-2446ad discovered in 2006 [63]. The EOS is the following one (see [55] for details):

- for the core: the model A18+ δv +UIX* of Akmal, Pandharipande & Ravenhall (1998) [3], describing a matter of neutrons, protons, electrons and muons via a Hamiltonian including two-body and three-body interactions, as well as relativistic corrections;
- for the inner crust: the SLy4 model of Douchin & Haensel [41];
- for the outer crust: the Haensel & Pichon (1994) model [54], which is based on the experimental masses of neutron rich nuclei.

A global (coordinate-based) view of the star is provided in Fig. 3.1 and some of its global properties are listed in Table 3.1. All these quantities are properly defined in Chap. 4. The metric functions N, ω and A are displayed in Figs. 3.2, 3.3 and 3.4 respectively. It appears that

 $^{^7{\}rm This}$ solution can be reproduced by using the parameter files stored in the directory Lorene/Codes/Nrotstar/Parameters/GR/APR_1.4Msol_716Hz

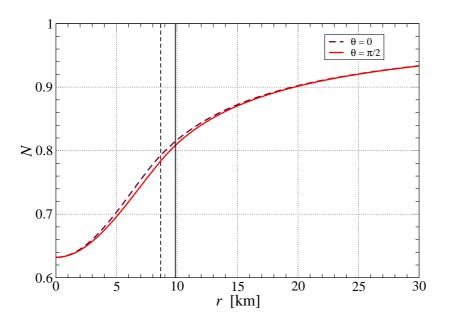


Figure 3.2: Profile of the lapse function N in two different directions: $\theta = 0$ (rotation axis, dashed line) and $\theta = \pi/2$ (equatorial plane, solid line). The vertical solid line (resp. dashed line) marks the location of the stellar surface in the equatorial plane (resp. along the rotation axis).

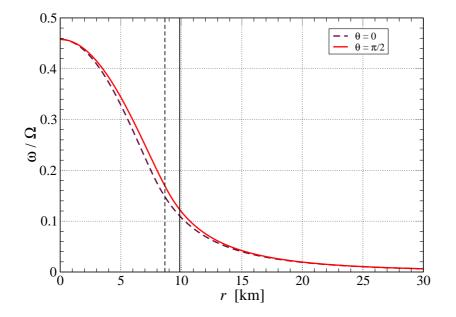


Figure 3.3: Same as Fig. 3.2 but for the shift vector component $\omega = -\beta^{\varphi}$.

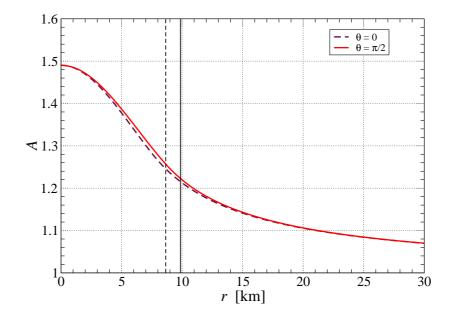


Figure 3.4: Same as Fig. 3.2 but for the metric coefficient A.

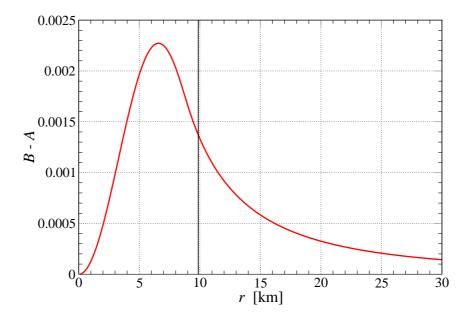


Figure 3.5: Difference between the metric coefficients B and A in the equatorial plane. The vertical solid line marks the location of the stellar surface in that plane.

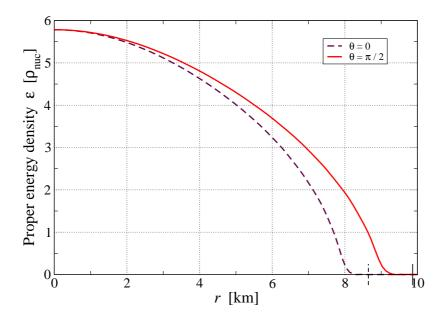


Figure 3.6: Profile of the fluid proper energy density ε in two different directions: $\theta = 0$ (rotation axis, dashed line) and $\theta = \pi/2$ (equatorial plane, solid line). The small vertical solid line (resp. dashed line) marks the location of the stellar surface in the equatorial plane (resp. along the rotation axis). $\rho_{\text{nuc}} := 1.66 \times 10^{17} \text{ kg m}^{-3}$.

the deviations from the flat space values $(N = 1, \omega = 0 \text{ and } A = 1)$ are maximal at the stellar center. One may also check on these figures the tendency to fulfill the boundary conditions (3.23) when $r \to +\infty$. Moreover, the faster decay of ω [in $1/r^3$, cf. Eq. (3.27)] with respect to that of A [in 1/r, cf. (3.63)] is clearly apparent.

Remark : Figures 3.2 to 3.4 have been truncated at r = 30 km for graphical convenience, but the computational domain of the Lorene/nrotstar code extends to $r = +\infty$.

The metric function B turns out to be very close to A: on the rotation axis, it is exactly equal to A [cf. Eq. (2.36)] and, in the equatorial plane, the difference B - A is at most 2.3×10^{-3} , as shown in Fig. 3.5.

Two fluid quantities are displayed in Figs. 3.6 and 3.7: the proper energy density ε and the fluid velocity U with respect to the ZAMO [cf. Eqs. (3.32) and (3.33)]. In the first figure, note the presence of the neutron star crust, of width ~ 0.4 km for $\theta = 0$ and ~ 0.6 km for $\theta = \pi/2$. The profile of U shown in Fig. 3.7 is deceptively simple: it looks very close to the Newtonian profile Ωr [Eq. (3.41) with $\theta = \pi/2$], with one difference however: the mean slope is not Ω but ~ 1.3 Ω . This slope is approximately constant due to some numerical compensation of the two factors B/N and $(1 - \omega/\Omega)$ that appear in Eq. (3.32) once rewritten as $U = (B/N)(1 - \omega/\Omega) \Omega r$. Indeed B/N is a decreasing function of r, taking the values 2.36 at r = 0 and 1.52 at $r = r_{\rm eq}$. On the contrary, $1 - \omega/\Omega$ is an increasing function, taking the values 0.54 at r = 0 and 0.87 at $r = r_{\rm eq}$. This results in $(B/N)(1 - \omega/\Omega)$ taking almost the same values r = 0 and $r = r_{\rm eq}$ (1.27 and 1.32 respectively), hence the straight behavior of the plot of U(r). Notice that at the stellar surface, U is a non-negligible fraction of the velocity of light: $U \simeq 0.2 c$.

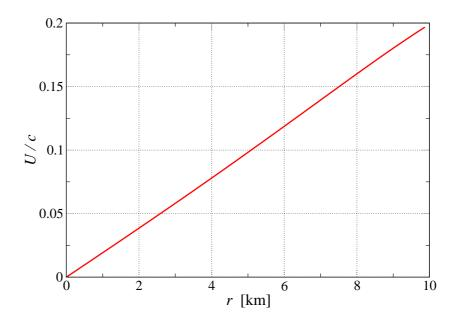


Figure 3.7: Profile of the norm U of the fluid velocity with respect to the ZAMO, in the equatorial plane.

Chapter 4

Global properties of rotating stars

Contents

4.1	Total baryon number	59
4.2	Mass	60
4.3	Virial identities	63
4.4	Angular momentum	65
4.5	Circumferential radius	66
4.6	Redshifts	67
4.7	Orbits around the star	70

4.1 Total baryon number

The baryon 4-current is

$$\vec{j}_{\rm b} = n_{\rm b}\vec{u},\tag{4.1}$$

where $n_{\rm b}$ is the baryon number density in the fluid frame and \vec{u} is the fluid 4-velocity. For a stellar model computed along the method sketched in § 3.5.1, $n_{\rm b}$ is obtained from the log-enthalpy H and the EOS (3.110) via the formula

$$n_{\rm b} = \frac{\varepsilon + p}{m_{\rm b}} \exp(-H),\tag{4.2}$$

which is easily deduced from Eqs. (3.79) and (3.73). The baryon 4-current obeys the conservation equation (3.70):

$$\nabla_{\mu} j_{\rm b}^{\mu} = 0. \tag{4.3}$$

Thanks to this property, it can be shown, via the Gauss-Ostrogradski theorem, that the integral

$$\mathcal{N} := -\int_{\Sigma_t} \vec{\boldsymbol{j}}_{\rm b} \cdot \vec{\boldsymbol{n}} \sqrt{\gamma} \, dx^1 \, dx^2 \, dx^3 \tag{4.4}$$

is independent of the hypersurface Σ_t , i.e. of the slicing $(\Sigma_t)_{t\in\mathbb{R}}$ of spacetime. It gives the **total number of baryons** in the star. Note that, by definition of the baryon 4-current, the integrand, $n_{\rm b}^* = -\vec{\boldsymbol{j}}_{\rm b} \cdot \vec{\boldsymbol{n}}$, is nothing but the baryon number density as measured by the ZAMO, whose 4velocity is $\vec{\boldsymbol{n}}$. Thanks to the relation $\Gamma = -\vec{\boldsymbol{n}} \cdot \vec{\boldsymbol{u}}$ [Eq. (3.34)], we have $n_{\rm b}^* = \Gamma n_{\rm b}$. Choosing $(x^1, x^2, x^3) = (r, \theta, \varphi)$, we have in addition $\sqrt{\gamma} = A^2 B r^2 \sin \theta$ [Eq. (3.3)], so that expression (4.4) can be explicited as

$$\mathcal{N} = \int_{\Sigma_t} \Gamma n_{\rm b} A^2 B r^2 \sin \theta \, dr \, d\theta \, d\varphi \,. \tag{4.5}$$

We may convert \mathcal{N} to a mass, by multiplying it by the mean baryon mass $m_{\rm b} \simeq 1.66 \times 10^{-27}$ kg :

$$M_{\rm b} := m_{\rm b} \mathcal{N} \,. \tag{4.6}$$

 $M_{\rm b}$ is called the **baryon mass** of the star.

4.2 Mass

Due to the mass-energy equivalence, the mass of the star must involve all forms of energy, including the gravitational field energy. Now the latter is not localizable (as a consequence of the Equivalence Principle): there is no "energy density" of the gravitational field. This implies that the mass of the star cannot be defined as a integral over Σ_t of some "mass density" as in (4.4), which gives the \mathcal{N} as the integral of the baryon density $n_{\rm b}^* = -\vec{\mathbf{j}}_{\rm b} \cdot \vec{\mathbf{n}}$ over Σ_t .

The are two major concepts of mass in general relativity (see Refs. [46], [100], [64] for more details) : the *ADM mass* which applies to any asymptotically flat spacetime and the *Komar mass* which holds only for stationary spacetimes. In the present case, both coincide. We shall examine first the Komar mass definition.

4.2.1 Komar mass

Given the Killing vector $\boldsymbol{\xi}$ associated with stationarity, the *Komar mass* is

$$M := -\frac{1}{8\pi} \oint_{\mathscr{S}} \nabla^{\mu} \xi^{\mu} \, dS_{\mu\nu} \,, \tag{4.7}$$

where \mathscr{S} is any closed 2-surface (sphere) surrounding the star and $dS_{\mu\nu}$ is the area-element 2-form normal to \mathscr{S} . In the case where \mathscr{S} is entirely contained in the hypersurface Σ_t and is defined by r = const, it is spanned by the coordinates (θ, φ) and

$$dS_{\mu\nu} = (s_{\mu}n_{\nu} - s_{\nu}n_{\mu})\sqrt{q} \ d\theta \ d\varphi, \tag{4.8}$$

where the n_{μ} 's are given by (1.54), the s_{μ} 's are the covariant components of the unit normal \vec{s} of \mathscr{S} in (Σ_t, γ) and q is the determinant of the components q_{ab} of the metric induced by γ (or equivalently g) on \mathscr{S} . From the diagonal form (2.39) of γ , we have $\vec{s} = s^r \vec{\partial}_r$ and s^r is determined by the normalization condition $\vec{s} \cdot \vec{s} = 1$. Hence

$$s^{\alpha} = (0, A^{-1}, 0, 0)$$
 and $s_{\alpha} = (0, A, 0, 0).$ (4.9)

Since \mathscr{S} is defined by $\{t = \text{const}, r = \text{const}\}$, we read on (2.38) the following components of the metric q on \mathscr{S} :

$$q_{ab} \, dx^a \, dx^b = r^2 \left(A^2 d\theta^2 + B^2 \sin^2 \theta \, d\varphi^2 \right). \tag{4.10}$$

Hence

$$\sqrt{q} = ABr^2 \sin\theta. \tag{4.11}$$

Remark : The Komar mass as defined by (4.7) is the *flux integral* through \mathscr{S} of the type (2,0) tensor $\nabla \vec{\xi}$. In dimension 3, there is locally only one direction \vec{s} normal to a given sphere, so that instead of the normal 2-form (4.8), one considers the normal 1-form $dS_i = s_i \sqrt{q} \ d\theta \ d\varphi$; flux integrals are then defined for vectors, i.e. type (1,0) tensors. In the 4-dimensional spacetime (\mathscr{M}, g), there exists a whole plane of directions normal to the sphere and the vectors (\vec{n}, \vec{s}) which appear in (4.8) form a basis of that plane.

A priori the quantity M defined by (4.7) should depend on the choice of the surface \mathscr{S} . However, owing to the fact that $\vec{\xi}$ is a Killing vector, this is not the case, as long as \mathscr{S} is located outside the star. This was shown by Komar in 1959 [65]. To prove it, one may use the Gauss-Ostrogradski theorem, the Killing equation (2.4) and the Einstein equation (1.24) to rewrite the integral (4.7) as¹

$$M = 2 \int_{\Sigma_t} \left[\boldsymbol{T}(\boldsymbol{\vec{n}}, \boldsymbol{\vec{\xi}}) - \frac{1}{2} T \, \boldsymbol{\vec{n}} \cdot \boldsymbol{\vec{\xi}} \right] \sqrt{\gamma} \, dr \, d\theta \, d\varphi, \qquad (4.12)$$

where T is the energy-momentum tensor and $T := g^{\mu\nu}T_{\mu\nu}$ its trace with respect to g. From (4.12), it is clear that outside the support of T, i.e. outside the star, there is no contribution to M, hence the independency of M upon the choice of \mathscr{S} .

Expressing (4.7) in terms of 3+1 quantities, we get (cf. § 7.6.2 of [46] for details),

$$M = \frac{1}{4\pi} \oint_{\mathscr{S}} \left(s^i D_i N - K_{ij} s^i \beta^j \right) \sqrt{q} \, d\theta \, d\varphi.$$
(4.13)

In the present case, substituting (4.9) for s^i , (2.43)-(2.44) for K_{ij} , (2.37) for β^j and (4.11) for \sqrt{q} , we have

$$M = \frac{1}{4\pi} \oint_{\mathscr{S}} \left(\frac{\partial N}{\partial r} - \frac{B^2 r^2 \sin^2 \theta}{2N} \omega \frac{\partial \omega}{\partial r} \right) B r^2 \sin \theta \, d\theta \, d\varphi. \tag{4.14}$$

If we let the radius of the sphere extend to $+\infty$, then the term containing ω does no longer contribute to the integral, since (3.27) implies

$$r^2 \omega \frac{\partial \omega}{\partial r} = O\left(\frac{1}{r^5}\right).$$

Taking into account $B \to 1$ when $r \to +\infty$, we may then write

$$M = \frac{1}{4\pi} \lim_{\mathscr{S} \to \infty} \oint_{\mathscr{S}} \frac{\partial N}{\partial r} r^2 \sin \theta \, d\theta \, d\varphi \,, \tag{4.15}$$

where the limit means that the integral is to be taken on a sphere \mathscr{S} of radius $r \to +\infty$. Plugging the asymptotic behavior (3.26) of N into the above formula yields $K_0 = -M$, hence

$$N = 1 - \frac{M}{r} + O\left(\frac{1}{r^2}\right). \tag{4.16}$$

¹See e.g. \S 7.6.1 of [46] for the detailed demonstration.

Let us now turn to the volume expression of M provided by formula (4.12). Introducing in it the 3+1 decomposition (1.50) of the energy-momentum tensor, and making use of $\vec{\xi} = N\vec{n} + \vec{\beta}$ [Eq. (1.51)] with $\vec{\partial}_t = \vec{\xi}$, we get

$$M = \int_{\Sigma_t} \left[N(E+S) - 2p_i \beta^i \right] \sqrt{\gamma} \, dr \, d\theta \, d\varphi.$$
(4.17)

In the present case, taking into account expression (3.37) for p_i , (2.37) for β^i and (3.3) for $\sqrt{\gamma}$, we obtain

$$M = \int_{\Sigma_t} \left[N(E+S) + 2\omega B(E+p)Ur\sin\theta \right] A^2 Br^2 \sin\theta \, dr \, d\theta \, d\varphi \, . \tag{4.18}$$

At the Newtonian limit, only the term in $E \simeq \rho$ remains in this expression:

$$M = \int_{\Sigma_t} \rho r^2 \sin \theta \, dr \, d\theta \, d\varphi \, \bigg|_{\text{Newt.}}$$
(4.19)

Of course, we recognize the expression of the mass as the integral of the mass density ρ .

4.2.2 ADM mass

The **ADM** mass has been introduced by Arnowitt, Deser & Misner in 1962 [9] for any asymptotically flat spacelike hypersurface Σ_t . It is expressible as [46, 64]

$$M_{\rm ADM} = \frac{1}{16\pi} \lim_{\mathscr{S} \to \infty} \oint_{\mathscr{S}} \left[\mathcal{D}^j \gamma_{ij} - \mathcal{D}_i(f^{kl} \gamma_{kl}) \right] s^i \sqrt{q} \, d\theta \, d\varphi \,, \tag{4.20}$$

where (i) \boldsymbol{f} is a fiducial flat 3-metric on Σ_t : $f_{ij} = \text{diag}(1, r^2, r^2 \sin^2 \theta)$ and $f^{ij} = \text{diag}(1, r^{-2}, r^{-2} \sin^{-2} \theta)$ and (ii) $\boldsymbol{\mathcal{D}}$ stands for the connection associated with \boldsymbol{f} .

Remark : Contrary to the Komar mass definition (4.7), the surface integral in (4.20) has to be taken at infinity. Note also that the ADM mass does not require stationarity to be defined. In non-stationary spacetimes, the Komar mass can still be defined by an integral of the form (4.7) where $\vec{\xi}$ is an asymptotic Killing vector, but then the surface \mathscr{S} has to be located at infinity.

We leave as an exercise to the reader to show that with the form (2.39) of γ_{ij} , the formula (4.20) can be explicited as

$$M_{\rm ADM} = -\frac{1}{16\pi} \lim_{\mathscr{S} \to \infty} \oint_{\mathscr{S}} \left[\frac{\partial}{\partial r} (A^2 + B^2) + \frac{B^2 - A^2}{r} \right] r^2 \sin \theta \, d\theta \, d\varphi \,. \tag{4.21}$$

Although the two definitions look very different, Beig (1978) [16] and Ashtekar & Magnon-Ashtekar (1979) [10] have shown that for a stationary spacetime, the ADM mass is always equal to the Komar mass, provided that Σ_t is orthogonal to the Killing vector $\vec{\xi}$ at spatial infinity, which is our case here:

$$M_{\rm ADM} = M. \tag{4.22}$$

Therefore, for a stationary rotating star, the Komar mass and ADM mass coincide. This common value, denoted here by M, is sometimes called *gravitational mass*, to distinguish it from the *baryon mass* defined by (4.6).

4.2.3 Binding energy

The *binding energy* of the star is defined by as the difference between the gravitational mass and baryon mass:

$$E_{\text{bind}} := M - M_{\text{b}} \,. \tag{4.23}$$

Physically, $|E_{\text{bind}}|$ is the energy one should spend to disperse all the particles (baryons) constituting the star to infinity. The star is bound iff $E_{\text{bind}} < 0$. If $E_{\text{bind}} \ge 0$, the star would be unstable and would explode, releasing the energy E_{bind} .

4.3 Virial identities

4.3.1 GRV3

Taking the identity of ADM and Komar mass as a starting point, Gourgoulhon & Bonazzola (1994) [48] have derived a formula that generalizes the Newtonian virial theorem to general relativity for stationary spacetimes. It is called GRV3, for General Relativistic Virial theorem, the "3" recalling that the integral is a 3-dimensional one. For a rotating star, it reads [Eq. (43) of [48]]

$$\int_{\Sigma_t} \left\{ 4\pi S - \frac{1}{A^2} \left(\partial \nu \partial \nu - \frac{1}{2AB} \partial A \partial B \right) + \frac{1}{2r} \left(\frac{1}{A^2} - \frac{1}{B^2} \right) \left[\frac{1}{A} \left(\frac{\partial A}{\partial r} + \frac{1}{r \tan \theta} \frac{\partial A}{\partial \theta} \right) - \frac{1}{2B} \left(\frac{\partial B}{\partial r} + \frac{1}{r \tan \theta} \frac{\partial B}{\partial \theta} \right) \right] + \frac{3B^2 \sin^2 \theta}{8r^2 A^2 N^2} \partial \omega \partial \omega \right\} A^2 B r^2 \sin \theta \, dr \, d\theta \, d\varphi = 0, \quad (4.24)$$

with S given by (3.38):

$$S = 3p + (E+p)U^2.$$

At the Newtonian limit, $S \simeq 3p + \rho U^2$, $\nu \simeq \Phi/c^2$, $\ln A \simeq -\Phi/c^2$, $\ln B \simeq -\Phi/c^2$, $A \simeq 1$, $B \simeq 1$ and $\omega = 0$, so that, after division by 4π , (4.24) becomes

$$2E_{\rm kin} + 3P + E_{\rm grav} = 0$$
 Newt. (4.25)

where

$$E_{\rm kin} = \frac{1}{2} \int_{\Sigma_t} \rho U^2 r^2 \sin \theta \, dr \, d\theta \, d\varphi \tag{4.26}$$

$$P = \int_{\Sigma_t} p r^2 \sin \theta \, dr \, d\theta \, d\varphi \tag{4.27}$$

$$E_{\text{grav}} = -\frac{1}{8\pi G} \int_{\Sigma_t} (\vec{\nabla}\Phi)^2 r^2 \sin\theta \, dr \, d\theta \, d\varphi.$$
(4.28)

 $E_{\rm kin}$ and $E_{\rm grav}$ are respectively the kinetic energy and the gravitational potential energy of the star, and we recognize in (4.25) the classical virial theorem for stationary configurations (see e.g. Eq. (2.180) of Ref. [101]).

The GRV3 identity proved to be very useful to check numerical solutions [83, 95].

4.3.2 GRV2

Another virial identity has been obtained by Bonazzola (1973) [19] (see also Ref. [22, 20]). Following [20], it is called GRV2, because contrary to GRV3, it involves a 2-dimensional integral. The derivation of GRV2 is quite straightforward once we consider the last equation of the Einstein system (3.14)-(3.17). The operator on the left-hand side of (3.17) is the 2-dimensional flat Laplacian Δ_2 . It operates in the plane \mathbb{R}^2 spanned by the polar coordinates (r, θ) and its Green function is

$$G(\vec{x}, \vec{x}') = \frac{1}{2\pi} \ln \|\vec{x} - \vec{x}'\|, \qquad (4.29)$$

where \vec{x} denotes the vector of \mathbb{R}^2 of coordinates $(x^a) = (r, \theta)$ and $\|\vec{x} - \vec{x}'\|$ is the norm of $\vec{x} - \vec{x}'$ with respect to the flat Euclidean metric of \mathbb{R}^2 . Accordingly, the generic solution of (3.17), assuming its right-hand side is given, is

$$\ln A + \nu = \frac{I}{2\pi} \ln r + O\left(\frac{1}{r}\right),\tag{4.30}$$

where I is the integral of the right-hand side of (3.17),

$$\sigma := 8\pi A^2 S^{\varphi}_{\ \varphi} + \frac{3B^2 r^2 \sin^2 \theta}{4N^2} \,\partial\omega \partial\omega - \partial\nu \partial\nu, \tag{4.31}$$

over \mathbb{R}^2 with respect to the flat area element $r dr d\theta$:

$$I = \int_{r=0}^{r=+\infty} \int_{\theta=0}^{\theta=2\pi} \sigma \, r \, dr \, d\theta.$$
(4.32)

In the above integral, the coordinate θ spans the interval $[0, 2\pi]$, whereas the QI coordinate θ runs in $[0, \pi]$ only. This is because the meridional surface $\mathcal{M}_{t\varphi}$ covers only half of \mathbb{R}^2 . To define (4.32), we therefore use the analytical continuation of σ from $[0, \pi]$ to $[\pi, 2\pi]$. More precisely, since the regularity conditions imply that σ can be expanded into a series of $\cos(k\theta)$, the analytical continuation satisfies

$$\forall \theta \in [\pi, 2\pi], \quad \sigma(r, \theta) = \sigma(r, 2\pi - \theta). \tag{4.33}$$

Now, when $r \to +\infty$, the asymptotic behavior of ν is O(1/r) [cf. Eq. (3.26)] and the same things holds for $\ln A$ [see (3.63) for the spherically symmetric case]. To have a regular asymptotically flat solution, we must therefore have I = 0 in (4.30). In view of (4.31), (4.33) and expression (3.38) for S^{φ}_{φ} , this implies

$$\int_{r=0}^{r=+\infty} \int_{\theta=0}^{\theta=\pi} \left\{ 8\pi A^2 [p+(E+p)U^2] + \frac{3B^2 r^2 \sin^2 \theta}{4N^2} \,\partial\omega \partial\omega - \partial\nu \partial\nu \right\} \, r \, dr \, d\theta = 0 \,. \tag{4.34}$$

This is the *GRV2 identity*. Note that the integration domain in θ has been reduced to $[0, \pi]$ thanks to the property (4.33), thanks to which *I* is twice the integral in the left-hand side of (4.34). As GRV3, it is very useful to check the accuracy of numerical solutions [83, 95].

The Newtonian limit of GRV2 is

$$\int_{r=0}^{r=+\infty} \int_{\theta=0}^{\theta=\pi} \left[p + \rho U^2 - \frac{1}{8\pi G} (\vec{\nabla} \Phi)^2 \right] r \, dr \, d\theta = 0$$
 Newt. (4.35)

The identity (4.35) has been exhibited in 1939 by Chandrasekhar [35] in the special case of spherical symmetry, but it seems that it has not been considered for axisymmetric Newtonian bodies before the work [20].

Remark : Although it also involves a 2-dimensional Laplacian, Eq. (3.16) of the Einstein system does not give birth to a virial identity because of the $\sin \theta$ factor on its right-hand side, which leads to $\sigma(r, \theta) = -\sigma(r, 2\pi - \theta)$ instead of (4.33), implying that I is automatically zero.

4.4 Angular momentum

The **Komar angular momentum** (or **angular momentum** for brevety) is defined by a integral similar to that used to define the Komar mass in § 4.2.1 but replacing the stationarity Killing vector $\vec{\xi}$ by the axisymmetry Killing vector $\vec{\chi}$:

$$J := \frac{1}{16\pi} \oint_{\mathscr{S}} \nabla^{\mu} \chi^{\mu} \, dS_{\mu\nu} \,, \tag{4.36}$$

where \mathscr{S} is any closed 2-surface (sphere) surrounding the star and $dS_{\mu\nu}$ is the area-element 2-form normal to \mathscr{S} given by (4.8). As for the Komar mass, J is independent of the choice of \mathscr{S} provided the star is entirely enclosed in \mathscr{S} .

In terms of the 3+1 quantities J is expressible as (cf. [46] for details)

$$J = \frac{1}{8\pi} \oint_{\mathscr{S}} K_{ij} s^i \chi^j \sqrt{q} \, d\theta \, d\varphi.$$
(4.37)

By means of the Gauss-Ostrogradski theorem and Einstein equation, we can get a volume expression of J similar to (4.12), differing only by the replacement of $\vec{\xi}$ by $\vec{\chi}$ and the overall factor 2 by -1. Since $\vec{\chi}$ is tangent to Σ_t , we have $T(\vec{n}, \vec{\chi}) = -\vec{p} \cdot \vec{\chi}$ and $\vec{n} \cdot \vec{\chi} = 0$, so that the final expression reduces to

$$J = \int_{\Sigma_t} p_i \chi^i \sqrt{\gamma} \, dr \, d\theta \, d\varphi. \tag{4.38}$$

For a perfect fluid rotating star, $p_i \chi^i = p_{\varphi}$ and we get, by combining Eqs. (3.37) and (3.3),

$$J = \int_{\Sigma_t} (E+p) U A^2 B^2 r^3 \sin^2 \theta \, dr \, d\theta \, d\varphi \,. \tag{4.39}$$

At the Newtonian limit, this expression reduces to

$$J = \int_{\Sigma_t} \rho Ur \sin \theta \times r^2 \sin \theta \, dr \, d\theta \, d\varphi \, \left|_{\text{Newt.}} \right|_{\text{Newt.}}$$
(4.40)

We recognize the z-component of the star total angular momentum.

Let us make explicit the surface integral expression of J, Eq. (4.37), in the present case. We have from Eq. (2.43)-(2.44) and (4.9),

$$K_{ij}s^i\chi^j = K_{r\varphi}s^r = -\frac{B^2r^2\sin^2\theta}{2AN}\frac{\partial\omega}{\partial r} \sim -r^2\sin\theta\frac{\partial\omega}{\partial r} \quad \text{when} \quad r \to +\infty.$$

Therefore taking the limit $\mathscr{S} \to \infty$ in Eq. (4.37) gives

$$J = -\frac{1}{16\pi} \lim_{\mathscr{S} \to \infty} \oint_{\mathscr{S}} \frac{\partial \omega}{\partial r} r^4 \sin^3 \theta \, d\theta \, d\varphi.$$

Now, from the asymptotic behavior of ω as given by (3.27), $\partial \omega / \partial r = -3K_1/r^4 + O(1/r^5)$. Hence

$$J = \frac{3K_1}{8} \int_0^\pi \sin^3 \theta \, d\theta = \frac{3K_1}{8} \int_0^\pi (1 - \cos^2 \theta) \sin \theta \, d\theta = \frac{K_1}{2}.$$

We may therefore rewrite the asymptotic behavior of ω as

$$\omega = \frac{2J}{r^3} + O\left(\frac{1}{r^4}\right). \tag{4.41}$$

In particular, we recover the fact that if the star is not rotating (J = 0), then $\omega = 0$ [cf. (2.42)]. Having defined both J and M, we can form the dimensionless ratio

$$j := \frac{J}{M^2} \,. \tag{4.42}$$

j is called the *Kerr parameter*. For a Kerr black hole of parameters (a, M), j = a/M and varies between 0 (Schwarzschild black hole) and 1 (extreme Kerr black hole).

Next, for a rigidly rotating star, one defines the *moment of inertia* by

$$I := \frac{J}{\Omega} \,. \tag{4.43}$$

Remark : Due to the so-called *supertranslation ambiguity*, there is no equivalent of the ADM mass for the angular momentum (see e.g. [64] for a discussion).

4.5 Circumferential radius

The *stellar equator* is the closed line at the surface of the star [p = 0, cf. (3.109)] defined by t = const and $\theta = \pi/2$ (equatorial plane). It has a constant value of the coordinate r, that we have already denoted by r_{eq} . A coordinate-independent characterization of the stellar equator is the *circumferential radius*:

$$R_{\rm circ} := \frac{\mathscr{C}}{2\pi} \,, \tag{4.44}$$

where \mathscr{C} is the circumference of the star in the equatorial plane, i.e. the length of the equator as given by the metric tensor. According to the line element (2.38), we have

$$R_{\rm circ} = \frac{1}{2\pi} \oint_{\substack{r=r_{\rm eq}\\\theta=\pi/2}} ds = \frac{1}{2\pi} \oint_{\substack{r=r_{\rm eq}\\\theta=\pi/2}} \sqrt{B^2 r^2 \sin^2 \theta \, d\varphi^2} = \frac{B(r_{\rm eq}, \pi/2) \, r_{\rm eq}}{2\pi} \int_0^{2\pi} d\varphi,$$

hence

$$R_{\rm circ} = B(r_{\rm eq}, \pi/2) r_{\rm eq}$$
 (4.45)

Of course, at the Newtonian limit, B = 1 and $R_{\text{circ}} = r_{\text{eq}}$. For a relativistic star, we have B > 1 (cf. Fig. 3.4, taking into account that B is very close to A, as shown in Fig. 3.5), so that $R_{\text{circ}} > r_{\text{eq}}$.

4.6 Redshifts

4.6.1 General expression of the redshift

Consider a photon emitted by the fluid at the surface of the star. The photon follows a null geodesic \mathscr{L} of spacetime and is described by its 4-momentum² \vec{p} , which is a future directed null vector:

$$\vec{\boldsymbol{p}} \cdot \vec{\boldsymbol{p}} = 0. \tag{4.46}$$

 \vec{p} is tangent to $\mathscr L$ in each point and obeys the geodesic equation

$$\nabla_{\vec{p}} \, \vec{p} = 0. \tag{4.47}$$

For an observer who is receiving the photon, the relative shift in wavelength, called *redshift*, is

$$z := \frac{\lambda_{\rm rec} - \lambda_{\rm em}}{\lambda_{\rm em}},\tag{4.48}$$

where $\lambda_{\rm rec}$ is the photon's wavelength as measured by the observer (the "receiver") and $\lambda_{\rm em}$ is the photon's wavelength in the fluid frame (the "emitter"). In terms of the photon energy $E = \hbar c / \lambda$, the above formula can be written

$$z = \frac{E_{\rm em}}{E_{\rm rec}} - 1. \tag{4.49}$$

Now, by the very definition of the photon 4-momentum, the photon energy measured by an observer \mathcal{O} is

$$E_{\mathcal{O}} = -\vec{\boldsymbol{u}}_{\mathcal{O}} \cdot \vec{\boldsymbol{p}},\tag{4.50}$$

where $\vec{u}_{\mathcal{O}}$ is the 4-velocity of \mathcal{O} . In the present case, $\vec{u}_{em} = \vec{u}$ (the fluid 4-velocity), whereas, for an observer at infinity and at rest with respect to the star $\vec{u}_{rec} = \vec{\xi}$. Hence

$$z = \frac{\vec{\boldsymbol{u}} \cdot \vec{\boldsymbol{p}}|_{\text{em}}}{\left. \vec{\boldsymbol{\xi}} \cdot \vec{\boldsymbol{p}} \right|_{\text{rec}}} - 1, \qquad (4.51)$$

where the indices 'em' and 'rec' indicate the location where the scalar products $\vec{u} \cdot \vec{p}$ and $\vec{\xi} \cdot \vec{p}$ are to be taken.

A fundamental property for the scalar product $\vec{\xi} \cdot \vec{p}$ is to be conserved along the photon geodesic worldline. To show it, let us take the scalar product of (4.47) by $\vec{\xi}$; we have successively

$$\begin{aligned} \xi_{\nu} p^{\mu} \nabla_{\mu} p^{\nu} &= 0, \\ p^{\mu} [\nabla_{\mu} (\xi_{\nu} p^{\nu}) - p^{\nu} \nabla_{\mu} \xi_{\nu}] &= 0, \\ p^{\mu} \nabla_{\mu} (\xi_{\nu} p^{\nu}) - \underbrace{p^{\mu} p^{\nu} \nabla_{\mu} \xi_{\nu}}_{0} &= 0, \\ p^{\mu} \nabla_{\mu} (\xi_{\nu} p^{\nu}) &= 0, \end{aligned}$$

$$(4.52)$$

²We are using the same letter p as for the matter momentum density with respect to the ZAMO inside the star [cf. Eq. (1.32)], but no confusion should arise.

where we have used the Killing equation (2.4) to set to zero the term $p^{\mu}p^{\nu}\nabla_{\mu}\xi_{\nu}$:

$$p^{\mu}p^{\nu}\nabla_{\mu}\xi_{\nu} = \frac{1}{2}\left(p^{\mu}p^{\nu}\nabla_{\mu}\xi_{\nu} + p^{\nu}p^{\mu}\nabla_{\nu}\xi_{\mu}\right) = \frac{1}{2}p^{\mu}p^{\nu}\underbrace{(\nabla_{\mu}\xi_{\nu} + \nabla_{\nu}\xi_{\mu})}_{0} = 0$$

Equation (4.52) can be rewritten as

$$\nabla_{\vec{p}}(\vec{\xi} \cdot \vec{p}) = 0.$$
(4.53)

Since \vec{p} is tangent to the photon worldline, this relation shows that

$$\vec{\boldsymbol{\xi}} \cdot \vec{\boldsymbol{p}} = \text{const along the photon worldline}$$
. (4.54)

Hence the symmetry encoded by $\vec{\xi}$ (stationarity) gives birth to a conserved quantity. This is another manifestation of the Noether theorem (cf. § 3.4.2). Similarly, we have

$$\vec{\chi} \cdot \vec{p} = \text{const along the photon worldline}$$
 (4.55)

The conservation laws (4.54) and (4.55) are particularly useful when we specialize \vec{u} in (4.51) to the circular form (2.25): $\vec{u} = (\Gamma/N)(\vec{\xi} + \Omega \vec{\chi})$ (we have used (3.31) to replace u^t by Γ/N). We get then

$$\vec{u} \cdot \vec{p} = \frac{\Gamma}{N} \left(\vec{\xi} \cdot \vec{p} + \Omega \, \vec{\chi} \cdot \vec{p} \right),$$

so that Eq. (4.51) becomes

$$z = \frac{\Gamma}{N} \bigg|_{\text{em}} \left(\frac{\vec{\boldsymbol{\xi}} \cdot \vec{\boldsymbol{p}} \bigg|_{\text{em}}}{\vec{\boldsymbol{\xi}} \cdot \vec{\boldsymbol{p}} \bigg|_{\text{rec}}} + \Omega \, \frac{\vec{\boldsymbol{\chi}} \cdot \vec{\boldsymbol{p}} \bigg|_{\text{em}}}{\vec{\boldsymbol{\xi}} \cdot \vec{\boldsymbol{p}} \bigg|_{\text{rec}}} \right) - 1.$$
(4.56)

Thanks to (4.54), $\vec{\boldsymbol{\xi}} \cdot \vec{\boldsymbol{p}} \Big|_{\text{em}} = \vec{\boldsymbol{\xi}} \cdot \vec{\boldsymbol{p}} \Big|_{\text{rec}}$, hence

$$z = \frac{\Gamma}{N} \bigg|_{\text{em}} \left(1 + \Omega \frac{\vec{\chi} \cdot \vec{p}}{\vec{\xi} \cdot \vec{p}} \right) - 1 \right|.$$
(4.57)

Note that we have suppressed the indices 'em' or 'rec' on $\vec{\chi} \cdot \vec{p}$ and $\vec{\xi} \cdot \vec{p}$ thanks to (4.54) and (4.55).

Remark : For differentially rotating stars, Ω is not a constant and the value to be used in Eq. (4.57) is the value at the emission point.

4.6.2 Polar redshift

Let us apply formula (4.57) to an emission taking place at one of the poles of the star, i.e. at one of the two points of intersection of the stellar surface with the rotation axis: $\theta = 0$ or $\theta = \pi$. On the rotation axis $\vec{\chi} = 0$ [Eq. (2.6)]. Moreover, $\Gamma = 1$ since U = 0 on the rotation axis [cf. Eq. (3.32) with $\sin \theta = 0$]. Accordingly, formula (4.57) simplifies to

$$z_{\rm p} = \frac{1}{N_{\rm p}} - 1 \,, \tag{4.58}$$

where the index 'p' stands for polar values.

4.6.3 Equatorial redshifts

Let us now consider the emission from the equator and in a direction tangent to it, i.e. an emission from the left or right edge of the star as seen by the distant observer. The photon 4-momentum at the emission is then

$$\vec{\boldsymbol{p}} = p^t \vec{\boldsymbol{\xi}} + p^{\varphi} \vec{\boldsymbol{\chi}},\tag{4.59}$$

with $p^{\varphi} > 0$ (resp. $p^{\varphi} < 0$) for an emission in the forward (resp. backward) direction with respect to the fluid motion. The term in factor of Ω in formula (4.57) is then

$$\frac{\vec{\chi} \cdot \vec{p}}{\vec{\xi} \cdot \vec{p}} = \frac{\vec{\chi} \cdot \vec{\xi} + \alpha \vec{\chi} \cdot \vec{\chi}}{\vec{\xi} \cdot \vec{\xi} + \alpha \vec{\xi} \cdot \vec{\chi}} = \frac{g_{t\varphi} + \alpha g_{\varphi\varphi}}{g_{tt} + \alpha g_{t\varphi}}, \quad \text{with} \quad \alpha := \frac{p^{\varphi}}{p^{t}}.$$
(4.60)

Note that since \vec{p} is a future directed null vector, we have $p^t > 0$; in particular $p^t \neq 0$, so that α is always well defined.

Besides, Eq. (4.46) writes $g_{tt}(p^t)^2 + 2g_{t\varphi}p^t p^{\varphi} + g_{\varphi\varphi}(p^{\varphi})^2 = 0$, i.e. $g_{\varphi\varphi}\alpha^2 + 2g_{t\varphi}\alpha + g_{tt} = 0.$ (4.61)

From this relation, we can write (4.60) as

$$\frac{\vec{\boldsymbol{\chi}} \cdot \vec{\boldsymbol{p}}}{\vec{\boldsymbol{\xi}} \cdot \vec{\boldsymbol{p}}} = -\frac{1}{\alpha}.$$
(4.62)

Finally, we compute α by solving the second-order equation (4.61). We get two solutions:

$$\alpha_{\pm} = \frac{-g_{t\varphi} \pm \sqrt{g_{t\varphi}^2 - g_{tt}g_{\varphi\varphi}}}{g_{\varphi\varphi}} = \frac{Br\omega \pm N}{Br},$$

where the second equality follows from the expression (2.34) of the metric components, specialized at $\theta = \pi/2$ (equatorial plane). Substituting the above value for α into Eq. (4.62) leads to

$$\frac{\vec{\boldsymbol{\chi}} \cdot \vec{\boldsymbol{p}}}{\vec{\boldsymbol{\xi}} \cdot \vec{\boldsymbol{p}}} = \frac{Br}{\mp N - Br\omega}.$$
(4.63)

Since $\vec{\xi}$ and \vec{p} are both future directed, we have always $\vec{\xi} \cdot \vec{p} < 0$. For a emission in the forward direction $\vec{\chi} \cdot \vec{p} = B^2 r^2 (p^{\varphi} - \omega p^t) \ge 0$, so the – sign must selected in the above expression. On the contrary, the + sign corresponds to an emission in the backward direction. Inserting this result into Eq. (4.57), we thus get, for an emission in the forward direction

$$z_{\rm eq}^{\rm f} = \frac{\Gamma}{N} \left(1 - \Omega \frac{Br}{N + Br\omega} \right) - 1 = \frac{\Gamma}{N + Br\omega} \left[1 - \underbrace{\frac{Br}{N}(\Omega - \omega)}_{U} \right] - 1 = \frac{1}{N + Br\omega} \frac{1 - U}{\sqrt{1 - U^2}} - 1,$$

i.e.

$$z_{\rm eq}^{\rm f} = \frac{1}{N + Br\omega} \sqrt{\frac{1 - U}{1 + U}} - 1 \,. \tag{4.64}$$

In the right-hand side, all the functions are to be taken at the emission point. Similarly choosing the + sign in (4.63) leads to the redshift in the backward direction:

$$z_{\rm eq}^{\rm b} = \frac{1}{N - Br\omega} \sqrt{\frac{1+U}{1-U}} - 1 \,. \tag{4.65}$$

Remark : As a check of the above expressions, we may consider the flat spacetime limit: N = 1 and $\omega = 0$. We then recover the standard Doppler formulas

$$z_{eq}^{f} = \sqrt{\frac{1-U}{1+U}} - 1$$
 and $z_{eq}^{b} = \sqrt{\frac{1+U}{1-U}} - 1.$

They imply $z_{eq}^{f} \leq 0$, i.e. a blueshift (the emitter is moving towards the observer in the forward case) and $z_{eq}^{b} \geq 0$, i.e. a true redshift (the emitter is moving away from the observer in the backward case).

4.7 Orbits around the star

4.7.1 General properties of orbits

Let us consider a test particle \mathscr{P} of mass $m \ll M$ orbiting the star. Let \vec{v} be the 4-velocity of \mathscr{P} ; its components with respect to QI coordinates are

$$v^{\alpha} = \left(\frac{dt}{d\tau}, \frac{dr}{d\tau}, \frac{d\theta}{d\tau}, \frac{d\varphi}{d\tau}\right), \qquad (4.66)$$

where τ is the proper time of \mathscr{P} . The 4-momentum of the particle is

$$\vec{p} = m\vec{v}.\tag{4.67}$$

The 4-velocity normalization relation $\vec{v} \cdot \vec{v} = -1$ is equivalent to

$$\vec{\boldsymbol{p}} \cdot \vec{\boldsymbol{p}} = -m^2. \tag{4.68}$$

Assuming that \mathscr{P} is submitted only to the gravitation of the star, its worldline is a timelike geodesic of (\mathscr{M}, g) . In particular $\nabla_{\vec{v}} \vec{v} = 0$ or equivalently

$$\nabla_{\vec{p}} \, \vec{p} = 0. \tag{4.69}$$

Due to the symmetries of (\mathcal{M}, g) , we have the same conserved quantities as those given by Eqs. (4.54)-(4.55) in the photon case:

$$E := -\vec{\boldsymbol{\xi}} \cdot \vec{\boldsymbol{p}} = -p_t = \text{const}$$
(4.70)

$$L := \vec{\chi} \cdot \vec{p} = p_{\varphi} = \text{const} \,. \tag{4.71}$$

Indeed the demonstration of (4.54)-(4.55) [cf. Eq. (4.52)] used only (i) the Killing character of $\vec{\xi}$ and $\vec{\chi}$ and (ii) the property (4.69), which holds for a photon as well as for a massive particle. If the particle reaches spacelike infinity, where $\vec{\xi} \sim \vec{n}$ (the ZAMO 4-velocity), the constant E is the particle energy as measured by the asymptotic ZAMO Similarly, L is the angular momentum of the particle with respect to the rotation axis as measured by the same observer: when $r \to +\infty$, $L \sim mr^2 \sin^2 \theta \, d\varphi/dt$ (assuming that asymptotically, the proper time of the \mathscr{P} coincides with t, i.e. that \mathscr{P} is not relativistic).

Everywhere is space, the energy of \mathscr{P} as measured by the ZAMO is [cf. Eq. (2.41)]

$$E_{\text{ZAMO}} = -\vec{\boldsymbol{n}} \cdot \vec{\boldsymbol{p}} = -\frac{1}{N} \left(\vec{\boldsymbol{\xi}} + \omega \vec{\boldsymbol{\chi}} \right) \cdot \vec{\boldsymbol{p}} = \frac{1}{N} \left(-\vec{\boldsymbol{\xi}} \cdot \vec{\boldsymbol{p}} - \omega \vec{\boldsymbol{\chi}} \cdot \vec{\boldsymbol{p}} \right),$$

hence

$$E_{\rm ZAMO} = \frac{1}{N} (E - \omega L) \,. \tag{4.72}$$

Remark : Since $N \to 1$ and $\omega \to 0$ when $r \to +\infty$, it is clear on this formula that $E = E_{\text{ZAMO}}$ if the particle reaches spatial infinity.

4.7.2 Orbits in the equatorial plane

We restrict ourselves to orbits in the equatorial plane: $\theta = \pi/2$. Then, according to Eq. (4.66) and (4.67), $p^{\theta} = md\theta/d\tau = 0$. Given the form (2.32) of the metric coefficients, this yields

$$p_{\theta} = g_{\theta\mu}p^{\mu} = A^2 r^2 p^{\theta} = 0.$$

Combining with (4.70)-(4.71), we conclude that we have three constants among the four components p_{α} : p_t , p_{θ} and p_{φ} . The fourth component, p_r , is obtained from the normalization relation (4.68):

$$g^{\mu\nu}p_{\mu}p_{\nu} = -m^2.$$

Substituting the values of $g^{\mu\nu}$ given by (2.35), we get

$$-\frac{p_t^2}{N^2} - 2\frac{\omega p_t p_{\varphi}}{N^2} + \frac{p_r^2}{A^2} + \frac{p_{\theta}^2}{r^2 A^2} + \left(\frac{1}{B^2 r^2 \sin^2 \theta} - \frac{\omega^2}{N^2}\right) p_{\varphi}^2 = -m^2$$

Since $\theta = \pi/2$, $p_t = -E$, $p_{\theta} = 0$ and $p_{\varphi} = L$, we get :

$$\frac{p_r^2}{A^2} = \frac{1}{N^2} (E - \omega L)^2 - m^2 - \frac{L^2}{B^2 r^2}.$$
(4.73)

Now, from (2.34), (4.66) and (4.67),

$$p_r = g_{r\mu}p^{\mu} = A^2p^r = A^2mv^r = A^2m\frac{dr}{d\tau}.$$

Thus, we can rewrite (4.73) as

$$\frac{1}{2} \left(\frac{dr}{d\tau}\right)^2 + \mathcal{V}(r, \bar{E}, \bar{L}) = 0, \qquad (4.74)$$

where \overline{E} and \overline{L} are the constants of motion defined by

$$\bar{E} := \frac{E}{m}$$
 and $\bar{L} := \frac{L}{m}$, (4.75)

and

$$\mathcal{V}(r,\bar{E},\bar{L}) := \frac{1}{2A^2} \left[1 - \frac{1}{N^2} \left(\bar{E} - \omega \bar{L} \right)^2 + \frac{\bar{L}^2}{B^2 r^2} \right].$$
(4.76)

In view of Eq. (4.74), we conclude that the geodesic motion of a test particle in the equatorial plane is equivalent to the Newtonian motion of a particle in a one-dimensional space (spanned by the coordinate r) under the effective potential $\mathcal{V}(r, \bar{E}, \bar{L})$.

4.7.3 Circular orbits

Circular orbits are defined by r = const, i.e. by

$$\frac{dr}{d\tau} = 0 \tag{4.77}$$

$$\frac{d^2r}{d\tau^2} = 0. \tag{4.78}$$

Remark : Condition (4.77) is not sufficient to ensure a circular orbit, for it is satisfied at the periastron or apoastron of non-circular orbits.

From Eq. (4.74), the two conditions (4.77)-(4.78) are equivalent to $\mathcal{V} = 0$ and $\partial \mathcal{V} / \partial r = 0$, i.e. to

$$1 - \frac{1}{N^2} \left(\bar{E} - \omega \bar{L}\right)^2 + \frac{\bar{L}^2}{B^2 r^2} = 0 \tag{4.79}$$

$$\frac{\bar{E} - \omega \bar{L}}{N^2} \left[(\bar{E} - \omega \bar{L}) \frac{\partial \nu}{\partial r} + \bar{L} \frac{\partial \omega}{\partial r} \right] - \frac{\bar{L}^2}{B^2 r^2} \left(\frac{\partial \beta}{\partial r} + \frac{1}{r} \right) = 0, \qquad (4.80)$$

where

$$\nu := \ln N \qquad \text{and} \qquad \beta := \ln B. \tag{4.81}$$

As we did for the fluid, let us introduce the particle angular velocity as seen by a distant observer,

$$\Omega_{\mathscr{P}} := \frac{d\varphi}{dt} = \frac{v^{\varphi}}{v^t},\tag{4.82}$$

as well as the particle velocity \vec{V} measured by the ZAMO. Then, similarly to Eqs. (2.25), (3.30) and (3.30) we have

$$\vec{\boldsymbol{v}} = v^t \left(\vec{\boldsymbol{\xi}} + \Omega_{\mathscr{P}} \vec{\boldsymbol{\chi}} \right), \tag{4.83}$$

$$\vec{\boldsymbol{v}} = \Gamma_{\mathscr{P}} \left(\vec{\boldsymbol{n}} + \vec{\boldsymbol{V}} \right), \tag{4.84}$$

$$\Gamma_{\mathscr{P}} = Nv^t \quad \text{and} \quad \vec{V} = \frac{1}{N} (\Omega_{\mathscr{P}} - \omega) \vec{\chi}.$$
 (4.85)

As for (3.33), the norm of \vec{V} is |V| with [cf. Eq. (3.32) with $\sin \theta = 1$]

$$V := \frac{B}{N} (\Omega_{\mathscr{P}} - \omega) r.$$
(4.86)

The normalization relation $\vec{v} \cdot \vec{v} = -1$ is then equivalent to

$$\Gamma_{\mathscr{P}} = \left(1 - V^2\right)^{-1/2}.$$
(4.87)

From Eq. (4.70) and (4.83), we have

$$\bar{E} = -v_t = -g_{t\mu}v^{\mu} = (N^2 - B^2\omega^2 r^2)v^t + \omega B^2 r^2 v^t \Omega_{\mathscr{P}} = v^t \left[N^2 + B^2\omega r^2(\Omega_{\mathscr{P}} - \omega)\right].$$

Thanks to (4.85) and (4.86), we can write

$$\bar{E} = \Gamma_{\mathscr{P}} \left(N + B\omega r V \right). \tag{4.88}$$

Next, from Eq. (4.71) and (4.83), we have

$$\bar{L} = v_{\varphi} = g_{\varphi\mu}v^{\mu} = -\omega B^2 r^2 v^t + B^2 r^2 v^t \Omega_{\mathscr{P}} = v^t B^2 r^2 (\Omega_{\mathscr{P}} - \omega),$$

i.e. thanks to (4.85) and (4.86),

$$\bar{L} = Br\Gamma_{\mathscr{P}}V. \tag{4.89}$$

Combining (4.88) and (4.89), we have

$$\bar{E} - \omega \bar{L} = \Gamma \mathscr{P} N \,. \tag{4.90}$$

This result leads to the following expression for the energy of \mathscr{P} as measured by the ZAMO and given by Eq. (4.72):

$$E_{\rm ZAMO} = \Gamma_{\mathscr{P}} m \,. \tag{4.91}$$

We thus recover Einstein's mass-energy relation. This is not surprising since $\Gamma_{\mathscr{P}}$ is the Lorentz factor of \mathscr{P} with respect to the ZAMO.

In view of the above relations, let us go back to the system (4.79)-(4.80). Thanks to (4.90) and (4.89), Eq. (4.79) is equivalent to $1 - \Gamma_{\mathscr{P}}^2 + \Gamma_{\mathscr{P}}^2 V^2 = 0$. It is trivially satisfied since $\Gamma_{\mathscr{P}}$ and V are related by (4.87). Inserting (4.90) and (4.89) into Eq. (4.80) gives rise to a second order equation for V:

$$\left(\frac{\partial\beta}{\partial r} + \frac{1}{r}\right)V^2 - \frac{Br}{N}\frac{\partial\omega}{\partial r}V - \frac{\partial\nu}{\partial r} = 0.$$
(4.92)

This equation was first written by Bardeen (1970) [11]. It admits two solutions:

$$V_{\pm} = \frac{\frac{Br}{N}\frac{\partial\omega}{\partial r} \pm \sqrt{\frac{B^2r^2}{N^2} \left(\frac{\partial\omega}{\partial r}\right)^2 + 4\frac{\partial\nu}{\partial r} \left(\frac{\partial\beta}{\partial r} + \frac{1}{r}\right)}}{2\left(\frac{\partial\beta}{\partial r} + \frac{1}{r}\right)}.$$
(4.93)

This formula gives the circular orbit velocity with respect to the ZAMO as a function of r. All the metric coefficients in the right-hand side are to be taken at $\theta = \pi/2$. The + (resp. -) sign corresponds to a motion in the same sens (resp. opposite sens) than the stellar rotation: the orbit is then called *direct* (resp. *retrograde*).

At the Newtonian limit, $\omega \to 0$, $|\partial \beta / \partial r| \ll 1/r$ and $\nu \sim \Phi/c^2$, so that (4.93) reduces to

$$V_{\pm} = c \frac{\pm \sqrt{\frac{4}{c^2 r} \frac{\partial \Phi}{\partial r}}}{\frac{2}{r}}$$

i.e.

$$V_{\pm} = \pm \sqrt{r \frac{\partial \Phi}{\partial r}} _{\text{Newt.}}$$
(4.94)

We thus recover the standard formula obtained by equating the gravitational acceleration, $-\frac{\partial \Phi}{\partial r}$, and the centrifugal one, $-V^2/r$. In particular, in spherical symmetry, $\Phi = -GM/r$ and (4.94) yields to the well known result : $V_{\pm} = \pm \sqrt{GM/r}$.

Remark : At the Newtonian limit, $V_{-} = -V_{+}$, whereas in the relativistic case, if the star is rotating $(\omega \neq 0), V_{-} \neq -V_{+}$.

4.7.4 Innermost stable circular orbit (ISCO)

We have seen from Eq. (4.74) that a circular orbit corresponds to an extremum of the effective potential: $\partial \mathcal{V}/\partial r = 0$. It is stable if, and only if, this extremum is actually a minimum, i.e. if, and only if,

$$\frac{\partial^2 \mathcal{V}}{\partial r^2} > 0. \tag{4.95}$$

Taking into account that $\mathcal{V} = 0$ and $\partial \mathcal{V} / \partial r = 0$ on a circular orbit, the above criteria is equivalent to

$$\frac{\bar{E} - \omega \bar{L}}{N^2} \left\{ (\bar{E} - \omega \bar{L}) \left[\frac{\partial^2 \nu}{\partial r^2} - 2 \left(\frac{\partial \nu}{\partial r} \right)^2 \right] + \bar{L} \left(\frac{\partial^2 \omega}{\partial r^2} - 4 \frac{\partial \nu}{\partial r} \frac{\partial \omega}{\partial r} \right) \right\} \\
+ \frac{\bar{L}^2}{B^2 r^2} \left[-\frac{\partial^2 \beta}{\partial r^2} + \frac{4}{r} \frac{\partial \beta}{\partial r} + 2 \left(\frac{\partial \beta}{\partial r} \right)^2 + \frac{3}{r^2} \right] - \frac{\bar{L}^2}{N^2} \left(\frac{\partial \omega}{\partial r} \right)^2 > 0.$$
(4.96)

Substituting (4.90) for $\overline{E} - \omega \overline{L}$ and (4.89) for \overline{L} , we get, after division by $\Gamma^2_{\mathscr{P}}$,

$$\frac{\partial^{2}\nu}{\partial r^{2}} - 2\left(\frac{\partial\nu}{\partial r}\right)^{2} + \frac{VBr}{N}\left(\frac{\partial^{2}\omega}{\partial r^{2}} - 4\frac{\partial\nu}{\partial r}\frac{\partial\omega}{\partial r}\right) + V^{2}\left[-\frac{\partial^{2}\beta}{\partial r^{2}} + \frac{4}{r}\frac{\partial\beta}{\partial r} + 2\left(\frac{\partial\beta}{\partial r}\right)^{2} + \frac{3}{r^{2}}\right] - \frac{V^{2}B^{2}r^{2}}{N^{2}}\left(\frac{\partial\omega}{\partial r}\right)^{2} > 0.$$

$$(4.97)$$

The marginally stable orbit, if any, corresponds to the vanishing of the left-hand side in the above inequality. This orbit is called the *innermost stable circular orbit (ISCO)*. To compute its location, one has to solve the equation formed by replacing the > sign in (4.97) by an equal sign:

$$\frac{\partial^2 \nu}{\partial r^2} - 2\left(\frac{\partial \nu}{\partial r}\right)^2 + \frac{VBr}{N}\left(\frac{\partial^2 \omega}{\partial r^2} - 4\frac{\partial \nu}{\partial r}\frac{\partial \omega}{\partial r}\right) + V^2 \left[-\frac{\partial^2 \beta}{\partial r^2} + \frac{4}{r}\frac{\partial \beta}{\partial r} + 2\left(\frac{\partial \beta}{\partial r}\right)^2 + \frac{3}{r^2}\right] - \frac{V^2 B^2 r^2}{N^2}\left(\frac{\partial \omega}{\partial r}\right)^2 = 0.$$
(4.98)

In this equation, V is considered as the function of the metric potentials N, B and ω given by (4.93) and all the potentials are to be taken at $\theta = \pi/2$. So, once the metric is known, Eq. (4.98) is an equation in r. If it admits a solution $r > r_{eq}$ (i.e. outside the star), then the ISCO exists. Otherwise, all the circular orbits are stable down to the stellar surface.

At the Newtonian limit ($\nu \simeq \Phi/c^2$, $|\beta| \ll 1$ and $\omega \to 0$), Eq. (4.98) reduces to

$$\frac{\partial^2 \Phi}{\partial r^2} + \frac{3}{r} \frac{\partial \Phi}{\partial r} = 0, \qquad (4.99)$$

where we have used (4.94) to express V^2 .

There are basically two causes for the existence of the ISCO:

• The star is highly relativistic: for instance in spherical symmetry the metric outside the star is Schwarzschild metric (cf. § 3.3.3); if the star is compact enough, its surface is located under the famous $\bar{r} = 6M$ which defines the ISCO in Schwarzschild metric. Note that via the relation (3.59) between the areal coordinate \bar{r} and the isotropic coordinate r, $\bar{r} = 6M$ corresponds to $r = (5/2 + \sqrt{6})M$.

• The star deviates significantly from spherical symmetry: in Newtonian gravity, all the orbits are stable around a spherically symmetric star. But if the gravitational potential deviates significantly from $\Phi = -GM/r$, an ISCO may exist, even in Newtonian gravity. This was shown explicitly for very rapidly rotating low-mass strange quark stars in Ref. [109]. For instance, assuming that the deviation from spherical symmetry arises only from the mass quadrupole moment of the star Q (this is the leading non-spherical term when $r \to +\infty$), we have³

$$\Phi = -\frac{GM}{r} + \frac{GQ}{r^3} P_2(\cos\theta), \qquad (4.100)$$

where $P_2(x) = (3x^2 - 1)/2$ is the Legendre polynomial of degree 2. Inserting the above expression of Φ in Eq. (4.99), setting $\theta = \pi/2$ and solving for r leads to

$$r_{\rm ISCO} = \sqrt{\frac{3Q}{2M}}.\tag{4.101}$$

³Equation (4.100) is just Eq. (3.25) truncated at $\ell = 2$ and with equatorial symmetry, so that the term $\ell = 1$ vanishes.

Appendix A

Lie derivative

Contents

A.1	Lie derivative of a vector field	77
A.2	Generalization to any tensor field	79

A.1 Lie derivative of a vector field

A.1.1 Introduction

We have seen in § 1.1.5 that the definition of the derivative of a vector field \vec{v} on \mathscr{M} requires some extra structure on the manifold \mathscr{M} . This can be some *connection* ∇ (such as the Levi-Civita connection associated with the metric tensor g), leading to the *covariant derivative* $\nabla \vec{v}$. Another extra structure can be some reference vector field \vec{u} , leading to the concept of derivative of \vec{v} along \vec{u} ; this is the *Lie derivative* presented in this Appendix. These two types of derivative generalize straightforwardly to any kind of tensor field¹.

A.1.2 Definition

Consider a vector field \vec{u} on \mathscr{M} , called hereafter the *flow*. Let \vec{v} be another vector field on \mathscr{M} , the variation of which is to be studied. We can use the flow \vec{u} to transport the vector \vec{v} from one point p to a neighbouring one q and then define rigorously the variation of \vec{v} as the difference between the actual value of \vec{v} at q and the transported value via \vec{u} . More precisely the definition of the Lie derivative of \vec{v} with respect to \vec{u} is as follows (see Fig. A.1). We first define the image $\Phi_{\varepsilon}(p)$ of the point p by the transport by an infinitesimal "distance" ε along the field lines of \vec{u} as $\Phi_{\varepsilon}(p) = q$, where q is the point close to p such that $\vec{pq} = \varepsilon \vec{u}(p)$. Besides, if we multiply the vector $\vec{v}(p)$ by some infinitesimal parameter λ , it becomes an infinitesimal vector at p. Then there exists a unique point p' close to p such that $\lambda \vec{v}(p) = \vec{pp'}$. We may transport the point p'

¹For the specific kind of tensor fields constituted by antisymmetric multilinear forms, there exists a third type of derivative, which does not require any extra structure on \mathcal{M} : the *exterior derivative* (see the classical textbooks [82, 104, 98] or Ref. [45] for an introduction).

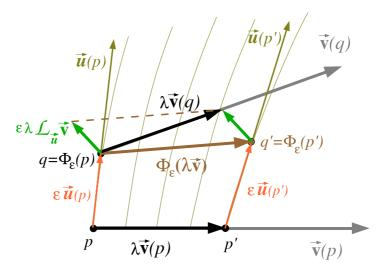


Figure A.1: Geometrical construction of the Lie derivative of a vector field: given a small parameter λ , each extremity of the arrow $\lambda \vec{v}$ is dragged by some small parameter ε along \vec{u} , to form the vector denoted by $\Phi_{\varepsilon}(\lambda \vec{v})$. The latter is then compared with the actual value of $\lambda \vec{v}$ at the point q, the difference (divided by $\lambda \varepsilon$) defining the Lie derivative $\mathcal{L}_{\vec{u}} \vec{v}$.

to a point q' along the field lines of \vec{u} by the same "distance" ε as that used to transport p to q: $q' = \Phi_{\varepsilon}(p')$ (see Fig. A.1). $q\bar{q}'$ is then an infinitesimal vector at q and we define the transport by the distance ε of the vector $\vec{v}(p)$ along the field lines of \vec{u} according to

$$\Phi_{\varepsilon}(\vec{v}(p)) := \frac{1}{\lambda} \, \overline{q} \vec{q}'. \tag{A.1}$$

 $\Phi_{\varepsilon}(\vec{v}(p))$ is vector in $\mathscr{T}_q(\mathscr{M})$. We may then subtract it from the actual value of the field \vec{v} at q and define the *Lie derivative* of \vec{v} along \vec{u} by

$$\mathcal{L}_{\vec{u}} \, \vec{v} := \lim_{\varepsilon \to 0} \frac{1}{\varepsilon} \left[\vec{v}(q) - \Phi_{\varepsilon}(\vec{v}(p)) \right]. \tag{A.2}$$

If we consider a coordinate system (x^{α}) adapted to the field \vec{u} in the sense that $\vec{u} = \vec{\partial}_0$ where $\vec{\partial}_0$ is the first vector of the natural basis associated with the coordinates (x^{α}) (cf. § 1.1.1), then the Lie derivative is simply given by the partial derivative of the vector components with respect to x^0 :

$$\left(\mathcal{L}_{\vec{u}}\,\vec{v}\right)^{\alpha} = \frac{\partial v^{\alpha}}{\partial x^{0}}.\tag{A.3}$$

In an arbitrary coordinate system, this formula is generalized to

$$\mathcal{L}_{\vec{u}} v^{\alpha} = u^{\mu} \frac{\partial v^{\alpha}}{\partial x^{\mu}} - v^{\mu} \frac{\partial u^{\alpha}}{\partial x^{\mu}}, \qquad (A.4)$$

where use has been made of the standard notation $\mathcal{L}_{\vec{u}} v^{\alpha} := (\mathcal{L}_{\vec{u}} \vec{v})^{\alpha}$. The above relation shows that the Lie derivative of a vector with respect to another one is nothing but the commutator of these two vectors:

$$\mathcal{L}_{\vec{u}} \, \vec{v} = [\vec{u}, \vec{v}] \,. \tag{A.5}$$

A.2 Generalization to any tensor field

The Lie derivative is extended to any tensor field by (i) demanding that for a scalar field f, $\mathcal{L}_{\vec{u}} f = \mathbf{d} f(\vec{u})$ and (ii) using the Leibniz rule. As a result, the *Lie derivative* $\mathcal{L}_{\vec{u}} T$ of a tensor field T of type $\binom{k}{\ell}$ is a tensor field of the same type, the components of which with respect to a given coordinate system (x^{α}) are

$$\mathcal{L}_{\vec{u}} T^{\alpha_1 \dots \alpha_k}{}_{\beta_1 \dots \beta_\ell} = u^{\mu} \frac{\partial}{\partial x^{\mu}} T^{\alpha_1 \dots \alpha_k}{}_{\beta_1 \dots \beta_\ell} - \sum_{i=1}^k T^{\alpha_1 \dots \overset{i}{\sigma} \dots \alpha_k}{}_{\beta_1 \dots \beta_\ell} \frac{\partial u^{\alpha_i}}{\partial x^{\sigma}} + \sum_{i=1}^\ell T^{\alpha_1 \dots \alpha_k}{}_{\beta_1 \dots \overset{i}{\sigma} \dots \beta_\ell} \frac{\partial u^{\sigma}}{\partial x^{\beta_i}}.$$
(A.6)

In particular, for a 1-form,

$$\mathcal{L}_{\vec{u}}\,\omega_{\alpha} = u^{\mu}\frac{\partial\omega_{\alpha}}{\partial x^{\mu}} + \omega_{\mu}\frac{\partial u^{\mu}}{\partial x^{\alpha}} \tag{A.7}$$

and, for a bilinear form,

$$\mathcal{L}_{\vec{u}} T_{\alpha\beta} = u^{\mu} \frac{\partial T_{\alpha\beta}}{\partial x^{\mu}} + T_{\mu\beta} \frac{\partial u^{\mu}}{\partial x^{\alpha}} + T_{\alpha\mu} \frac{\partial u^{\mu}}{\partial x^{\beta}}.$$
 (A.8)

Notice that, thanks to the symmetry properties of the Christoffel symbols defined by (1.19), the partial derivatives the above equations can be replaced by the covariant derivatives ∇ associated with the metric g, yielding

$$\mathcal{L}_{\vec{u}} T^{\alpha_1 \dots \alpha_k}{}_{\beta_1 \dots \beta_\ell} = u^{\mu} \nabla_{\mu} T^{\alpha_1 \dots \alpha_k}{}_{\beta_1 \dots \beta_\ell} - \sum_{i=1}^k T^{\alpha_1 \dots \overset{i}{\sigma} \dots \alpha_k}{}_{\beta_1 \dots \beta_\ell} \nabla_{\sigma} u^{\alpha_i} + \sum_{i=1}^\ell T^{\alpha_1 \dots \alpha_k}{}_{\beta_1 \dots \overset{\sigma}{\uparrow} \dots \beta_\ell} \nabla_{\beta_i} u^{\sigma}.$$
(A.9)

$$\mathcal{L}_{\vec{u}}\,\omega_{\alpha} = u^{\mu}\nabla_{\mu}\omega_{\alpha} + \omega_{\mu}\nabla_{\alpha}u^{\mu},\tag{A.10}$$

$$\mathcal{L}_{\vec{u}} T_{\alpha\beta} = u^{\mu} \nabla_{\mu} T_{\alpha\beta} + T_{\mu\beta} \nabla_{\alpha} u^{\mu} + T_{\alpha\mu} \nabla_{\beta} u^{\mu}.$$
(A.11)

Appendix B

Lorene/nrotstar code

The nrotstar code is a free software based on the C++ LORENE library [112]. It comes along when downloading LORENE, in the directory Lorene/Codes/Nrotstar. It is a descendant of rotstar, a previous LORENE code described in [49] and used in many astrophysical studies (see e.g. [56], [108] and references therein).

nrotstar solves the Einstein equations (3.14)-(3.17) via the self-consistent-field method exposed in § 3.5.1. For this purpose it uses a multi-domain spectral method developed in [21] and [52] (see [53] for a review about spectral methods). At least three domains are employed (cf. Fig. B.1):

- a *nucleus*, covering the interior of the star;
- a *intermediate shell*, covering the strong field region outside the star;
- an external compactified domain, extending to $r = +\infty$.

But more intermediate shells can be used, either inside the star or outside it. For instance, the nucleus can be dedicated to the fluid interior and a the first shell to the solid crust [110], or two domains inside the star can be used to describe a phase transition [111].

Not finished yet ! (to be continued...)

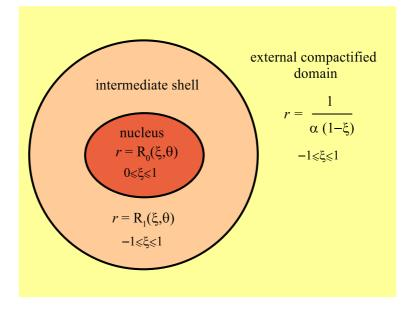


Figure B.1: Domains used in the **nrotstar** code.

Bibliography

- [1] M. A. Abramowicz : The Relativistic von Zeipel's Theorem, Acta Astron. 21, 81 (1971).
- [2] M. A. Abramowicz : Theory of Level Surfaces Inside Relativistic, Rotating Stars. II., Acta Astron. 24, 45 (1974).
- [3] A. Akmal, V.R. Pandharipande & D.G. Ravenhall : Equation of state of nucleon matter and neutron star structure, Phys. Rev. C 58, 1804 (1998).
- [4] M. Alcubierre : Introduction to 3+1 Numerical Relativity, Oxford University Press, Oxford (2008).
- [5] N. Andersson & G. L. Comer : Relativistic Fluid Dynamics: Physics for Many Different Scales, Living Rev. Relativity 10, 1 (2007); http://www.livingreviews.org/lrr-2007-1
- [6] M. Ansorg, T. Fischer, A. Kleinwächter, R. Meinel, D. Petroff & K. Schöbel: Equilibrium configurations of homogeneous fluids in general relativity, Mon. Not. Roy. Astron. Soc. 355, 682 (2004).
- [7] M. Ansorg, D. Gondek-Rosińska & L. Villain : On the solution space of differentially rotating neutron stars in general relativity, Mon. Not. Roy. Astron. Soc. 396, 2359 (2009).
- [8] M. Ansorg, A. Kleinwaechter & R. Meinel: Highly accurate calculation of rotating neutron stars, Astron. Astrophys. 381, L49 (2002).
- R. Arnowitt, S. Deser and C.W Misner: The Dynamics of General Relativity, in Gravitation: an introduction to current research, edited by L. Witten, Wiley, New York (1962), p. 227; http://arxiv.org/abs/gr-qc/0405109.
- [10] A. Ashtekar and A. Magnon-Ashtekar : On conserved quantities in general relativity, J. Math. Phys. 20, 793 (1979).
- [11] J. M. Bardeen : Stability of Circular Orbits in Stationary, Axisymmetric Space-Times, Astrophys. J. 161, 103 (1970); http://adsabs.harvard.edu/abs/1970ApJ...161..103B
- J. M. Bardeen : A Variational Principle for Rotating Stars in General Relativity, Astrophys. J. 162, 71 (1970); http://adsabs.harvard.edu/abs/1970ApJ...162...71B

- [13] J. M. Bardeen & T. Piran : General relativistic axisymmetric rotating systems: coordinates and equations, Phys. Rep. 96, 205 (1983).
- [14] J. M. Bardeen & R. V. Wagoner : Relativistic Disks. I. Uniform Rotation, Astrophys. J. 167, 359 (1971);
 http://adsabs.harvard.edu/abs/1971ApJ...167..359B
- [15] T. W. Baumgarte & S. L. Shapiro : Numerical Relativity. Solving Einstein's Equations on the Computer, Cambridge University Press, Cambridge (2010).
- [16] R. Beig : Arnowitt-Deser-Misner energy and g_{00} , Phys. Lett. **69A**, 153 (1978).
- [17] J. Bičák & T. Ledvinka : Relativistic disks as sources of the Kerr metric, Phys. Rev. Lett. 71, 1669 (1993).
- [18] R. Birkl, N. Stergioulas & E. Müller : Stationary, axisymmetric neutron stars with meridional circulation in general relativity, Phys. Rev. D 84, 023003 (2011).
- [19] S. Bonazzola : The virial theorem in general relativity, Astrophys. J. 182, 335 (1973); http://adsabs.harvard.edu/abs/1973ApJ...182..335B
- [20] S. Bonazzola & E. Gourgoulhon : A virial identity applied to relativistic stellar models, Class. Quantum Grav. 11, 1775 (1994).
- [21] S. Bonazzola, E. Gourgoulhon & J.-A. Marck : Numerical approach for high precision 3-D relativistic star models, Phys. Rev. D 58, 104020 (1998).
- [22] S. Bonazzola, E. Gourgoulhon, M. Salgado & J.-A. Marck : Axisymmetric rotating relativistic bodies: a new numerical approach for "exact" solutions, Astron. Astrophys. 278, 421 (1993);
 http://adsabs.harvard.edu/abs/1993A%26A...278..421B
- [23] S. Bonazzola & G. Maschio : Models of Rotating Neutron Stars in General Relativity, in The Crab Nebula, Proceedings from IAU Symposium no. 46, edited by R. D. Davies and F. Graham-Smith, Reidel, Dordrecht (1971), p. 346; http://adsabs.harvard.edu/abs/1971IAUS...46..346B
- [24] S. Bonazzola & J. Schneider : An Exact Study of Rigidly and Rapidly Rotating Stars in General Relativity with Application to the Crab Pulsar, Astrophys. J. 191, 273 (1974); http://adsabs.harvard.edu/abs/1974ApJ...191..273B
- [25] R. H. Boyer : Rotating fluid masses in general relativity, Mathematical Proceedings of the Cambridge Philosophical Society 61, 527 (1965).
- [26] R. H. Boyer : Rotating fluid masses in general relativity. II, Mathematical Proceedings of the Cambridge Philosophical Society 62, 495 (1966).
- [27] R. H. Boyer & R. W. Lindquist : A variational principle for a rotating relativistic fluid, Phys. Lett. 20, 504 (1966).

- [28] E. M. Butterworth : On the structure and stability of rapidly rotating fluid bodies in general relativity. II The structure of uniformly rotating pseudopolytropes, Astrophys J. 204, 561 (1976);
 http://adsabs.harvard.edu/abs/1976ApJ...204..561B
- [29] E. M. Butterworth & J. R. Ipser : Rapidly rotating fluid bodies in general relativity, Astrophys J. 200, L103 (1975); http://adsabs.harvard.edu/abs/1975ApJ...200L.103B
- [30] E. M. Butterworth & J. R. Ipser : On the structure and stability of rapidly rotating fluid bodies in general relativity. I. The numerical method for computing structure and its application to uniformly rotating homogeneous bodies, Astrophys J. 204, 200 (1976); http://adsabs.harvard.edu/abs/1976ApJ...204..200B
- [31] B. Carter : Killing Horizons and Orthogonally Transitive Groups in Space-Time, J. Math. Phys. 10, 70 (1969).
- [32] B. Carter : The commutation property of a stationary, axisymmetric system, Commun. Math. Phys. 17, 233 (1970).
- [33] B. Carter : Black hole equilibrium states, in Black holes Les Houches 1972, Eds. C. DeWitt & B.S. DeWitt, Gordon and Breach, New York (1973), p. 57.
- [34] B. Carter : Perfect fluid and magnetic field conservations laws in the theory of black hole accretion rings, in Active Galactic Nuclei, Eds. C. Hazard & S. Mitton, Cambridge University Press, Cambridge (1979), p. 273.
- [35] S. Chandrasekhar : An introduction to the study of stellar structure, University of Chicago Press, Chicago (1939).
- [36] Y. Choquet-Bruhat and J.W. York : The Cauchy Problem, in General Relativity and Gravitation, one hundred Years after the Birth of Albert Einstein, Vol. 1, edited by A. Held, Plenum Press, New York (1980), p. 99.
- [37] G.B. Cook, S.L. Shapiro & S.A. Teukolsky : Spin-up of a rapidly rotating star by angular momentum loss: Effects of general relativity, Astrophys. J. 398, 203 (1992); errata in [38]; http://adsabs.harvard.edu/abs/1992ApJ...398..203C
- [38] G.B. Cook, S.L. Shapiro & S.A. Teukolsky : Rapidly rotating polytropes in general relativity, Astrophys. J. 422, 227 (1994); http://adsabs.harvard.edu/abs/1994ApJ...422..227C
- [39] G.B. Cook, S.L. Shapiro & S.A. Teukolsky : Recycling pulsars to millisecond periods in general relativity, Astrophys. J. 423, L117 (1994); http://adsabs.harvard.edu/abs/1994ApJ...423L.117C
- [40] G.B. Cook, S.L. Shapiro & S.A. Teukolsky : Rapidly rotating neutron stars in general relativity: Realistic equations of state, Astrophys. J. 424, 823 (1994); http://adsabs.harvard.edu/abs/1994ApJ...424..823C

- [41] F. Douchin & P. Haensel : A unified equation of state of dense matter and neutron star structure, Astron. Astrophys. 380, 151 (2001);
 http://adsabs.harvard.edu/abs/2001A%26A...380..151D
- [42] J.L. Friedman, J.R. Ipser & L. Parker: Rapidly rotating neutron star models, Astrophys. J. 304, 115 (1986); http://adsabs.harvard.edu/abs/1986ApJ...304..115F
- [43] J.L. Friedman, J.R. Ipser & L. Parker: Implications of a half-millisecond pulsar, Phys. Rev. Lett. 62, 3015 (1989).
- [44] J.L. Friedman & N. Stergioulas : *Rotating Relativistic Stars*, Cambridge University Press, Cambridge, to be published (2012).
- [45] E. Gourgoulhon : An introduction to relativistic hydrodynamics, in Stellar Fluid Dynamics and Numerical Simulations: From the Sun to Neutron Stars, Eds. M. Rieutord & B. Dubrulle, EAS Publications Series 21, 43 (2006); http://arxiv.org/abs/gr-qc/0603009
- [46] E. Gourgoulhon : 3+1 Formalism and Bases of Numerical Relativity, Lectures given at the General Relativity Trimester held in the Institut Henri Poincare (Paris, Sept.-Dec. 2006); http://arxiv.org/abs/gr-qc/0703035
- [47] E. Gourgoulhon & S. Bonazzola : Noncircular axisymmetric stationary spacetimes, Phys. Rev. D 48, 2635 (1993).
- [48] E. Gourgoulhon & S. Bonazzola : A formulation of the virial theorem in general relativity, Class. Quantum Grav. 11, 443 (1994).
- [49] E. Gourgoulhon, P. Haensel, R. Livine, E. Paluch, S. Bonazzola, & J.-A. Marck : Fast rotation of strange stars, Astron. Astrophys. 349, 851 (1999); http://adsabs.harvard.edu/abs/1999A%26A...349..851G
- [50] E. Gourgoulhon, C. Markakis, K. Uryu & Y. Eriguchi : Magnetohydrodynamics in stationary and axisymmetric spacetimes: A fully covariant approach, Phys. Rev. D 83, 104007 (2011).
- [51] J. O. Goussard, P. Haensel & J. L. Zdunik : Rapid uniform rotation of protoneutron stars, Astron. Astrophys. 321, 822 (1997); http://adsabs.harvard.edu/abs/1997A%26A...321..822G
- [52] P. Grandclément, S. Bonazzola, E. Gourgoulhon & J.-A. Marck : A multi-domain spectral method for scalar and vectorial Poisson equations with non-compact sources, J. Comput. Phys. 170, 231-260 (2001).
- [53] P. Grandclément & J. Novak : Spectral Methods for Numerical Relativity, Living Rev. Relat. 12, 1 (2009); http://www.livingreviews.org/lrr-2009-1
- [54] P. Haensel & B. Pichon : Experimental nuclear masses and the ground state of cold dense matter, Astron. Astrophys. 283, 313 (1994);
 http://adsabs.harvard.edu/abs/1994A%26A...283..313H

- [55] P. Haensel, A. Y. Potekhin & D. G. Yakovlev : Neutron stars 1: Equation of state and structure, Springer, New York (2007).
- [56] P. Haensel, J.L. Zdunik, M. Bejger, J.M. Lattimer : Keplerian frequency of uniformly rotating neutron stars and quark stars, Astron. Astrophys. 502, 605 (2009).
- [57] J. B. Hartle : Slowly Rotating Relativistic Stars. I. Equations of Structure, Astrophys. J. 150, 1005 (1967);
 http://adsabs.harvard.edu/abs/1967ApJ...150.1005H
- [58] J. B. Hartle : *Gravity: An Introduction to Einstein's General Relativity*, Addison Wesley (Pearson Education), San Fransisco (2003).
- [59] J. B. Hartle & D. H. Sharp : Variational Principle for the Hydrostatic Equilibrium of a Relativistic, Rotating Fluid, Phys. Rev. Lett. 15, 909 (1965).
- [60] J. B. Hartle & D. H. Sharp : Variational Principle for the Equilibrium of a Relativistic, Rotating Star, Astrophys. J. 147, 317 (1967); http://adsabs.harvard.edu/abs/1967ApJ...147..317H
- [61] J. B. Hartle & K.S. Thorne: Slowly Rotating Relativistic Stars. II. Models for Neutron Stars and Supermassive Stars, Astrophys. J. 153, 807 (1968); http://adsabs.harvard.edu/abs/1968ApJ...153..807H
- [62] U. Heilig : On the existence of rotating stars in general relativity, Commun. Math. Phys. 166, 457 (1995); http://projecteuclid.org/euclid.cmp/1104271700
- [63] J. W. T. Hessels, S. M. Ransom, I. H. Stairs, P. C. C. Freire, V. M. Kaspi & F. S. Camilo : A Radio Pulsar Spinning at 716 Hz, Science 311, 1901 (2006).
- [64] J. L. Jaramillo & E. Gourgoulhon : Mass and Angular Momentum in General Relativity, in Mass and Motion in General Relativity, eds. L. Blanchet, A. Spallicci and B. Whiting, in press; http://arxiv.org/abs/1001.5429
- [65] A. Komar: Covariant Conservation Laws in General Relativity, Phys. Rev. 113, 934 (1959).
- [66] H. Komatsu, Y. Eriguchi & I. Hachisu : Rapidly rotating general relativistic stars I. Numerical method and its application to uniformly rotating polytropes, Mont. Not. Roy. Astron. Soc. 237, 355 (1989); http://adsabs.harvard.edu/abs/1989MNRAS.237..355K
- [67] H. Komatsu, Y. Eriguchi & I. Hachisu : Rapidly rotating general relativistic stars II. Differentially rotating polytropes, Mont. Not. Roy. Astron. Soc. 239, 153 (1989); http://adsabs.harvard.edu/abs/1989MNRAS.239..153K
- [68] W. Kundt & M. Trümper : Orthogonal Decomposition of Axi-symmetric Stationary Spacetimes, Zeitschrift für Physik 192, 419 (1966).
- [69] K. Lanczos : Uber eine stationäre Kosmologie im Sinne der Einsteinschen Gravitationstheorie, Zeitschrift für Physik 21, 73 (1924).

- [70] J. M. Lattimer, M. Prakash, D. Masak & A. Yahil: Rapidly rotating pulsars and the equation of state, Astrophys. J. 355, 241 (1990);
 http://adsabs.harvard.edu/abs/1990ApJ...355..241L
- [71] J. Lense & H. Thirring : Über den Einfluss der Eigenrotation der Zentralkörper auf die Bewegung der Planeten und Monde nach der Einsteinschen Gravitationstheorie, Physikalische Zeitschrift 19, 156 (1918).
- [72] T. Lewis : Some Special Solutions of the Equations of Axially Symmetric Gravitational Fields, Proc. Roy. Soc. London Ser. A 136, 176 (1932).
- [73] A. Lichnerowicz : Sur un théorème d'hydrodynamique relativiste, Comptes Rendus des Séances de l'Académie des Sciences 211, 117 (1940);
 http://gallica.bnf.fr/ark:/12148/bpt6k3163d/f117.page
- [74] A. Lichnerowicz : Sur l'invariant intégral de l'hydrodynamique relativiste, Annales scientifiques de l'École Normale Supérieure 58, 285 (1941);
 http://www.numdam.org/item?id=ASENS_1941_3_58__285_0
- [75] A. Lichnerowicz : Théories relativistes de la gravitation et de l'électromagnétisme, Masson, Paris (1955); reprinted by Éditions Jacques Gabay, Paris (2008).
- [76] A. Lichnerowicz : *Relativistic hydrodynamics and magnetohydrodynamics*, Benjamin, New York (1967).
- [77] L.-M. Lin & J. Novak : Rotating star initial data for a constrained scheme in numerical relativity, Class. Quantum Grav. 23, 4545 (2006).
- [78] L. Lindblom : Stationary stars are axisymmetric, Astrophys. J. 208, 873 (1976); http://adsabs.harvard.edu/abs/1976ApJ...208..873L
- [79] M. Mars & J. M. M. Senovilla : On the construction of global models describing rotating bodies; uniqueness of the exterior gravitational field, Mod. Phys. Lett. A 13, 1509 (1998).
- [80] J. Martín, A. Molina & E. Ruiz : Can rigidly rotating polytropes be sources of the Kerr metric?, Class. Quantum Grav. 25, 105019 (2008).
- [81] R. Meinel : On the black hole limit of rotating fluid bodies in equilibrium, Class. Quantum Grav. 23, 1359 (2006).
- [82] C.W. Misner, K.S. Thorne & J.A. Wheeler : *Gravitation*, Freeman, New York (1973).
- [83] T. Nozawa, N. Stergioulas, E. Gourgoulhon & Y. Eriguchi : Construction of highly accurate models of rotating neutron stars – comparison of three different numerical schemes, Astron. Astrophys. Suppl. Ser. 132, 431 (1998).
- [84] J. P. Ostriker & J. W.-K. Mark : Rapidly rotating stars. I. The self-consistent-field method, Astrophys. J. 151, 1075 (1968);
 http://adsabs.harvard.edu/abs/1968ApJ...151.10750

- [85] A. Papapetrou : Champs gravitationnels stationnaires à symétrie axiale, Ann. Inst. Henri Poincaré (A) Phys. théor. 4, 83 (1966);
 http://www.numdam.org/item?id=AIHPA_1966_4_2_83_0
- [86] H. Pfister & U. M. Schaudt : Steps towards an existence proof for rotating stars solutions in general relativity, Ann. Phys. (Leipzig) 11, 507 (2000).
- [87] J. A. Pons: Magnetic field structure and evolution in neutron stars, lectures at the Compstar 2010 School http://ipnweb.in2p3.fr/compstar2010/
- [88] M. Rieutord : Modeling rapidly rotating stars, in Compte-rendus de la Semaine de l'Astrophysique Française 2006, edited by D. Barret, F. Casoli, T. Contini, G. Lagache, A. Lecavelier & L. Pagani, http://proc.sf2a.asso.fr/2006/2006sf2a.conf..0501R.pdf
- [89] M. Rieutord : The dynamics of rotating fluids and binary stars, in Tidal Effects in Stars, Planets and Disks, edited by M.-J. Goupil & J.-P. Zahn, EAS Publications Series 29, 127 (2008).
- [90] D. M. Sedrakian & E. V. Chubaryan : Stationary axially symmetric gravitational fields (in Russian), Astrofizika 4, 239 (1968); English translation in Astrophysics 4, 87 (1968).
- [91] U. M. Schaudt : On the Dirichlet Problem for Stationary and Axisymmetric Einstein Equations, Commun. Math. Phys. 190, 509 (1998).
- [92] U. M. Schaudt & H. Pfister : The boundary value problem for the stationary and axisymmetric Einstein equations is generically solvable, Phys. Rev. Lett. 77, 3284 (1996).
- [93] J. M. M. Senovilla : Stationary and Axisymmetric Perfect-Fluid Solutions to Einstein's Equations, in Rotating Objects and Relativistic Physics, Proceedings of the El Escorial Summer School on Gravitation and General Relativity 1992, edited by F. J. Chinea & L. M. Gonzales-Romero, Springer-Verlag, Berlin (1993), p. 73.
- [94] H. Stephani, D. Kramer, M. MacCallum, C. Hoenselaers & E. Herlt : Exact Solutions of Einstein's Field Equations (2nd edition), Cambridge University Press, Cambridge (2003).
- [95] N. Stergioulas : Rotating Stars in Relativity, Living Rev. Relativity 6, 3 (2003) http://www.livingreviews.org/lrr-2003-3
- [96] N. Stergioulas & J.L. Friedman : Comparing models of rapidly rotating relativistic stars constructed by two numerical methods, Astrophys. J. 444, 306 (1995); http://adsabs.harvard.edu/abs/1995ApJ...444..306S
- [97] W. J. van Stockum : The gravitational field of a distribution of particles rotating around an axis of symmetry, Proc. Roy. Soc. Edinburgh 57, 135 (1937).
- [98] N. Straumann : General Relavity, with Applications to Astrophysics, Springer-Verlag, Berlin (2004).

- [99] J. L. Synge : *Relativistic Hydrodynamics*, Proceedings of the London Mathematical Society 43, 376 (1937); reprinted in Gen. Relat. Grav. 34, 2177 (2002).
- [100] L. B. Szabados: Quasi-Local Energy-Momentum and Angular Momentum in General Relativity, Living Rev. Relativity 12, 4 (2009); http://www.livingreviews.org/lrr-2009-4
- [101] J.-L. Tassoul : Stellar rotation, Cambridge University Press, Cambridge (2000).
- [102] K. S. Thorne & D. Macdonald : Electrodynamics in curved spacetime: 3+1 formulation, Mon. Not. R. Astron. Soc. 198, 339 (1982); http://adsabs.harvard.edu/abs/1982MNRAS.198..339T
- [103] L. Villain : Instabilities of rotating compact stars: A brief overview, in Stellar Fluid Dynamics and Numerical Simulations: From the Sun to Neutron Stars, Eds. M. Rieutord & B. Dubrulle, EAS Publications Series 21, 335 (2006); http://arxiv.org/abs/astro-ph/0602234
- [104] R. M. Wald : General Relativity, Univ. Chicago Press, Chicago (1984).
- [105] H. Weyl : Zur Gravitationtheorie, Annalen der Physik 54, 117 (1917).
- [106] J. R. Wilson : Models of Differentially Rotating Stars, Astrophys. J. 176, 195 (1972); http://adsabs.harvard.edu/abs/1972ApJ...176..195W
- [107] J. R. Wilson : Rapidly Rotating Neutron Stars, Phys. Rev. Lett. 30, 1082 (1973).
- [108] J.L. Zdunik, M. Bejger, P. Haensel & E. Gourgoulhon : Strong first-order phase transition in a rotating neutron star core and the associated energy release, Astron. Astrophys. 479, 515 (2008).
- [109] J.L. Zdunik & E. Gourgoulhon : Small strange stars and marginally stable orbit in Newtonian theory, Phys. Rev. D 63, 087501 (2001).
- [110] J.L. Zdunik, P. Haensel & E. Gourgoulhon : The crust of rotating strange quark stars, Astron. Astrophys. 372, 535 (2001);
 http://adsabs.harvard.edu/abs/2001A%26A...372..535Z
- [111] J.L. Zdunik, P. Haensel, E. Gourgoulhon & M. Bejger : Hyperon softening of the EOS of dense matter and the spin evolution of isolated neutron stars, Astron. Astrophys. 416, 1013 (2004);
 http://adsabs.harvard.edu/abs/2004A%26A...416.1013Z
- [112] Lorene library and codes : http://www.lorene.obspm.fr/
- [113] RNS code : http://www.gravity.phys.uwm.edu/rns/